### THE BOARD OF TRUSTEES OF THE GRANGER-HUNTER IMPROVEMENT DISTRICT

<u>PUBLIC NOTICE</u> is hereby given by the Board of Trustees that Granger-Hunter Improvement District will hold a Board Meeting at 3:00 p.m. on Tuesday, April 19, 2022, at its main office located at 2888 South 3600 West, West Valley City, Utah. Trustees and members of the public are able to attend this meeting in person or electronically through www.ghid.org.

# Agenda

### A. GENERAL

- 1. Call to order Welcome Report those present for the record
- 2. Public Comments
- 3. Consider approval of the March 15, 2022 Board Meeting Minutes
- 4. Discuss potential conflicts of interest

### B. OUR COMMUNITY

- 1. Capital Improvements and 10-Year Implementation Plan
- 2. 2024 Strategic Plan Initiatives update

#### C. OUR TEAM

- 1. 2022 First Quarter Safety and Risk Management Performance update
- 2. Employee updates
- 3. Jordan Valley Water Conservancy District review
- 4. Jordan Valley Water Conservancy District Conservation Grant
- 5. Central Valley Water Reclamation Facility review

### D. OUR OPERATIONS

- 1. Consider approval of a Contract with Gilmore & Bell, P.C. for Bond Counsel Services.
- 2. Consider approval of the District's plan to surplus Unit #43, a Mini Excavator 305 5E2CR.
- 3. Review & discuss Financial Report for March 2022
- 4. Review & discuss Paid Invoice Report for March 2022
- 5. Water maintenance update
- 6. Meter Systems update
- 7. Wastewater maintenance update
- 8. Water supply review
- 9. Infrastructure Funding Opportunities update
- 10. Capital Projects update
- 11. Consider approval of a Construction Contract to Corrio Construction, Inc. for the 21H: Wells No. 15 & 16 Chlorinators project in the amount of \$664,086.88.
- 12. Consider approval of a Construction Contract to Stratton and Bratt Landscapes, LLC for the 21J: GHID Headquarters Landscaping Phase 2 project in the amount of \$687,232.14.
- 13. Consider approval of a Contract Amendment to Bowen Collins & Associates for the 20A: 3100 South to 4100 South Redwood Road Sewer Project in the amount of \$69,800.00.
- 14. Consider approval of a Street Dedication to West Valley City and an Easement to Salt Lake County at 4404 South 4800 West (Tank Farm) for the 20D: Kent Pump Station Replacement Project.
- 15. Engineering Department update

### E. <u>CLOSED SESSION</u>

### F. BOARD MEMBERS INPUT, REPORTS, FOLLOW-UP ITEMS OR QUESTIONS

### G. CALENDAR

1. The next board meeting will be May 17, 2022

# MINUTES OF THE GRANGER-HUNTER IMPROVEMENT DISTRICT BOARD MEETING

The Meeting of the Board of Trustees of the Granger-Hunter Improvement District (GHID) was held Tuesday, March 15, 2022, at 3:00 P.M. at the District office located at 2888 S. 3600 W., West Valley City, Utah.

This meeting was conducted electronically in accordance with the Utah Open and Public Meetings Act (Utah Code Ann. (1953) §§ 52-4-1 et seq.) and Chapter 7.12 of the Administrative Policy and Procedures Manual ("Electronic Meetings").

# **Trustees Present:**

Debra ArmstrongChairCorey RushtonTrusteeRoger NordgrenTrustee

### **Staff Members Present:**

Jason Helm General Manager/Treasurer

Todd Marti Assistant General Manager/District Engineer

Troy Stout Assistant General Manager/Chief Operating Officer

Michelle Ketchum
Dustin Martindale
Ricky Necaise
Victor Narteh

Director of Administration
Director of Water Systems
Director of Wastewater
Director of Engineering

Justin Gallegos Director of Information Technology - Excused

Austin Ballard Controller/Clerk

Dakota Cambruzzi Human Resource Manager

Kristy Johnson Executive Assistant

Brent Rose Legal Counsel – Clyde Snow & Sessions PC – Arrived after meeting began

### **Guests:**

Adam Spackman Information Technology, GHID

Brandon Nelsen J-U-B Engineers Christina Osborn J-U-B Engineers

Taylor Gomm Customer Service, GHID – Electronically
Debra Jones Customer Service, GHID - Electronically

Michael Wear Fleet Division Supervisor, GHID - Electronically

Steve Starr Water Systems Division Manager, GHID - *Electronically* Doug Bradfield Engineering Division Supervisor, GHID - *Electronically* 

Darcy Brantly Accountant, GHID – *Electronically* 

Derrick McMichael Meters Division Supervisor, GHID – *Electronically* Charles Casias Wastewater Division Supervisor, GHID – *Electronically* 

Jeremy Gregory
Grant Gerron
Member of the Community - Electronically
Meg A.
Member of the Community - Electronically

A copy of the exhibits referred to in these minutes is attached and incorporated by this reference. The exhibits are also included in the official minute books maintained by Granger-Hunter Improvement District.

**CALL TO ORDER** 

At 3:00 P.M. Debra Armstrong called the meeting to order and recognized all

those present.

**Public Comments** 

There were none.

Approval of the February 15, 2022 Board Meeting Minutes A motion to approve the Board Meeting Minutes from February 15, 2022, was made by Roger Nordgren. Followed a second from Debra Armstrong, the

motion passed as follows:

Armstrong – aye

Rushton – aye

Nordgren – aye

**Conflicts of interest** 

There were none.

OUR COMMUNITY

Revised Lead & Copper Rule Presentation

Ryan Perry, the District Water Quality Coordinator, presented the lead and copper rule revision to the Board. – See Revised Lead & Copper Rule Presentation attached to these minutes for details.

**Legislative Update** 

Jason Helm discussed the Legislative update. – See Legislative Update attached

to these minutes for details.

Delinquent Accounts Update Mr. Helm and Michelle Ketchum presented the delinquent accounts update. – See Delinquent Accounts Update attached to these minutes for details.

OUR TEAM
Jordan Valley Water
Conservancy District
Review

Mr. Helm presented the Jordan Valley Water Conservancy District (JVWCD) review. A discussion took place regarding the JVWCD contract and the possible effects of drought conditions. – See JVWCD Review attached to these minutes for details.

Central Valley Water Reclamation Facility Review Mr. Helm presented the Central Valley Water Reclamation Facility (CVWRF) review. – See CVWRF Review attached to these minutes for details.

OUR OPERATIONS
Consider Adoption of
Resolution 3-15-22.1

Austin Ballard asked the Board to consider Adoption of Resolution 3-15-22.1 REPLACING THE PUBLIC ENTITY RESOLUTION FOR AUTHORIZED SIGNERS on the Granger-Hunter Improvement District Zions Bank operating and sweep accounts. Corey Rushton made a motion to adopt the resolution as noted. Following a second from Debra Armstrong, the motion passed as follows:

Arm strong-aye

Rushton – aye

Nordgren – aye

Consider Approval of District's Earthquake Insurance with Utah Local Governments Trust Mr. Ballard asked the Board to consider Approval of the District's earthquake insurance in the amount of \$107,054.32 to the Utah Local Governments Trust. Roger Nordgren made a motion to approve the earthquake insurance as noted. Following a second from Debra Armstrong, the motion passed as follows:

Armstrong – aye

Rushton – aye

Nordgren – aye

2

# Review & Discuss Financial Report for February 2022

Austin Ballard summarized the February Financial Report. Mr. Ballard noted the differences in the 2021 figures, when compared to prior year's 2021 figures, are due to the removal of the accruals made in the numbers represented during the 2021 Board Meetings. – See February 2022 Financial Report attached to these minutes for details.

# Review & Discuss Paid Invoice Report for February 2022

Mr. Ballard discussed the February check report. A brief discussion took place regarding the payment made to Taylorsville-Bennion Improvement District for shared services between GHID and Taylorsville-Bennion Improvement District. The February check report totaled \$2,887,646.68 coming from five categories; Central Valley (38%), infrastructure (19%), Jordan Valley (18%), payroll taxes and employee benefits (11%), and other (14%). – See February 2022 Paid Invoice Report attached to these minutes for details.

# Water Maintenance Update

Mr. Stout presented the water maintenance report. – See the Water Systems Update report attached to these minutes for details.

# Wastewater Maintenance Update

Mr. Stout presented the wastewater maintenance report. – See the Wastewater Systems Update report attached to these minutes for details.

# Consider Adoption of Municipal Wastewater Planning Program (MWPP) Report

Mr. Stout asked the Board to consider Adoption of the Municipal Wastewater Planning Program (MWPP) Report. The Board suggested there be some clarification regarding the HEAT assistance program and any obligation to include it in the MWPP report. Corey Rushton made a motion to adopt the MWPP Report as noted. Following a second from Roger Nordgren, the motion passed as follows:

Armstrong – aye

Rushton – aye

Nordgren – aye

### **Water Supply Review**

Todd Marti discussed the water supply report. – See the Water Supply Review report attached to these minutes for details.

# **Capital Projects Update**

Mr. Marti presented the capital projects update. – See the Capitol Projects Update report attached to these minutes for details.

Consider Approval of Engineering Design Contract with J-U-B Engineers, Inc. for the 22F: Ridgeland Pump Station Replacement Project Mr. Marti asked the Board to consider Approval of an Engineering Design Contract with J-U-B Engineers, Inc. in the amount of \$316,010.00 for the 22F: Ridgeland Pump Station Replacement Project. Corey Rushton made a motion to approve the contract as noted. Following a second from Debra Armstrong, the motion passed as follows:

Armstrong – aye

Rushton – aye

Nordgren – aye

# **Engineering Department Update**

Mr. Marti discussed the engineering department update. – See the Engineering Department Update report attached to these minutes for details.

# **CLOSED SESSION**

A closed session was not needed for this meeting.

# BOARD MEMBERS INPUT, REPORTS, FOLLOW-UP ITEMS OR QUESTIONS

Roger Nordgren asked a question regarding the potential for budget changes due to fuel cost increases. Staff noted that the District will monitor the escalation in fuel prices and try to cover any shortfalls with savings from other budget line items before requesting a budget increase from the Board.

Debra Armstrong commended the District staff for following safety and parking protocol in her neighborhood to keep the flow of traffic moving properly.

### **ADJOURNED**

Inasmuch as all agenda items have been satisfied, Roger Nordgren made a motion to adjourn the meeting. Following a second from Debra Armstrong, the motion passed as follows and the meeting adjourned at 5:16 P.M.

Armstrong – aye	Rushton – aye	Nordgren – aye
Debra K. Armstrong, Chair		
Austin Ballard, Clerk		

# OUR COMMUNITY

- CAPITAL IMPROVEMENTS & 10-YEAR IMPLEMENTATION PLAN
- 2024 STRATEGIC PLAN INITIATIVES UPDATE

# Water and Sewer Master Plans – Capital Improvements and 10-Year Implementation Plan

Granger-Hunter Improvement District

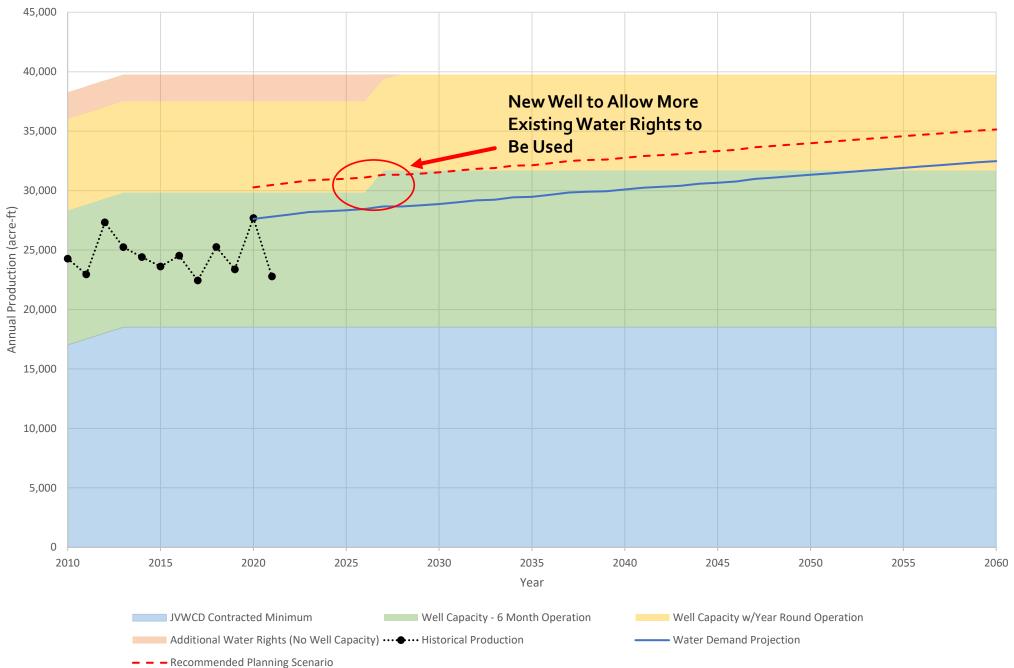
Presented by Bowen Collins & Associates

# Today's Overview

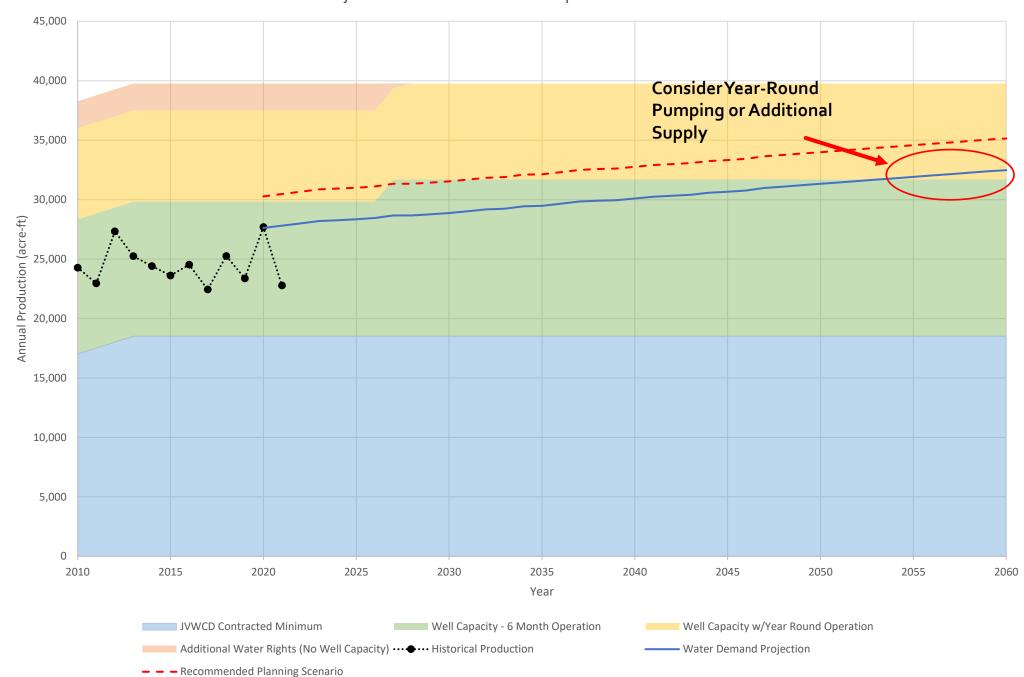
- Recap:
  - Water Supply and Storage Analysis
  - Water Rehabilitation and Replacement
  - Sewer Rehabilitation and Replacement
  - Rate Recommendation

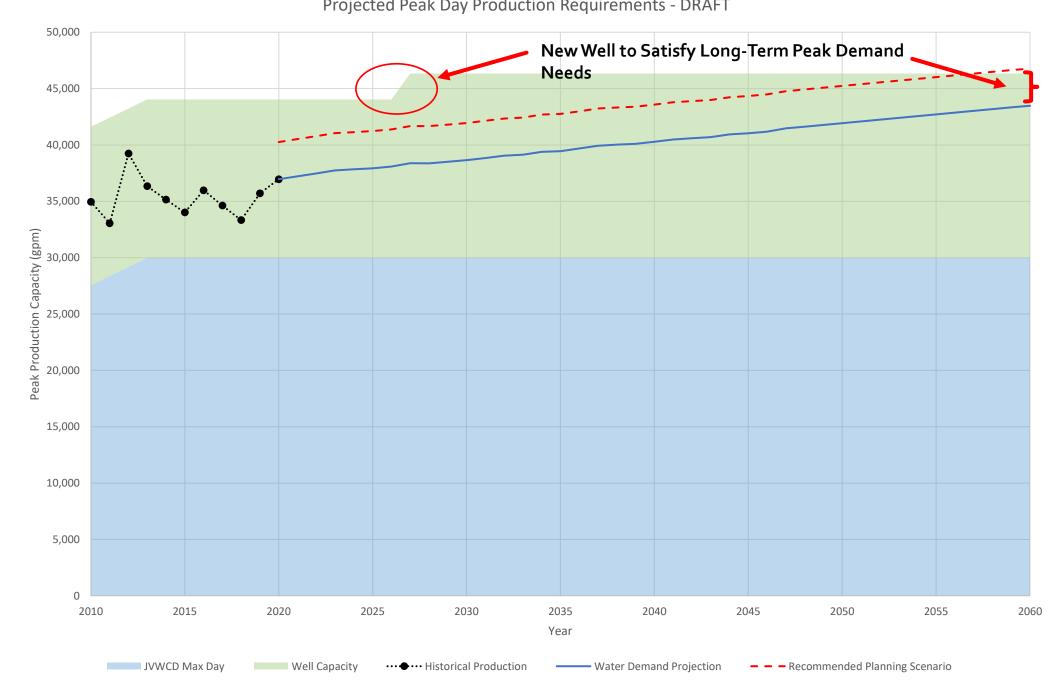
- New:
  - Water Modeling Results
  - Sewer Modeling Results
  - 10-Year Implementation Plan
  - Impact Fees









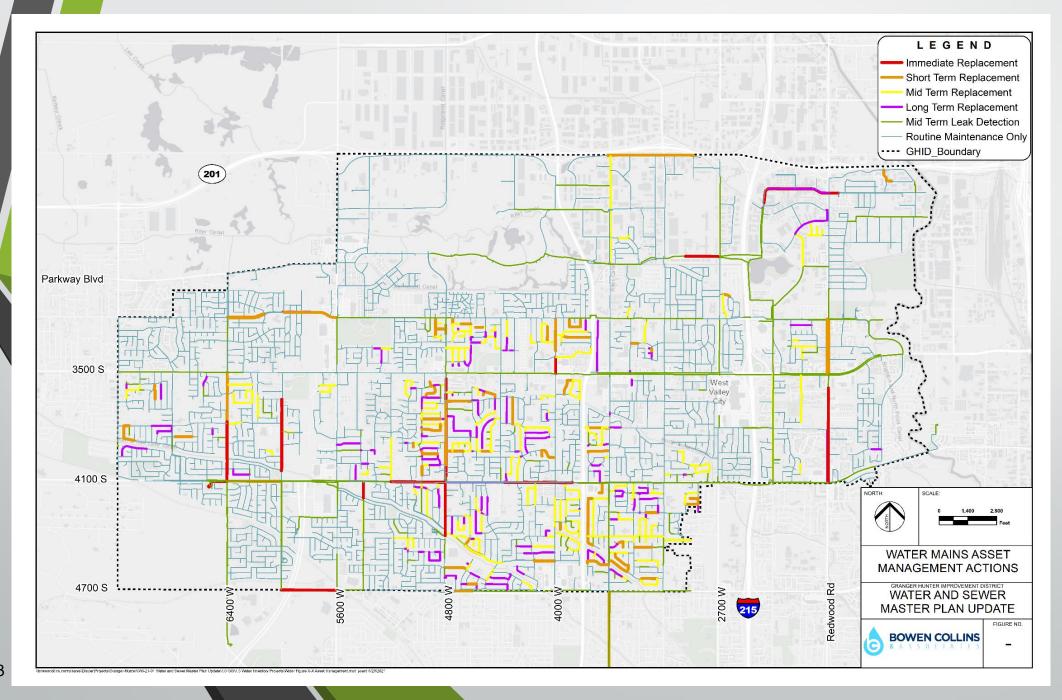


# **Storage Analysis**

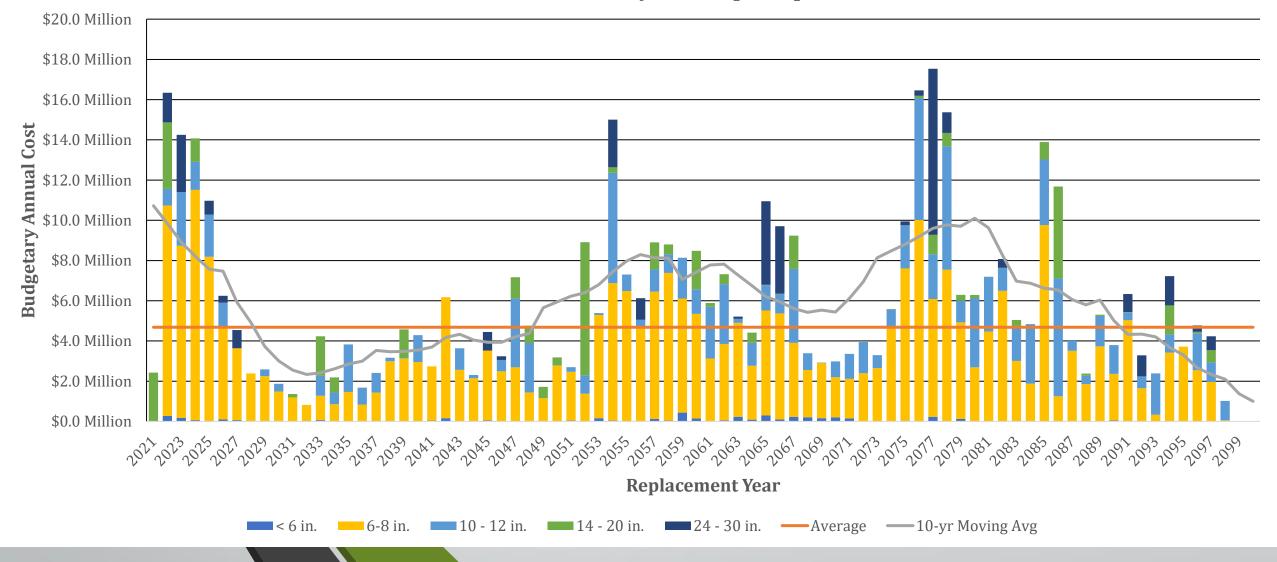
New 3 MG Zone 1 Tank to Satisfy Existing and Long-Term Needs

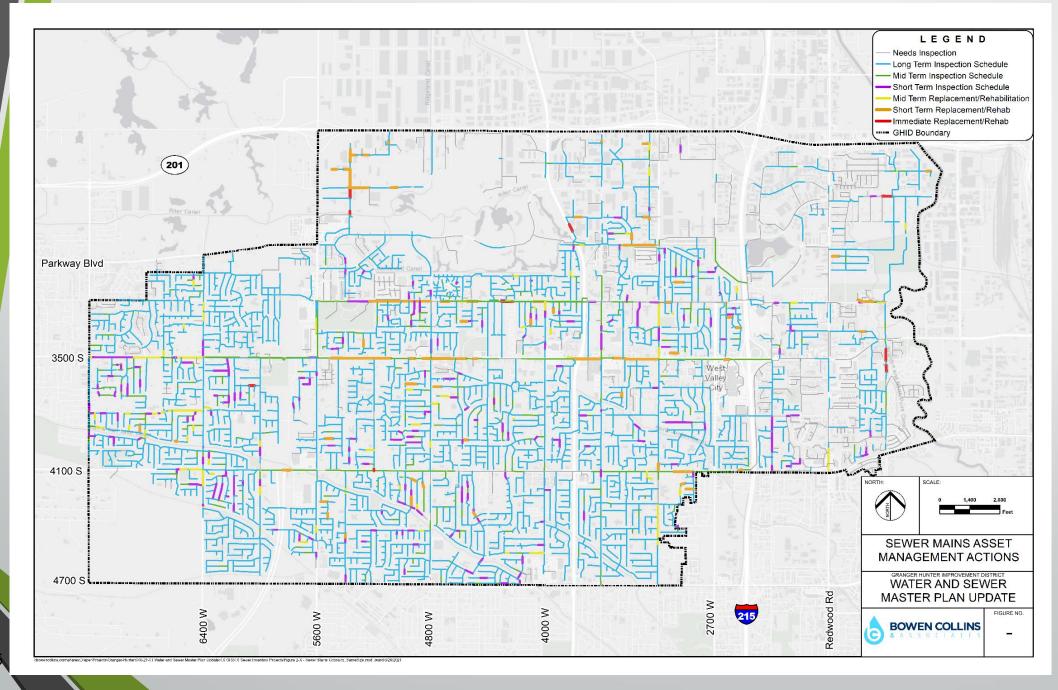
	2020 Storage Requirements													
		Required Operational	Required Fire Total Required Available Tar		Available Tank	Cumulative Tank	Surplus /							
Pressure Zone	ERCs	Storage	Storage	Storage	Associated Tank(s)	Volume	Volume	(Deficit)						
		(MG)	(MG)	(MG)		(MG)	(MG)	(MG)						
Zone 5 South	293	0.17	0.54	0.71	Zone 5 (1)	2	2.00	1.29						
Zone 5 North	416	0.24	0.00	0.95			2.00	1.05						
Zone 1	4,075	2.38	1.38 4.71		1.38 4.71 Breeze (0.2)	1.66	3.66	(1.05)						
Zone 2	4,885	2.85	0.00	7.56	Andra (1), Breeze (0.1), Sorenson (0.4), Tank Farm 1 (0.9) & 2 (1)	3, 0.72, 0.72, 0.88, 3	11.98	4.42						
Zone 3 West	1,999	1.17	0.00	8.73			11.98	3.25						
Zone 3 East	5,415	3.16	0.00	11.89	Winder (1), Tank Farm 1 (0.1)	3, 0.12	15.10	3.21						
Zone 4	28,544	16.66	0.00	28.56	Accord (1), Ridgeland (1), Breeze (0.7), Tank Farm (5.0)	2, 2, 7.34	30.72	2.16						
TOTAL	45,625	26.64	1.92	28.56			30.72	2.16						

				2060 Storage R	dequirements			
		Required Operational	Required Fire	Total Required		Available Tank	Cumulative Tank	Surplus /
Pressure Zone	ERCs	Storage	Storage	Storage	Associated Tank(s)	Volume	Volume	(Deficit)
		(MG)	(MG)	(MG)		(MG)	(MG)	(MG)
Zone 5 South	302	0.18	0.54	0.72	Zone 5 (1)	2	2.00	1.28
Zone 5 North	416	0.24	0.00	0.96			2.00	1.04
Zone 1	4,075	2.38	1.38	4.72	Breeze (0.2)	1.66	3.66	(1.06)
Zone 2	4,885	2.85	0.00	7.57	Andra (1), Breeze (0.1), Sorenson (0.4), Tank Farm 1 (0.9) & 2 (1)	3, 0.72, 0.72, 0.88, 3	11.98	4.41
Zone 3 West	2,186	1.28	0.00	8.85			11.98	3.13
Zone 3 East	5,522	3.22	0.00	12.07	Winder (1), Tank Farm 1 (0.1)	3, 0.12	15.10	3.03
Zone 4	36,671	21.41	0.00	33.48	Accord (1), Ridgeland (1), Breeze (0.7), Tank Farm (5.0)	2, 2, 7.34	30.72	(2.76)
TOTAL	54,056	31.56	1.92	33.48			30.72	(2.76)

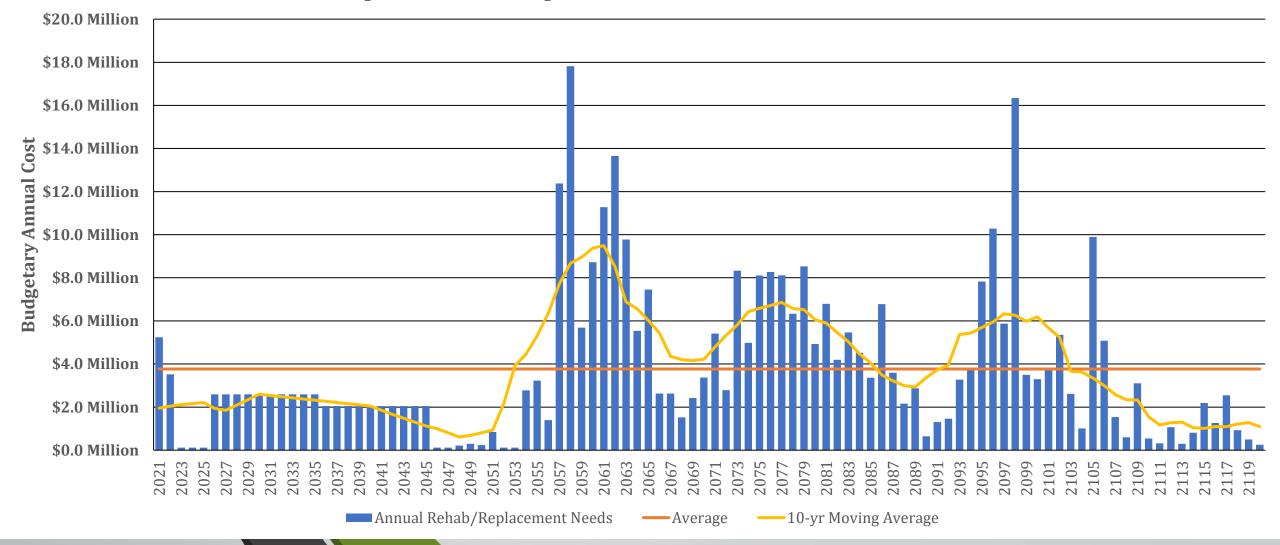


# **Estimated Water Distribution System Pipe Replacement Needs**

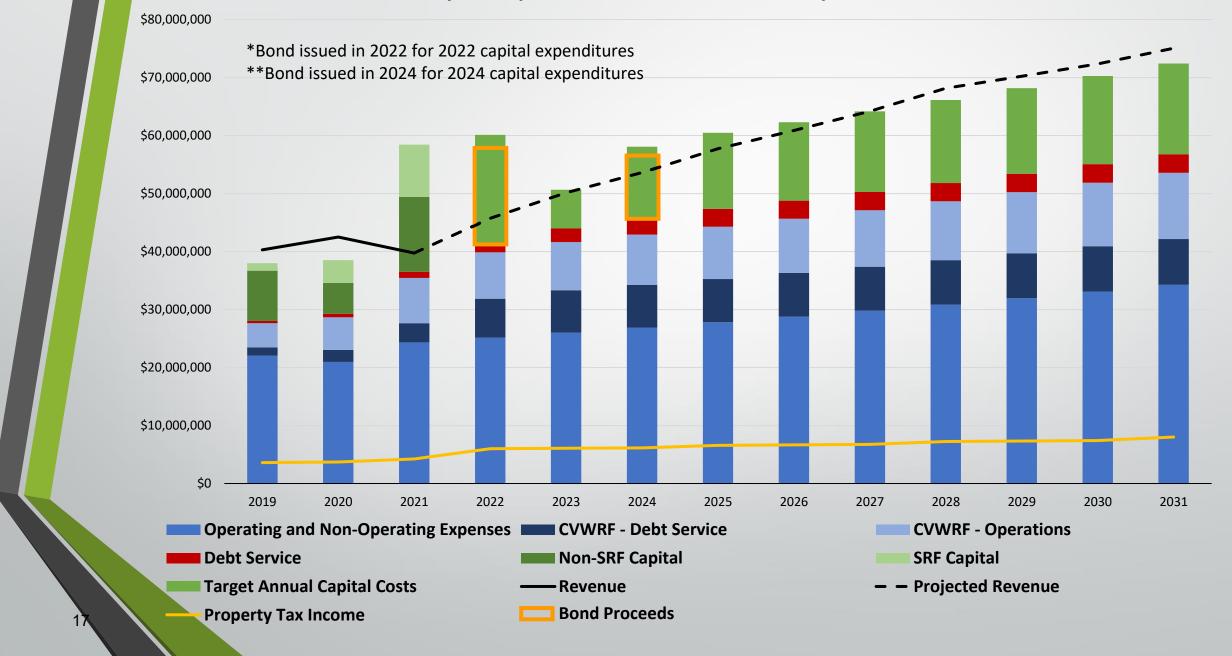




# **Expected Sewer Replacement and Rehabilitation Needs**

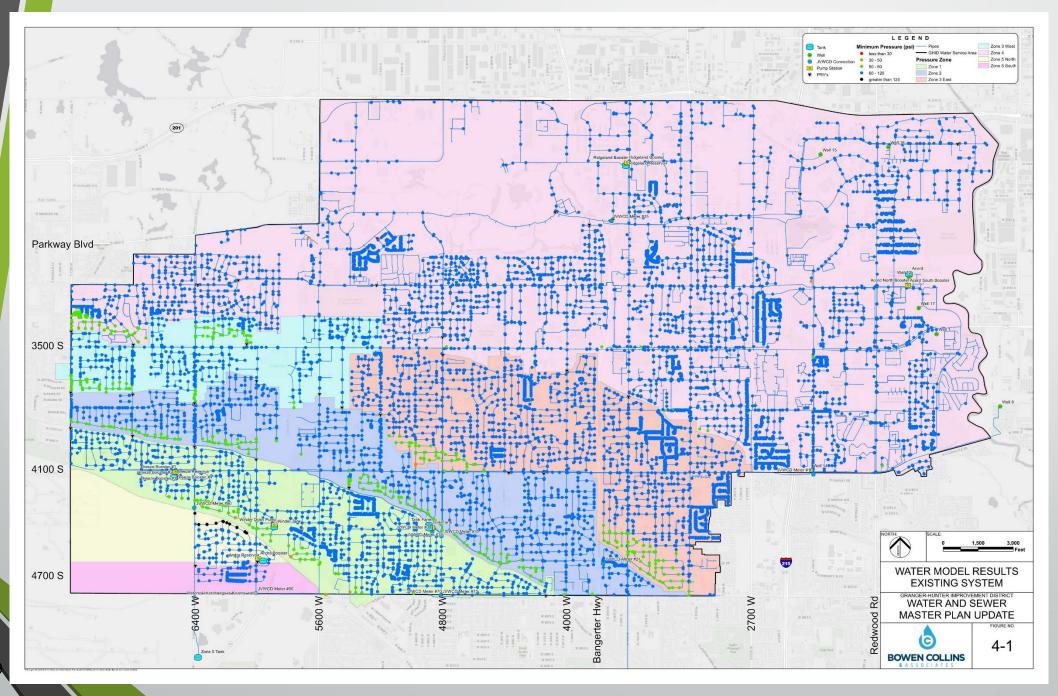


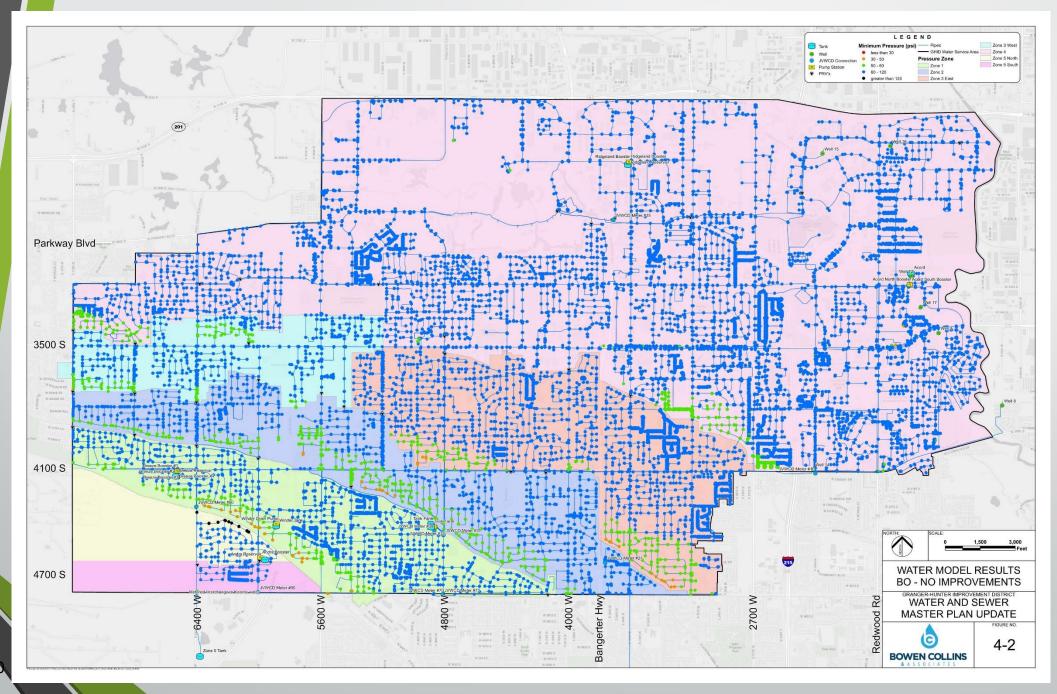
# **Hybrid Option: 10-Year Revenue and Expenditures**

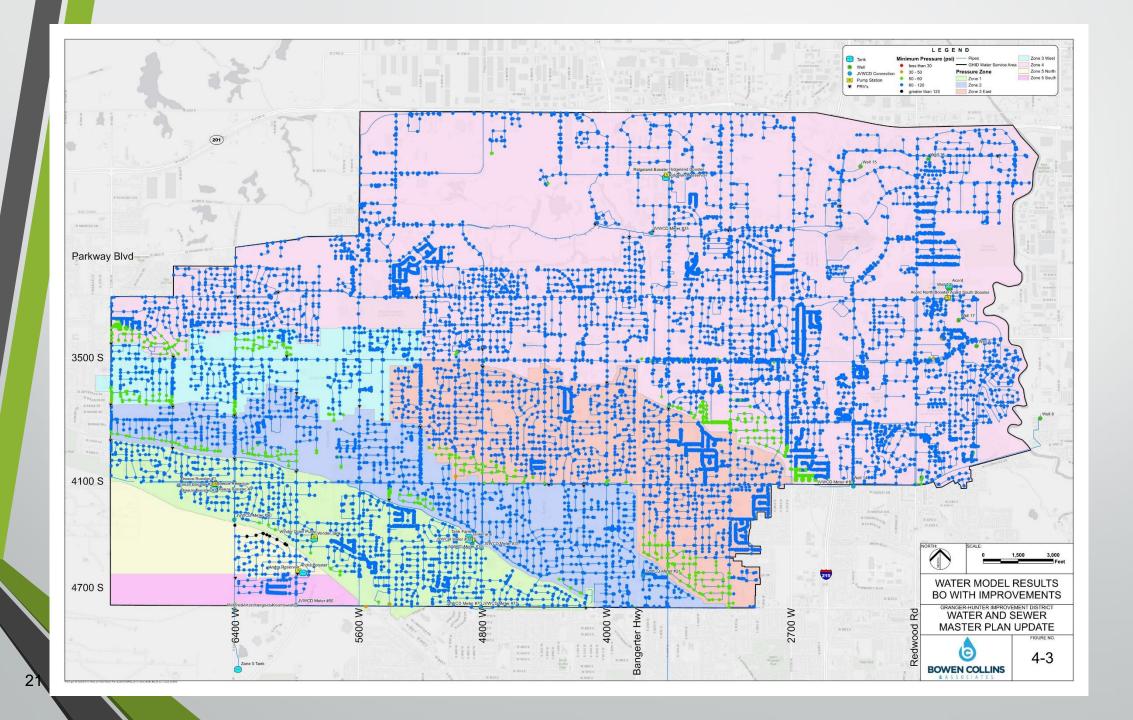


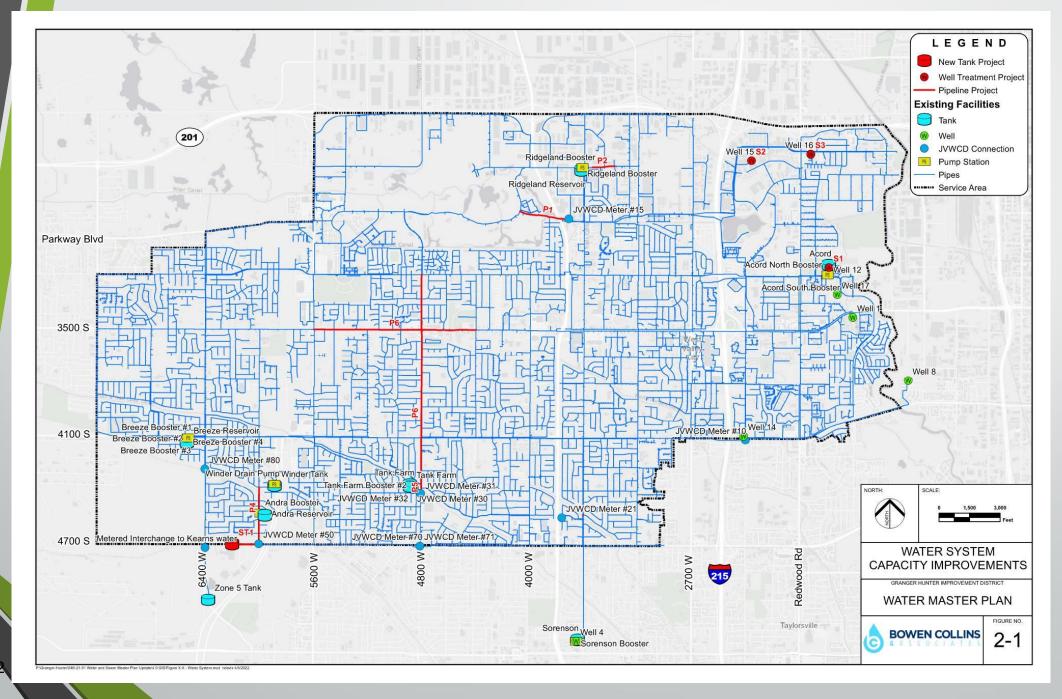
# Hybrid Option – Detailed Rates

	Existing	2022	2023	2024	2025	2026
<u>Water</u>						
Base Rate (\$/month)	\$13.00	\$13.00	\$14.04	\$15.16	\$16.38	\$17.36
Single Family – Tier 1 (\$/kgal)	\$1.77	\$1.77	\$1.91	\$2.06	\$2.23	\$2.36
Single Family – Tier 2 (\$/kgal)	\$1.90	\$1.90	\$2.05	\$2.22	\$2.39	\$2.54
Single Family – Tier 3 (\$/kgal)	\$2.05	\$2.20	\$2.38	\$2.57	\$2.78	\$2.94
Single Family – Tier 4 (\$/kgal)	n/a	\$3.00	\$3.24	\$3.50	\$3.78	\$4.01
Other Users – All Use (\$/kgal)	\$1.90	\$2.10	\$2.27	\$2.45	\$2.65	\$2.80
<u>Sewer</u>						
Base Rate (\$/month)	\$26.50	\$20.50	\$24.22	\$25.76	\$27.42	\$28.77
Volume Rate (\$/kgal)	n/a	\$1.50	\$1.62	\$1.75	\$1.89	\$2.00
Effective Rate Increase		13%	8%	8%	8%	6%



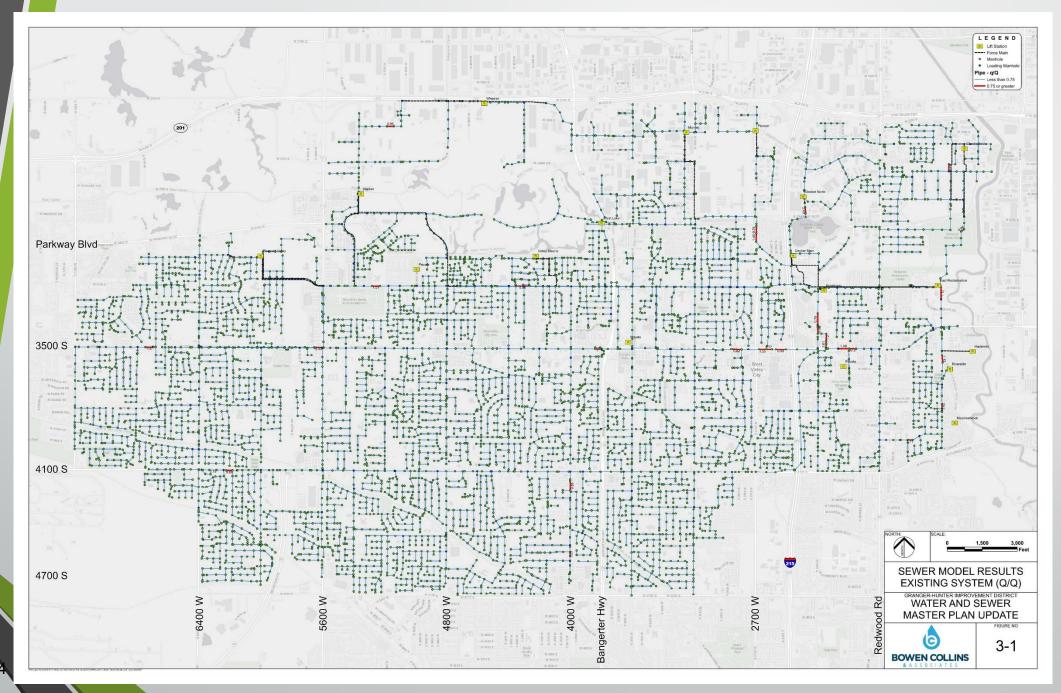


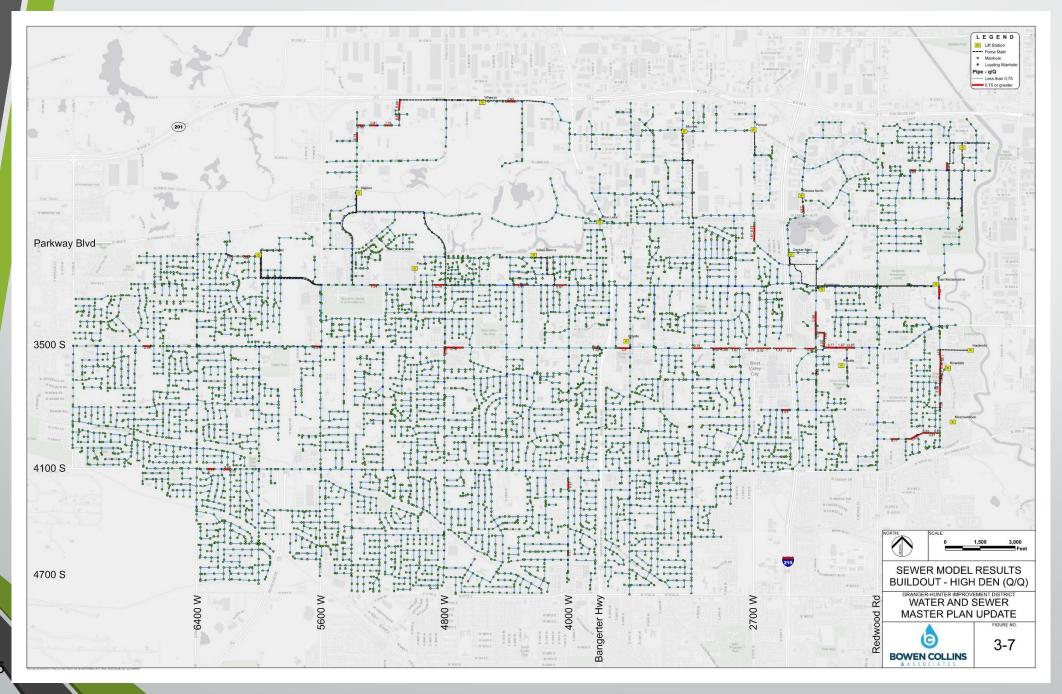


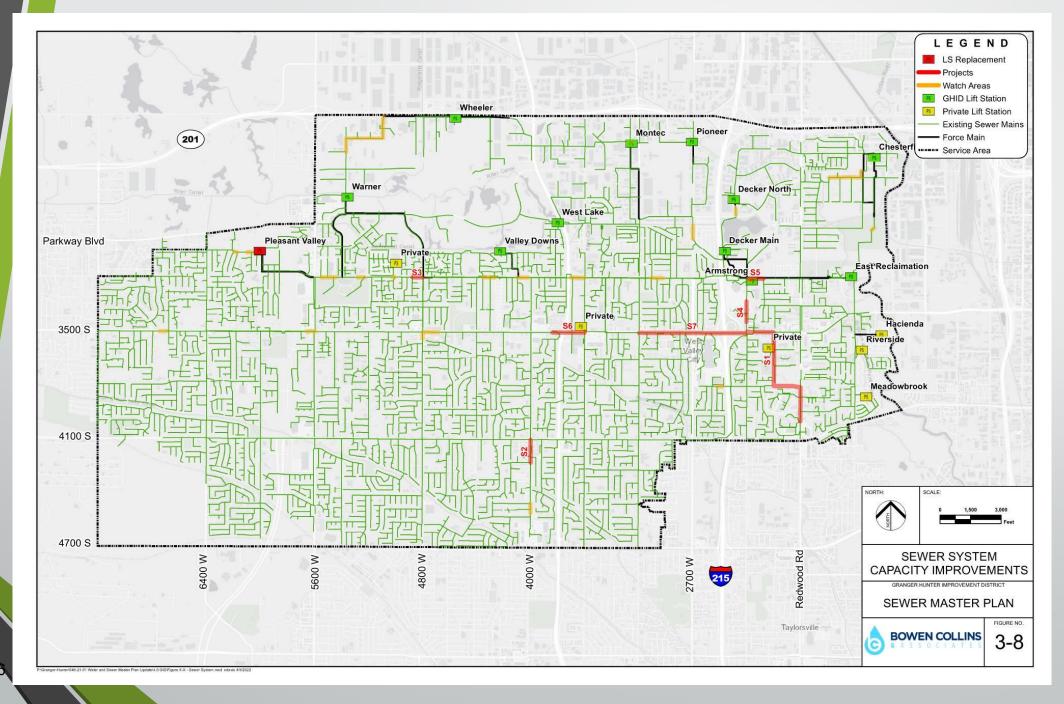


# Water Capacity Projects

Water Capacity Improvements		
Zone 1 Reservoir	ST1 - New Reservoir Construction	\$9,350,000
Well No. 12	S1 - Iron/Manganese Removal Facility (w/1&17)	\$11,000,000
Well No. 15	S2 - Iron/Manganese Removal Facility	\$4,000,000
Well No. 16	S3 - Iron/Manganese Removal Facility	\$4,000,000
Well No. 18	S4 - Drill New Well	\$2,000,000
Well No. 18	S5 - Well House Construction	\$2,750,000
Distribution Pipelines	P1 - Parkway Blvd / Bangerter Hwy	\$1,270,000
Distribution Pipelines	P2 - 3600 W/2400 S - Outside of Ridgeland PS	\$560,000
Distribution Pipelines	P3 - 3600 W/4400 S - Southeast portion of Zone 3E	\$30,000
Distribution Pipelines	P4 - 500 W/4700 S - JV #50	\$1,320,000
Distribution Pipelines	P5 - 4800 W/4415 S - Tank Farm to Zone 2	\$200,000
Distribution Pipelines	P6 - 4800 W/4415 S - Tank Farm to Zone 4	\$12,110,000
Distribution Pipelines	P7 - Upsize 4" mains (2,000 LF/yr)	\$6,300,000
	Total	\$54,890,000







# Wastewater Capacity Projects

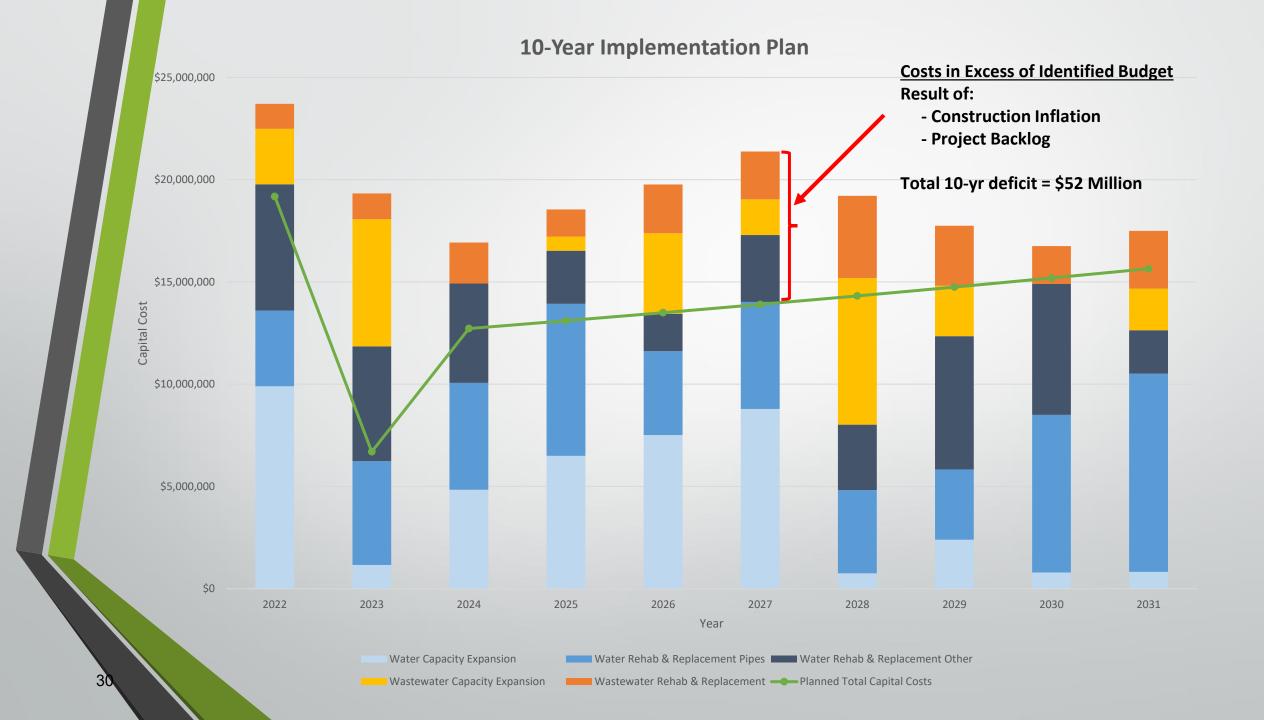
Wastewater - Capacity Improv		
Collection System	S1 - Redwood Road Improvements (D01, D02, D03 D04)	\$8,750,000
Collection System	S2 - 4000 W, Continental Dr to 4100 S (1200') (D15)	\$630,000
Collection System	S3 - 3100 S, West of 4800 W (1000') (D20)	\$1,400,000
Collection System	S4 - Decker Lake Dr @ City Center Ct (2-27" between 30") (1500') (D27)	\$1,560,000
Collection System	S5 - 3100 S, 2040 W to Armstrong PS (1000') (D28)	\$600,000
Collection System	S6 - 3500 S, W of Bangerter to 3600 W (1700') (D32)	\$1,900,000
Collection System	S7 - 3500 S, 3200 W to W of Decker Lake Dr (5300') (D10)	\$6,000,000
Collection System	S8 - 4100 S from 6780 S to 6400 W (2,680')	\$1,400,000
Pleasant Valley Lift Station	LS1 - Replace Lift Station	\$5,000,000
	Total	\$27,240,000

# Identified Capital Costs

Category	Total Cost				
Water Capacity Expansion	\$54,890,000				
Water Rehab & Replacement Pipes	\$102,080,000				
Water Rehab & Replacement Other	\$45,450,000				
Water Sub-Total	\$202,420,000				
Wastewater Capacity Expansion	\$27,240,000				
Wastewater Rehab & Replacement	\$19,820,000				
Wastewater Sub-Total	\$47,060,000				
Total	\$249,480,000				

# Sample Project Planning

•																		
Site Name		Cost Estimate	Year	% Year 1	Year 2	% Year 2	2022	2023	2024	2025	2026	2027	2028	2029	2030	2031	10	
Water Reservoir - Rehab Replacement	&																	
iorensen Reservoir	Recoating (internal/external)	\$800,000	2028	100%									\$956,000					
Tank Farm 1 MG Reservoir	Recoating (internal/external)	\$300,000	2026	100%							\$338,000							
ank Farm 2 MG Reservoir	Recoating (internal/external)	\$900,000	2029	100%										\$1,107,000				
cord Reservoir	Recoating (internal/external) & Repairs	\$1,000,000	2024	100%					\$1,061,000									
reeze Reservoir	Landscaping Replacement	\$1,000,000	10+	100%													\$1,3	
one 5 Reservoir	Landscaping Replacement	\$300,000	10+	100%													\$40	
Tank Farm 5 MG Reservoir	Interior Recoating	\$900,000	2030	100%											\$1,141,000			
Tank Farm 5 MG Reservoir	Exterior Recoating	\$600,000	10+	100%													\$80	
Ridgeland Reservoir	Recoating (internal/external)	\$750,000	2031	100%												\$979,000		
	Sub-Total	\$6,550,000					\$0	\$0	\$1,061,000	\$0	\$338,000	\$0	\$956,000	\$1,107,000	\$1,141,000	\$0	\$1,7	
Nater Pump Station - Re	hah 0																	
Replacement	nab &																	
Kent P.S. (Tank Farm)	Replacement & Upsizing	\$8,500,000	2022	50%	2023	25%	\$4,250,000	\$2,189,000										
Breeze P.S.	Electrical Rehabilitation (VFD Replacement)	\$350,000	2025	100%						\$383,000								
Ridgeland P.S.	Replacement (including generator)	\$4,000,000	2023	50%	2024	50%		\$2,060,000	\$2,122,000									
Acord P.S.	Electrical Upgrades (VFD Replacement)	\$300,000	2029	100%										\$369,000				
Andra P.S.	Electrical Upgrades (VFD Replacement)	\$300,000	2027	100%								\$348,000						
	Sub-Total	\$13,450,000					\$4,250,000	\$4,249,000	\$2,122,000	\$383,000	\$0	\$348,000	\$0	\$369,000	\$0	\$0	\$	
Water Wells - Rehab & Replacement																		
Well No. 1	Well Replacement	\$4,750,000	2029	50%	2030	50%								\$2,921,000	\$3,009,000			
Well No. 4	Well Building Replacement (w/ generator)	\$2,750,000	10+	100%													\$3,6	
Well No. 4	Well Redevelopment	\$250,000	10+	100%													\$33	
Well No. 8	Well Redevelopment	\$300,000	2028	100%									\$359,000					
Well No. 8	Electrical Upgrades (VFD Replacement)	\$200,000	2030	100%											\$254,000			
Well No. 12	Well Redevelopment	\$300,000	2031	100%												\$392,000		
Well No. 14	Electrical Upgrades	\$250,000	2028	100%									\$299,000					
Well No. 14	Chlorinator Replacement	\$400,000	2029	100%										\$492,000				
Well No. 14	Well Redevelopment	\$250,000	2030	100%											\$317,000			
Well No. 15	Chlorinator Replacement	\$300,000	2022	100%			\$300,000											
Well No. 15	Electrical Upgrades (VFD Replacement)	\$250,000	2024	100%					\$266,000									
Well No. 16	Chlorinator Replacement	\$300,000	2022	100%			\$300,000											
Well No. 16	Well Redevelopment	\$300,000	2027	100%								\$348,000						
Well No. 16	Electrical Upgrades (VFD Replacement)	\$250,000	2027	100%								\$290,000						
Well No. 17	Chlorinator Replacement	\$300,000	2027	100%								\$348,000						
Well No. 17	Well Redevelopment	\$350,000	2027	100%								\$406,000						
	Sub-Total	\$11,500,000					\$600,000	\$0	\$266,000	\$0	\$0	\$1,392,000	\$658,000	\$3,413,000	\$3,580,000	\$392,000	\$4,03	
Water Miscellaneous - Re Replacement	ehab &																	
Meter Vaults	Meter Vault Replacements (3/year - \$250K/yr)	\$2,500,000	2022	10%			\$250,000	\$257,500	\$265,225	\$273,182	\$281,377	\$289,819	\$298,513	\$307,468	\$316,693	\$326,193	\$335	
PRVs	PRVs - Electrical Upgrades (2/year - \$150K/yr)	\$1,500,000	2022	10%			\$150,000	\$154,500	\$159,135	\$163,909	\$168,826	\$173,891	\$179,108	\$184,481	\$190,016	\$195,716	\$201	
SCADA	SCADA Upgrades and Programming (\$200K/yr)	\$2,000,000	2022	10%			\$200,000	\$206,000	\$212,180	\$218,545	\$225,102	\$231,855	\$238,810	\$245,975	\$253,354	\$260,955	\$268	
Retail Meters	Retail Meter Replacements (1,400/year - \$725K/yr)	\$7,250,000	2022	10%			\$725,000	\$746,750	\$769,153	\$792,227	\$815,994	\$840,474	\$865,688	\$891,659	\$918,408	\$945,961	\$974	
HQ Landscaping	Waterwise Landscaping at GHID Office	\$700,000	2025	100%						\$765,000								
	Sub-Total Sub-Total	\$13,950,000					\$1,325,000	\$1,364,750	\$1,405,693	\$2.212.863	\$1,491,299	\$1,536,038	\$1.582.119	\$1.629.583	\$1,678,470	\$1,728,824	\$1.780	



# How to deal with costs in excess of identified budget?

- 1. Postpone projects
- 2. Make rate increases more aggressive
- 3. Increase bonding
- 4. Some combination of the above


# Draft Changes to Impact Fees

(Typical 3/4-inch Residential Connection)

	Water	Sewer
Existing Impact Fee	\$2,806	\$1,923
Calculated Maximum Allowable Impact Fee	\$3,596	\$2,323
Change	+\$790	+\$400



# APPENDIX A Strategic Plan 2024



# 2021 - 2024 Strategic Initiatives Quarterly Objective Performance Report

1st Quarter - January 1, 2022 to March 31, 2022









## STATUS GUIDE



Objectives have been completed



Objective is on track to be completed by the original target date



Objective was delayed and is on-track to be completed by the revised target date



Objective is not on track



Object deleted or delayed by the District Board

	1) Our Community - WATER QUALITY PROTOCOLS												
No.	Initiative Description	Target Date	Revised Date	Status	Comments	Effective Utility Management*							
1	Share information on water quality annually in 3 areas.	Dec-22		•	GHID website, social media, and bill messaging.	А, В, С, Н							
2	Prepare S.O.P. on large-scale water quality boil-water order.	Dec-22			In progress.	А, В, С, Н							
3	Implement targeted flushing program yearly.	Dec-22			In progress. Continuing to gather data from flushing and water quality complaints.	А, В, С, Н							
4	Implement operations plan to minimize water quality events throughout the year.	Dec-22			In progress.	А, В, С, Н, Ј							
5	Obtain funding for future water treatment at Wells No. 15 and No. 16.	Dec-22		•	Will be applying for WaterSMART Grant.	А, В, С, Н							
6	Complete construction of RGWTP (Wells No. 1, 12, & 17)	May-23			Construction has begun, planned complete for Summer 2023.	А, В, С, Н							
7	Develop operations and maintenance plan to best manage TSS and BOD concentrations.	Jul-22			Draft outline developed.	А, В, С, Н							

	2) Our Community - DISTRICT COMMUNITY AMBASSADORS PROGRAM												
No.	Initiative Description	Target Date	Revised Date	Status	Comments	Effective Utility Management*							
1	Define internal/external stakeholders and scope of Ambassador Training Program.	Aug-22		•	Review program for annual update and improvement.	C, D, E, I							
2	Meetings held with internal and external stakeholders to define engagement points and community needs.	Jun-22			Update of documented common community engagement points and necessary skills/competencies to address each level.	C, D, E, I							
3	Select and implement customer satisfaction measures based on internal/external feedback (responsiveness rate, categorizing complaint calls).	Sep-22			Annual partnering with customer service team to understand the baseline measures we have to date.	C, D, E, I							
4	Final draft of protocols and trainings reviewed by District Management and Board.	Nov-21	May-22		Draft reviewed 3/16	C, D, E, I							
5	Training plan and development timeline finalized	Jan-22	May-22		Training plan is designed for the next 12 - 18 months based on management basics and leadership	C, D, E, I							
6	Development and launch employee satisfaction survey.	Jun-22			On track. Survey results due by end of April	C, D, E, I							
7	Adjust program based on findings and KPI data.	2023+			On track.	C, D, E, I							

	3) Our Com	munity - DI	STRICT HIST	ORICAL	PLACEMAKING EFFORTS	
No.	Initiative Description	Target Date	Revised Date	Status	Comments	Effective Utility Management*
1	Communicate initiative with staff and create a committee (meet quarterly).	Mar-21	Apr-22	•	Complete. The Committee consists of 4 staff from the WVC area. Committee meets informally at least monthly.	С, Е, І
2	Post placemaking efforts on website and social media.	Annually		•	Posts to social media occurred after the National Night Out and the Valentine's Day Rocky Mountain Care Center donation campaign.	C, E, I
3	Develop ideas and protocol for implementing placemaking.	Annually			2022 events to participate in: West Fest, WVC parade, National Night Out, SpringFest, and Valentine's Day Rocky Mountain Care Center fundraiser/care package delivery.	C, E, I
4	Create criteria and topics for posting articles in WVC journal regarding water related issues/opportunities.	Semi-Annual		•	Articles and media involvement are still being discussed on how to proceed. Conservation, system flushing, waterline repairs, sensus analytics (real time water usage), cross connection, and other items have been discussed as potential topics.	C, E, I

	4) Our Te	am - TOTAL	COMPENSA	ATION PA	ACKAGE FRAMEWORK	
No.	Initiative Description	Target Date	Revised Date	Status	Comments	Effective Utility Management*
1	Review compensation philosophy and strategy.	Oct-22		•	Proposed language updates to match strategy alignments will review with end of year updates to Handbook.	D, G
2	Validate District compensation philosophy with market study (KPI report).	Jun-22		•	Annual review and update.	D, G
3	Define and compile data for total compensation profiles (Stay/Exit Interview Comparison).	Jun-21	May-22		Finished outline components of the statements - working on consolidating data sources.	D, G
4	Educational materials created (expected to include local comparison data).	Sep-21	May-22		In line with end of year reviews to have this information ready - delayed due to movement with Ambassador Program.	D, G
5	Leader Training on Statements. (And new performance management system)	Oct-21	Nov-21		Leaders performed reviews in new cloud software and ease of use/tracking. Annual refresh for 2022.	D, G
6	Create and deliver total compensation statements for each employee.	Dec-22			On track.	D, G

7	Compile local averages for each position.	Jun-22		This will be further defined by decisions we make on our compensation structure.	D, G
8	Create candidate statements for potential hires.	Sep-22		On track.	D, G

	5) Our Team - IMPROVEMENT DISTRICT COALITION AND MUTUAL AID									
No.	Initiative Description	Target Date	Revised Date	Status	Comments	Effective Utility Management*				
	Determine best locations for water system emergency interconnects.	Jul-22			Looking for new location for Magna Interconnect.	B, E, G, I, J				
	Develop Interlocal Agreements with TBID and Kearns ID for shared utility service.	Dec-22			Magna Agreement update has begun.	F, I				
	Explore opportunities to participate in advocacy coalitions, such as those hosted by AWWA, WEF, APWA, and ChamberWest.	Dec-22			Staff are involved with AWWA and ChamberWest. Looking for additional opportunities with APWA and UASD.	B, E, I, J				

		6) Our Tean	n - EMPLOY	<b>EE ADVIS</b>	ORY BOARD	
No.	Initiative Description	Target Date	Revised Date	Status	Comments	Effective Utility Management*
1	Annual review of Employee Advisory Board Structure.	May-22			Leaders met to define structure and scope of the EAB. Completed board charter.	B, D
2	Update needed resources and create educational materials.	May-22			In progress.	B, D
	Continued implementation of the program and volunteers as defined in the scope of the EAB.	Dec-22			In progress.	B, D
4	Review annual accomplishments with EAB and employees.	Dec-22			In progress.	B, D
5	Review and update as needed scope, operational standards, formalize meetings.	Aug-22			In progress.	В, D

	7) Our Team - WATER LOSS TASK FORCE									
N	lo. Initiative Description	Target Date	Revised Date	Status	Comments	Effective Utility Management*				
	Implentation and full adherence with Metering Compliance Plan with specific data collection and billing procedures. Complete annual update.	Dec-22		•	On-track.	B, F, H, I, J				

2	Implementation and full adherence with Meter Maintenance Plan that includes routine calibration processes and meter replacements.	Dec-22			On-track.	B, F, H, I, J
3	Track four-year span of water loss rate metrics and key performance indicators with annual targets.	Dec-22		•	On-track.	B, F, H, I, J
4	Implement Leakage Mitigation Plan.	Dec-22		•	On-track.	В, F, Н, I, Ј
5	Establish System Pressure Management Plan including analysis, cost assessments, recommendations, and implementation.	Sep-21	Jun-22	<b>6</b>	A GHID System Pressure Management Plan outline has been developed . A draft document has been established with revisions to be finalized by end of May. In support, a system mass-flow evaluation by pressure zone is underway with completion expected by end of June 2022.	B, F, H, I, J
6	Implement Unauthorized Connections Identification Plan.	Dec-22		•	In progress.	B, F, H, I, J
7	Create Water Loss Task Force Plan and implementation with focus on Company wide collaboration, accuracy, correction, continual evaluation of methods for reduction, minimization and tracking.	Dec-22		•	In progress.	B, F, H, I, J
8	Annual Update and implementation of District Water Loss Legislation Management Plan.	Nov-22		•	In progress.	B, F, H, I, J
9	Develop Inflow & Infiltration Management Plan	Jul-22			Draft outline developed.	B, F, H, I, J


	8) Our Operations - WATER STORAGE AND TANK FARM INTEGRATION								
No.	Initiative Description	Target Date	Revised Date	Status	Comments	Effective Utility Management*			
1	Purchase east 5 MG reservoir from JVWCD.	Mar-21	May-22	<b>(</b>	Working on getting agreement signed.	В, Н, Ј			
2	Complete construction of Pump Station/Piping Improvements at Tank Farm site at 4800 W. 4500 S.	Dec-22	Aug-23	<b>(</b>	Project will be bid in April 2022, construction planned until August 2023.	В, Н, Ј			
3	Monitor for opportunities to construct additional Zone 4 pipelines to accommodate additional storage at Tank Farm.	Dec-22			Ongoing.	В, Н, Ј			
4	Adapt system operation based on supply and demand in a way to minimize peak day and peak hour factors, and fully utilize JVWCD contract.	Dec-22			Ongoing.	В, Н, Ј			
5	Obtain a parcel for construction of the new 3 MG Zone 1 Reservoir near 4700 South and 6400 West.	Jun-22			Working with developer to purchase land, appraisal is complete. Horrocks Engineers working on conceptual layout.	В, Н, Ј			

	9) Our Team - SAFETY AND EMERGENCY PLANNING UPDATES								
No.	Initiative Description	Target Date	Revised Date	Status	Comments	Effective Utility Management*			
1	Perform Annual Emergency Response and Safety Plan assessments, modifications, and updates.	Aug-22			In progress.	B, D, G, I			
2	Conduct Annual Facility Assessments with Workplace Protocols for prevention of the spread of infectious disease.	Nov-22			In progress.	B, D, G, I			
3	Annual Update Safety and Emergency Plans with focus on training and proper inventory supplies.	Aug-22			In progress.	B, D, G, I			

	10) Our Operations - TEN-YEAR CAPITAL IMPROVEMENTS AND FINANCIAL PLAN									
No.	Initiative Description	Target Date	Revised Date	Status	Comments	Effective Utility Management*				
1	Update Master Plans for both Water and Wastewater Systems, and annually hereafter.	Jul-21	May-22	<b>\( \)</b>	Master Plans are nearing completion.	B, E, F, H				
	Create 10-year Financial Plan to determine annual revenue requirements, update annually hereafter.	Sep-21	May-22	A	The 10-year Financial Plan will be completed after completion of the 2021 Master Plan and Rate Study.	В, Е, F, Н				
3	Develop a 10-year Capital Improvement and Infrastructure Maintenance Plan, update annually hereafter.	Sep-21	May-22		The 10 -year Capital Improvement Plan will be completed after completion of the 2021 Master Plan and Rate Study.	B, E, F, H				

# Ten Attributes Key:

EFF	EFFECTIVE UTILITY MANAGEMENT (EUM)*						
No.	Initiative Description						
1	Product Quality	Α					
2	Operational Optimization	В					
3	Customer Satisfaction	С					
4	Employee and Leadership Development	D					
5	Stakeholder Understanding and Support	E					
6	Financial Viability	F					
7	Enterprise Resiliency	G					
8	Infrastructure Strategy and Performance	Н					
9	Community Sustainability	- 1					
10	Water Resource Sustainability	J					

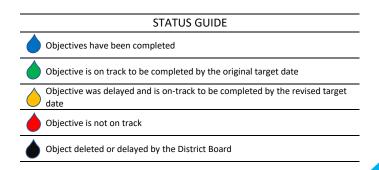


### 2021 - 2024 Strategic Initiatives Quarterly Key Performance Indicators

1st Quarter - January 1, 2022 to March 31, 2022







	1) Our Comm	unity - W	ATER QUALITY PROTOCOLS	
No.	Indicator Description	Status	Comments	Effective Utility Management*
1	Key Performance Indicator - 1  Maintain average source iron levels below recommended limit - 0.1 mg/L.	•	No data yet for 2022.	A, B, C, E, H
2	Key Performance Indicator - 2 Begin to reduce average source manganese levels to below recommended limit - 0.03 mg/L by 2024.		No data yet for 2022.	А, В, С, Е, Н
3	Key Performance Indicator - 3 Begin to reduce average source ammonia levels to below recommended limit - 0.2 mg-N/L by 2024.	•	No data yet for 2022.	A, B, C, E, H
4	Key Performance Indicator - 4 Reduce water quality complaints to below 350 per year by 2024.	•	23 complaints in 2022 to-date.	A, B, C, E, H
5	Key Performance Indicator - 5 Share water quality information three times per year in different areas (social media, website, mailers).		In progress.	A, B, C, E, H
6	Key Performance Indicator - 6 Maintain TSS and BOD rolling 12-month averages below 275 mg/l and 225 mg/l respectively with a combined total of 500 mg/l.	•	In progress.	A, B, C, E, H

No.	Indicator Description	Status	Comments	Effective Utility Management*
	Key Performance Indicator - 1 Quantify the complaint rates of customer service vs core utility service complaints. Initially using available data to benchmark then looking at progression of data over the course of the program.	•	In progress for 2022.	C, D, E, I
2	Key Performance Indicator - 2 Quantified employee satisfaction based on survey data regarding employment, interaction with the public, policy and procedures, etc.	•	In progress for 2022.	C, D, E, I
	Key Performance Indicator - 3 Yes/No - Do we identify stakeholders, conduct outreach, and actively consider input and ongoing improvements to the program?	•	This is a future state metric once the program is in place.	C, D, E, I

No.	Indicator Description	Status	Comments	Effective Utility Management*
1	Key Performance Indicator - 1 Two to three ideas per year from committee involving GHID in community placemaking.	•	The committee has developed multiple ideas for placemaking: West Fest, WVC parade, WVC National Night Out, Spring Fest, Fundraiser/care packages, call back to customers after a leak, and naming building after former board member. First Quarter implementation was the Valentines Day care package/fundraiser.	C, E, I
2	Key Performance Indicator - 2 Semi-annual placemaking articles posted on website.		Postings/articles that have been published were for the 2021 WVC National Night Out, and 2022 Rocky Mountain Care Center Valentine's Day fundraiser/Care Package delivery.	С, Е, І
3	Key Performance Indicator - 3 Semi-annual articles/postings on social media and/or West Valley City journal.	•	Postings/articles that have been published were for the 2021 WVC National Night Out, and 2022 Rocky Mountain Care Center Valentine's Day fundraiser/Care Package delivery.	С, Е, І

	4) Our Team - TOTAL COMPENSATION PACKAGE FRAMEWORK						
No.	Initiative Description	Status	Comments	Effective Utility Management*			
1	Key Performance Indicator - 1 Evaluate salary competitiveness relative to market rate on an annual basis.		In progress for 2022.	D, G			
2	Key Performance Indicator - 2 Turnover rate comparison by benchmarked data in industry over time.	A	Delayed - not started due to other initiatives. Considering alternatives for measurement in improvement in 2022.	D, G			
3	Key Performance Indicator - 3 Stay and Exit Interview data comparison prior to and annually after rollout of framework.	•	In progress for 2022.	D, G			

	5) Our Team - IMPROVEMENT DISTRICT COALITION AND MUTUAL AID				
No.	Initiative Description	Status	Comments	Effective Utility Management*	
	Key Performance Indicator - 1 Hold bi-yearly meetings with neighboring 3 Improvement Districts.		Held one meeting with Kearns and TBID.	B, D, E, I	
	Key Performance Indicator - 2  Maintain at least 1 emergency interconnect per water pressure zone (5 total).	I 🔺	Currently have three interconnects, 2 with Kearns and 1 with TBID. Looking for oportunity with Magna.	B, D, E, I	
	Key Performance Indicator - 3  Maintain updated Interlocal Agreements for shared utility service with 3 neighboring entities, verified or updated annually.	•	Updating Magna Water District Agreement.	B, D, E, I	

	6) Our Team - EMPLOYEE ADVISORY BOARD				
N	o. Indicator Description	Status	Comments	Effective Utility Management*	
	<ul> <li>Key Performance Indicator - 1         Quantified employee satisfaction based on survey data regarding employment, interaction with the public, policy and procedures, etc.     </li> </ul>	•	In progress for 2022.	B, D	

No.	Indicator Description	Status	WATER LOSS TASK FORCE  Comments	Effective Utility
				Management*
1	Key Performance Indicator - 1 Metering data collection and billing process compliance with established plan procedures and rate tracking of reporting safeguards.	•	On-track.	В, F, H, I, J
2	Key Performance Indicator - 2 100% Compliance with Meter Maintenance Plan, including routine calibration and unit output verification, routine adaptation and update to Plan, and implementation.	•	On-track.	B, F, H, I, J
3	Key Performance Indicator - 3  Complete annual analysis and update of target metrics identified in the Four-Year Target Metric Plan including water loss rate with supporting benchmarks and performance indicators.	•	On-track.	В, F, H, I, J
4	Key Performance Indicator - 4  Perform routine leak detection analysis of entire system on established completion interval with update of Mitigation Plan.	•	2022 Leak Detection Project is in progress.	B, F, H, I, J
5	Key Performance Indicator - 5 Conduct routine system pressure management analysis, review, and recommendation development in line with established plan.	•	On-track.	В, F, H, I, J
6	Key Performance Indicator - 6 Conduct 100% of annual unauthorized connections assessments as outlined and in accordance to the Identification Plan.	•	On-track.	B, F, H, I, J
7	Key Performance Indicator - 7 Conduct and implement 100% of Water Loss Task Force Outline and Plan established annual tasks.	•	On-track.	B, F, H, I, J
8	Key Performance Indicator - 8  Perform Legislation Management activities in line with established plan and with focus on emerging issues to enhance legislative and community support for water loss based legislation each calendar year.	•	On-track.	В, F, H, I, J
9	Key Performance Indicator - 9 Perform and complete 2022 planned collection system lining project with data collection pre and post project.	•	On-track.	B, F, H, I, J

	8) Our Operations - WATER STORAGE AND TANK FARM INTEGRATION						
No.	Initiative Description	Status	Comments	Effective Utility Management*			
1	Key Performance Indicator - 1 Ensure peak day factor remains below 3-year average (2.3).		2021 was 2.01.	B, F, H, G			
	Key Performance Indicator - 2 Ensure peak hour factor remains below 3-year average (3.4).		2021 was 2.8.	В, F, H, G			
	Key Performance Indicator - 3 Utilize 105% of the JVWCD Contract Annually.		Ongoing, need to utilize 105% for 2022 (based on 2021 95.7% use).	B, F, H, G			

	9) Our Team - SAFETY AND EMERGENCY PLANNING UPDATES				
No.	Initiative Description	Status	Comments	Effective Utility Management*	
	Key Performance Indicator - 1 Maintain a recordable incident rate of 3.0 or less.	•	On-track.	B, D, G, I	
	Key Performance Indicator - 2  Maintain a preventable vehicle incident rate of 1.5 or less.	•	On-track.	B, D, G, I	
3	Key Performance Indicator - 3 Annual update of Safety and Emergency Plans compliance.	•	On-track.	B, D, G, I	

No.	10) Our Operations - 10-YE Initiative Description	Status	Comments	Effective Utility Management*
1	Key Performance Indicator - 1 Annually update the 10-year Financial Plan.		In progress, 95% complete.	F, G, H
	Key Performance Indicator - 2 Annually update the 10-year Capital Improvement/Infrastructure Management Plan.	•	In progress, 95% complete.	F, G, H
	Key Performance Indicator - 3  Evaluate net revenues required to adequately fund capital improvements and future bond issuances.		In progress, 95% complete.	F, G, H
	Key Performance Indicator - 4 Evaluate debt to equity ratio.	•	Currently 0.08, will be 0.17 when full \$20M SRF loan is drawn. GHID currently uses \$0.08 of debt financing for every \$1.00 in equity financing.	F, G, H

# Ten Attributes Key:

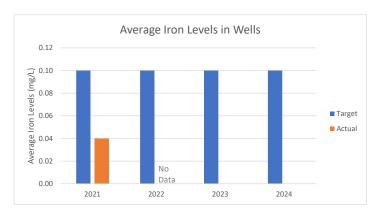
# EFFECTIVE UTILITY MANAGEMENT (EUM)\*

No.	Initiative Description	
1	Product Quality	Α
2	Operational Optimization	В
3	Customer Satisfaction	С
4	Employee and Leadership Development	D
5	Stakeholder Understanding and Support	E
6	Financial Viability	F
7	Enterprise Resiliency	G
8	Infrastructure Strategy and Performance	Н
9	Community Sustainability	1
10	Water Resource Sustainability	j

# 1) Our Community - WATER QUALITY PROTOCOLS

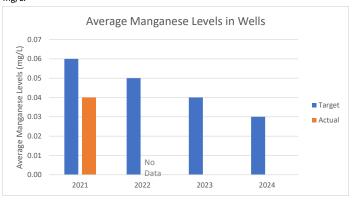
### Key Performance Indicator - 1

Maintain average source iron levels below recommended limit - 0.1 mg/L.



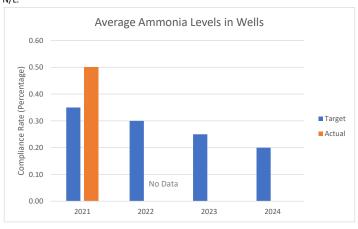
### Key Performance Indicator - 2

Reduce average source manganese levels to below recommended limit - 0.015  $\,$  mg/L.



### **Key Performance Indicator - 3**

Reduce average source ammonia levels to below recommended limit - 0.02 mg-  $\mbox{N/L}.$ 



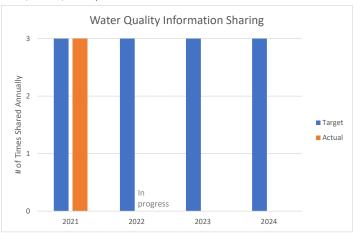
### Key Performance Indicator - 4

Reduce water quality complaints to below 350 per year.



### **Key Performance Indicator - 5**

Share water quality information three times per year in different areas (social media, website, mailers).



### Key Performance Indicator - 6

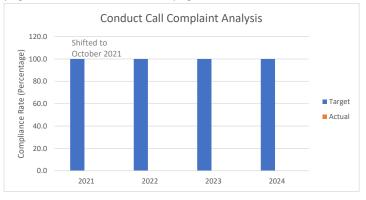
New metric for 2022. Data collection in progress.



# 2) Our Community - DISTRICT COMMUNITY AMBASSADORS PROGRAM

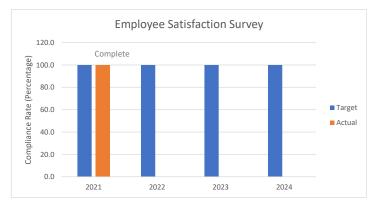
### Key Performance Indicator - 1

Quantify the complaint rates of customer service vs core utility service complaints. Initially using available data to benchmark then looking at progression of data over the course of the program.



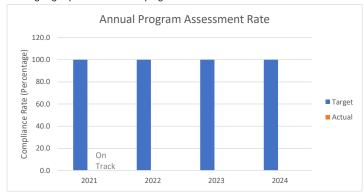
### Key Performance Indicator - 2

Quantify employee satisfaction based on survey data regarding employment, interaction with the public, policy and procedures, etc.



**Key Performance Indicator - 3** 

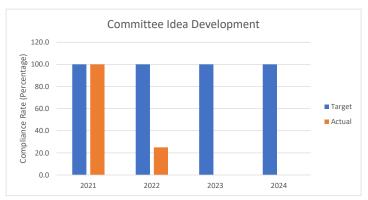
Annually identify stakeholders, conduct outreach, and actively consider input and ongoing improvements to the program.



# 3) Our Community - DISTRICT HISTORICAL PLACEMAKING EFFORTS

### Key Performance Indicator - 1

Two to three ideas per year from committee involving GHID in community placemaking.

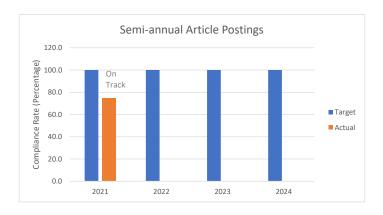


Key Performance Indicator - 2

Annual placemaking efforts posted on website and social media.

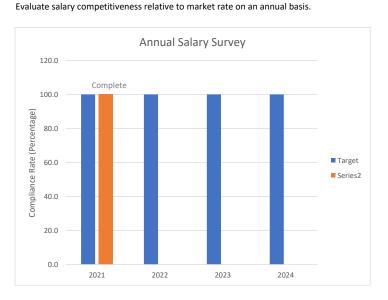


Key Performance Indicator - 3
Semi-annual articles/postings on social media and/or West Valley City journal.



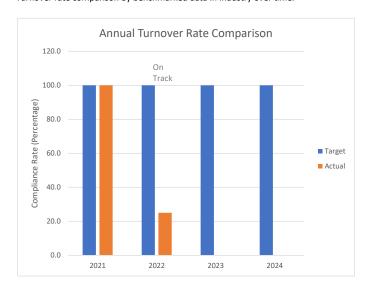
# 4) Our Community - TOTAL COMPENSATION FRAMEWORK

### Key Performance Indicator - 1

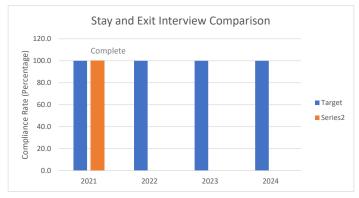


### Key Performance Indicator - 2

Turnover rate comparison by benchmarked data in industry over time.

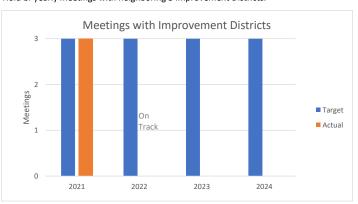


**Key Performance Indicator - 3**Stay and Exit Interview data comparison prior to and annually after rollout of framework.

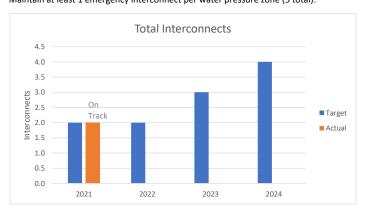


# 5) Our Team - IMPROVEMENT DISTRICT COALITION AND MUTUAL AID

**Key Performance Indicator - 1**Hold bi-yearly meetings with neighboring 3 Improvement Districts.

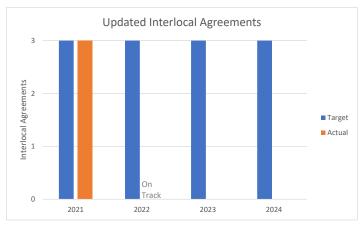


# **Key Performance Indicator - 2**Maintain at least 1 emergency interconnect per water pressure zone (5 total).



### Key Performance Indicator - 3

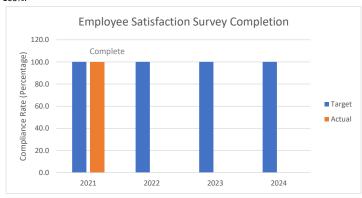
Maintain updated Interlocal Agreements with 3 neighboring entities.



# 6) Our Team - EMPLOYEE ADVISORY BOARD

### Key Performance Indicator - 1

Quantified employee satisfaction based on survey data regarding employment, interaction with the public, policy and procedures ... etc. Survey Complete = 100%.



### 7) Our Community - WATER LOSS TASK FORCE

### Key Performance Indicator - 1

Meter data collection and billing process compliance with established plan procedures and rate tracking of reporting safeguards.



### Key Performance Indicator - 3

Complete annual analysis and update of four-year target metrics identified in the Four-Year Target Metric Plan including water loss rate with supporting benchmarks and performance indicators.



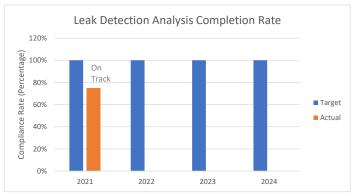
### **Key Performance Indicator - 2**

100% Compliance with Meter Maintenance Plan, including routine calibration and unit output verification, routine adaptation and update to Plan, and implementation.



### Key Performance Indicator - 4

Perform routine leak detection analysis of entire system on established completion interval with update of Mitigation Plan.



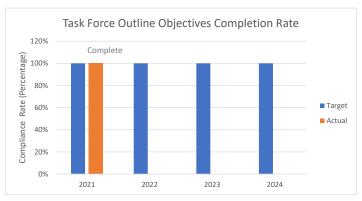
### **Key Performance Indicator - 5**

Conduct routine system pressure management analysis, review, and recommendation development in line with established plan.



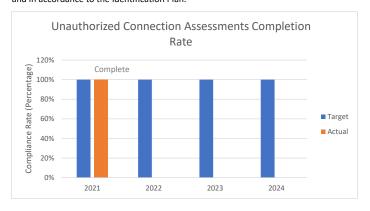
### Key Performance Indicator - 7

Conduct and implement 100% of Water Loss Task Force Outline and Plan established annual tasks.



### Key Performance Indicator - 6

Conduct 100% of annual unauthorized connections assessments as outlined and in accordance to the Identification Plan.



### **Key Performance Indicator - 8**

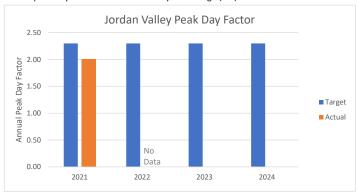
Perform Legislation Management activities in line with established plan and with focus on emerging issues to enhance legislative and community support for water loss based legislation each calendar year.



# 8) Our Operations - WATER STORAGE AND TANK FARM INTEGRATION

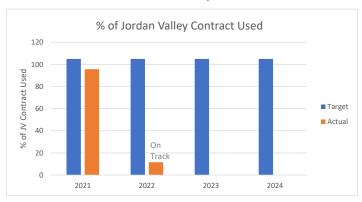
### Key Performance Indicator - 1

Ensure peak day factor remains below 3-year average (2.3).



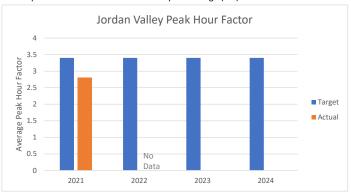
### Key Performance Indicator - 3

Utilize 105% or less of the JVWCD contract annually.



### **Key Performance Indicator - 2**

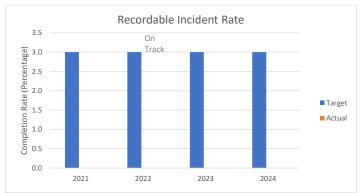
Ensure peak hour factor remains below 3-year average (3.4).



# 9) Our Team - SAFETY AND EMERGENCY PLANNING UPDATES

### Key Performance Indicator - 1

Recordable incident rate of 3.0 or less. New metric for 2022.



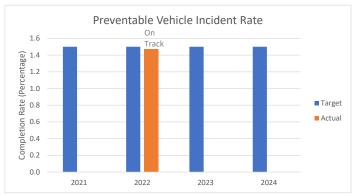
### **Key Performance Indicator - 3**

Annual update of Safety and Emergency Plans compliance.



### Key Performance Indicator - 2

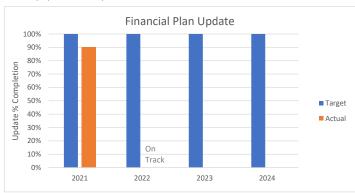
Preventable Vehicle Incident rate of 1.5 or less. New metric for 2022.



### 10) Our Operations - TEN-YEAR CAPITAL IMPROVEMENTS AND FINANCIAL PLAN

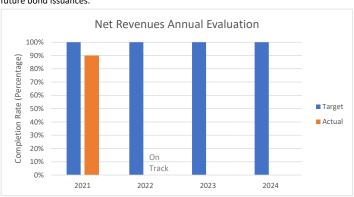
### Key Performance Indicator - 1

Annually update the 10-year Financial Plan.



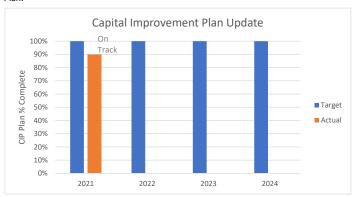
### Key Performance Indicator - 3

Evaluate net revenues required to adequately fund capital improvements and future bond issuances.



### Key Performance Indicator - 2

Annually update the 10-year Capital Improvement/Infrastructure Maintenance Plan.




### **Key Performance Indicator - 4**

Evaluate debt to equity ratio.



# OUR TEAM

- 2022 FIRST QUARTER SAFETY & RISK MANAGEMENT PERFORMANCE UPDATE
- EMPLOYEE UPDATES
- JVWCD REVIEW
- JVWCD CONSERVATION GRANT
- CVWRF REVIEW



# 2022 Safety and Risk Management Performance - Quarter 1 Update



### **Safety Metrics Year to Date:**

		AWW	AWWA National Metrics		
	GHID 2022	25th	50th	75th	
Recordable Incident Rate	0.0	8.0	5.3	3.0	

(Number of Incidents x 200,000) (Total Number of Hours Worked in a Year)

**Lost Time Incident Rate** 

0.0

69.9 18.5 3.3

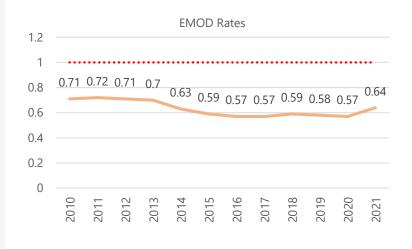
(Number of Lost Time Incidents x 200,000) (Total Hours Worked by All Employees)

**Preventable Vehicle Incident Rate** 

GHID 2022 1.47

(Preventable Vehicle Incidents x 100,000) (Number of Miles Driven)

EMOD Rate GHID 2022









# Our Team – Employee Updates



GHID Tenure	
2 Years or Less	23.9%
3 to 5 Years	26.7%
6 to 10 Years	12.7%
11 to 15 Years	9.9%
16 to 20 Years	14.1%
21+ Years	12.9%

More than half of our staff have less than 5 years of service.

2022 Recruiting Statistics						
# of External Openings	9					
# of Internal Openings	12					
# of HR Screening Interviews	41					
# of Onsite Interviews	58					

To highlight our commitment to internal growth of our staff – in Q1 of this year we have had 9 internal promotions and 3 lateral moves

# **JVWCD REVIEW** 63

### JORDAN VALLEY WATER CONSERVANCY DISTRICT

Monthly Summary of Water Deliveries in Acre Feet March 2022

### Municipal and Industrial (M&I) Water Deliveries

Wholesale System	This Month	Previous Year	% Change	YTD	YTD Prev Year	YTD % Change	Fiscal YTD	Fiscal YTD Prev Year	Fiscal YTD % Change	Contract Amount <sup>1</sup>	% of Contract Used
Bluffdale City	156.81	128.20	22%	431.18	366.10	18%	2,353.42	2,552.97	-8%	3,450	12%
Copperton Improvement District	0.00	0.99	-100%	0.00	0.99	-100%	1.45	1.94	-25%	0	
Draper City	145.24	146.51	-1%	422.72	426.54	-1%	3,008.20	3,580.14	-16%	3,800	11%
Granger-Hunter Improvement District	943.13	438.95	115%	2,724.07	1,743.41	56%	13,440.53	13,506.35	0%	18,500	15%
Herriman City <sup>3</sup>	179.75	306.40	-41%	472.58	613.86	-23%	3,469.03	4,333.46	-20%	5,867	8%
Hexcel Corporation	63.19	49.06	29%	158.03	173.15	-9%	433.39	512.03	-15%	720	22%
Kearns Improvement District	378.57	346.41	9%	1,069.34	996.58	7%	5,250.56	6,355.02	-17%	7,000	15%
Magna Water District	67.54	67.42	0%	197.37	197.37	0%	602.11	596.54	1%	800	25%
Midvale City	90.97	123.68	-26%	274.36	362.57	-24%	2,065.32	2,293.98	-10%	3,085	996
Riverton City	304.90	310.52	-2%	915.71	843.22	9%	3,441.84	3,457.14	0%	4,000	23%
South Jordan City <sup>3</sup>	576.37	518.87	11%	1,609.74	1,529.92	5%	10,677.25	13,142.84	-19%	18,000	9%
City of South Salt Lake	81.88	86.67	-6%	230.49	371.59	-38%	746.38	1,018.81	-27%	1,020	73%
Taylorsville-Bennion Improvement District	490.81	507.53	-3%	1,396.06	1,433.76	-3%	3,686.08	3,624.93	2%	4,700	30%
Utah Department of Corrections	42.88	40.01	7%	124.75	113.88	10%	328.19	349.50	-6%	548	23%
WaterPro, Inc.	86.22	0.02	430987%	275.08	0.02	1375314%	1,075.03	1,111.74	-3%	950	29%
City of West Jordan <sup>3</sup>	873.57	883.07	-1%	2,506.42	2,627.59	-5%	13,232.73	15,864.08	-17%	20,000	13%
White City Water Improvement District	0.00	0.00		0.00	0.00		0.00	0.00		0	
Willow Creek Country Club <sup>6</sup>	3.69	0.66	458%	3.89	0.86	352%	176.00	242.54	-27%	0	
Wholesale System Subtotal	4,485.51	3,954.97	13%	12,811.78	11,801.40	9%	63,987.51	72,544.01	-12%	92,440	14%
Retail System <sup>2</sup>	329.80	324.96	196	948.31	952.94	096	5,178.09	6,180.06	-16%		
Total Wholesale & Retail	4,815.32	4,279.93	13%	13,760.10	12,754.34	8%	69,165.60	78,724.07	-12%		
Other M&I Deliveries											
MWDSLS (Treated and Transported) <sup>4</sup>	465.65	279.80	66%	1,266.40	852.65	49%	8,332.06	9,639.44	-14%		
District Use (Non-revenue) <sup>5</sup>	28.89	25.68	13%	82.56	76.53	8%	414.99	472.34	-12%		
Other M&I Subtotal	494.54	305.48	62%	1,348.96	929.18	45%	8,747.06	10,111.78	-13%		
Total M&I Deliveries	5,309.85	4,585.41	16%	15,109.06	13,683.52	10%	77,912.66	88,835.85	-12%		
Irrigation and Raw Water Deliveries											
Welby Jacob Water Users	0.00	0.00		0.00	0.00		15,502.88	19,762.45	-22%		
Total Irrigation and Raw Water	0.00	0.00		0.00	0.00		15,502.88	19,762.45	-22%		
Total Deliveries	5,309.85	4,585.41	16%	15,109.06	13,683.52	10%	93,415.54	108,598.30	-14%		

<sup>1</sup> The City of South Salt Lake contract is based on a fiscal year. All other contracts are based on a calendar year.

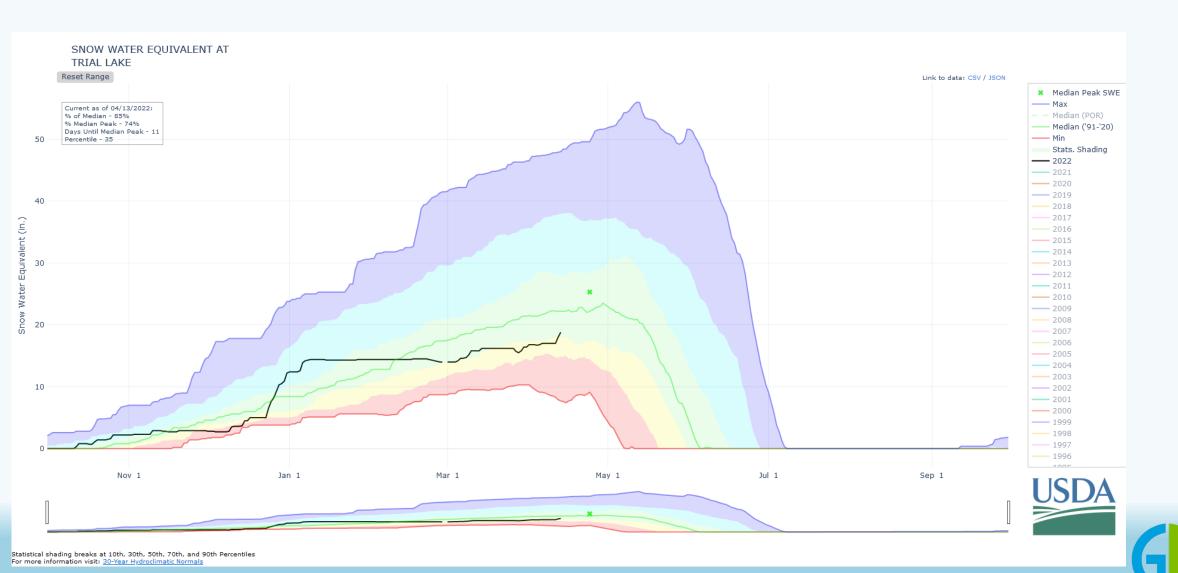


<sup>&</sup>lt;sup>2</sup> Retail deliveries are finalized after billing. Preliminary estimates using AMI data are made for the month previous to today. 3 Contract amount is minimum purchase plus remediated water.

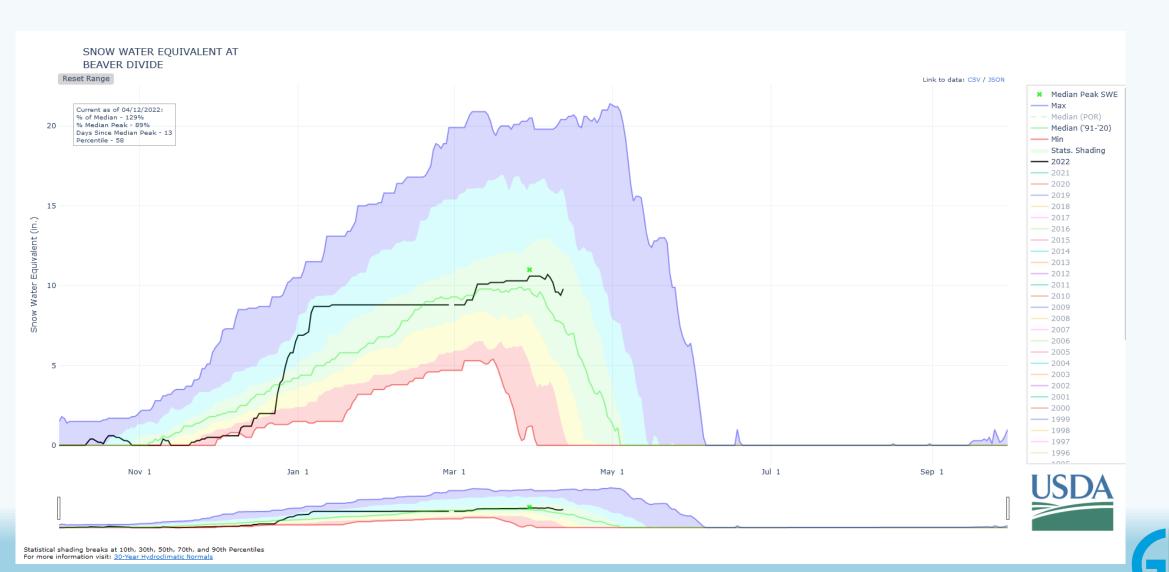
<sup>4</sup> Water treated and transported for MWDSLS by JVWCD is delivered to Salt Lake City at 2100 South.

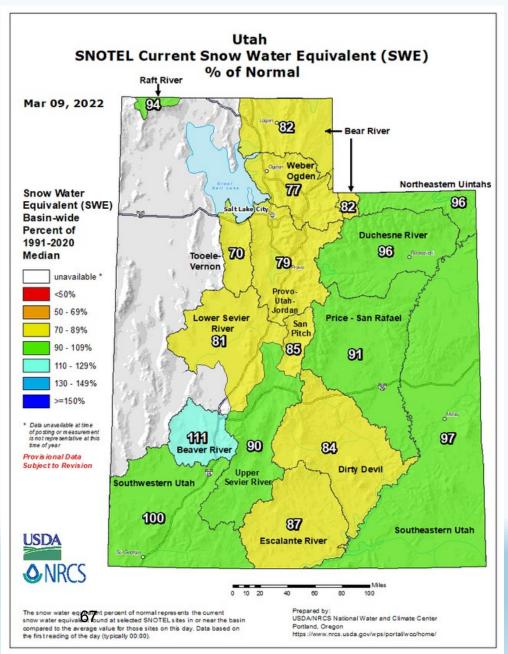
<sup>5</sup> District Use (Non-revenue) includes water consumed in breaks, reservoir washing, fires, irrigation and facility potable water.

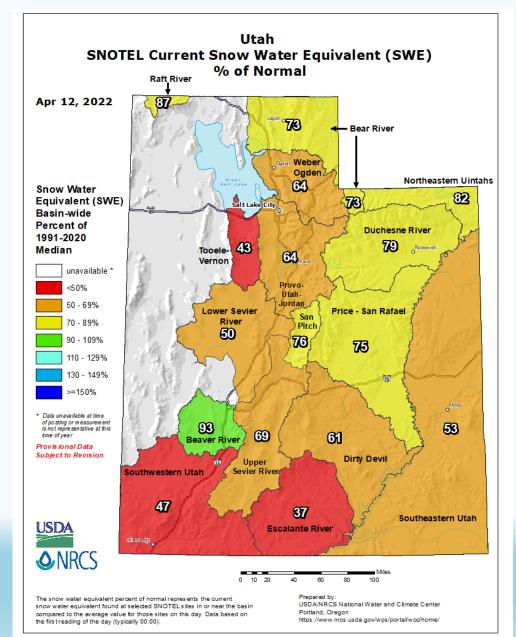
Willow Creek Country Club average annual usage is estimated at 350 acre-feet.



**GRANGER-HUNTER** 





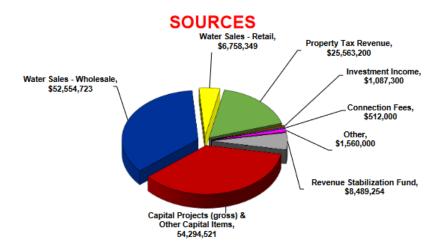




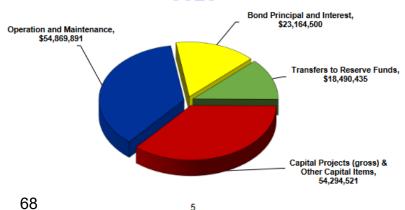


Financial Plan for the 2022/2023 Budget

### OVERVIEW - 2022/2023 BUDGET (SOURCES & USES)



### **USES**



# JORDAN VALLEY WATER

### JORDAN VALLEY WATER CONSERVANCY DISTRICT

2022/2023 TENTATIVE Water Rates Summary

### WHOLESALE WATER RATES (NON-PUMPED)

MEMBER AGENCY (Rate per Acre Foot)	PUMP ZONES	2021/2022 RATES	2022/2023 RATES	\$ CHANGE	% CHANGE
Bluffdale City Water	JVWTP	\$529.86	\$565.38	\$35.52	6.7%
Draper City		513.17	532.54	19.37	3.8%
Draper Irrigation (Water Pro)		739.56	772.01	32.45	4.4%
Granger-Hunter Impr. District	B North	548.23	557.28	9.05	1.7%
Herriman City	C South D South	610.70	630.53	19.83	3.2%
Hexcel Corporation	B North	401.51	420.72	19.21	4.8%
Kearns Improvement District	B North	540.75	561.53	20.78	3.8%
Magna Water District	B North	386.26	397.14	10.88	2.8%
Midvale City Water		449.14	501.34	52.20	11.6%
Riverton City	C South	476.79	483.59	6.80	1.4%
City of South Jordan	B North/South, C South, D South	513.83	532.79	18.96	3.7%
City of South Salt Lake	e seatti, e seatti	416.56	408.51	(8.05)	-1.9%
Utah Dept. of Corrections		386.72	397.51	10.79	2.8%
Taylorsville-Bennion Impr. Dist.	B North	384.34	395.21	10.87	2.8%
City of West Jordan	B North/South, C South, D South	517.68	530.43	12.75	2.5%
BLOCK 2 RATE	Plus Pumping	1,070.07	1,094.58	24.51	2.3%
BCWTP RATE		498.86	527.65	28.79	5.8%

BCWTP RATE		498.86	527.65	28.79	5.8%
BLOCK 2 RATE	Plus Pumping	1,070.07	1,094.58	24.51	2.3%

ZONE	PUMP ZONE SURCHARGE						
B North	\$22.62	\$22.92	\$0.30	1.3%			
B South	41.98	41.60	(0.38)	-0.9%			
C South	60.43	57.93	(2.50)	-4.1%			
D South	105.76	99.74	(6.02)	-5.7%			
JVWTP	29.96	29.58	(0.38)	-1.3%			

METER SIZE	MET	METER BASE CHARGE (MONTHLY)							
4"	\$25.00	\$25.00	\$0.00	0.0%					
6"	50.00	50.00	0.00	0.0%					
8"	78.00	78.00	0.00	0.0%					
10"	114.00	114.00	0.00	0.0%					
12"	168.00	168.00	0.00	0.0%					
14"	228.00	228.00	0.00	0.0%					
16"	300.00	300.00	0.00	0.0%					
18"	378.00	378.00	0.00	0.0%					
20"	462.00	462.00	0.00	0.0%					
24"	672.00	672.00	0.00	0.0%					
30"	1,050.00	1,050.00	0.00	0.0%					





# **JVWCD Conservation Grant**

Each May, GHID submits a Conservation Grant request to JVWCD for approval. Funding is matched using tiers based on quantifiable water savings. JVWCD's maximum contribution limit is set at \$68,500.

For the 2022-2023 JVWCD budget year, GHID would like to propose the following.

2023 Conservation Calendars (apx. 2500)

Estimated cost \$2,000. Recommending Tier 3 (60% GHID match requirement)

2023 Updated Welcome Packets for New Customers (apx. 500)

Estimated cost \$1,500. Recommending Tier 3 (60% GHID match requirement)

2023 Leak Detection Program Continuation (remaining portion of the District)

Estimated cost \$80,000. Recommending Tier 1 (20% GHID match requirement)

In the past, this has been approved as a tier 2. Projects that provide water use feedback to customers are considered tier 1. We are adding a customer feedback component to our proposal to hopefully meet this qualification.

If submission requests above are approved as recommended, \$3,100 (plus GHID match) remains.

Possible proposal suggestions:

Small portion of District landscaping project (possible tier 1)

Conservation promotional materials to be given away at events (tier 3)

Toilet leak detection dye tablets (tier 3)

Additional suggestions?



# **CVWRF** REVIEW 71

# Central Valley Water Reclamation Update—April 2022

# Central Valley Water Reclamation Facility Monthly Cost Summary March 31, 2022

Description	Monthly Costs	Member Entity	Capital %
Facility Operation	1,881,563	Cottonwood	15.6537
Pretreatment Field	103,402	Mt Olympus	24.3012
Entity Lab Work	8,770	Granger-Hunter	25.6526
Net Lab Costs	104,114	Kearns	10.8618
Bond Trust Payment	1,472,646	Murray	7.7608
Bond/Cash Capital 2021C	3,175,784	South Salt Lake	4.8929
State Loan	3,077,529	Taylorsville-Ben	10.8770
Pay-as-you-go CIP	373,522		100.0000

T		O & M Monthly							
	Member Entity	Capital %	Average %	Pretreatment %					
_	Cottonwood	15.6537%	15.8048%	3.93%					
	Mt Olympus	24.3012%	24.9224%	16.78%					
	Granger-Hunter	25.6526%	24.3953%	36.31%					
	Kearns	10.8618%	10.9948%	3.93%					
	Murray	7.7608%	7.8448%	17.27%					
	South Salt Lake	4.8929%	4.9666%	20.22%					
	Taylorsville-Ben	10.8770%	11.0713%	1.56%					
		100.0000%	100.0000%	100.0000%					

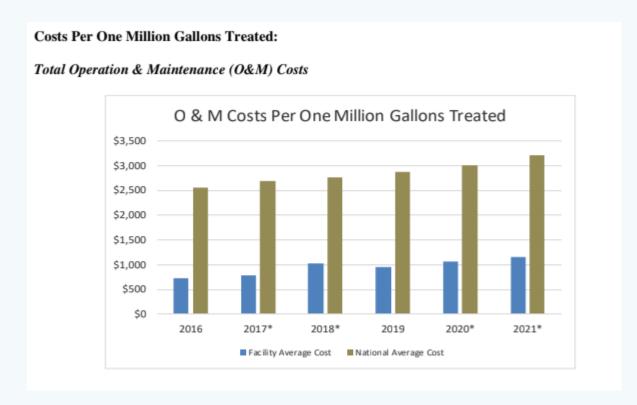
10,197,330

Mount								Taylorsville-	
Calculation	Description	Cottonwood	Olympus	Granger-Hunter	Kearns	Murray	South Salt Lake	Bennion	Total
Monthly flows % (Table 5)	Facility Operation	297,377.27	468,930.66	459,012.94	206,874.09	147,604.85	93,449.71	208,313.48	1,881,563.00
Directly reimbursable costs	Pretreatment Field	4,063.70	17,350.86	37,545.27	4,063.70	17,857.53	20,907.88	1,613.07	103,402.01
Directly reimbursable costs	Entity Lab Work	210.00	1,489.00	2,389.00	105.00	2,104.00	1,513.25	960.00	8,770.25
Monthly flows % (Table 5)	Net Lab Costs	16,454.97	25,947.65	25,398.86	11,447.10	8,167.52	5,170.91	11,526.73	104,113.74
	Total O & M	318,105.94	513,718.17	524,346.07	222,489.89	175,733.90	121,041.75	222,413.28	2,097,849.00
2021C Bond Entit	ty Draws (Do not pay)	497,127.70	771,753.62	814,671.17	344,947.31	246,466.24	_	345,430.03	3,020,396.07
State Loa	n Draws (Do not pay)	481,747.16	747,876.48	789,466.20	334,275.04	238,840.87	-	334,742.83	2,926,948.58
	State Loan SSL	-	-	-	-		150,580.42	-	150,580.42
	Cash Entity Capital	-	-	-	-	-	155,387.94	-	155,387.94
Monthly	y CIP (pay-as-you-go)	58,470.01	90,770.33	95,818.10	40,571.21	28,988.30	18,276.06	40,627.99	373,522.00
2017 A & B	Bond Trust Payments	53,647.53	-	87,915.25	40,836.00	26,597.60	16,768.62	-	225,765.00
2019A	Bond Trust Payments	59,535.15	-	97,563.75	41,310.27	29,515.83	-	-	227,925.00
2020A L	oan DSRF Payments	6,514.97	10,114.01	10,676.41	4,520.62	3,230.05	-	4,526.95	39,583.01
2020	A Loan DS Payments	5,637.21	8,751.35	9,237.98	3,911.56	2,794.87	-	3,917.04	34,250.01
	2021A Bank of Utah	19,700.49	30,583.55	32,284.31	13,669.79	9,767.12	6,157.81	13,688.92	125,851.99
2021B	Bond Trust Payments	21,347.11	33,139.79	34,982.71	14,812.35	10,583.48	6,672.50	14,833.07	136,371.01
2021C	Bond Trust Payments	112,398.51	174,490.51	184,193.15	77,991.28	55,726.01	-	78,100.54	682,900.00
Total	Entity Bill for Month	655,356.92	861,567.71	1,077,017.73	460,112.97	342,937.16	474,885.10	378,107.79	4,249,985.38

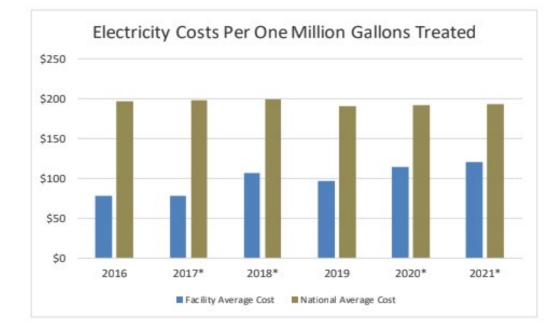
Member Entity	2017A Bond %	2017B Bond %	2019A Bond %	2020A Loan %	2021A Bond %	2021B Bond %	2020C Bond %
Cottonwood	29.0098%	0.00%	26.1205%	16.4590%	15.6537%	15.6537%	16.4590%
Mt Olympus	0.00%	0.00%	0.0000%	25.5514%	24.3012%	24.3012%	25.5514%
Granger-Hunter	47.5400%	0.00%	42.8052%	26.9722%	25.6526%	25.6526%	26.9722%
Kearns	0.00%	100.00%	18.1245%	11.4206%	10.8618%	10.8618%	11.4206%
Murray	14.3826%	0.00%	12.9498%	8.1602%	7.7608%	7.7608%	8.1602%
South Salt Lake	9.0676%	0.00%	0.0000%	0.0000%	4.8929%	4.8929%	0.0000%
Taylorsville-Ben	0.00%	0.00%	0.0000%	11.4366%	10.8770%	10.8770%	11.4366%
	100.0000%	100.00%	100.0000%	100.0000%	100.0000%	100.0000%	100.0000%



#### Central Valley Water Reclamation Update- April 2022

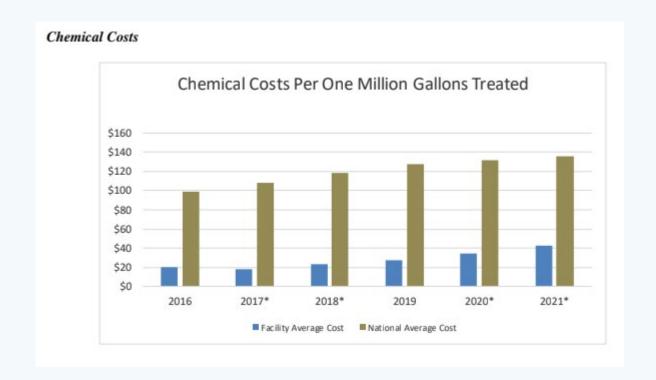


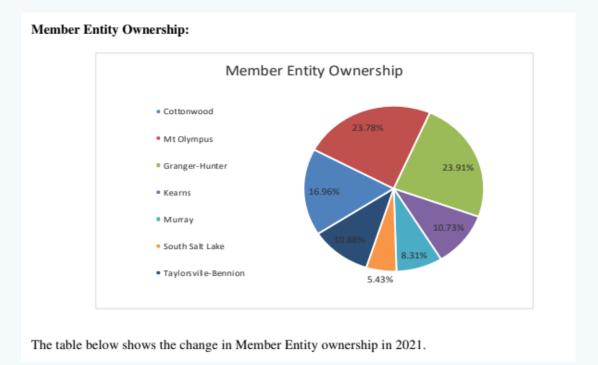
#### Electricity Costs





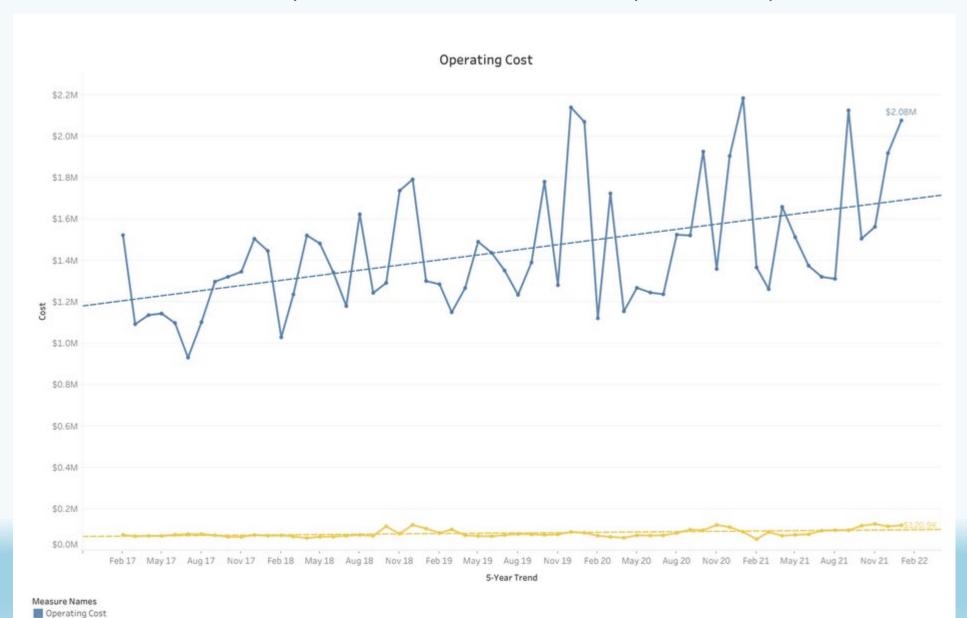
#### Central Valley Water Reclamation Update- April 2022







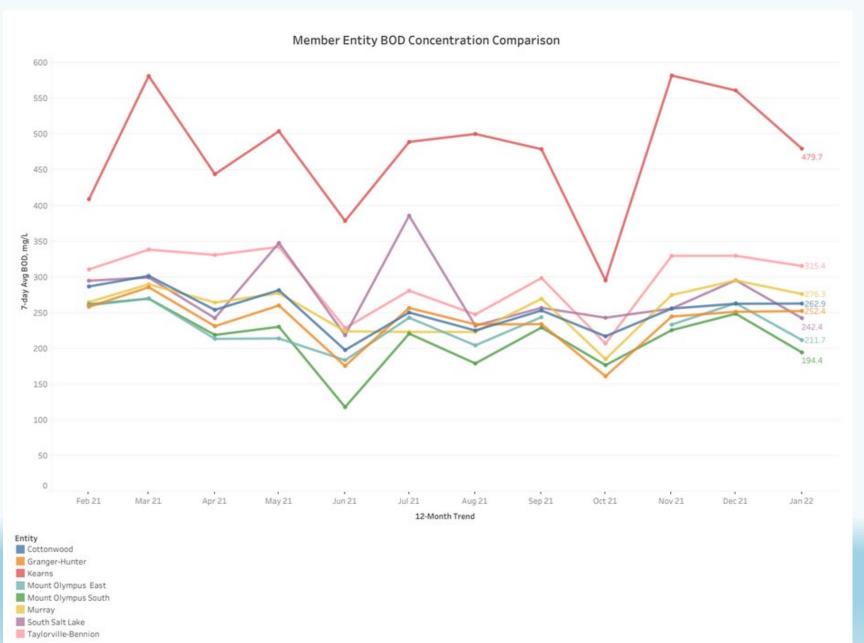
#### Central Valley Water Reclamation Update- April 2022





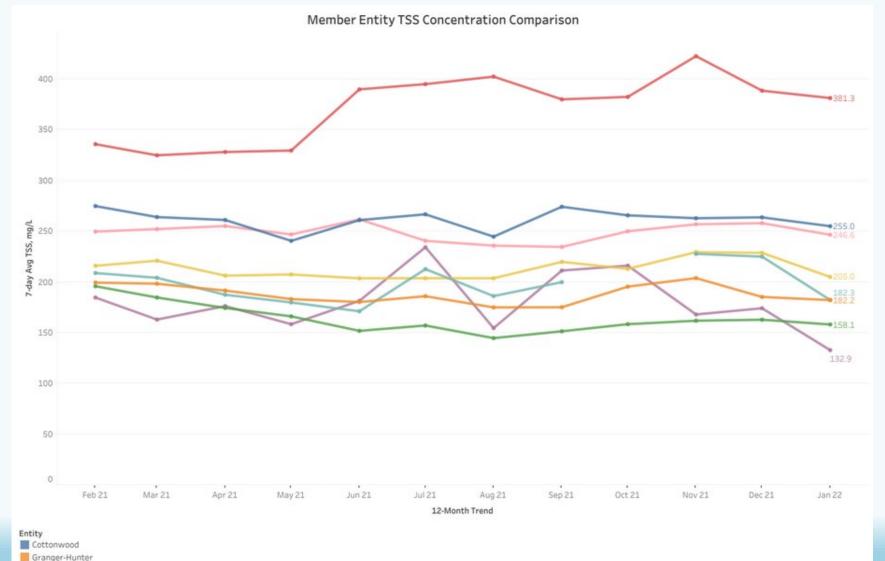
Power and NG Cost

## Central Valley Water Reclamation Update—April 2022





## Central Valley Water Reclamation Update—April 2022





Kearns

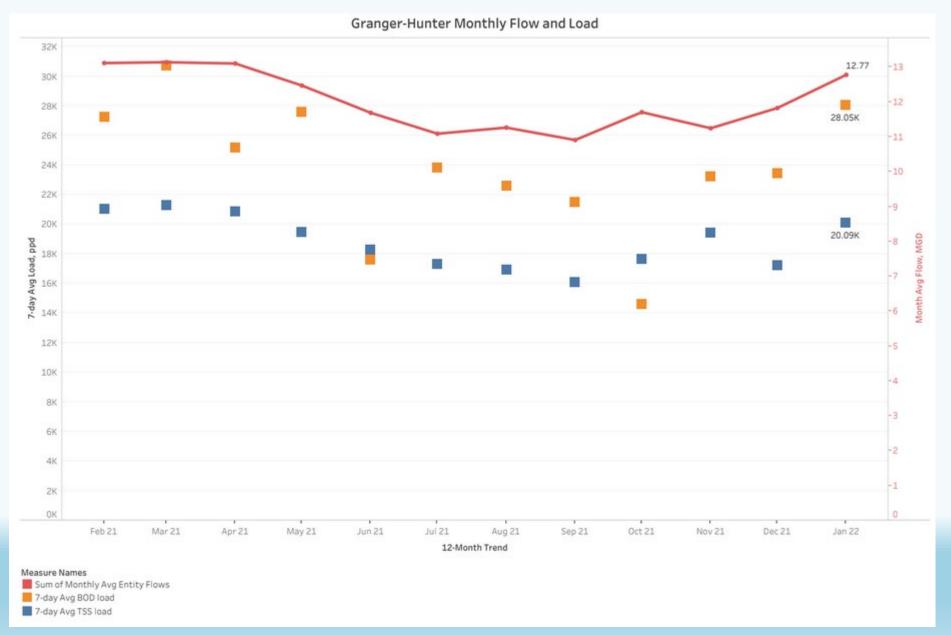
Murray

South Salt Lake

Taylorville-Bennion

Mount Olympus East
Mount Olympus South

## Central Valley Water Reclamation Update—April 2022





# OUR OPERATIONS

- BOND COUNSEL SERVICES APPROVAL
- SURPLUS APPROVAL
- MARCH FINANCIAL REPORT
- MARCH PAID INVOICE REPORT
- WATER MAINTENANCE UPDATE
- METER SYSTEMS UPDATE
- WASTEWATER MAINTENANCE UPDATE
- WATER SUPPLY REVIEW
- INFRASTRUCTURE FUNDING OPPORTUNITIES UPDATE
- CAPITAL PROJECTS UPDATE
- ENGINEERING UPDATE



2888 South 3600 West • P.O. Box 701110 • West Valley City, Utah 84170-1110 • Phone (801) 968-3551 • Fax (801) 968-5467 • www.ghid.org

**Date:** April 14, 2022

**To:** Granger-Hunter Improvement District Board of Trustees

From: Austin Ballard, CPA, Controller

**Subject:** Recommendation to Award Bond Counsel Contract to Gilmore & Bell, P.C.

The 2022 Budget includes an assumption that the District, subject to Board approval, will issue a \$17 million bond to finance several water and wastewater projects. To help facilitate the purchase of the bond, the District is seeking professional services from a law firm to provide Bond Counsel services that will help the District draft and file all related paperwork to issuance of any bond(s) for the District. The proposed contract is for a five-year (5) term with the District reserving the right to terminate the contract with thirty (30) days written notice.

A Request for Proposal (RFP) was posted on the State of Utah's website (Utah Public Procurement Place, a.k.a. SciQuest), in accordance with State of Utah Procurement Code 63G(6a). Three firms responded, Gilmore & Bell, P.C., Farnsworth Johnson PLLC and Chapman & Cutler LLP, all of which met our qualifications. The selection committee consisted of District staff and one board member: Austin Ballard-Controller, Todd Marti-Assistant General Manager/District Engineer, Troy Stout-Assistant General Manager/COO and Roger Nordgren-Board Member. The committee ranked the three proposals based on the preestablished criteria of the RFP: responsiveness and completeness of response, firm experience, attorney qualifications, references and cost proposal. The District also requested a "Best and Final Offer," in accordance with State of Utah Procurement Code, from the firms relating to the cost of issuance per \$1,000 bond issuance. The committee results were as follows:

Bond Counsel	Score
Gilmore & Bell, P.C.	94
Proposer 2	74
Proposer 3	62

In the event that no bonds are sold, Gilmore & Bell, P.C. only requests that the District reimburse the firm for actual newspaper publication fees and any required travel expenses.

The selection committee recommends approving a contract with Gilmore & Bell, P.C. for Bond Counsel services. Thank you for your consideration.



#### Surplus of Equipment

- 1. Mini Excavator 305 5E2CR
- 2. 2017 Hrs. 1316
- 3. Have reviewed multiple websites, both auctions and local sellers.
- 4. Estimated final sale amount: \$40,000-\$60,000



Approval Requested: Consider approval of the District's plan to surplus Unit #43, a Mini Excavator 305 5E2CR.







#### **REVENUES**

IMPROVEMENT DISTRICT	IK			Amended					
		Actual		Budget	% of		Actual	Budget	% of
		3/31/2021		2021	<b>Budget</b>		3/31/2022	2022	<b>Budget</b>
REVENUES			-			_			
Operating Revenues:									
Water Sales	\$	2,291,859	\$	19,884,000	11.5%	\$	2,359,081	\$ , -,	11.1%
Sewer Service Charges		2,138,892		11,677,000	18.3%		2,492,934	13,779,000	18.1%
Central Valley Assessmt		673,955		2,700,000	25.0%		676,973	2,700,000	25.1%
Engineering Fees		575		7,000	8.2%		24,904	7,000	355.8%
Connection fees		9,264		40,000	23.2%		8,065	40,000	20.2%
Inspection		21,768		55,000	39.6%		25,557	55,000	46.5%
Delinquent/Turn-on Fees		870		35,000	2.5%		13,432	35,000	38.4%
Conservation Grant	_	2,446	-	41,300	5.9%	_	626	51,000	1.2%
Total Operating Revenue	_	5,139,629	-	34,439,300	14.9%	-	5,601,572	37,943,000	14.8%
Property Tax Revenue:									
Property Tax		(38,039)		3,400,000	-1.1%		27,078	4,974,000	0.5%
Motor Vehicle		51,611		250,000	20.6%		48,769	260,000	18.8%
Personal Property		195,691		325,000	60.2%		204,709	392,000	<b>52.2%</b>
Delinquent Tax/Interest		26,911		80,000	33.6%		20,193	80,000	25.2%
Tax Increment for RDA	_	-		200,000	0.0%	_	-	170,000	0.0%
Total Property Tax Revenue	_	236,174	_	4,255,000	5.6%	_	300,749	5,876,000	5.1%
Non-operating Revenue:									
Impact Fees - Water		155,722		450,000	34.6%		78,567	500,000	15.7%
Impact Fees - Sewer		95,781		200,000	47.9%		54,044	275,000	19.7%
Interest		38,127		250,000	15.3%		40,772	125,000	32.6%
Sale of Surplus Equipment		223		40,000	0.6%		604	40,000	1.5%
Other		29,949		120,000	25.0%		17,184	120,000	14.3%
		_5,5 76		,			,	,	
Total Non-operating Revenue	_	319,802	-	1,060,000	30.2%	-	191,171	1,060,000	18.0%
Total Revenues	\$	5,695,605	\$	39,754,300	14.3%	\$	6,093,492	\$ 44,879,000	13.6%

<sup>\*2021</sup> amounts have been adjusted from what was presented during 2021 board meetings. The adjustments include removing accruals made to the 2021 amounts.

Percent of Year Completed: 25.00%



#### **EXPENSES**

GRANGER-HUNTER		Actual 3/31/2021		Amended Budget 2021	% of Budget		Actual 3/31/2022		Budget 2022	% of Budget
EXPENSES	_					-				
Payroll Wages:						_				
Salaries & Wages	\$	1,095,941	\$	4,893,240	22.4%	\$	1,139,160	\$	5,175,735	22.0%
Overtime Wages		15,755		175,000	9.0%		17,471		150,000	11.6%
On-call Pay		15,757		71,280	22.1%		15,491		71,280	21.7%
Incentive Pay		455		15,000	3.0%		714		4,000	17.9%
Vehicle Allowance		1,291		9,000	14.3%		1,701		7,200	23.6%
Other/OPEB		-		250,000	0.0%		-		21,450	0.0%
Clothing Allowance	-	1 100 100	_	21,450	0.0%	-	4 474 507	. –	40,000	0.0%
Total Payroll Wages	-	1,129,199	_	5,434,970	20.8%	-	1,174,537	. –	5,469,665	21.5%
Payroll Benefits:										
State Retirement Plan		197,123		947,920	20.8%		206,008		990,339	20.8%
401K Plan		130,413		594,210	21.9%		135,683		627,040	21.6%
Health/Dental Insurance		562,103		1,687,023	33.3%		678,469		1,825,000	37.2%
Medicare		16,072		72,730	22.1%		16,707		76,367	21.9%
Workers Compensation Ins		11,775		40,000	29.4%		7,901		40,000	19.8%
Life/LTD/LTC Insurance		30,944		75,000	41.3%		10,572		68,400	15.5%
State Unemployment	_		_	10,000	0.0%	_	-	_	5,000	0.0%
Total Payroll Benefits	-	948,430	_	3,426,883	27.7%	-	1,055,340	. –	3,632,146	29.1%
Operations & Maintenance:										
Repair & Replacement		109,795		801,400	13.7%		178,712		1,182,300	15.1%
Building & Grounds		20,465		82,450	24.8%		20,116		79,450	25.3%
Vehicle Maint & Fuel		47,306		193,680	24.4%		66,848		286,390	23.3%
Vehicle Lease		63,457		225,800	28.1%		32,558		118,000	27.6%
Tools & Supplies		20,072		89,750	22.4%		21,628		67,957	31.8%
Water Purchases		719,244		10,717,260	6.7%		1,429,141		10,824,567	13.2%
Treatment Chemicals		12,051		41,300	29.2%		1,002		43,500	2.3%
Water Lab Testing Fees		3,021		66,500	4.5%		820		74,500	1.1%
Utilities	_	99,142		905,000	11.0%	_	66,380		923,900	7.2%
Total O&M	_	1,094,553	_	13,123,140	8.3%		1,817,205	_	13,600,564	13.4%
CVWRF:										
Facility Operations		948,880		5,517,471	17.2%		846,478		5,546,334	15.3%
Project Betterments		122,701		1,748,831	7.0%		187,541		1,660,415	11.3%
Interceptor Monitoring		-		-	0.0%		-		-	0.0%
Pre-treatment Field		49,686		286,024	17.4%		54,325		363,160	15.0%
Laboratory		44,420		251,563	17.7%		41,368		274,019	15.1%
CVW Debt Service		401,805	_	3,311,053	12.1%	_	782,774	_	6,522,160	12.0%
Total CVWRF	\$	1,567,492	\$	11,114,942	14.1%	\$	1,912,486	\$	14,366,088	13.3%

<sup>\*2021</sup> amounts have been adjusted from what was presented during 2021 board meetings. The adjustments include removing accruals made to the 2021 amounts.



	Actual 3/31/2021		Budget 2021	% of Budget		Actual 3/31/2022		Budget 2022	% of Budget
General & Administrative:		_	_		_		•		
Office Supplies/Printing	\$ 6,863	\$	27,840	24.7%	\$	5,312	\$	24,210	21.9%
Postage & Mailing	22,097		155,550	14.2%		25,260		155,775	16.2%
General Administrative	8,217		133,810	6.1%		16,236		76,660	21.2%
Computer Supplies	137,894		471,167	29.3%		135,168		473,660	28.5%
General Insurance	260,523		360,595	72.2%		194,641		394,830	49.3%
Utilities	15,972		95,500	16.7%		23,079		87,288	26.4%
Telephone	16,593		113,600	14.6%		19,071		127,200	15.0%
Training & Education	11,202		97,475	11.5%		24,777		102,500	24.2%
Safety	4,749		40,620	11.7%		8,335		41,425	20.1%
Legal fees	10,228		54,000	18.9%		6,994		53,000	13.2%
Auditing Fees	-		12,000	0.0%		-		12,000	0.0%
Professional Consulting	48,744		347,400	14.0%		27,180		156,500	17.4%
Public Relations/Conservation	-		98,500	0.0%		1,520		87,500	1.7%
Banking & Bonding	74,868		332,900	22.5%		79,148		337,280	23.5%
Payments to Other Gov't Agencies	- 1,000		-	0.0%		78,728		171,000	46.0%
Admin Contingency	_		180,000	0.0%				180,000	0.0%
Total General Administrative	617,950	-	2,520,957	24.5%	-	645,449	•	2,480,828	26.0%
rotar Conorar Hammonativo	017,000	-	2,020,001	241070	_	010,110	•	2,400,020	20.070
Total Operating Expenses	5,357,624		35,620,892	15.0%		6,605,017		39,549,291	16.7%
Net Operating Revenues	337,981	=	4,133,408	8.2%	_	(511,525)		5,329,709	-9.6%
Indirect Operating Expenses:									
Depreciation			8,000,000	0.0%				8,250,000	0.0%
RDA Pass-Through	-		200,000	0.0%		-			0.0%
Total Indirect Operating Exp		-	8,200,000	0.0%	_			170,000 8,420,000	0.0%
rotal mullect Operating Exp		-	6,200,000	0.076	_	-		6,420,000	0.0%
Equipment and Infrastructure:									
Infrastructure	617,624		21,142,000	2.9%		2,113,238		36,358,000	5.8%
New Vehicles & Equipment	31,885		625,810	5.1%		297,912		728,660	40.9%
Total Equipment	649,509	_	21,767,810	3.0%	_	2,411,150	•	37,086,660	6.5%
		_			_		•		
Debt Service:									
Bond Interest and Fees	36,781		207,388	17.7%		35,710		703,278	5.1%
Bond Principal Pmt ('21 Bond)	295,000		311,000	94.9%		321,000		321,000	100.0%
Bond Principal Pmt ('19 Bond)	532,000		532,000	100.0%		753,000		753,000	100.0%
Total Debt Service	863,781	_	1,050,388	82.2%		1,109,710		1,777,278	62.4%
Total Equip & Debt Service	1,513,290	_	22,818,198	6.6%	_	3,520,860		38,863,938	9.1%
Net Revenues	(1,175,309)	_	(26,884,790)	4.4%	_	(4,032,385)		(41,954,229)	9.6%
Infrastructure and Debt							-		
Add back Depreciation	_		8,000,000	0.0%		_		8,250,000	0.0%
Add back Infrastructure	617,624		21,142,000	2.9%		2,113,238		36,358,000	5.8%
Add back iiiiastiuctuie	017,024		21,172,000	£.3 /0		۷,۱۱۵,۷۵۵		30,330,000	J.U /0
Net Revenues, net of Infr & Depr	\$ (557,685)	\$	2,257,210	-24.7%	\$	(1,919,147)	\$	2,653,771	-72.3%

<sup>\*2021</sup> amounts have been adjusted from what was presented during 2021 board meetings. The adjustments include removing accruals made to the 2021 amounts.



CHECK

VENDOR SET: 01 Granger - Hunter Improvem

BANK: \* ALL BANKS

DATE RANGE: 3/01/2022 THRU 3/31/2022

VENDOR	I.D.	NAME		STATUS	DATE	AMOUNT	DISCOUNT	NO	STATUS	AMOUNT	
3380 3380	C-CHECK	OFFICE OF STATE OFFICE OF STATE OFFICE OF STATE	DEBT COLUNPOST	V	3/15/2022			123791		242.34CR	Employee payroll garnishment was rescinded by garnishor
	M-CHECK	OFFICE OF STATE	DEBT COLUNPOST	V	3/21/2022			123791			
* *	TOTALS * *		NO			INVOICE AMOUNT	DISCO	UNTS	CHECI	K AMOUNT	
REC	GULAR CHECKS:		0			0.00		0.00		0.00	
	HAND CHECKS:		0			0.00		0.00		0.00	
	DRAFTS:		0			0.00		0.00		0.00	
	EFT:		0			0.00		0.00		0.00	
	NON CHECKS:		0			0.00		0.00		0.00	
	VOID CHECKS:		1 VOID DEBITS VOID CREDITS	;	0.00 242.34CR	242.34CF	R	0.00			
TOTAL E	ERRORS: 0										
			NO			INVOICE AMOUNT	DISCO	UNTS	CHEC	X AMOUNT	
VENDO	OR SET: 01 BANK: *	TOTALS:	1			242.34CF	3	0.00		0.00	
BANK:	: * TOTALS:		1			242.34CF	2	0.00		0.00	

CHECK CHECK

CHECK

VENDOR SET: 01 Granger - Hunter Improvem

BANK: GENCK GENERAL - CHECKING DATE RANGE: 3/01/2022 THRU 3/31/2022

VENDOR	I.D.	NAME	STATUS	CHECK DATE	AMOUNT	DISCOUNT	CHECK NO	CHECK STATUS	CHECK AMOUNT	
3380	C-G12202203216714 01 22080	OFFICE OF STATE DEBT COLLECTION CASE #135309318/ACCT #499542 GARNISHMENT PAYABLE	N 3,	/23/2022 309318/ACCT	242.34CR		000000			
	I-G12202203156708 01 22080	CASE #135309318/ACCT #499542 GARNISHMENT PAYABLE		/23/2022 309318/ACCT	242.34		000000			
0001	I-T1 202203016688	US TREASURY FEDERAL WITHHOLDING	D 3,	/01/2022			001431			
	01 23010 I-T4 202203016688	FEDERAL W/H & MEDICARE PAYABL MEDICARE WITHHOLDING	EFEDERAL WI		16,167.44		001431			
	01 23010 01 500150	FEDERAL W/H & MEDICARE PAYABL MEDICARE		WITHHOLDING WITHHOLDING	2,722.01 2,722.01			:	21,611.46	
2532	I-HSB202203016688	HEALTHEQUITY INC HEALTH SAVINGS ACCOUNT	D 3,	/01/2022			001432		_	
	01 22090 01 500130	CAFETERIA PLAN PAYABLE HEALTH INSURANCE		/INGS ACCOU /INGS ACCOU	4,234.73 15,000.00			(		Employer HSA contributions: Employee completion of voluntary
4640	I-2DC202203016688	UTAH RETIREMENT SYSTEMS TIER 2 DEFINED CONTRIBUTION	D 3,	/01/2022			001433			wellness program.
	01 500110 I-2HY202203016688 01 500110	STATE RETIREMENT PLAN TIER 2 HYBRID CONTRIBUTION STATE RETIREMENT PLAN	D 3,	FINED CONTR /01/2022 BRID CONTRI	1,123.00 11,053.99		001433			
	I-45%202203016688 01 22040	457 CONTRIBUTION % RETIREMENT CONTRIB PAYABLE		/01/2022	149.52		001433			
	I-457202203016688 01 22040	457 CONTRIBUTION AMOUNT RETIREMENT CONTRIB PAYABLE	457 CONTRI	/01/2022 IBUTION AMO	115.00		001433			
	I-45B202203016688 01 500120	457 CONTRIB - BOARD 401K PLAN EXPENSE	457 CONTRI		103.34		001433			
	I-45T202203016688 01 500120 I-4K2202203016688	457 CONTRIB - TIER 2 401K PLAN EXPENSE 401(K) \$ TIER 2 EMP CONTRIB	457 CONTR	/01/2022 IB - TIER 2 /01/2022	51.67		001433			
	01 22040 I-4KP202203016688	RETIREMENT CONTRIB PAYABLE 401(K) % CONTRIBUTION AMOUNT	401(K) \$ 7		20.00		001433			
	01 22040 I-DC4202203016688	RETIREMENT CONTRIB PAYABLE TIER 2 DC 401K	D 3,	CONTRIBUTIO /01/2022	148.73		001433			
	01 500110 I-HY4202203016688 01 500110	STATE RETIREMENT PLAN TIER 2 HYBRID 401K STATE RETIREMENT PLAN	TIER 2 DC D 3, TIER 2 HYP	/01/2022	1,678.62 426.48		001433			
	I-RT2202203016688 01 22040	TIER 2 ROTH IRA CONTRIB AMOUN' RETIREMENT CONTRIB PAYABLE	T D 3,	/01/2022 TH IRA CONT	610.00		001433			
	I-RTH202203016688 01 22040	ROTH IRA CONTRIBUTION AMNT RETIREMENT CONTRIB PAYABLE	ROTH IRA (	01/2022 CONTRIBUTIO	430.00		001433			
	I-T24202203016688 01 22040	TIER 2 - 457 CONTRIB RETIREMENT CONTRIB PAYABLE	TIER 2 - 4	/01/2022 157 CONTRIB	5.00		001433			
	I-USR202203016688 01 500110	UT STATE RET CONTRIBUTION STATE RETIREMENT PLAN		/01/2022 RET CONTRIB	19,231.79		001433	:	35,147.14	

VENDOR SET: 01 Granger - Hunter Improvem

BANK: GENCK GENERAL - CHECKING

DATE RANGE: 3/01/2022 THRU 3/31/2022

VENDOF	R I.D.	NAME	STATUS	CHECK DATE	AMOUNT	DISCOUNT	CHECK NO	CHECK STATUS	CHECK AMOUNT	
2400		GRANGER HUNTER IMP DIST	- 0	/00/0000			004.04			
	I-202202286679	GHID-4 FEB 2022		/02/2022	4 400 45		001434			
	01 510460	UTILITIES - ADMIN	GHID-4 FE		1,139.17					
	01 530280	UTILITIES - WATER/OPS	GHID-4 FE		93.10					
	01 550280	UTILITIES - WW	GHID-4 FE		59.00		001434			
	I-202202286686 01 530280	GHID-3 FEB 2022 UTILITIES - WATER/OPS	D 3, GHID-3 FE	/02/2022 B 2022	119.10		001434			
	01 550280	UTILITIES - WATER/OFS	GHID-3 FE		50.00				1,460.37	
	01 330200	OTILITIES - WW	GHID-3 FE	B 2022	30.00				1,400.37	
2340		GENEVA ROCK PRODUCTS								
	I-2485961	Fill Dirt for Repairs	D 3,	/09/2022			001435			
	01 530210	REPAIR SUPPLIES - CONST		for Repair	3,051.27					
	I-2486294	Fill Dirt for Repairs	D 3,	/09/2022			001435			
	01 530210	REPAIR SUPPLIES - CONST	Fill Dirt	for Repair	8,874.69					
	I-2492880	Fill Dirt for Repairs	D 3,	/09/2022			001435		Г	
	01 530210	REPAIR SUPPLIES - CONST	Fill Dirt	for Repair	823.52			(1	2,749.48	Fill Dirt for emergency repairs
2400		GRANGER HUNTER IMP DIST							L	
2400	I-202203096702	GHID-1 FEB 2022	D 3	/09/2022			001436			
	01 530280	UTILITIES - WATER/OPS	GHID-1 FE		117.00		001430		117.00	
	01 000200	0112111201211, 010	01112 1 12	2 2022	227.00				117.00	
3040		MAGNA WATER CO								
	I-202203096703	FEB 2022 SEWER CHARGES	D 3,	/09/2022			001437			
	01 510591	PAYMENTS TO OTHER GOV AGENCI	ESHUNTER VI	LLAGE PH 17	2,331.75					
	01 510591	PAYMENTS TO OTHER GOV AGENCI			621.80					
	01 510591	PAYMENTS TO OTHER GOV AGENCI			186.54					
	01 510591	PAYMENTS TO OTHER GOV AGENCI			963.79					
	01 510591	PAYMENTS TO OTHER GOV AGENCI	ESMAJESTIC Y	VILLAS PASS	2,549.38				6,653.26	
0001		US TREASURY								
0001	I-T1 202203156708	FEDERAL WITHHOLDING	D 3.	/15/2022			001438			
	01 23010	FEDERAL W/H & MEDICARE PAYAB			15,712.39					
	I-T4 202203156708	MEDICARE WITHHOLDING		/15/2022	10,712.03		001438			
	01 23010	FEDERAL W/H & MEDICARE PAYAB			2,693.63					
	01 500150	MEDICARE	MEDICARE N	WITHHOLDING	2,693.63			2	21,099.65	
2532		HEALTHEQUITY INC								
	I-HSB202203156708	HEALTH SAVINGS ACCOUNT		/15/2022			001439			
	01 22090	CAFETERIA PLAN PAYABLE		VINGS ACCOU	4,244.73					
	01 500130	HEALTH INSURANCE	HEALTH SA	VINGS ACCOU	13,250.00			1	.7,494.73	
4640		UTAH RETIREMENT SYSTEMS								
1010	I-2DC202203156708	TIER 2 DEFINED CONTRIBUTION	D 3,	/15/2022			001440			
	01 500110	STATE RETIREMENT PLAN		FINED CONTR	1,192.86		**			
	I-2HY202203156708	TIER 2 HYBRID CONTRIBUTION		/15/2022			001440			
	01 500110	STATE RETIREMENT PLAN		BRID CONTRI	10,788.51					
	I-45%202203156708	457 CONTRIBUTION %		/15/2022	•		001440			
	01 22040	RETIREMENT CONTRIB PAYABLE	457 CONTR	IBUTION %	149.52					
	I-457202203156708	457 CONTRIBUTION AMOUNT	D 3,	/15/2022			001440			

PAGE: 3

VENDOR SET: 01 Granger - Hunter Improvem

BANK: GENCK GENERAL - CHECKING DATE RANGE: 3/01/2022 THRU 3/31/2022

				CHECK			CHECK	CHECK	CHECK
VENDOR	I.D.	NAME	STATUS	DATE	AMOUNT	DISCOUNT	NO	STATUS	AMOUNT
4640		UTAH RETIREMENT SYSTEMCONT							
	I-457202203156708	457 CONTRIBUTION AMOUNT	D	3/15/2022			001440		
	01 22040	RETIREMENT CONTRIB PAYABLE		TRIBUTION AMO	115.00				
	I-4K2202203156708	401(K) \$ TIER 2 EMP CONTRIB	D	3/15/2022			001440		
	01 22040 I-4KP202203156708	RETIREMENT CONTRIB PAYABLE 401(K) % CONTRIBUTION AMOUNT	401(K) \$	TIER 2 EMP 3/15/2022	20.00		001440		
	01 22040	RETIREMENT CONTRIB PAYABLE		S/13/2022 CONTRIBUTIO	175.26		001440		
	I-DC4202203156708	TIER 2 DC 401K	D D	3/15/2022	170.20		001440		
	01 500110	STATE RETIREMENT PLAN	TIER 2 I		1,783.03		001110		
	I-HY4202203156708	TIER 2 HYBRID 401K	D	3/15/2022	,		001440		
	01 500110	STATE RETIREMENT PLAN	TIER 2 H	HYBRID 401K	416.22				
	I-RT2202203156708	TIER 2 ROTH IRA CONTRIB AMOUNT	ľ D	3/15/2022			001440		
	01 22040	RETIREMENT CONTRIB PAYABLE		ROTH IRA CONT	610.00				
ł	I-RTH202203156708	ROTH IRA CONTRIBUTION AMNT	D	3/15/2022			001440		
ĺ	01 22040	RETIREMENT CONTRIB PAYABLE		A CONTRIBUTIO	430.00		001440		
	I-T24202203156708 01 22040	TIER 2 - 457 CONTRIB RETIREMENT CONTRIB PAYABLE	D D	3/15/2022 - 457 CONTRIB	5.00		001440		
ĺ	I-USR202203156708	UT STATE RET CONTRIBUTION	D D	3/15/2022	3.00		001440		
ł	01 500110	STATE RETIREMENT PLAN		E RET CONTRIB	19,236.55		001110	3	4,921.95
	01 000110		01 011111	3 1121 00111112	13, 200.00			Ü	1,021.00
1267		APELLO							
		MAR 2022 ANSWERING SERVICE	D	3/16/2022			001441		
	01 510470	TELEPHONE	MAR 2022	2 ANSWERING S	554.00				554.00
2188		FERGUSON ENTERPRISES, INC							
	I-1171126-2	WS Emergency Repairs	D	3/16/2022			001442		
	01 530210	REPAIR SUPPLIES - CONST	WS Emerg	gency Repairs	1,180.00				
	I-1175670	Emergency Repair Parts	D	3/16/2022			001442		
	01 530210	REPAIR SUPPLIES - CONST		cy Repair Par	287.50				
	I-1176287	WS Repairs	D	3/16/2022	000 70		001442		
	01 530210	REPAIR SUPPLIES - CONST	WS Repai		928.72		001440		
	I-1176637 01 530210	Emergency Repair Parts REPAIR SUPPLIES - CONST	_	3/16/2022 cy Repair Par	514.31		001442		
	I-1177616	Emergency Repair Parts	D D	3/16/2022	314.31		001442		
	01 530210	REPAIR SUPPLIES - CONST		cy Repair Par	632.38		001112		3,542.91
			-						
3850		SALT LAKE CEMENT CUTTING							
	I-93322	Cement Cutting	D	3/16/2022	400.00		001443		
	01 530210	REPAIR SUPPLIES - CONST	Cement C	=	199.20				
	I-93377	Cement Cutting	D Compant of	3/16/2022	359.18		001443		558.38
	01 530210	REPAIR SUPPLIES - CONST	Cement (	utting	359.18				558.38
4880		WEST VALLEY CITY							
	I-202203146707	FEB 2022 STRMWTR/ST LIGHTING	D	3/16/2022			001444		
	01 510460	UTILITIES - ADMIN	2888 S 3		387.00				
	01 510460	UTILITIES - ADMIN	2824 S 3		396.00				
	01 550280	UTILITIES - WW	1247 W 2		6.00				
ı	01 550280	UTILITIES - WW	1155 W 2	2320 S	9.00				

VENDOR SET: 01 Granger - Hunter Improvem

BANK: GENCK GENERAL - CHECKING DATE RANGE: 3/01/2022 THRU 3/31/2022

VENDOR	I.D.	NAME	STATUS	CHECK DATE	AMOUNT	DISCOUNT	CHECK NO	CHECK STATUS	CHECK AMOUNT
4880		WEST VALLEY CITY CONT							
	I-202203146707	FEB 2022 STRMWTR/ST LIGHTING		6/2022			001444		
	01 550280	UTILITIES - WW	1247 W 2320		30.00				
	01 550280	UTILITIES - WW	3100 S DECK		30.00				
	01 530280	UTILITIES - WATER/OPS	1460 W 3100		39.00				
	01 530280	UTILITIES - WATER/OPS	1313 W 3300		21.00				
	01 550280	UTILITIES - WW	1360 W 3100		6.00				
	01 530280	UTILITIES - WATER/OPS	2117 W 2343		72.00				
	01 530280	UTILITIES - WATER/OPS	1629 W 2320		45.00				
	01 550280	UTILITIES - WW	2250 S CONS		9.00				
	01 530280		4080 S 2200		21.00				
	01 530280	UTILITIES - WATER/OPS	2386 S 3600		90.00				
	01 530280	UTILITIES - WATER/OPS	4404 S 4800		63.00				
	01 530280	UTILITIES - WATER/OPS	6551 W 4100		30.00				
	01 550280	UTILITIES - WW	2149 W 3100		51.00				
	01 550280	UTILITIES - WW	2557 S 5370		14.10				
	01 530280	UTILITIES - WATER/OPS	4525 S 6000		21.00				
	01 530280	UTILITIES - WATER/OPS	4381 S NUGG		24.00				
	01 550280	UTILITIES - WW	2911 S 2910		9.00				
	01 530280	UTILITIES - WATER/OPS	3222 S CULT		39.00				
	01 550280	UTILITIES - WW	2212 W 3100	S	36.00				1,448.10
0001		US TREASURY							
	т-т1 202203216714	FEDERAL WITHHOLDING	D 3/2	2/2022			001445		
	01 23010	FEDERAL W/H & MEDICARE PAYABL			174.35				
	I-T4 202203216714	MEDICARE WITHHOLDING	D 3/2	2/2022			001445		
	01 23010	FEDERAL W/H & MEDICARE PAYABL	EMEDICARE WI	THHOLDING	35.02				
	01 500150	MEDICARE	MEDICARE WI		35.02				244.39
2400	T 000000016710	GRANGER HUNTER IMP DIST	D 2/0	2/2022			001446		
	I-202203216712	GHID-2 FEB 2022		3/2022			001446		
	01 530280	UTILITIES - WATER/OPS	GHID-2 FEB		26.00		004446		
	I-202203236722	GHID-3 MAR 2022	- ,	3/2022	101 00		001446		
	01 530280	UTILITIES - WATER/OPS	GHID-3 MAR		121.20				405.00
	01 550280	UTILITIES - WW	GHID-3 MAR	2022	50.00				197.20
4704		VERIZON WIRELESS							
	I-9901088715	FEB 2022 CELL PHONE	D 3/2	3/2022			001447		
	01 510470	TELEPHONE	JAN 2022 CE	LL PHONE	2,855.15				
	01 510440	COMPUTER SUPPLIES/EQUIPMENT	JAN 2022 EQ	UIPMENT	79.98				2,935.13
0001		US TREASURY							
	I-T1 202203296730	FEDERAL WITHHOLDING	D 3/2	9/2022			001448		
	01 23010	FEDERAL W/H & MEDICARE PAYABL			15,815.16		001448		
					13,013.10		001440		
	I-T4 202203296730 01 23010	MEDICARE WITHHOLDING FEDERAL W/H & MEDICARE PAYABL		9/2022	2,676.51		001448		
	01 500150	MEDICARE	MEDICARE WI		2,676.51			9	1,168.18
1	01 200130	HED TOUTE	PEDICARE MI	TITIOTING	2,010.J±			2	,

VENDOR SET: 01 Granger - Hunter Improvem
BANK: GENCK GENERAL - CHECKING

DATE RANGE: 3/01/2022 THRU 3/31/2022

CHECK CHECK CHECK CHECK VENDOR I.D. NAME STATUS DATE AMOUNT DISCOUNT NO STATUS AMOUNT 2532 HEALTHEQUITY INC I-HSB202203296730 HEALTH SAVINGS ACCOUNT D 3/29/2022 001449 01 22090 HEALTH SAVINGS ACCOU 4,294.73 4,294.73 CAFETERIA PLAN PAYABLE 4640 UTAH RETIREMENT SYSTEMS I-2DC202203296730 TIER 2 DEFINED CONTRIBUTION D 3/29/2022 001450 01 500110 TIER 2 DEFINED CONTR STATE RETIREMENT PLAN 1,191.32 I-2HY202203216714 TIER 2 HYBRID CONTRIBUTION D 3/29/2022 001450 01 500110 STATE RETIREMENT PLAN TIER 2 HYBRID CONTRI 157.24 I-2HY202203296730 TIER 2 HYBRID CONTRIBUTION D 3/29/2022 001450 01 500110 STATE RETIREMENT PLAN TIER 2 HYBRID CONTRI 10,632.53 I-45%202203296730 457 CONTRIBUTION % D 3/29/2022 001450 457 CONTRIBUTION % 01 22040 RETIREMENT CONTRIB PAYABLE 149.52 I-457202203296730 457 CONTRIBUTION AMOUNT D 3/29/2022 001450 01 22040 RETIREMENT CONTRIB PAYABLE 457 CONTRIBUTION AMO 115.00 I-4K2202203296730 401(K) \$ TIER 2 EMP CONTRIB D 3/29/2022 001450 01 22040 RETIREMENT CONTRIB PAYABLE 401(K) \$ TIER 2 EMP 20.00 I-4KP202203296730 401(K) % CONTRIBUTION AMOUNT D 3/29/2022 001450 01 22040 401(K) % CONTRIBUTIO RETIREMENT CONTRIB PAYABLE 145.73 I-DC4202203296730 TIER 2 DC 401K D 3/29/2022 001450 01 500110 STATE RETIREMENT PLAN TIER 2 DC 401K 1,780.73 I-HY4202203216714 TIER 2 HYBRID 401K D 3/29/2022 001450 01 500110 STATE RETIREMENT PLAN TIER 2 HYBRID 401K 6.07 I-HY4202203296730 TIER 2 HYBRID 401K D 3/29/2022 001450 01 500110 STATE RETIREMENT PLAN TIER 2 HYBRID 401K 410.20 I-RT2202203296730 TIER 2 ROTH IRA CONTRIB AMOUNT D 3/29/2022 001450 01 22040 RETIREMENT CONTRIB PAYABLE TIER 2 ROTH IRA CONT 610.00 I-RTH202203296730 ROTH IRA CONTRIBUTION AMNT D 3/29/2022 001450 01 22040 RETIREMENT CONTRIB PAYABLE ROTH IRA CONTRIBUTIO 430.00 I-T24202203296730 TIER 2 - 457 CONTRIB D 3/29/2022 001450 01 22040 RETIREMENT CONTRIB PAYABLE TIER 2 - 457 CONTRIB 5.00 I-USR202203296730 D 3/29/2022 001450 UT STATE RET CONTRIBUTION 01 500110 STATE RETIREMENT PLAN UT STATE RET CONTRIB 19,183.44 34,836.78 1106 AFLAC GROUP INSURANCE 123709 I-AAX202202016633 AFLAC GROUP INS AFTER TAX R 3/01/2022 01 22050 HEALTH INSURANCE PAYABLE AFLAC GROUP INS AFTE 28.73 I-AAX202202156651 AFLAC GROUP INS AFTER TAX R 3/01/2022 123709 AFLAC GROUP INS AFTE 01 22050 HEALTH INSURANCE PAYABLE 28.73 I-AGP202202016633 AFLAC GROUP INS PRE TAX R 3/01/2022 123709 01 22050 HEALTH INSURANCE PAYABLE AFLAC GROUP INS PRE 64.86 I-AGP202202156651 AFLAC GROUP INS PRE TAX R 3/01/2022 123709 01 22050 HEALTH INSURANCE PAYABLE AFLAC GROUP INS PRE 64.86 187.18

VENDOR SET: 01 Granger - Hunter Improvem
BANK: GENCK GENERAL - CHECKING
DATE RANGE: 3/01/2022 THRU 3/31/2022

VENDOR	I.D.	NAME	STATUS	CHECK DATE	AMOUNT	DISCOUNT	CHECK NO	CHECK STATUS	CHECK AMOUNT	
1605	I-G11202203016688 01 22080	CAMERON B. DIBB CIVIL NO:140907850 GARNISHMENT PAYABLE	R 3/ CIVIL NO:1	01/2022 40907850	25.00		123710		25.00	
1725	I-CS2202203016688 01 22080	CHILD SUPPORT SERVICES CASE #C001446501 GARNISHMENT PAYABLE	R 3/ CASE #C001	01/2022 446501	84.46		123711		84.46	
4650	I-T2 202202016633 01 23020	UTAH STATE TAX COMMISSION STATE WITHHOLDING STATE W/H PAYABLE	R 3/ STATE WITH	01/2022 HOLDING	8,974.93		123712			
	I-T2 202202156651 01 23020	STATE WITHHOLDING STATE W/H PAYABLE	R 3/ STATE WITH		9,122.17		123712	18	8,097.10	
4870	I-4K%202203016688 01 22040 01 500120	WELLS FARGO ADVISORS 401(K) CONTRIBUTIONS RETIREMENT CONTRIB PAYABLE 401K PLAN EXPENSE	401(K) CON	01/2022 TRIBUTIONS TRIBUTIONS	242.88 21,958.79		123713			
	I-LM2202203016688 01 22040	401(K) LOAN PAYMENT RETIREMENT CONTRIB PAYABLE	R 3/ 401(K) LOA	01/2022 N PAYMENT	690.64		123713			
	I-LMS202203016688 01 22040	401(K) LOAN PAYMENT RETIREMENT CONTRIB PAYABLE	R 3/ 401(K) LOA	01/2022 N PAYMENT	1,166.80		123713	24	4,059.11	
1268.1	I-180042 01 510430	APPLICANTPRO MAR 2022 MONTHLY CHARGES GENERAL ADMINISTRATIVE		02/2022 IONTHLY CHA	169.00		123714		169.00	
1403	I-INV4725 01 510440	AZTECA SYSTEMS, LLC Cityworks Annual Renewal COMPUTER SUPPLIES/EQUIPMENT		02/2022 Annual Ren	36,750.00		123715	36	6,750.00	Cityworks software license renewal
1725.5	C-9165212817 01 510430	CINTAS CORPORATION EMPLOYEE CLOTHING ITEM GENERAL ADMINISTRATIVE		02/2022 LOTHING IT	25.98CR		123716			
	I-1902764494 01 510430 I-4111895791	EMPLOYEE CLOTHING ITEM/#217 GENERAL ADMINISTRATIVE MATS		02/2022 LOTHING IT 02/2022	23.98		123716 123716			
	01 510220	BUILDING & GROUNDS	MATS	02/2022	66.60		123710		64.60	
1741	C-45071250203637 01 500170	COLONIAL LIFE & ACCIDENT INSUFEB W/H ADJ/EMP 169, 23 LIFE/LTD/LTC INSURANCE		02/2022 J/EMP 169,	55.20CR		123717			
	I-CLA202202016633 01 22050	COLONIAL LIFE INS AFTER TAX HEALTH INSURANCE PAYABLE		IFE INS AF	267.98		123717			
	I-CLA202202156651 01 22050 I-CLP202202016633	COLONIAL LIFE INS AFTER TAX HEALTH INSURANCE PAYABLE COLONIAL LIFE INS PRETAX	COLONIAL L	02/2022 IFE INS AF 02/2022	267.98		123717 123717			
	01 22050 I-CLP202202156651	HEALTH INSURANCE PAYABLE COLONIAL LIFE INS PRETAX	COLONIAL L R 3/	IFE INS PR 02/2022	113.73		123717			

VENDOR SET: 01 Granger - Hunter Improvem
BANK: GENCK GENERAL - CHECKING
DATE RANGE: 3/01/2022 THRU 3/31/2022

			CHECK			CHECK	CHECK	CHECK
VENDOR	I.D.	NAME	STATUS DATE	AMOUNT	DISCOUNT	NO	STATUS	AMOUNT
1741		COLONIAL LIFE & ACCIDECONT						
	I-CLP202202156651					123717		
	01 22050	HEALTH INSURANCE PAYABLE	COLONIAL LIFE INS PR	R 113.73				708.22
1819.8		CRAMER MARKETING						
	I-38944	LASER CHECKS/INCODE 10	R 3/02/2022			123718		
	01 510540	BANKING & BONDING EXPENSE	LASER CHECKS/INCODE	721.22				721.22
1820		CRAWFORD DOOR SALES						
	I-29953	WEST DOOR/BLD E	R 3/02/2022			123719		
	01 510220	BUILDING & GROUNDS	WEST DOOR/BLD E	400.00				400.00
1980		DOMINION ENERGY						
	I-202202286687	FEB 2022 MONTHLY CHARGES	R 3/02/2022			123720		
	01 530280	UTILITIES - WATER/OPS	3222 S CULTURAL CENT					
	01 530280	UTILITIES - WATER/OPS	2320 S 1600 W	208.88				
	01 550280	UTILITIES - WW	2911 WHISTLING LN	402.03				
	01 530280	UTILITIES - WATER/OPS	4555 S 6000 W	220.04				
	01 550280 01 530280	UTILITIES - WW UTILITIES - WATER/OPS	6000 W 2920 S 4092 S 2200 W	409.81 177.83				
	01 530280	UTILITIES - WATER/OPS	1285 W 2320 S	54.94				
	01 530280	UTILITIES - WATER/OPS	1540 W 3100 S	235.04				
	01 550280	UTILITIES - WW	2151 W 3100 S	1,109.57				
	01 530280	UTILITIES - WATER/OPS	2390 S 3600 W	588.73				
	01 510460	UTILITIES - ADMIN	2880 S 3600 W	4,145.47				
	01 530280	UTILITIES - WATER/OPS	4500 S 4800 W REAR	39.47				
	01 530280	UTILITIES - WATER/OPS	6525 W 4100 S	253.11				
	01 530280	UTILITIES - WATER/OPS	3745 S 1000 W WH #8	233.24				8,379.53
2015		DRANEY, SHAWN RYAN						
	I-202202286680	2022 BOOT REIMBURSEMENT	R 3/02/2022			123721		
	01 510490	SAFETY EXPENSE	2022 BOOT REIMBURSEN	100.00				100.00
2030		DURA CRETE						
	I-160594	Large Meter Capital	R 3/02/2022			123722		
	01 520920	INFRASTRUCTURE PURCHASES	Large Meter Capital	517.54				517.54
2184.1		FASTENAL COMPANY						
	I-MN019624412	PPE VENDING SUPPLIES	R 3/02/2022			123723		
	01 510490	SAFETY EXPENSE	PPE VENDING SUPPLIES	3 21.45				21.45
2380		GRAINGER INC						
	I-9208391285	Safety Rails for Breeze	R 3/02/2022			123724		
	01 530210	REPAIR SUPPLIES - CONST	Safety Rails for Bre	201.03				
	I-9208391293	Pipe fitting kit	R 3/02/2022	100.00		123724		
	01 530240	TOOLS & SUPPLIES - CONST	Pipe fitting kit	188.93		100704		
	I-9211757035	Safety Rails for Breeze	R 3/02/2022	0 = 0 4 0		123724		
	01 530210 I-9212560305	REPAIR SUPPLIES - CONST Compressor for Warner Bub	Safety Rails for Bre R 3/02/2022	859.40		123724		
	1 7212300303	combressor for Mariter BMD	1\ 3/02/2022			14714		

VENDOR SET: 01 Granger - Hunter Improvem
BANK: GENCK GENERAL - CHECKING

DATE RANGE: 3/01/2022 THRU 3/31/2022

VENDOR	I.D.	NAME	CHECK STATUS DATE	AMOUNT	CHECK DISCOUNT NO	CHECK CHECK STATUS AMOUNT
2380	I-9212560305 01 510440	GRAINGER INC CONT Compressor for Warner Bub COMPUTER SUPPLIES/EQUIPMENT	R 3/02/2022 Compressor for Warne	1,135.92	123724	
	I-9215215931 01 530210 I-9215503476	Safety Rails for Breeze REPAIR SUPPLIES - CONST MASK RESPIRATORS, FILTERS	R 3/02/2022 Safety Rails for Bre R 3/02/2022	620.96	123724 123724	
	01 510490 I-9215503526	SAFETY EXPENSE	MASK RESPIRATORS, FI R 3/02/2022	126.62	123724	
	01 510490	SAFETY EXPENSE	MASK RESPIRATORS, FI	143.90		3 <b>,</b> 276.76
2443	I-15799 01 510440	GS TRACKME LLC MAR 2022 GPS TRACKING SERVICE COMPUTER SUPPLIES/EQUIPMENT	-, -, -	1,074.76	123725	1,074.76
2660	I-P04389 01 570230	INTERMOUNTAIN BOBCAT PLOW HYD. CYLINDER VEHICLE MAINT & FUEL - VEH	R 3/02/2022 PLOW HYD. CYLINDER	798.65	123726	798.65
2700	I-29462 01 570230	INTERMOUNTAIN SALES OF DENVER NEW BRAKE RELEASE VEHICLE MAINT & FUEL - VEH	R 3/02/2022	282.25	123727	282.25
2772	I-202202286681 01 510430	JOHNSON, KRISTY FEB BRD MTG/PAPER SUPPLIES GENERAL ADMINISTRATIVE	FEB BRD MTG/PAPER SU	44.36	123728	100.00
	01 510410	OFFICE SUPPLIES/PRINTING	FEB BRD MTG/PAPER SU	95.02		139.38
2881	I-RO#114384 01 570230	KEN GARFF WEST VALLEY FORD #39 ALIGNMENT VEHICLE MAINT & FUEL - VEH	R 3/02/2022 #39 ALIGNMENT	429.99	123729	429.99
2908.1	I-INV-081749 01 530210	KUKER-RANKEN INC Spray Paint REPAIR SUPPLIES - CONST	R 3/02/2022 Spray Paint	1,350.00	123730	1,350.00
2971	I-202202286685	LEGALSHIELD FEB 22 W/H ROUNDING ADJ	R 3/02/2022	0.00	123731	
	01 500170 I-LSP202202016633	LIFE/LTD/LTC INSURANCE LEGAL SHIELD PAYABLE	FEB 22 W/H ROUNDING R 3/02/2022	0.08	123731	
	01 22061 I-LSP202202156651 01 22061	LEGAL SHIELD PAYABLE LEGAL SHIELD PAYABLE LEGAL SHIELD PAYABLE	R 3/02/2022 LEGAL SHIELD PAYABLE	111.32 111.32	123731	222.72

VENDOR SET: 01 Granger - Hunter Improvem

BANK: GENCK GENERAL - CHECKING

DATE RANGE: 3/01/2022 THRU 3/31/2022

VENDOR	I.D.	NAME	STATUS	CHECK DATE	AMOUNT	DISCOUNT	CHECK NO	CHECK STATUS	CHECK AMOUNT	
3210	I-S104545261.001 01 560210	MOUNTAINLAND SUPPLY COMPANY METERS/PARTS FOR YEAR REPAIR SUPPLIES - METER	R 3/0 520M MXUS	02/2022	9,426.30		123732		9,426.30	Meter inventory purchases
3225	I-1054420 01 570230	MOUNTAIN WEST TRUCK CENTER #10 NEW TORQUE RODS VEHICLE MAINT & FUEL - VEH	R 3/0 #10 NEW TOR		490.36		123733		490.36	
3245	I-841414 01 510520	NATIONAL BENEFIT SERVICES LLC FEB 2022 COBRA ADMIN FEE PROFESSIONAL CONSULTING	R 3/0 FEB 2022 CO		72.80		123734		72.80	
3375	I-15467858 01 510520	OCCUPATIONAL HEALTH CENTERS PRE-EMP SCREENING PROFESSIONAL CONSULTING	R 3/0 PRE-EMP SCI		76.00		123735		76.00	
3480	I-3315246754 01 510420	PITNEY BOWES 2022 1ST QTR LEASING POSTAGE & MAILING	R 3/0 2022 1ST Q		410.19		123736		410.19	
3747	I-202203026689 01 530280 01 510460 01 550280	ROCKY MTN POWER JAN 2022 MONTHLY CHARGES UTILITIES - WATER/OPS UTILITIES - ADMIN UTILITIES - WW	R 3/0 JAN 2022 M0 JAN 2022 M0 JAN 2022 M0	ONTHLY CHA	9,605.86 3,452.79 19,123.99		123737	3	32,182.64	
3796	I-INV2050 01 510440	RSP SUPPLY, LLC RTU PANELS/2 PRV STATIONS COMPUTER SUPPLIES/EQUIPMENT	R 3/0		3,276.28		123738		3,276.28	
3876	I-SW35933 01 510410 01 510410 01 510410 I-SW35934 01 510410 01 510410 01 510410	SALT LAKE MAILING AND PRINTIN ENVELOPES OFFICE SUPPLIES/PRINTING OFFICE SUPPLIES/PRINTING OFFICE SUPPLIES/PRINTING ENVELOPES OFFICE SUPPLIES/PRINTING OFFICE SUPPLIES/PRINTING OFFICE SUPPLIES/PRINTING	R 3// #10 REG WII DELIVERY FI ENVELOPES R 3/0 #10 TINT/W. DELIVERY FI ENVELOPES	NDOW EE 02/2022 INDOW	660.00 10.00 0.73 595.00 10.00 0.19		123739 123739		1,275.92	
3952	I-S132474 01 570230	SEMI SERVICE INC HYD. MOTOR 4 #8 VEHICLE MAINT & FUEL - VEH	R 3/0		610.00		123740		610.00	

VENDOR SET: 01 Granger - Hunter Improvem

THOMAS, GUNNER

UTAH SAFETY COUNCIL

MEMBERSHIP RENEWAL

BUILDING & GROUNDS

REPAIR SUPPLIES - CONST

GENERAL ADMINISTRATIVE

WEIDNER AND ASSOCIATES

BANK: GENCK GENERAL - CHECKING

4404

4630

4865

I-32666

01 510430

01 510220

01 530210

DATE RANGE: 3/01/2022 THRU 3/31/2022 CHECK CHECK CHECK CHECK DATE VENDOR I.D. NAME STATUS AMOUNT DISCOUNT NO STATUS AMOUNT 3980 SHRED-IT USA 123741 I-8001054960 FEB 2022 DOCUMENT SHREDDING R 3/02/2022 01 510430 GENERAL ADMINISTRATIVE FEB 2022 DOCUMENT SH 84.35 84.35 4248 STREAMLINE I-83B0EDE6-0017 MAR 2022 WEBSITE HOSTING R 3/02/2022 123742 01 510440 COMPUTER SUPPLIES/EQUIPMENT MAR 2022 WEBSITE HOS 1,080.00 1,080.00 4281 SUNRISE ENGINEERING, INC. I-0123294 21H:WELL NO. 16 CHLORINATOR/PR R 3/02/2022 123743 01 520920-21H WELL NO. 16 CHLORINATOR 5,356.50

21H:WELL NO. 16 CHLO

I-202202286682 2022 BOOT REIMBURSEMENT R 3/02/2022 123744 01 510490 SAFETY EXPENSE 2022 BOOT REIMBURSEM 100.00 100.00 4454 TRAFFIC SAFETY RENTALS I-00028558 Traffic Sign Rentals R 3/02/2022 123745 01 530210 REPAIR SUPPLIES - CONST Traffic Sign Rentals 253.00 253.00

4479 TYLER TECHNOLOGIES I-025-365315 2022 LICENSE, MAINT/CONTENT MGR R 3/02/2022 123746 01 520920-21D ERP REPLACEMENT 2022 LICENSE, MAINT/C 24,859.00 24,859.00

R 3/02/2022

MEMBERSHIP RENEWAL

225.00

310.65

225.00

310.65

5,356.50

storage. Part of Incode 10 implementation.

License for Incode document

I-62041 FLOW MTR PARTS/EAST REC R 3/02/2022 123748 COMPUTER SUPPLIES/EQUIPMENT FLOW MTR PARTS/EAST 01 510440 513.49 513.49 4880 WEST VALLEY CITY I-AR22-0281 VEHICLE EMISSIONS R 3/02/2022 123749 01 570230 VEHICLE MAINT & FUEL - VEH VEHICLE EMISSIONS 699.00 699.00 1064 ACE RECYCLING & DISPOSAL I-0002499124 MAR 2022 MONTHLY CHARGES R 3/09/2022 123750

MAR 2022 MONTHLY CHA

1160 ALPINE SUPPLY I-265448 Bolts R 3/09/2022 123751 01 530210 REPAIR SUPPLIES - CONST Bolts 253.48 R 3/09/2022 I-265511 Bolts 123751

Bolts

12.63 266.11

123747

VENDOR SET: 01 Granger - Hunter Improvem

BANK: GENCK GENERAL - CHECKING DATE RANGE: 3/01/2022 THRU 3/31/2022

CHECK CHECK

V DIVDOIX	1.5.		TVI III	0111100	DIII	11100111	DIDCCONI	110	0111100	11100111
1210			AMERICAN EXPRESS							
	I-20	2203086693	FEB 2022 PURCHASES	R 3/	09/2022			123752		
		21015	AMEX/MC PAYABLE	FEB 2022 P	URCHASES	107,558.00	Formuson		\$91,45	7 1 0
	01	510420	POSTAGE & MAILING	AMZN/FLUOR	ESCENT INK	59.98	Ferguson			
	01	510430	GENERAL ADMINISTRATIVE	WEF/WEA UT	MBRSHP/EM	150.00	Magna Wat	er	\$ 6,379	9.34
	01	510480	TRAINING & EDUCATION - ADM	AGC/REG/TR	AFFIC CTRL	925.00	Verizon		\$ 4,475	5.08
	01	530210	REPAIR SUPPLIES - CONST	WVC PT/APP	CODE #267	100.00	Other		\$ 5,24	6 48
	01	530210	REPAIR SUPPLIES - CONST	WVC PT/APP	CODE #249	100.00	OCHCI		φ 5 <b>/</b> 2.1	0.10
	01	530210	REPAIR SUPPLIES - CONST	WVC PT/APP	CODE #209	100.00				
	01	530210	REPAIR SUPPLIES - CONST	WVC PT/APP	CODE #246	100.00				
	01	530210	REPAIR SUPPLIES - CONST	WVC PT/APP	CODE #243	200.00				
	01	530210	REPAIR SUPPLIES - CONST	WVC PT/APP	CODE #282	480.00				
	01	530210	REPAIR SUPPLIES - CONST	WVC PT/APP	CODE #261	700.00				
	01	510480	TRAINING & EDUCATION - ADM	RWAU/REG/U	TIL SFTY/E	225.00				
	01	510480	TRAINING & EDUCATION - ADM	RWAU/REG/2	022 CONF/6	2,300.00				
	01	510440	COMPUTER SUPPLIES/EQUIPMENT	AMZN/CAMER	A NVR/WELL	855.78				
	01	510440	COMPUTER SUPPLIES/EQUIPMENT	AMZN/CAMER	A/WELL 12	399.00				
	01	510480	TRAINING & EDUCATION - ADM	EMP CNCL/L	EGAL ISSUE	245.00				
		510480	TRAINING & EDUCATION - ADM	CHMBR WST/	REG/WRKPLC	75.00				
	01	510440	COMPUTER SUPPLIES/EQUIPMENT	AMZN/LAPTO	P CHARGES	48.75				
	01	510410	OFFICE SUPPLIES/PRINTING	OFF DPT/OF	FICE SUPPL	290.37				
	01	510410	OFFICE SUPPLIES/PRINTING	AMZN/GAS D	USTERS	29.99				
	01	510440	COMPUTER SUPPLIES/EQUIPMENT	ZOOM/ONLIN	E MTGS	199.90				
	01	510440	COMPUTER SUPPLIES/EQUIPMENT	AMZN/CHARG	ERS/MOBILE	59.86				
	01	510440	COMPUTER SUPPLIES/EQUIPMENT	AMZN/CABLE	TIES	8.49				
	01	510410	OFFICE SUPPLIES/PRINTING	VISTA PRNT	/BUSINESS	44.49				
	01	510430	GENERAL ADMINISTRATIVE	KNEADERS/G	M LUNCHEON	103.92				
	01	510480	TRAINING & EDUCATION - ADM	MARRIOT/LO	DGING/WWET	996.84				
	01	510480	TRAINING & EDUCATION - ADM	MARRIOT/LO	DGING/WWET	996.84				
	01	510480	TRAINING & EDUCATION - ADM	GFOA/REG/C	ONF/EMP #1	625.00				
	01	510410	OFFICE SUPPLIES/PRINTING	ZAZZLE/EMP	ID CARDS/	65.80				
	01	510440	COMPUTER SUPPLIES/EQUIPMENT	AMZN/PHONE	CASE/MTR	11.98				
	01	530210	REPAIR SUPPLIES - CONST	WVC PT/APP	CODE #284	200.00				
	01	530210	REPAIR SUPPLIES - CONST	WVC PT/APP	CODE #241	200.00				
	01	530210	REPAIR SUPPLIES - CONST	WVC PT/APP	CODE #248	200.00				
	01	530210	REPAIR SUPPLIES - CONST	WVC PT/APP	CODE #225	200.00				
	01	530210	REPAIR SUPPLIES - CONST	WVC PT/APP	CODE #240	200.00				
	01	530210	REPAIR SUPPLIES - CONST	WVC PT/APP	CODE #221	100.00				
	01	530210	REPAIR SUPPLIES - CONST	WVC PT/APP		100.00				
		530210	REPAIR SUPPLIES - CONST		CODE #242	200.00				
		530210	REPAIR SUPPLIES - CONST		CODE #223	100.00				
		530210	REPAIR SUPPLIES - CONST		CODE #285	200.00				
		510440	COMPUTER SUPPLIES/EQUIPMENT		P BAGS/DIV	61.98				
		510410	OFFICE SUPPLIES/PRINTING		ID CARD/1	10.25			119	,827.22
									119	, 82

VENDOR SET: 01 Granger - Hunter Improvem
BANK: GENCK GENERAL - CHECKING

DATE RANGE: 3/01/2022 THRU 3/31/2022

CHECK CHECK CHECK CHECK DATE VENDOR I.D. NAME STATUS AMOUNT DISCOUNT NO STATUS AMOUNT 1306 ASAP AUTO PARTS WAREHOUSE 123753 I-250-097256 #33 PM SERVICE PARTS R 3/09/2022 01 570230 VEHICLE MAINT & FUEL - VEH #33 PM SERVICE PARTS 31.81 I-250-109752 #59 PM FILTERS R 3/09/2022 123753 01 570230 VEHICLE MAINT & FUEL - VEH #59 PM FILTERS 78.27 46.46 1320 ASPHALT MATERIALS INC I-209528 Asphalt for Repairs R 3/09/2022 123754 01 530210 REPAIR SUPPLIES - CONST Asphalt for Repairs 391.55 I-209614 Asphalt for Repairs R 3/09/2022 123754 01 530210 REPAIR SUPPLIES - CONST Asphalt for Repairs 2,823.30 I-209751 Asphalt for Repairs R 3/09/2022 123754 01 530210 REPAIR SUPPLIES - CONST Asphalt for Repairs 155.27 3,370.12 1470 BLUE STAKES OF UTAH UTILITY I-UT202200328 FEB 2022 MONTHLY CHARGES R 3/09/2022 123755 FEB 2022 MONTHLY CHA 01 510470 TELEPHONE 561.97 561.97 1500 BOWEN COLLINS AND ASSOCIATES 123756 I-27697 20A/20I RDWOOD RD WTR/SWR DSGN R 3/09/2022 01 520920-20A REDWOOD RD 4100 -3100 SWR 20A/20I RDWOOD RD WT 26,537.75 01 520920-201 REDWOOD RD 4100 -3100 WTR 20A/20I RDWOOD RD WT 51,706.20 78,243.95 1710 CHAMBERWEST I-9885 COMMUNITY INVEST/SILVER LEVEL R 3/09/2022 123757 01 510430 GENERAL ADMINISTRATIVE COMMUNITY INVEST/SIL 3,250.00 3,250.00 1837 CRS ENGINEERS I-30736 22C:LAKE PARK/MERRY LANE WTR L R 3/09/2022 123758 01 520920-22C LAKE PARK/MERRY LANE WTR LINES22C:LAKE PARK/MERRY 7,146.25 7,146.25 1911 DATA SERVICES - SLCO I-REC0010840 PLAT/PARCEL/TAX INFO R 3/09/2022 123759 PLAT/PARCEL/TAX INFO 25.90 01 510430 GENERAL ADMINISTRATIVE 25.90 1922 DAWSON INFRASTRUCTURE SOLUTION I-INV211138 Repair on tractor Unit 35 R 3/09/2022 123760

Repair on tractor Un

R 3/09/2022

302.07

133.44

302.07

133.44

123761

01 550210

I-202203096699

01 510480

1925

REPAIR SUPPLIES - WW

TRANS/2022 WWET/EMP #21

TRAINING & EDUCATION - ADM TRANS/2022 WWET/EMP

DEAN, KYLE

CHECK

DATE

STATUS

CHECK CHECK

NO STATUS AMOUNT

DISCOUNT

AMOUNT

CHECK

Repair on pump 4 at Armstrong

lift station

VENDOR SET: 01 Granger - Hunter Improvem
BANK: GENCK GENERAL - CHECKING
DATE RANGE: 3/01/2022 THRU 3/31/2022

NAME

VENDOR I.D.

1930		DENTAL SELECT				
	I-202203036692	MAR 2022 PREMIUM PAY	R 3/09/2022		123762	
	01 500130	HEALTH INSURANCE	RETIREE DENTAL INS	624.43		
	01 500130	HEALTH INSURANCE	JAN RATE ADJUSTMENTS	34.84		
	01 500130	HEALTH INSURANCE	JAN 2022 DENTAL INS	130.44CR		
	01 500130	HEALTH INSURANCE	TERM EMPLOYEE DENTAL	5.82		
	01 500130	HEALTH INSURANCE	FEB 2022 DENTAL INS	362.75CR		
	I-DIF202202016633	DENTAL INSURANCE FAMILY	R 3/09/2022		123762	
	01 500130	HEALTH INSURANCE	DENTAL INSURANCE FAM	5,804.44		
	I-DIF202202156651	DENTAL INSURANCE FAMILY	R 3/09/2022		123762	
	01 500130	HEALTH INSURANCE	DENTAL INSURANCE FAM	762.60	400760	
	I-DIS202202016633	DENTAL INSURANCE SINGLE	R 3/09/2022		123762	
	01 500130	HEALTH INSURANCE	DENTAL INSURANCE SIN	209.79	400760	
	I-DIS202202156651	DENTAL INSURANCE SINGLE	R 3/09/2022	22 71	123762	C 071 44
	01 500130	HEALTH INSURANCE	DENTAL INSURANCE SIN	22.71		6,971.44
2101.1		ENERGY MANAGEMENT CORP.				
	I-127981	Armstrong pump 4 repair	R 3/09/2022		123763	ŀ
	01 550210	REPAIR SUPPLIES - WW	Armstrong pump 4 rep	21,985.29		21,985.29
184.1		FASTENAL COMPANY				
	I-UTSAL77634	PPE VENDING SUPPLIES	R 3/09/2022		123764	
	01 510490	SAFETY EXPENSE	PPE VENDING SUPPLIES	162.37		162.37
241		FLEET PRIDE				
	C-93968924	#10 PM SERVICE/CORE RETURN	R 3/09/2022		123765	
	01 570230	VEHICLE MAINT & FUEL - VEH	#10 PM SERVICE/CORE	128.00CR		
	I-93878201	UNIT #13 REPAIR	R 3/09/2022		123765	
	01 570230	VEHICLE MAINT & FUEL - VEH	UNIT #13 REPAIR	236.42		108.42
205						
2305	± 0000000000000	FULLER, TY	2/00/0000		102766	
	I-202203096698	2022 BOOT REIMBURSEMENT	R 3/09/2022	100 00	123766	100 00
	01 510490	SAFETY EXPENSE	2022 BOOT REIMBURSEM	100.00		100.00
2380		GRAINGER INC				
	I-9221965701	Wheeler block heater	R 3/09/2022		123767	
	01 550240	TOOLS & SUPPLIES - WW	Wheeler block heater	166.52		166.52
2505		HARMONS DIST.				
	I-127787/1	BABY/EMP 136	R 3/09/2022		123768	
	01 510430	GENERAL ADMINISTRATIVE	BABY/EMP 136	50.00		
	I-127787/2	BABY/EMP 135	R 3/09/2022		123768	
	01 510430	GENERAL ADMINISTRATIVE	BABY/EMP 135	50.00		100.00
	01 510430	GENERAL ADMINISTRATIVE	BABY/EMP 135	50.00		100

VENDOR SET: 01 Granger - Hunter Improvem
BANK: GENCK GENERAL - CHECKING

DATE RANGE: 3/01/2022 THRU 3/31/2022

VENDOR	I.D.	NAME	STATUS	CHECK DATE	AMOUNT	DISCOUNT	CHECK NO	CHECK STATUS	CHECK AMOUNT
2590		HOME DEPOT CREDIT SERVICES							
	I-202203096704	FEB 2022 PURCHASES	R 3/	09/2022			123769		
	01 550240	TOOLS & SUPPLIES - WW	ELBOW FITT	ING	10.47				
	01 550210	REPAIR SUPPLIES - WW	DEHUMIDIFI	ER	509.97				
	01 550240	TOOLS & SUPPLIES - WW	GARDEN HOS	E	15.98				
	01 510440	COMPUTER SUPPLIES/EQUIPMENT	EAST REC/P	IPE FOR LE	82.59				
	01 530210	REPAIR SUPPLIES - CONST	MAIL BOX R		265.85				
	01 530240	TOOLS & SUPPLIES - CONST	UNIT 39/TO		52.29				
	01 530210	REPAIR SUPPLIES - CONST	MAIL BOX R		9.94				
	01 550240	TOOLS & SUPPLIES - WW	TIE DOWN S		21.44				
	01 530240	TOOLS & SUPPLIES - CONST	UNIT 9/GRI	•	205.98 77.94				
	01 530210	REPAIR SUPPLIES - CONST	METER BOX						
	01 530210 01 530210	REPAIR SUPPLIES - CONST REPAIR SUPPLIES - CONST	BREEZE RAI BREEZE RAI		60.87 35.58				
	01 530210	REPAIR SUPPLIES - CONST	BREEZE RAI		69.95				
	01 530210	REPAIR SUPPLIES - CONST	BREEZE RAI		27.00CR				
	01 530240	TOOLS & SUPPLIES - CONST	PVC CUTTER		29.95				
	01 530210	REPAIR SUPPLIES - CONST	GLYCOL & A	•	3.52				
	01 530210	REPAIR SUPPLIES - CONST	PVC FITTIN		44.00				1,469.32
2648		INTERMOUNTAIN EQUIPMENT SALES	S						
	I-93698	CAR WASH SERVICE	R 3/	09/2022			123770		
	01 510220	BUILDING & GROUNDS	CAR WASH S	ERVICE	482.10				
	I-93699	CAR WASH SERVICE	R 3/	09/2022			123770		
	01 510220	BUILDING & GROUNDS	CAR WASH S	ERVICE	330.00				812.10
2875		KEMP, DUSTIN							
	I-202203096697	2022 HARD HAT REIMBURSEMENT		09/2022			123771		
	01 510490	SAFETY EXPENSE	2022 HARD	HAT REIMBU	15.00				15.00
3085		MARTI, TODD B							
	I-202203086694	LODGING, MISC/2022 UTIL MGMT (		09/2022			123772		
	01 510480	TRAINING & EDUCATION - ADM			660.39				760 20
	01 510480	TRAINING & EDUCATION - ADM	MISC IE/20	22 UTIL MG	100.00				760.39
3225		MOUNTAIN WEST TRUCK CENTER							
	I-1054788	BELT FOR #10	R 3/	09/2022			123773		
	01 570230	VEHICLE MAINT & FUEL - VEH	BELT FOR #	10	75.76				75.76
3242		NARTEH, VICTOR N							
	I-202203086695	AIR, LODGE, MISC/2022 UTIL MGMT	R 3/	09/2022			123774		
	01 510480	TRAINING & EDUCATION - ADM	LODGING/20	22 UTIL MG	816.77				
	01 510480	TRAINING & EDUCATION - ADM			154.37				
	01 510480	TRAINING & EDUCATION - ADM	AIRFARE/20	22 UTIL MG	112.00				1,083.14

VENDOR SET: 01 Granger - Hunter Improvem

BANK: GENCK GENERAL - CHECKING DATE RANGE: 3/01/2022 THRU 3/31/2022

VENDOR	I.D.	NAME	STATUS	CHECK DATE	AMOUNT	DISCOUNT	CHECK NO	CHECK STATUS	CHECK AMOUNT	
3556	I-2859146 01 570230	PURCELL TIRE AND SERVICE CENTE tires for transport trail VEHICLE MAINT & FUEL - VEH		09/2022 transport	557.98		123775		557.98	
3890	I-9896 01 530210	SALT LAKE VALLEY LANDFILL CONCRETE/GREEN WASTE/LANDFILL REPAIR SUPPLIES - CONST	R 3/ DUMP FEES	09/2022	819.41		123776		819.41	
3950	C-202203036691 01 500130 01 500130 01 500130 01 500130 01 500130 01 500130 I-FSM202202016633 01 500130 I-FSM202202156651 01 500130 I-SSM202202016633 01 500130 I-SSM202202156651 01 500130	HEALTH INSURANCE HEALTH INSURANCE HEALTH INSURANCE HEALTH INSURANCE HEALTH INSURANCE HEALTH INS FAM. SELECT MED HEALTH INSURANCE HEALTH INS FAM. SELECT MED HEALTH INSURANCE SINGLE SELECT MED HEALTH INSURANCE SINGLE SELECT MED	RETIREE HE JAN RATE A TERM EMPLO JAN HEALTH TERM EMP H TERM EMPLO R 3/ HEALTH INS R 3/ HEALTH INS R 3/ SINGLE SEL	ADJUSTMENTS OYEE HEALTH I INS RATE LEALTH INS OYEE HEALTH O9/2022 FAM. SELE O9/2022 FAM. SELE O9/2022 LECT MED O9/2022	11,719.20 15,053.20CR 702.60 682.16CR 4.10 4,722.60CR 94,329.00 14,298.00 4,835.97 871.39		123777 123777 123777 123777	10	6 <b>,</b> 302.30	
4281	I-0123964 01 520920-21H	SUNRISE ENGINEERING, INC. 21H:WELL NO. 16 CHLORINATOR/PF WELL NO. 16 CHLORINATOR		09/2022 IO. 16 CHLO	9,151.50		123778		9,151.50	
4350	I-57027 01 510420 I-57028 01 510420	THE DATA CENTER FEB 2022 FULL SERVICE PRINTING POSTAGE & MAILING FEB 2022 POSTAGE & HANDLING POSTAGE & MAILING	FEB 2022 F	09/2022 PULL SERVIC 09/2022 POSTAGE & H	2,987.00 8,873.29		123779 123779	1	1,860.29	
4405	I-0362279-IN 01 510230 01 510230		UNLEADED F	09/2022 TUEL FOR ST EXCISE TAX	8,698.85 54.31		123780			Unleaded fuel for Ridgeland Pump station: 3,374 Gal @ \$2.58
4430	I-129708 01 570230	TIRE WORLD #59 NEW TIRES VEHICLE MAINT & FUEL - VEH	R 3/ #59 NEW TI	09/2022 RES	515.76		123781		515.76	

VENDOR	I.D.	NAME	CHECK STATUS DATE	AMOUNT	DISCOUNT	CHECK NO		CHECK AMOUNT
4452	I-19577 01 510430	TP VENDING SODA ORDER GENERAL ADMINISTRATIVE	R 3/09/2022 SODA ORDER	27.11		123782		27.11
4693	I-CIV202203-000044 01 510470	UTOPIA MAR 2022 FIBER OPTICS TELEPHONE	R 3/09/2022 JAN 2022 FIBER OPTIC	1,000.00		123783	:	1,000.00
4703.1	I-5200009 01 510470	VERACITY NETWORKS, LLC FEB 2022 LAND LINE/INTERNET TELEPHONE	R 3/09/2022 FEB 2022 LAND LINE/I	2,841.42		123784	:	2,841.42
4910	I-PS001276279 01 570230	WHEELER MACHINERY CO #45 TRANSMISSION FLUID VEHICLE MAINT & FUEL - VEH		69.40		123785		
	I-PS001283484 01 550210	Decker Main Block Heater REPAIR SUPPLIES - WW	R 3/09/2022 Decker Main Block He			123785		866.07
4938	I-108466 01 510220	WINGFOOT CORPORATION MAR 2022 JANITORIAL SVCS BUILDING & GROUNDS	R 3/09/2022 FEB 2022 JANITORIAL	1,535.00		123786	:	1,535.00
5070	I-202203096696 01 510540	ZIONS FIRST NATIONAL BANK PAYING AGENT FEE BANKING & BONDING EXPENSE	R 3/09/2022 PAYING AGENT FEE	250.00		123787		250.00
5070	I-202203096700 01 510550 01 25071 01 11580	ZIONS FIRST NATIONAL BANK '19 SWR BOND/2022 PAYMENT BOND INTEREST EXPENSE 2019 BOND PAYABLE - WFA SRF WTR REV 2019 CONSTR-9120A		753,000.00		123788	84	6,436.29
1605	I-G11202203156708 01 22080	CAMERON B. DIBB CIVIL NO:140907850 GARNISHMENT PAYABLE	R 3/15/2022 CIVIL NO:140907850	25.00		123789		25.00
1725	I-CS2202203156708 01 22080	CHILD SUPPORT SERVICES CASE #C001446501 GARNISHMENT PAYABLE	R 3/15/2022 CASE #C001446501	84.46		123790		84.46
3380	T 0100000001F0700	OFFICE OF STATE DEBT COLLECT	IO 2/15/2022 D			100701		

2019 SRF Bond Principal and

Interest payment

123791

VENDOR SET: 01 Granger - Hunter Improvem

BANK: GENCK GENERAL - CHECKING DATE RANGE: 3/01/2022 THRU 3/31/2022

VENDOR	I.D.	NAME	STATUS	CHECK DATE	AMOUNT	DISCOUNT	CHECK NO	CHECK STATUS	CHECK AMOUNT	
3380	M-CHECK	OFFICE OF STATE DEBT COLLECTION OFFICE OF STATE DEBT COLUNPOS		3/21/2022			123791		242.34C	₹
4870	I-4K%202203156708 01 22040 01 500120 I-LM2202203156708 01 22040 I-LMS202203156708 01 22040	WELLS FARGO ADVISORS 401 (K) CONTRIBUTIONS RETIREMENT CONTRIB PAYABLE 401K PLAN EXPENSE 401 (K) LOAN PAYMENT RETIREMENT CONTRIB PAYABLE 401 (K) LOAN PAYMENT RETIREMENT CONTRIB PAYABLE	401 (K) CC 401 (K) CC R 3 401 (K) LC R 3	3/15/2022 DNTRIBUTIONS DNTRIBUTIONS 3/15/2022 DAN PAYMENT 3/15/2022 DAN PAYMENT	258.88 21,878.86 690.64 1,166.80		123792 123792 123792	2	3,995.18	
1306	I-250-099843 01 570230 I-250-100215 01 510220 I-250-100806 01 510220 I-250-113753 01 570230	ASAP AUTO PARTS WAREHOUSE HOSE CLAMPS FOR #10 VEHICLE MAINT & FUEL - VEH BLD C GARAGE DOOR BUILDING & GROUNDS BLDG C OH DOOR MOTORS BUILDING & GROUNDS #33 NEW WASHER FLUID PUMP VEHICLE MAINT & FUEL - VEH	HOSE CLAN  R  S BLD C GAN  R  BLDG C ON  R	3/16/2022 MPS FOR #10 3/16/2022 RAGE DOOR 3/16/2022 H DOOR MOTOR 3/16/2022 WASHER FLUID	27.20 15.50 31.00 19.80		123793 123793 123793 123793		93.50	
1434	I-7391793 01 570230	BATTERY SYSTEMS INC #8 NEW BATTERY VEHICLE MAINT & FUEL - VEH	R 3	3/16/2022 ATTERY	78.79		123794		78.79	
1447	I-21A:NO 2 01 520920-21A	BECK CONSTRUCTION & EXCAVATION PMT 2/21A:LARGE METER RPLCMNT LARGE METER REPLACEMENT	R 3	3/16/2022 A:LARGE METE	59,546.00		123795	5	9,546.00	
1480	I-98009 01 570230	BOB'S LOCK SAFE & KEY #8 RE KEY VEHICLE MAINT & FUEL - VEH	R 3	3/16/2022 Y	95.00		123796		95.00	
1640	I-202203156709 01 530910	CATERPILLAR FINANCIAL SERVICE Equipment Purchase MACHINERY & EQUIPMENT - CONST	R 3	3/16/2022 984/US-11764	31,395.00		123797	3	1,395.00	Purchase of leased hydraulic excavator
1650	I-S931466 01 510440	CDW GOVERNMENT LLC SCADA Server Licensing COMPUTER SUPPLIES/EQUIPMENT		3/16/2022 rver Licensi	3,280.40		123798	(	3,280.40	SCADA server license renewal
1670	I-202203156710 01 580310 01 580340 01 580350 01 580350	CENTRAL VALLEY WATER REC FACTORES 2022 INVOICE FACILITY OPERATION - C.V. PRETREATMENT FIELD - C.V. LABORATORY - C.V. LABORATORY - C.V.	R 3		353,807.87 24,791.62 1,771.00 18,700.93		123799			

18

VENDOR SET: 01 Granger - Hunter Improvem
BANK: GENCK GENERAL - CHECKING

DATE RANGE: 3/01/2022 THRU 3/31/2022

				CHECK			CHECK	CHECK	CHECK	
VENDOR	I.D.	NAME	STATUS	DATE	AMOUNT	DISCOUNT	NO	STATUS	AMOUNT	
1670		CENTRAL VALLEY WATER RCONT								
	I-202203156710	FEB 2022 INVOICE	R 3/	16/2022			123799			
	01 580320	PROJECT BETTERMENTS- C.V.	MONTHLY CI	P	63,940.39					
	01 580380	CVW DEBT SERVICE	LOAN PAYME	NT	366,372.26			829	9,384.07	
L680		CENTURY EQUIPMENT CO								
	I-SS15992	Equipment Purchase	R 3/	16/2022			123800			
	01 530910	MACHINERY & EQUIPMENT - CONS	T Equipment	Purchase	101,500.00			(101	L,500.00	Case backhoe purchase
L796		CORE & MAIN LP								
	I-Q265900	2 Auto Hydrant Flushers	R 3/	16/2022			123801			
	01 520910	MACHINERY & EQUIPMENT - ENG	2 Auto Hyd	rant Flush	3,999.52					
	I-Q265953	12 Sampling Stations WQ	- ,	16/2022			123801			
	01 520910	MACHINERY & EQUIPMENT - ENG	12 Samplin	g Stations	11,485.92					
	I-Q335357	Fire Hydrant Meters	R 3/	16/2022			123801			
	01 520910	MACHINERY & EQUIPMENT - ENG	Fire Hydra	nt Meters	5,593.03			21	1,078.47	
1845		CRUS OIL, INC.								
	I-0048010	#13 FILTERS FOR PM	R 3/	16/2022			123802			
	01 570230	VEHICLE MAINT & FUEL - VEH	#13 FILTER	S FOR PM	14.86				14.86	
2102		ENTERPRISE FM TRUST								
	I-FBN4426170	MAR 2022 MONTHLY LEASE CHARGE	ES R 3/	16/2022			123803			
	01 510235	VEHICLE LEASE	UNIT 30 LE	ASE CHARGE	995.67					
	01 510235	VEHICLE LEASE	UNIT 30 MA	INT CHARGE	8.00					
	01 510235	VEHICLE LEASE	UNIT 14 LE		621.10					
	01 510235	VEHICLE LEASE	UNIT 5 LEA		621.10					
	01 510235	VEHICLE LEASE	UNIT 1 LEA	SE CHARGES	731.33					
	01 510235	VEHICLE LEASE	UNIT 54 LE		684.80					
	01 510235	VEHICLE LEASE	UNIT 47 LE		712.53					
	01 510235	VEHICLE LEASE	UNIT 28 LE		289.09					
	01 510235	VEHICLE LEASE	UNIT 21 LE		2,052.07					
	01 510235	VEHICLE LEASE	UNIT 53 LE		623.32					
	01 510235	VEHICLE LEASE	UNIT 27 LE		533.84					
	01 510235	VEHICLE LEASE	UNIT 52 LE		533.84					
	01 510235	VEHICLE LEASE	UNIT 55 LE		533.84					
	01 510235	VEHICLE LEASE	UNIT 12 LE		541.91					
	01 510235	VEHICLE LEASE	UNIT 60 LE	ASE CHARGE	616.91			10	0,099.35	
2236		FITNESS MACHINE TECHNICIANS								
ı	I-2840	EQUIPMENT MAINTENANCE		16/2022			123804			
1	01 22070	EMPLOYEE RESERVE - GYM	EQUIPMENT	MAINTENANC	297.74				297.74	

VENDOR SET: 01 Granger - Hunter Improvem

BANK: GENCK GENERAL - CHECKING DATE RANGE: 3/01/2022 THRU 3/31/2022

VENDOR	I.D.	NAME	STATUS	CHECK DATE	AMOUNT	DISCOUNT	CHECK NO	CHECK STATUS	CHECK AMOUNT
2484	I-202203146706 01 510490	HAGGIN, ADAM 2022 BOOT REIMBURSEMENT SAFETY EXPENSE	R 3/ 2022 BOOT	16/2022 REIMBURSEM	100.00		123805		100.00
2490	I-46108 01) 520920-20D	HANSEN, ALLEN & LUCE, INC. 20D:KENT BOOSTER RPLCMNT & TNK KENT BOOSTER RPLCMNT & TANK		16/2022 300STER RPL	1,192.87		123806	(1	.,192.87
2538	I-202203156711 01 510480	HELM, JASON MEALS, MILEAGE/UT WTR USR WRKSI TRAINING & EDUCATION - ADM		16/2022 SAGE/UT WTR	305.52		123807		305.52
2615	I-662988-02 01 530210	HYDRAPAK SEALS INC Fire Hydrant Gaskets REPAIR SUPPLIES - CONST	- 1	16/2022 int Gaskets	63.56		123808		63.56
2620	I-25354 01 530210	HYDRO SPECIALTIES CO WS Maintenance REPAIR SUPPLIES - CONST		16/2022 Lance	8,500.00		123809	8	3,500.00
2790	I-202203146705 01 530250		R 3/	16/2022 WATER DELIV	472,988.68		123810	472	2,988.68
2881	I-85126 01 570230	KEN GARFF WEST VALLEY FORD #8 IGNITION CYLINDER VEHICLE MAINT & FUEL - VEH	R 3/ #IGNITIONS	16/2022 CYLINDER	74.79		123811		74.79
	I-S103931504.001 01 560210	REPAIR SUPPLIES - METER	METERS/SEN	16/2022 ISUS REPAIR	457.09		123812		
	I-S104493527.002 01 530210	WS Repairs REPAIR SUPPLIES - CONST	R 3/ WS Repairs	16/2022	1,459.27		123812	1	,916.36
3215	I-INV8678 01 510220	MOUNTAIN VALLEY MECHANICAL 2022 2ND QTR HVAC PM BUILDING & GROUNDS		16/2022 TR HVAC PM	840.25		123813		840.25
	01 570230	NAPA AUTO PARTS #24 NEEDS NEW BELTS VEHICLE MAINT & FUEL - VEH #13 U JOINTS	#24 NEEDS	16/2022 NEW BELTS 16/2022	58.78		123814 123814		
	01 570230		#13 U JOIN		43.54		123014		102.32

VENDOR SET: 01 Granger - Hunter Improvem
BANK: GENCK GENERAL - CHECKING

DATE RANGE: 3/01/2022 THRU 3/31/2022

VENDOR	I.D.	NAME	STATUS	CHECK DATE	AMOUNT	DISCOUNT	CHECK NO	CHECK STATUS	CHECK AMOUNT	
3272	I-20B: NO 1 01 520920-20B	NELSON BROS CONSTRUCTION CO PMT 1/20B:RUSHTON WTR TRTMT F RUSHTON WATER TREATMENT PLANT		5/2022 JSHTON WT	807,436.46		123815	80	7,436.46	
3359	I-20G:NO 2 01 520920-20G	NORTH FACE ROOFING PMT 2/BLDG B REMODEL-ROOF BLDG B REMODEL & EXPANSION	R 3/16 PMT 2/BLDG E	5/2022 3 REMODEL	14,951.10		123816	1	4,951.10	
3792	I-SLC092469 01 530240 I-SLC2016752 01 530910	ROYCE INDUSTRIES LC WS Tools TOOLS & SUPPLIES - CONST Power Washing Trailer MACHINERY & EQUIPMENT - CONST	WS Tools R 3/16		300.00 19,163.13		123817 123817	1:	9,463.13	Pressure washer trailer for
3803	I-3026601782 01 570230	RUSH TRUCK CENTERS OF UTAH IN #29 FRONT END PARTS VEHICLE MAINT & FUEL - VEH		5/2022 ND PARTS	664.80		123818		664.80	water tank cleaning
4100	I-ARV/51992360 01 510440 I-ARV/52013721 01 510440	SNAP-ON INDUSTRIAL DIV OF IDS Snap-On Software COMPUTER SUPPLIES/EQUIPMENT Snap-On Software COMPUTER SUPPLIES/EQUIPMENT	R 3/16 Snap-On Soft	5/2022	2,548.91		123819 123819	:	3,149.34	
4405	I-0362278-IN 01 510230	THOMAS PETROLEUM DIESEL FOR RIDGELAND VEHICLE FUEL - ADM	R 3/16	RIDGELAND	2,179.20		123820			
	01 510230 I-0366830-IN 01 510230 01 510230	VEHICLE FUEL - ADM FUEL FOR THE PLANT VEHICLE FUEL - ADM VEHICLE FUEL - ADM	SURCHARGE/EX R 3/16 FUEL FOR THE SURCHARGE/EX	5/2022 E PLANT	238.42 2,255.66 238.08		123820	(	4,911.36	Diesel Fuel for Plant: 657 Gal @ \$3.32 Diesel Fuel for Ridgeland:
4430	I-129204 01 570230	TIRE WORLD NEW TIRES #30, AND #21 VEHICLE MAINT & FUEL - VEH	R 3/16 NEW TIRES #3		2,546.00		123821	:	2,546.00	656 Gal @ \$3.44
4510	I-000037Y34X102 01 520270	UNITED PARCEL SERVICE SHIPPING/WTR QLTY WATER TESTING FEES	R 3/16 SHIPPING/WTF	5/2022 R QLTY	26.91		123822		26.91	
	I-1596513 01 510450 I-1597136	UTAH LOCAL GOVERNMENTS TRUST 2012.0/22-23 DIC ERTHQK, FLOC GENERAL INSURANCE 2012.0/22-23 UNDRGRD TNK RENE	2012.0/22-23	5/2022 3 DIC ERT 5/2022	107,054.32		123823 123823			
	01 510450 I-1597803 01 510450	GENERAL INSURANCE 20120-PROP/MOBILE EQUIP ENDOR GENERAL INSURANCE	2012.0/22-23	UNDRGRD 5/2022	465.00 37.48		123823	(10)	7,556.80	

VENDOR	I.D.	NAME	C STATUS	HECK DATE	AMOUNT	DISCOUNT	CHECK NO		CHECK AMOUNT
4691	I-S5140 01 550280	UTILITY COST SOLUTIONS, INC. UTIL BILL AUDIT/NOV 21-JAN 22 UTILITIES - WW	R 3/16/ UTIL BILL AUD		536.00		123824		536.00
	I-PS001275490 01 570230 I-PS001276278	VEHICLE MAINT & FUEL - VEH	R 3/16/ #45 PM SERVI R 3/16/	CE	247.27		123825 123825		
	01 570230 I-PS001278519	VEHICLE MAINT & FUEL - VEH # 24 TENSIONER PULLEY	#45 PM SERVI R 3/16/	CE 2022	24.27		123825		
	I-SS000371042	VEHICLE MAINT & FUEL - VEH VALLEY DOWNS/GENERATOR REPAIR REPAIR SUPPLIES - WW	R 3/16/	2022	240.84		123825	1	,201.88
1087	I-8092 01 520920-20N	APCO INC 20N:SCADA MODIFICATIONS/UPGRD SCADA MODIFICATIONS/UPGRADES			24,480.00		123826	24	4,480.00
1142	I-202203216713 01 510540	ALLIANZ CONSULTING SOLUTIONS, FEB 22 CC FEE REDUC SRVCS BANKING & BONDING EXPENSE	R 3/23/		316.39		123827		316.39
1268.1	I-183207 01 510430	APPLICANTPRO APR 2022 MONTHLY CHARGES GENERAL ADMINISTRATIVE	R 3/23/ APR 2022 MONT		169.00		123828		169.00
1306	I-250-113047 01 550210	<del>-</del>	R 3/23/ Pleasant Vall		25.32		123829		
	I-250-114414 01 570230	#27 PM PARTS VEHICLE MAINT & FUEL - VEH	R 3/23/ #27 PM PARTS	2022	116.66		123829		
	I-250-114938 01 550240 I-250-116717	TOOLS & SUPPLIES - WW	R 3/23/ Cut-off disks R 3/23/	-air to	25.30		123829 123829		
	01 550210		Fuses for gat	e Warne	8.95				176.23
1434	I-7459526 01 570230	BATTERY SYSTEMS INC NEW BATTERY VEHICLE MAINT & FUEL - VEH	R 3/23/ NEW BATTERY	2022	72.32		123830		72.32
1475	I-202203236724 01 510480	BLEVINS, DAMIEN M TRANSPORT, MEALS/2022 UCLS CONT TRAINING & EDUCATION - ADM			479.00		123831		479.00

VENDOR SET: 01 Granger - Hunter Improvem
BANK: GENCK GENERAL - CHECKING

DATE RANGE: 3/01/2022 THRU 3/31/2022

				CHECK			CHECK	CHECK	CHECK
VENDOR	I.D.	NAME	STATUS	DATE	AMOUNT	DISCOUNT	NO	STATUS	AMOUNT
1500		BOWEN COLLINS AND ASSOCIATES							
	I-27871	20E:PIONEER WWPS REPLACEMENT	R 3,	/23/2022			123832		
	01 520920-20E	PIONEER WWPS REPLACEMENT		ER WWPS REP	11,669.50				
	I-27875	20A/20I RDWOOD RD WTR/SWR DSG		/23/2022			123832		
	01 520920-20A	REDWOOD RD 4100 -3100 SWR		DWOOD RD WT	22,296.75				
	01 520920-201	REDWOOD RD 4100 -3100 WTR	20A/20I RI	DWOOD RD WT	44,833.17			78	3,799.42
1650		CDW GOVERNMENT LLC							
	I-T000963	2022 Desktop Replacement		/23/2022			123833		
	01 510440	COMPUTER SUPPLIES/EQUIPMENT		top Replace	958.17				
	I-T096031	2022 Desktop Replacement	- ,	/23/2022	6 505 40		123833	_	
	01 510440	COMPUTER SUPPLIES/EQUIPMENT	2022 Deski	top Replace	6,707.19				7,665.36
1725.5		CINTAS CORPORATION							
	I-4113309251	MATS	R 3,	/23/2022			123834		
	01 510220	BUILDING & GROUNDS	MATS		66.60				66.60
1845		CRUS OIL, INC.							
	I-0049210	BULK ANTIFREEZE PURCHASE	R 3,	/23/2022			123835		
	01 570230	VEHICLE MAINT & FUEL - VEH	BULK ANTII	FREEZE PURC	379.20				379.20
2070		ECT SALES AND SERVICE							
	I-19675	Decker Main VFD	R 3,	/23/2022			123836		
	01 520920	INFRASTRUCTURE PURCHASES	Decker Ma:	in VFD	12,472.98			12	2,472.98
2184.1		FASTENAL COMPANY							
	I-MN019635222	PPE VENDING SUPPLIES	R 3,	/23/2022			123837		
	01 510490	SAFETY EXPENSE		NG SUPPLIES	21.45				
	I-UTSAL78065	PPE VENDING SUPPLIES	R 3,	/23/2022			123837		
	01 510490	SAFETY EXPENSE	PPE VENDI	NG SUPPLIES	1,320.18			1	L <b>,</b> 341.63
2263		FOX, DANIEL							
	I-202203226715	2022 BOOT REIMBURSEMENT	R 3,	/23/2022			123838		
	01 510490	SAFETY EXPENSE	2022 BOOT	REIMBURSEM	100.00				100.00
2380		GRAINGER INC							
	I-9236014800	Warner WWps Exhaust fan	R 3,	/23/2022			123839		
	01 550210	REPAIR SUPPLIES - WW		ps Exhaust	1,068.56				
	I-9243796803	PSI gauges	R 3,	/23/2022			123839		
	01 530240	TOOLS & SUPPLIES - CONST	PSI gauges	S	87.80			1	L <b>,</b> 156.36
2457		H.D. FOWLER COMPANY							
ĺ	I-I6042321	Fire Hydrant Parts	R 3,	/23/2022			123840		
	01 530210	REPAIR SUPPLIES - CONST	Fire Hydra	ant Parts	282.34				282.34
4									

VENDOR	I.D.	NAME	CHECK STATUS DATE	AMOUNT	DISCOUNT	CHECK NO	CHECK STATUS	CHECK AMOUNT	
2637	I-2022-22442 01 510490 I-2022-22443	INDUSTRIAL SAFETY EQUIPMENT, I AIR MONITORS SAFETY EXPENSE PPE/VESTS	L R 3/23/2022 AIR MONITORS R 3/23/2022	616.77		123841 123841			
	01 510490 I-2022-22455 01 510490	SAFETY EXPENSE PPE/WELDING JACKET SAFETY EXPENSE	PPE/VESTS R 3/23/2022 PPE/WELDING JACKET	149.50 87.85		123841		854.12	
2700		INTERMOUNTAIN SALES OF DENVER				400040			
	I-29528 01 570230	#15 FUSE/RELAY BLOCK VEHICLE MAINT & FUEL - VEH	R 3/23/2022 #15 FUSE/RELAY BLOCK	112.46		123842		112.46	
2881	I-117193 01 570230	KEN GARFF WEST VALLEY FORD #30 ALIGNMENT VEHICLE MAINT & FUEL - VEH	R 3/23/2022 #30 ALIGNMENT	120.00		123843		120.00	
3010	I-202203226717 01 510440	LOWES COMPANIES INC FEB 2022 PURCHASES COMPUTER SUPPLIES/EQUIPMENT	R 3/23/2022 HEATER/WELL 17	84.05		123844		84.05	
3210	I-S104493527.003 01 530210	MOUNTAINLAND SUPPLY COMPANY WS Repairs REPAIR SUPPLIES - CONST	R 3/23/2022 WS Repairs	1,037.20		123845			
	I-S104573597.001 01 560210	Gasket gt 114 gt 118 REPAIR SUPPLIES - METER	R 3/23/2022 Gasket gt 114 gt 11	382.60		123845	:	1,419.80	
3240	I-4698-162130 01 570230	NAPA AUTO PARTS #15 FUEL PUMP VEHICLE MAINT & FUEL - VEH	R 3/23/2022 #15 VALVE MACHINE RE	69.49		123846			
	I-4698-162734 01 570230	#36 NEW DOOR HANDLE VEHICLE MAINT & FUEL - VEH	R 3/23/2022 #36 NEW DOOR HANDLE	120.98		123846		190.47	
3270	I-202203226719 01 510480	NECAISE, RICKY AIRFARE/2022 RTA FLEET SUMMIT TRAINING & EDUCATION - ADM	R 3/23/2022 AIRFARE/2022 RTA FLE	217.96		123847		217.96	
3340	I-J23621 01 530210	NICKERSON COMPANY INC Well 17 Motor repair REPAIR SUPPLIES - CONST	R 3/23/2022 Well 17 Motor repair	5,557.00		123848			
	I-J23623 01 530210	Booster 1 Repair REPAIR SUPPLIES - CONST	R 3/23/2022 Booster 1 Repair	3,805.00		123848	0	9,362.00	Repair work done for Well 17 and Breeze Booster 1
3389.5	C-000165090 01 22050 01 500130	OPTICARE VISION SERVICES MAR 2022 ADJ HEALTH INSURANCE PAYABLE HEALTH INSURANCE	R 3/23/2022 TERM EMP OPTICARE W/ MAR OPTICARE RATE AD	10.83CR 0.22		123849			
	I-OPT202203016688 01 22050	OPTICARE VISION INS HEALTH INSURANCE PAYABLE	R 3/23/2022  OPTICARE VISION INS	347.21		123849			
	I-OPT202203156708	OPTICARE VISION INS	R 3/23/2022			123849			

4/12/2022 4:59 PM A/P HISTORY CHECK REPORT PAGE: 25

VENDOR SET: 01 Granger - Hunter Improvem
BANK: GENCK GENERAL - CHECKING

DATE RANGE: 3/01/2022 THRU 3/31/2022

VENDOR	I.D.	NAME	STATUS	CHECK DATE	AMOUNT	DISCOUNT	CHECK NO	CHECK STATUS	CHECK AMOUNT	
3389.5	I-OPT202203156708 01 22050	OPTICARE VISION SERVICCONT OPTICARE VISION INS HEALTH INSURANCE PAYABLE	R 3/ OPTICARE V	/23/2022 /ISION INS	358.04		123849		694.64	
3743	I-30346331 01 530240 I-30346352	ROCKY MOUNTAIN AIR SOLUTIONS Oxygen and Acetylene TOOLS & SUPPLIES - CONST Oxygen and Acetylene	Oxygen and	/23/2022 A Acetylene /23/2022	131.35		123850 123850			
	01 530240	TOOLS & SUPPLIES - CONST	Oxygen and	d Acetylene	131.35				262.70	
3747	I-202203236721 01 530280 01 510460 01 550280	ROCKY MTN POWER FEB 2022 MONTHLY CHARGES UTILITIES - WATER/OPS UTILITIES - ADMIN UTILITIES - WW	FEB 2022 M	23/2022 MONTHLY CHA MONTHLY CHA MONTHLY CHA	10,130.30 2,938.20 11,380.81		123851	24	4 <b>,</b> 449 <b>.</b> 31	
3803	I-3027041039 01 570230	RUSH TRUCK CENTERS OF UTAH IN #41 SUSPENSION BUSHINGS VEHICLE MAINT & FUEL - VEH	R 3/	23/2022 USION BUSHI	3,949.81		123852	3	3,949.81	
3952	I-W 148040 01 570230	SEMI SERVICE INC #10 HYD. CYLINDER VEHICLE MAINT & FUEL - VEH	R 3/ #10 HYD. C	23/2022 CYLINDER	8,257.21		123853	(	3,257.21	Fleet unit #10 repair work
3970	I-2485-8 01 530210	SHERWIN WILLIAMS Paint for Building C REPAIR SUPPLIES - CONST		'23/2022 Building C	588.00		123854		588.00	
4245	I-202203236723 01 510480	STOUT, TROY MEALS,MILEAGE/UT WTR USR WRKS TRAINING & EDUCATION - ADM		/23/2022 CAGE/UT WTR	305.52		123855		305.52	
4505	I-0322243 01 530210	UNITED FENCE CO Fence Material REPAIR SUPPLIES - CONST	R 3/ Fence Mate	/23/2022 erial	622.89		123856		622.89	
4545	C-202203226720 01 500170 01 500170 01 500170 01 500170 01 500170 C-202203236726 01 500170 01 500170 01 500170 01 500170	UNUM LIFE INSURANCE CO OF AME MAR 2022 VOL LIFE ADJ LIFE/LTD/LTC INSURANCE LIFE/LTD/LTC INSURANCE LIFE/LTD/LTC INSURANCE LIFE/LTD/LTC INSURANCE LIFE/LTD/LTC INSURANCE MAR 2022 EMPLOYER LIFE ADJ LIFE/LTD/LTC INSURANCE LIFE/LTD/LTC INSURANCE LIFE/LTD/LTC INSURANCE LIFE/LTD/LTC INSURANCE LIFE/LTD/LTC INSURANCE LIFE/LTD/LTC INSURANCE	R 3/ JAN 2022 V FEB 2022 V MAR 2022 V MAR 2022 V R 3/ JAN 2022 E FEB 2022 E MAR 2022 E	/23/2022 /OL LIFE AD /OL LIFE RO /OL LIFE RO /OL LIFE RO /OL LIFE CO /23/2022 MMPLOYER LI	76.78CR 75.81CR 0.21 63.00 20.78 293.85CR 261.71CR 135.84 148.01		123857			

BANK: GENCK GENERAL - CHECKING DATE RANGE: 3/01/2022 THRU 3/31/2022

VENDOR	I.D.	NAME	STATUS	CHECK DATE	AMOUNT	DISCOUNT	CHECK NO	CHECK STATUS	CHECK AMOUNT
4545	C-202203236726 01 500170	UNUM LIFE INSURANCE COCONT MAR 2022 EMPLOYER LIFE ADJ LIFE/LTD/LTC INSURANCE		23/2022 MPLOYER LI	4.64		123857		
	I-202203236727	MAR 2022 LTC ADJ	R 3/	23/2022			123857		
	01 500170 I-ULI202203016688 01 22062	LIFE/LTD/LTC INSURANCE LIFE INSURANCE VOLUNTARY LIFE PAYABLE	LIFE INSUR	23/2022 ANCE	0.40 509.34		123857		
	01 500170 I-ULI202203156708 01 22062	LIFE/LTD/LTC INSURANCE LIFE INSURANCE VOLUNTARY LIFE PAYABLE	LIFE INSUR R 3/ LIFE INSUR	23/2022	1,359.84 377.53		123857		
	01 500170 I-UNC202203016688	LIFE/LTD/LTC INSURANCE LONG TERM CARE	LIFE INSUR R 3/	ANCE 23/2022	1,008.14		123857		
	01 22060 01 500170	OTHER INSURANCE PAYABLE LIFE/LTD/LTC INSURANCE	LONG TERM	CARE	1.90 109.10				
	I-UNC202203156708 01 22060	LONG TERM CARE OTHER INSURANCE PAYABLE	LONG TERM		1.90		123857		
	01 500170 I-UNM202203016688 01 500170	LIFE/LTD/LTC INSURANCE LONG TERM DISABILITY LIFE/LTD/LTC INSURANCE		CARE 23/2022 DISABILITY	111.50 778.32		123857		
	I-UNM202203156708 01 500170	LONG TERM DISABILITY LIFE/LTD/LTC INSURANCE	R 3/	23/2022 DISABILITY	591.52		123857	4	4,513.82
4698		VLCM							
	I-708658 01 510440	Barracuda Backup Renewal COMPUTER SUPPLIES/EQUIPMENT	R 3/ Barracuda	23/2022 Backup Ren	7,905.33		123858	6	Off-site server back-up service
4828	I-202203226716	WEAR, MICHAEL CDL SKILLS TEST	R 3/	23/2022			123859		
	01 510430	GENERAL ADMINISTRATIVE	CDL SKILLS		78.00		123003		78.00
4899		WESTERN WATER WORKS SUPPLY CO							
	I-2105799-00 01 530210 I-2105800-00	Valves & Valve Boxes REPAIR SUPPLIES - CONST Valves & Valve Boxes	Valves & V	23/2022 alve Boxes 23/2022	103.20		123860 123860		
	01 530210 I-2105802-00	REPAIR SUPPLIES - CONST Valves & Valve Boxes	Valves & V	alve Boxes 23/2022	5,056.80		123860		
	01 530210	REPAIR SUPPLIES - CONST	Valves & V		10,100.00			(15	Inventory Purchases
4910		WHEELER MACHINERY CO	- 0/	00/000			100061		
	I-SS000372490 01 550210	Generator Repair/Decker REPAIR SUPPLIES - WW		23/2022 Repair/Dec	689.50		123861		689.50
5070	I-202203226718	ZIONS FIRST NATIONAL BANK TRUSTEE FEE/2021 BOND	R 3/	23/2022			123862		
	01 510540	BANKING & BONDING EXPENSE	TRUSTEE FE	E/2021 BON	1,500.00			1	1,500.00

PAGE: 26

VENDOR SET: 01 Granger - Hunter Improvem
BANK: GENCK GENERAL - CHECKING

DATE RANGE: 3/01/2022 THRU 3/31/2022

VENDOR	I.D.	NAME	STATUS	CHECK DATE	AMOUNT	DISCOUNT	CHECK NO	CHECK STATUS	CHECK AMOUNT
1106	I-AAX202203016688 01 22050	AFLAC GROUP INSURANCE AFLAC GROUP INS AFTER TAX HEALTH INSURANCE PAYABLE	R 3/ AFLAC GROU	29/2022 P INS AFTE	28.73		123863		
	I-AAX202203156708 01 22050	AFLAC GROUP INS AFTER TAX HEALTH INSURANCE PAYABLE		29/2022	28.73		123863		
	I-AGP202203016688 01 22050	AFLAC GROUP INS PRE TAX HEALTH INSURANCE PAYABLE		29/2022	64.86		123863		
	I-AGP202203156708 01 22050	AFLAC GROUP INS PRE TAX HEALTH INSURANCE PAYABLE		29/2022	64.86		123863		187.18
1725	I-CS2202203216714 01 22080	CHILD SUPPORT SERVICES CASE #C001446501 GARNISHMENT PAYABLE	R 3/ CASE #C001	29/2022 446501	84.46		123864		84.46
4870	I-4K%202203216714 01 500120	WELLS FARGO ADVISORS 401(K) CONTRIBUTIONS 401K PLAN EXPENSE		29/2022 TRIBUTIONS	277.79		123865		
	I-4K%202203296730 01 22040	401(K) CONTRIBUTIONS RETIREMENT CONTRIB PAYABLE	R 3/ 401(K) CON	29/2022 TRIBUTIONS	242.88		123865		
	01 500120 I-LM2202203296730 01 22040	401K PLAN EXPENSE 401(K) LOAN PAYMENT RETIREMENT CONTRIB PAYABLE		TRIBUTIONS 29/2022 N PAYMENT	21,707.67 690.64		123865		
	I-LMS202203296730 01 22040	401(K) LOAN PAYMENT RETIREMENT CONTRIB PAYABLE	R 3/ 401(K) LOA	29/2022 N PAYMENT	1,166.80		123865	2	4,085.78
1306	I-250-117620	ASAP AUTO PARTS WAREHOUSE #15 FILTER FOR PM	R 3/	30/2022			123866		
	01 570230 I-250-122895	VEHICLE MAINT & FUEL - VEH CABIN AIR FILTER #34		30/2022	50.70		123866		62.15
1500	01 570230	VEHICLE MAINT & FUEL - VEH  BOWEN COLLINS AND ASSOCIATES	CABIN AIR	FILTER #3/	12.45				63.15
1300	I-27906 01 520520	2021 MASTER PLAN UPDATE PROFESSIONAL CONSULTING - ENG		30/2022 R PLAN UPD	11,956.50		123867	1	1,956.50
1535	I-20G: NO 4	BRODERICK & HENDERSON CONST, PMT #4/20G:BLDG B REMODEL	R 3/	30/2022			123868		
	01 520920-20G 01 21011 01 520920-20G	BLDG B REMODEL & EXPANSION RETAINAGE BLDG B REMODEL & EXPANSION	RETENTION/ RETENTION/ PMT #4/20G	20G - PMT	16,932.78 16,932.78CR 321,722.86			(32)	1,722.86
1610	T_V370011. TN	CARDWELL DISTRIBUTING Mineral Oil for Well	ъ n/	30/2022			122060		
	I-X329911-IN 01 530210	Mineral Oil for Well REPAIR SUPPLIES - CONST	R 3/ Mineral Oi	30/2022 l for Well	1,002.65		123869	:	1,002.65

VENDOR	I.D.	NAME	CHECK STATUS DATE		CHEC DISCOUNT N	
1680		CENTURY EQUIPMENT CO				
	I-SP41970 01 570230	#42 REPAIR WORK VEHICLE MAINT & FUEL - VEH	R 3/30/2022 #42 REPAIR WORK	80.98	1238	70
	I-SW35807 01 570230	#42 PARTS FOR REPAIR VEHICLE MAINT & FUEL - VEH	R 3/30/2022 #42 NEEDS PARTS	1,274.39	1238	70 1,355.37
1725.5		CINTAS CORPORATION				
	I-4114652450 01 510220	MATS BUILDING & GROUNDS	R 3/30/2022 MATS	66.60	1238	71 66.60
1741		COLONIAL LIFE & ACCIDENT INSU	JR			
	I-CLA202203016688 01 22050	COLONIAL LIFE INS AFTER TAX HEALTH INSURANCE PAYABLE	R 3/30/2022 COLONIAL LIFE INS		1238	72
	I-CLA202203156708	COLONIAL LIFE INS AFTER TAX	R 3/30/2022	2	1238	72
	01 22050 I-CLA202203296730	HEALTH INSURANCE PAYABLE COLONIAL LIFE INS AFTER TAX	COLONIAL LIFE INS R 3/30/2022		1238	72
	01 22050 I-CLP202203016688	HEALTH INSURANCE PAYABLE COLONIAL LIFE INS PRETAX	COLONIAL LIFE INS R 3/30/2022	S AF 254.36	1238	
	01 22050 I-CLP202203156708	HEALTH INSURANCE PAYABLE COLONIAL LIFE INS PRETAX	COLONIAL LIFE INS	3 PR 113.73	1238	72
	01 22050 I-CLP202203296730	HEALTH INSURANCE PAYABLE COLONIAL LIFE INS PRETAX	COLONIAL LIFE INS	3 PR 113.73	1238	
	01 22050	HEALTH INSURANCE PAYABLE	COLONIAL LIFE INS		1230	1,145.13
1837	- 2000	CRS ENGINEERS	2/20/0000		1000	70
	I-30929 01 520920-22C	22C:LAKE PARK/MERRY LANE WTR LINE			1238	17,710.00
1930		DENTAL SELECT				
	I-6277284	APR 2022 PREMIUM PAY	R 3/30/2022		1238	74
	01 500130 01 500130	HEALTH INSURANCE HEALTH INSURANCE	RETIREE DENTAL IN	TAL 197.60	1000	7.4
	I-DIF202203016688 01 500130	DENTAL INSURANCE FAMILY HEALTH INSURANCE	R 3/30/2022 DENTAL INSURANCE	FAM 6,125.60	1238	
	I-DIS202203016688 01 500130	DENTAL INSURANCE SINGLE HEALTH INSURANCE	R 3/30/2022 DENTAL INSURANCE		1238	74 7,169.04
1980		DOMINION ENERGY				
	I-202203286729	MAR 2022 MONTHLY CHARGES	R 3/30/2022		1238	75
	01 530280 01 530280	UTILITIES - WATER/OPS UTILITIES - WATER/OPS	3222 S CULTURAL C 2320 S 1600 W	CENT 184.89 131.21		
	01 550280	UTILITIES - WATER/OPS	2911 WHISTLING LN			
	01 530280	UTILITIES - WATER/OPS	4555 S 6000 W	188.50		
	01 550280	UTILITIES - WW	6000 W 2920 S	264.53		
	01 530280	UTILITIES - WATER/OPS	4092 S 2200 W	172.81		
	01 530280	UTILITIES - WATER/OPS	1285 W 2320 S	40.69		
	01 530280	UTILITIES - WATER/OPS	1540 W 3100 S	166.22		
	01 550280	UTILITIES - WW	2151 W 3100 S	952.08		

VENDOR	I.D.	NAME	STATUS	CHECK DATE	AMOUNT	DISCOUNT	CHECK NO	CHECK STATUS	CHECK AMOUNT	
1980		DOMINION ENERGY CONT								
	I-202203286729	MAR 2022 MONTHLY CHARGES	R 3/	30/2022			123875			
	01 530280	UTILITIES - WATER/OPS	2390 S 360	0 W	523.74					
	01 510460	UTILITIES - ADMIN	2880 S 360	0 W	3,870.69					
	01 530280	UTILITIES - WATER/OPS	4500 S 480		36.77					
	01 530280	UTILITIES - WATER/OPS	6525 W 410		192.82					
	01 530280	UTILITIES - WATER/OPS	3745 S 100	10 W WH #8	183.57				7,518.84	
2072	- 000000 010	EDA ARCHITECTS, INC.	0/	100 10000			400076			
	I-220068.010	20G:BLDG B REMODEL & EXPSN/PR		30/2022	0 020 56		123876		0 000 50	
	01) 520920-20G	BLDG B REMODEL & EXPANSION	20G:BLDG B	REMODEL &	8,932.56				8,932.56	
2241	- 04070140	FLEET PRIDE	D 2/	/20 /0000			100077			
i	I-94979149 01 570230	#13 STEERING SHAFT VEHICLE MAINT & FUEL - VEH	R 3/ #13 STEERI	30/2022	553.61		123877		553.61	
	01 370230	VERICLE MAINI & FUEL - VER	#10 SIEEKI	NG SHAFI	333.61				333.01	
2637	T 2022 22201	INDUSTRIAL SAFETY EQUIPMENT,		20/2022			123878			
	I-2022-22281 01 510490	PPE/JACKETS, RAIN PANTS SAFETY EXPENSE	R 3/	30/2022 'S, RAIN PA	217.40		123878			
	I-2022-22476	PPE/GLOVES		30/2022	217.40		123878			
	01 510490	SAFETY EXPENSE	PPE/GLOVES		63.85		120070			
	I-2022-22487	PPE/VESTS	,	30/2022	00.00		123878			
	01 510490	SAFETY EXPENSE	PPE/VESTS		29.90				311.15	
2971		LEGALSHIELD								
	I-202203286728	MAR 22 W/H ROUNDING ADJ	R 3/	30/2022			123879			
	01 500170	LIFE/LTD/LTC INSURANCE	MAR 22 W/H		0.16					
	I-LSP202203016688	LEGAL SHIELD PAYABLE		30/2022			123879			
	01 22061	LEGAL SHIELD PAYABLE		LD PAYABLE	111.32		100070			
	I-LSP202203156708 01 22061	LEGAL SHIELD PAYABLE LEGAL SHIELD PAYABLE	- ,	30/2022 LD PAYABLE	111.32		123879			
	I-LSP202203296730	LEGAL SHIELD PAYABLE		30/2022	111.52		123879			
	01 22061	LEGAL SHIELD PAYABLE		LD PAYABLE	111.32		123073		334.12	
3040		MAGNA WATER CO								
	I-2850	2021 PROP TX ON CROSS OVR CON	IN R 3/	30/2022			123880			Property Taxes remitted for
	01 510591	PAYMENTS TO OTHER GOV AGENCIE	S2021 PROP	TX ON CROS	39,826.65			3	9,826.65	shared sewer services
3210		MOUNTAINLAND SUPPLY COMPANY								
	I-S104581902.001	TOUCHREADER REPAIR	R 3/	30/2022			123881			
	01 560210	REPAIR SUPPLIES - METER	TOUCHREADE	R REPAIR	446.00				446.00	
3225		MOUNTAIN WEST TRUCK CENTER								
	I-1059102	#20 NEW DOZER NOZZLE		30/2022			123882			
	01 570230	VEHICLE MAINT & FUEL - VEH	#20 NEW DO	ZER NOZZLE	172.78				172.78	

VENDOR	I.D.	NAME	STATUS	CHECK DATE	AMOUNT	DISCOUNT	CHECK NO	CHECK STATUS	CHECK AMOUNT	
3375	I-15534121 01 510520	OCCUPATIONAL HEALTH CENTERS PRE-EMP SCREENING PROFESSIONAL CONSULTING		3/30/2022 SCREENING	76.00		123883		76.00	
3722	I-INV3587 01 550210	RHINO PUMPS LLC West Lake Pump 1 REPAIR SUPPLIES - WW	R West Lak	3/30/2022 e Pump 1	15,613.79		123884	1	5,613.79	West Lake Pump 1 Repair
3950	I-220760032099 01 500130	SELECTHEALTH APR 2022 HEALTH INS PREMIUM HEALTH INSURANCE		3/30/2022 HEALTH INS	11,719.20		123885			
	I-FSM202203016688 01 500130	HEALTH INS FAM. SELECT MED HEALTH INSURANCE	R	3/30/2022 NS FAM. SELE	•		123885			
	I-FSM202203296730 01 500130	HEALTH INS FAM. SELECT MED HEALTH INSURANCE	HEALTH I	3/30/2022 NS FAM. SELE	3,148.40		123885			
	I-SSM202203016688 01 500130	SINGLE SELECT MED HEALTH INSURANCE		3/30/2022 ELECT MED	4,853.70		123885	11	4,173.30	
4225	I-12104322 01 510220	STATE FIRE DC SPECIALTIES LLC ANNUAL FIRE EXTINGUISHER BUILDING & GROUNDS		3/30/2022 IRE EXTINGUI	434.90		123886		434.90	
4510	I-000037Y34X122 01 520270	UNITED PARCEL SERVICE SHIPPING/WTR QLTY WATER TESTING FEES		3/30/2022 /WTR QLTY	21.98		123887		21.98	
4910	I-MS0000035183	WHEELER MACHINERY CO WS Machinery & Equipment		3/30/2022	17 000 00		123888			Transport Trailer for new
	01 530910 I-SS000372647 01 550210	MACHINERY & EQUIPMENT - CONST VDowns WWPS gen lift pump REPAIR SUPPLIES - WW	R	nery & Equip 3/30/2022 WPS gen lift			123888	1	8,510.69	mini-excavator
	TOTALS * *	NO			INVOICE AMOUNT		DUNTS	CHEC	K AMOUNT	
REC	GULAR CHECKS: HAND CHECKS:	179 0			4,749,457.20 0.00		0.00	4,74	9,457.20	
	DRAFTS:	20			240,269.57		0.00	24	0,269.57	
	EFT: NON CHECKS:	0 1			0.00		0.00		0.00	
	VOID CHECKS:	0 VOID DEBIT: VOID CREDI:		242.34 242.34CR	0.00		0.00			

Granger - Hunter Improvem

BANK: GENCK GENERAL - CHECKING

DATE RANGE: 3/01/2022 THRU 3/31/2022

VENDOR SET: 01

\*\* G/L ACCOUNT TOTALS \*\*

G/L	ACCOUNT	NAME	AMOUNT
	11580	WTR REV 2019 CONSTR-9120A	201.91CR
01	21011	RETAINAGE	16,932.78CR
01	21015	AMEX/MC PAYABLE	107,558.00
01	22040	RETIREMENT CONTRIB PAYABLE	10,775.24
01	22050	HEALTH INSURANCE PAYABLE	2,977.33
01	22060	OTHER INSURANCE PAYABLE	3.80
01	22061	LEGAL SHIELD PAYABLE	556.60
01	22062	VOLUNTARY LIFE PAYABLE	886.87
01	22070	EMPLOYEE RESERVE - GYM	297.74
01	22080	GARNISHMENT PAYABLE	303.38
01	22090	CAFETERIA PLAN PAYABLE	12,774.19
01	23010	FEDERAL W/H & MEDICARE PAYABLE	55,996.51
01	23020	STATE W/H PAYABLE	18,097.10
01	25071	2019 BOND PAYABLE - WFA SRF	753,000.00
01	500110	STATE RETIREMENT PLAN	100,292.58
01	500120	401K PLAN EXPENSE	65,978.12
01	500130	HEALTH INSURANCE	262,866.30
01	500150	MEDICARE	8,127.17
01	500170	LIFE/LTD/LTC INSURANCE	3,568.19
01	510220	BUILDING & GROUNDS	4,579.20
01	510230	VEHICLE FUEL - ADM	13,664.52
01	510235	VEHICLE LEASE	10,099.35
01	510410	OFFICE SUPPLIES/PRINTING	1,811.84
01	510420	POSTAGE & MAILING	12,330.46
01	510430	GENERAL ADMINISTRATIVE	4,424.64
01	510440	COMPUTER SUPPLIES/EQUIPMENT	67,723.24
01	510450	GENERAL INSURANCE	107,556.80
01	510460	UTILITIES - ADMIN	16,329.32
01	510470	TELEPHONE	7,812.54
01	510480	TRAINING & EDUCATION - ADM	9,673.65
01	510490	SAFETY EXPENSE	3,476.24
01	510520	PROFESSIONAL CONSULTING	224.80
01	510540	BANKING & BONDING EXPENSE	2,787.61
01	510550	BOND INTEREST EXPENSE	93,638.20
01	510591	PAYMENTS TO OTHER GOV AGENCIES	46,479.91
01	520270	WATER TESTING FEES	48.89
01	520520	PROFESSIONAL CONSULTING - ENG	11,956.50
01	520910	MACHINERY & EQUIPMENT - ENG	21,078.47
01	520920	INFRASTRUCTURE PURCHASES	12,990.52
01	520920-20A	REDWOOD RD 4100 -3100 SWR	48,834.50
01	520920-20B	RUSHTON WATER TREATMENT PLANT	807,436.46
01	520920-20D	KENT BOOSTER RPLCMNT & TANK	1,192.87
01	520920-20E	PIONEER WWPS REPLACEMENT	11,669.50
01	520920-20G	BLDG B REMODEL & EXPANSION	362,539.30
01	520920-20I	REDWOOD RD 4100 -3100 WTR	96,539.37
01	520920-20N	SCADA MODIFICATIONS/UPGRADES	24,480.00

Payroll Taxes and Employee Benefits \$543,501.12

PAGE:

31

2019 SRF Bond Principal and Interest Payments \$846,436.29

Infrastructure \$1,472,518.99

BANK: GENCK GENERAL - CHECKING DATE RANGE: 3/01/2022 THRU 3/31/2022

\*\* G/L ACCOUNT TOTALS \*\*

	G/L ACCOUNT	NAME	AMOUNT	_		
	01 520920-21A 01 520920-21D 01 520920-21H 01 520920-22C 01 530210 01 530250 01 530250 01 530280 01 550210 01 550210 01 550240 01 550280 01 550280 01 550280 01 550280 01 570230 01 570230 01 580310 01 580320 01 580350 01 580350	LARGE METER REPLACEMENT ERP REPLACEMENT WELL NO. 16 CHLORINATOR LAKE PARK/MERRY LANE WTR LINES REFAIR SUPPLIES - CONST TOOLS & SUPPLIES - CONST WATER SUPPLY EXPENSE UTILITIES - WATER/OPS MACHINERY & EQUIPMENT - CONST REPAIR SUPPLIES - WW TOOLS & SUPPLIES - WW UTILITIES - WW WEPAIR SUPPLIES - WETER VEHICLE MAINT & FUEL - VEH FACILITY OPERATION - C.V. PROJECT BETTERMENTS - C.V. PRETREATMENT FIELD - C.V. LABORATORY - C.V. CVW DEBT SERVICE *** FUND TOTAL ***	59,546.00 24,859.00 14,508.00 24,856.25 66,789.36 1,127.65 472,988.68 24,811.43 169,958.13 42,300.31 239.71 35,148.24 10,711.99 24,194.82 353,807.87 63,940.39 24,791.62 20,471.93 366,372.26 4,989,726.77	Equipmer	Valley Water  It purchases  tools, invent	cory purchases \$252,921.84 \$829,384.07
VENDOR SET: 01 BANK: GENC	NO K TOTALS: 200		DICE AMOUNT ,989,726.77	DISCOUNTS 0.00		
BANK: GENCK TOTALS:	200	4.	,989,726.77	0.00	4,989,726.7	7
REPORT TOTALS:	200	4.	,989,726.77	0.00	4,989,726.7	7 % of Total
	20	Payroll Taxes and Jo Repairs, tools, ir	ntral Valley Employee Be ordan Valley	yments Water nefits Water chases	\$ 1,472,518.99 \$ 846,436.29 \$ 829,384.07 \$ 543,501.12 \$ 472,988.68 \$ 252,921.84 \$ 169,958.13 \$ 402,017.65	17% 17% 11% 9% 5% 3%

PAGE: 32

4/12/2022 4:59 PM PAGE: 33 A/P HISTORY CHECK REPORT

SELECTION CRITERIA

------

VENDOR SET: 01-GRANGER-HUNTER IMPRV DIST

VENDOR: ALL FUNDS: All

BANK CODES: All

CHECK SELECTION

CHECK RANGE: 000000 THRU 999999

DATE RANGE: 3/01/2022 THRU 3/31/2022

CHECK AMOUNT RANGE: 0.00 THRU 999,999,999.99

INCLUDE ALL VOIDS: YES

PRINT OPTIONS

CHECK NUMBER SEQUENCE:

PRINT TRANSACTIONS: YES

PRINT G/L: YES UNPOSTED ONLY: NO

EXCLUDE UNPOSTED: NO

MANUAL ONLY: STUB COMMENTS: NO

REPORT FOOTER: NO

CHECK STATUS: PRINT STATUS:

NO \* - All

NO

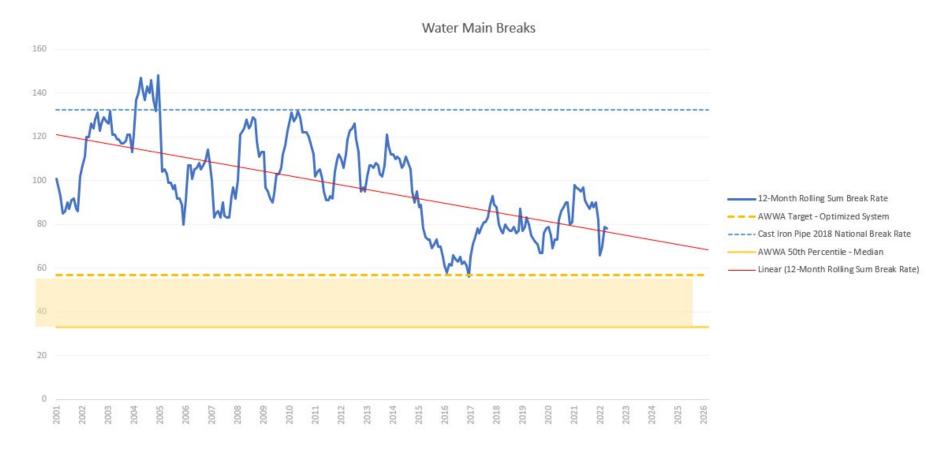


## 2022 Data:

- 3 Breaks in March
- 25 Breaks Year-to-Date
- 13% Above YTD Four-Year Average
- March Below the Average of 3.4 Breaks

# **Long Term Break Rate Target Development Considerations:**

- Level of Service Targets / Disruption of Service Rates
- Water Quality Impacts
- Water Rate Impacts
- Claim Exposure
- System Reliability122



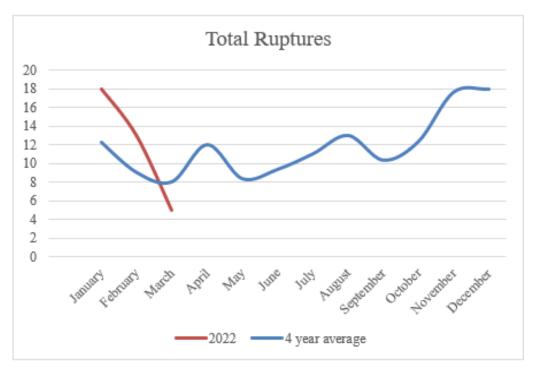


## **Water Breaks and Leaks**

	Breaks & Leaks Combined Totals														
	GH	ID Br	eaks				GH	ID Le	eaks			Tota	l Rup	tures	
2018	2019	2020	2021	2022	Year	2018	2019	2020	2021	2022	2018	2019	2020	2021	2022
10	12	8	7	11	January	4	1	2	1	7	14	13	10	8	18
5	9	3	2	11	February	1	4	2	3	2	6	13	5	5	13
4	1	5	4	3	March	1	9	3	5	2	5	10	8	9	5
9	4	4	6		April	2	2	10	10		11	6	14	16	
2	0	9	3		May	5	5	5	3		7	5	14	6	
4	3	7	5		June	7	5	5	3		11	8	12	8	
5	4	6	4		July	5	8	6	5		10	12	12	9	
7	3	5	8		August	6	7	9	7		13	10	14	15	
6	6	6	4		September	6	5	8	2		12	11	14	6	
6	15	5	7		October	3	3	4	3		9	18	9	10	
13	14	15	7		November	4	2	5	10		17	16	20	17	
7	8	26	9		December	5	3	4	4		12	11	30	13	
19	22	16	13	25	Totals to Date	6	14	7	9	11	25	36	23	22	36
78	79	99	66	25	Annual Totals	49	54	63	56	11	127	133	162	122	36
	+16%	-27%	-19%				+133%	-50%	+29%	+22%		+44%	-36%	-4%	+63.6%
	%(	Change fr	om Prior	Year			% (	Change fr	om Prior	Year		% Chan	ge from P	rior Year	

Waterline breaks and leaks totaled three breaks and two service leaks in March 2022.

## **Four Year Average Trends**



The District's total ruptures dropped below the four-year average trendline for March 2022.



## **2022 Leak Detection Project Update:**

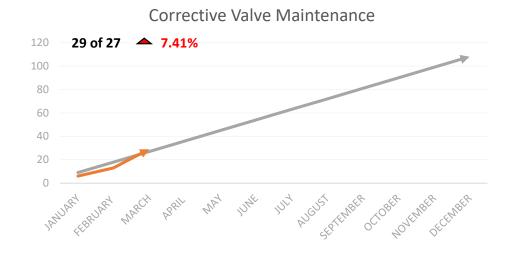
- Between March 25, 2022, and March 31, 2022, 12 leaks and an estimated 17.1 gallons per minute (gpm) of water loss have been identified by Wachs Water Services (27.6 AF if continued for 365 days).
- As of the end of March, 25 miles of water mains have been surveyed with 135 miles of water mains remaining to complete this year's leak detection project.

•	Type of leaks identified include:	<b>Estimated Flow Rate</b>	(gpm)	)
---	-----------------------------------	----------------------------	-------	---

		•	
•	4 Fire Hydrant Leaks	3.2	
•	6 Customer Leaks	11.4	
•	2 Meter Leaks	2.5	
		17 1	







## Planned Valve Maintenance

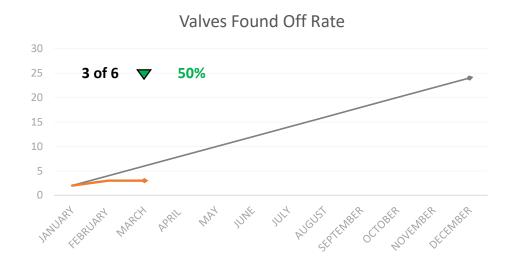


## 2022 Data:

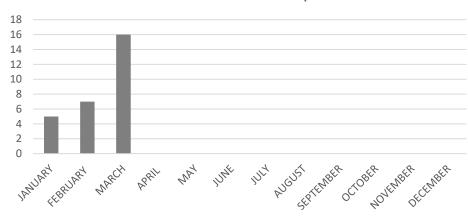
- 29 corrective valve work orders have been completed to date. 16 work orders were completed in March. Zero were created in March, there are 50 valve work orders currently open for repairs.
- The valve maintenance crew has completed 560 planned valve work orders to date. Crews are now focused on fire hydrant inspections.



125

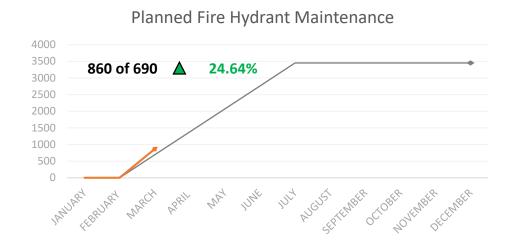




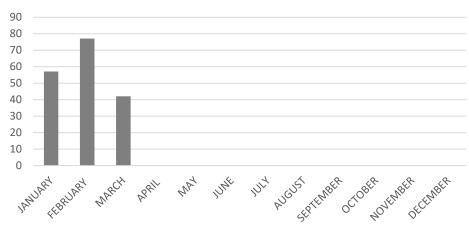


- Valve crews have located three valves off to date. All valves found off have been turned back on. No valves have been found off in March due to crews not working on valve maintenance.
- 16 valve work orders have been completed in March. The valve repair and replacement crew have 50 open valve work orders. Based on the open valve work orders, and our goal of four work orders created per month, the valve crew is on schedule to complete all open valve work orders during 2022.



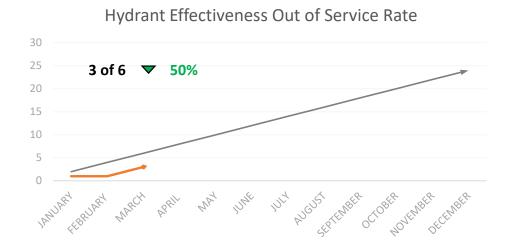


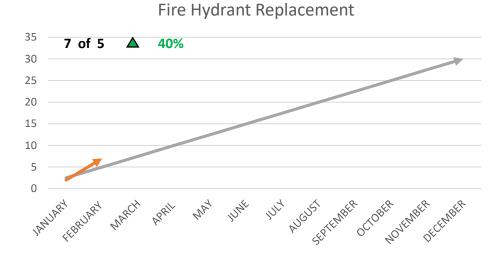
## Fire Hydrant Work Order Completed



- 860 planned fire hydrant inspections have been completed to date. The goal is to have all 3,453 GHID fire hydrants inspected by the end of July.
- Crews completed 42 fire hydrant work orders in March. To date, crews have completed 176 work orders. Currently, there are 89 open fire hydrant work orders.

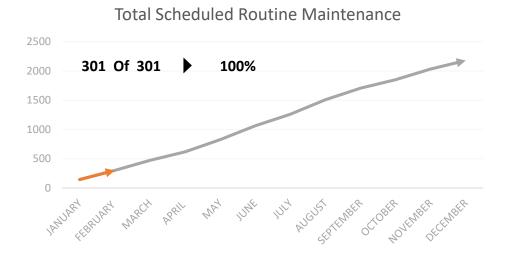




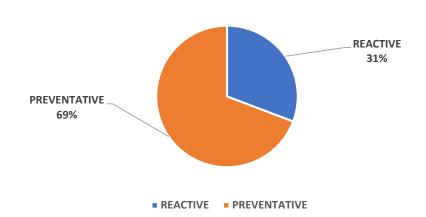


- To date, we have had three fire hydrants tagged out of service for repairs or replacements, We had two in the month of March. There are currently three fire hydrants still out of service, we are expecting fire hydrants that we have ordered in February shortly.
- The District's fire hydrant crew replaced five fire hydrants that were leaking and beyond repair with new Mueller fire hydrants in the month of March. To date, crews have replaced seven fire hydrants.






## **Preventative Vs. Reactive**



- We are currently at 100% for all scheduled routine maintenance of our water sources. 301 of 301 scheduled routine maintenance tasks for the year. This includes all the daily, weekly, monthly, quarterly, and yearly tasks.
- To date there have been 31% reactive work orders, and 69% preventative work orders completed.



# METER SYSTEMS UPDATE



# Meter Systems Update





In March, the Meter department made improvements to the meter test bench; reducing test times from an hour to 15 minutes. Dustin Mills and Derrick McMichael came up with an idea to fix the current water tank drainage problem. They cut the pipe and installed a ball valve; making it possible to drain the water more quickly through a hose. They also mounted a shelf for added organization. These improvements will help the meter department test 3/4" to 2" meters more efficiently.





# Wastewater Maintenance Report

- Wastewater Department has been going through some personnel changes/movement and experiencing a lack of staff over the last couple months. These staffing matters contribute to some of the following:
  - Maintenance progress below anticipated targets; (CCTV, Cleaning, WWPS inspections, Pretreatment inspections, etc.)
  - Pretreatment program at temporarily reduced production for new position training.
  - Additional time training other personnel in their new positions.
- Congrats to several in our department on their recent promotions

   we're excited about their growth and progression within the organization.
- West Lake WWPS pump has arrived and ready for installation after being out of service for six months for rebuild.
- Fleet group has been a big part of our Zero PVI safety initiative and working through a multi-point inspection making sure all vehicles are safe that meet UDOT standards before being put back into service and ready for the road.

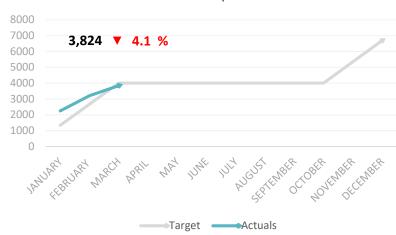


## Collection System Cleaning

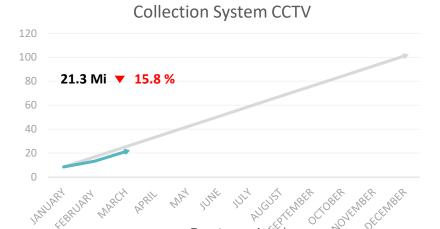


**Variance Description** – Employees moving positions, attending trainings, and training new hires has slowed production.

## Manhole Inspections



134 Variance Description – We had another good month of manhole inspections. Currently remaining right about where we should be, until we pick back up in the fall.



**Variance Description** – Employees learning new roles has slowed our CCTV inspections.

## Collection System Hot Spot Cleaning



Variance Description – Hotspots won't begin until April.



## WWPS Preventative Maintenance WO Totals



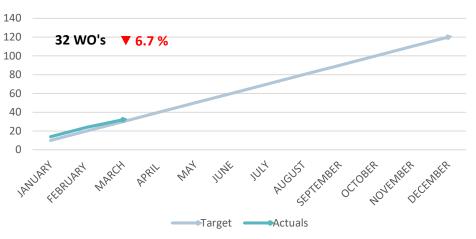
**Variance Description** – The WWPS crews finished 37 work orders short on the preventative maintenance target, this is an ongoing process finding the happy medium for targets, by doing a lot more inspections, and catching problems before they result in reactive maintenance.

# WWPS Inspections 1400 1200 1000 296 Insp ▼ 5 % 800 600 400 200 0 Instituted a series of the seri

Variance Description – Our WWPS did a great job keeping up on monthly inspec**1**i**35**s, falling just 16 inspections short of accomplishing all scheduled inspections for the year.

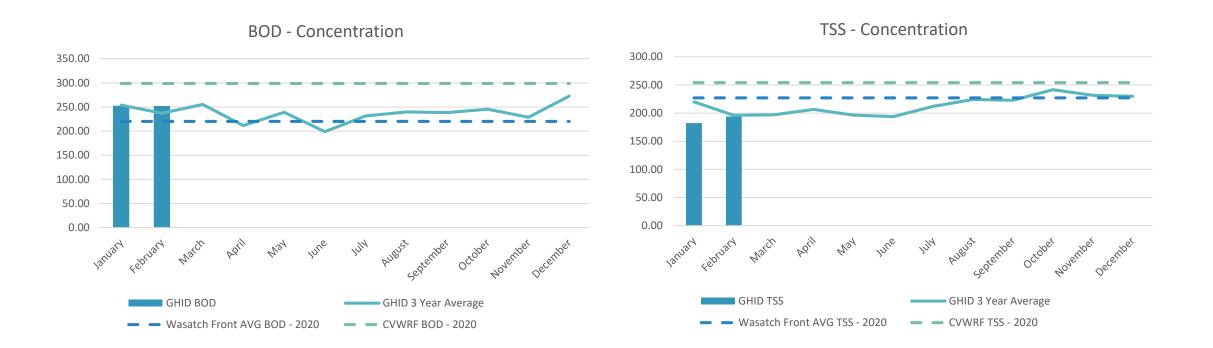
Target Actuals

## **WWPS Reactive Maintenance WO Totals**



**Variance Description** – The WWPS crews had a total of 8 reactive maintenance WO's for the month of March, 2 less than February. We are striving to keep the reactive maintenance WO's down.






The surrounding area average BOD/TSS numbers come from 2020 data collected from the following entities: South Valley Sewer District, South Davis Sewer District, Snyderville Basin Water Reclamation Facility, Timpanogos Special Service District, and Springville City. More Data is being collected to better understand where our sewer strength levels stand.



# WATER SUPPLY REVIEW



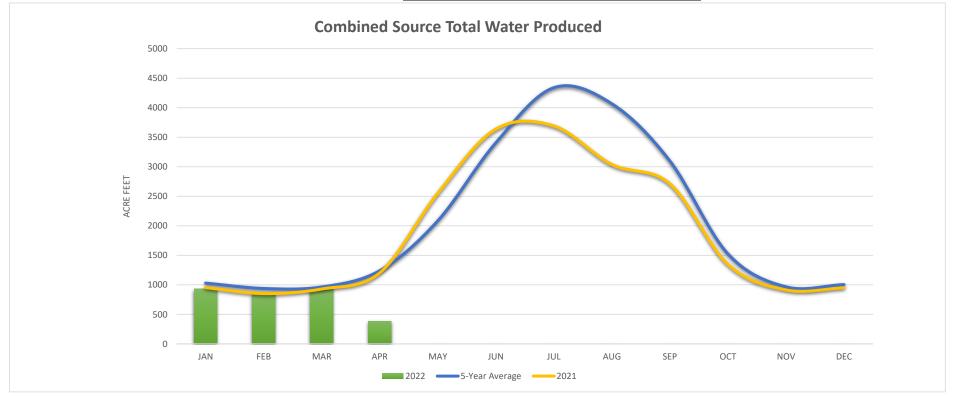


# WATER/WASTEWATER PRODUCTION REPORT - APRIL 2022

Production by Source (acre-feet)							
	Mar-22	2022 YTD	Mar-21	2021 YTD	5-year Avg.		
GHID Wells	0.0	0.0	490.96	992.0	188.8		
% of Total	0%	0%	53%	36%	7%		
JVWCD	943.1	2,724.1	439.0	1,743.0	2,332.4		
TOTAL	943.1	2,724.1	929.9	2,735.0	23,808.9		
% of 5-year		11.44%		11.49%			
% JVWCD Contract		14.72%		9.42%	12.61%		

Production by Well (acre-feet)							
	Mar-22	2022	Mar-21	2021	5-year Avg.		
Well No. 1	0	0	0	258	700		
Well No. 8	0	0	0	784	363		
Well No. 12	0	0	103.8	1,743	1,000		
Well No. 14	0	0	237.9	0	5		
Well No. 15	0	0	0	740	653		
Well No. 16	0	0	149.1	1,023	1,574		
Well No. 17	0	0	0	535	1,088		
TOTAL	0	0	491	5,083	5,382		

Wastewater Flow (MGD daily flow avg.)						
	2022	2021	5-year			
CVWRF	13.62	13.05	13.63			





## **INFRASTRUCTURE FUNDING OPPORTUNITIES UPDATE**

Funding Opportunity	Funding Agency	Cost Match	Timeline	Projects	Status
American Rescue Plan Act (ARPA) -	Drinking Water SRF	Up to 49% Grant Opportunity	Allocated by	Redwood Road Waterline Replacement,	Applied for
\$1.4B to Utah		if MAGI less than 80% of State			
		MAGI (GHID at 78%).	2026	West Pipeline, Distribution Pipeline	Ridgeland
				Replacements	
Infrastructure and Investment Jobs	Drinking Water SRF	Up to 49% Grant Opportunity	Next 5 Years	Redwood Road Waterline Replacement,	Applied for
Act (IIJA) - \$360M over 5 years		if MAGI less than 80% of State		Ridgeland Pump Station Replacement, 4800	
		MAGI (GHID at 78%).		West Pipeline, Distribution Pipeline	Ridgeland
				Replacements	
Infrastructure and Investment Jobs	TBD	TBD	Next 5 Years	Redwood Road Waterline Replacement,	TBD
Act (IIJA) - Upcoming				Ridgeland Pump Station Replacement, 4800	
				West Pipeline, Distribution Pipeline	
				Replacements	
Clean Water State Revolving Fund	Utah Water Quality	Low-interest loans	TBD	Pleasant Valley Lift Station Replacement	TBD
(CWSRF) - \$14M per year	Board				
Bureau of Reclamation	U.S. Bureau of	Up to \$2 M in grants per	Due in July	Future Water Treatment, Zone 1 Reservoir,	Working on Drought
WaterSMART Drought Response	Reclamation	project, require 50% match	2022, yearly	Future Well No. 18, Well No. 1	Resiliency Plan
Program	The ciamation	project, require 30% materi	after.	Replacement	resiliency Fluir
DNR Division of Water Resources	Board of Water	Used to cover match for	Apply by	Future Water Treatment, Zone 1 Reservoir,	Working on Drought
	Resources	WaterSMART	September 30.	Future Well No. 18, Well No. 1 Replacement	Resiliency Plan
Bipartisan Infrastructure Law (BIL)	Utah Division of	TBD	Now	Lead Service Line Inventory (Contractor)	Applied
for Lead Service Line Inventory -	Drinking Water				
\$28M per Year for 5 Years					





#### 21H: Well No. 15 and 16 Chlorinators

Capital Project: Chlorine Generation Equip – Well No. 15, Chlorine Generation Equip – Well No. 16 2022 Budget: \$410,000.00

		Current	% Contract		
	Original Contract	Contract	Change	Amount Paid	% Complete
Consultant: Sunrise Engine	\$39,500.00	\$55,000.00	39%	\$32,986.50	60%
Supplier: Waterford System	\$375,000.00	\$375,000.00	0%	\$0.00	0%

Project Description: The On-Site Sodium Hypochlorite Generator Equipment at Wells No. 15 and 16 have reached their useful life and need to be replaced. The new equipment will help the District avoid future maintenance and parts supply issues.

Project Update: The District posted an Invitation to Bid on the State of Utah's U3P website. A public bid opening was held on April 6, 2022 and two (2) bids were received as follows:

Bidder	Bid Amount		
Corrio Construction, Inc.	\$664,086.88		
Vancon Inc.	\$683,291.88		
Engineers Estimate	\$575,000.00		

It is recommended that the low bidder, Corrio Construction, Inc., be awarded the construction contract in the amount of \$664,086.88. This amount includes the \$375,000.00 that was previously approved for the PSI Chlorinators. The additional amount that is being requested for approval is \$289,086.88. Corrior Construction, Inc., has completed several projects similar in size and scope. In addition to this they have worked with the District on several occasions.

Approval Requested: Consider approval of a Construction Contract to Corrio Construction, Inc. for the 21H: Well No. 15 & 16 Chlorinators Project in the amount of \$664,086.88.



Fig 1.: Example Chlorinator at Well No. 8



#### Salt Lake City Office

6875 South 900 East, Midvale, Utah 84047 | TEL 801.523.0100 | FAX 801.523.0990

April 7, 2022

Jeremy Gregory, PE Staff Engineer Granger-Hunter Improvement District i.gregory@ghid.org 385.315.4640

Subject: Recommendation of Award for Project 21H: Well No. 15 & 16 Chlorinators

Mr Gregory

The bid opening for Project 21H: Well No. 15 & 16 Chlorinators was conducted on Wednesday April 6, 2022. The low bidder was Corrio Construction, Inc. Their total bid including bid alternate no. 1 is

Their bid submittal has been reviewed and meets all the requirements of the Contract Documents. We have received and reviewed the following required forms

- 1- Bid Bond
- 2- E-Verify Certification (00 43 40)
- 3- Bidder Status Report (00 43 38)
- 4- Subcontractor and Supplier Report (00 43 36)
- 5- Certificate of Bidders Experience and Qualifications (00 43 02)
- 6- Bid Form (00 41 00)

Sunrise Engineering has worked with Corrio Construction on previous projects which have been successful. Based on our review and previous project experience with Corrio Construction, we recommend Award of the project to Corrio Construction Inc., the low bidder on the project.

The Notice of Award will need to be executed upon approval from Granger-Hunter Improvement District.

Sincerely,

SUNRISE ENGINEERING, INC.

Steve Hansen, PE Principal Engineer

Creating solutions that work and relationships that last.

sunrise-eng.com

Capital Project Approvals - April 2022 Page 2 of 17



### 21J: GHID Headquarters Landscaping Phase 2

Capital Project: Headquarters Landscaping Phase 2 (South End)

2022 Budget: \$440.000.00

	•	Current	% Contract		
	Original Contract	Contract	Change	Amount Paid	% Complete
Consultant: JUB Engineers	\$56,000.00	\$56,000.00	0%	\$15,674.54	28%
Contractor: TBD	\$0.00	\$0.00	0%	\$0.00	0%

Project Description: Phase 2 landscaping will include landscape improvements along the south side of the GHID Headquarter property. Priority locations are the pond, southwest side along the wall and south entrance.

Project Update: The District posted an Invitation to Bid on the State of Utah's U3P website. A public bid opening was held on April 7, 2022 and two (2) bids were received as follows:

Bid Schedule	Engineers Estimate	J. Lyne Roberts and Sons Inc.	Stratton and Bratt Landscapes
Base Bid Subtotal	\$171,347.00	\$438,700.00	\$223,195.00
Bid Alternate No. 1 Subtotal	\$98,927.00	\$142,800.00	\$96,442.90
Bid Alternate No. 2 Subtotal	\$119,013.00	\$174,900.00	\$134,439.00
Bid Alternate No. 3 Subtotal	\$438,347.00	\$419,750.00	\$233,154.34
Project Total	\$827,634.00	\$1,176,150.00	\$687,231.24

It is recommended that the low bidder, Stratton and Bratt Landscapes, be awarded the construction contractor all bid schedules in the amount of \$687,232.14. Stratton and Bratt Landscapes has completed several projects similar in size and scope. In addition to this they meet the qualification requirements.

Approval Requested: Consider approval of a Construction Contract to Stratton and Bratt Landscapes, LLC for the 21J: GHID Headquarters Landscaping Phase 2 project in the amount of \$687,232.14.



J-U-B COMPANIES







4/12/2022

Jeremy Gregory, P.E. Staff Engineer Granger Hunter Improvement District 2888 S 3600 W West Valley City, Utah 84117

Recommendation for Award of Contract GHID Headquarters Landscaping Phase II

J-U-B Project No. 83-21-025

Dear Jeremy,

Enclosed is the bid tabulation for the bids opened April 7, 2022 for the above referenced project. There were two bids received. The Low Bidder and Bid Amount are as follows:

Stratton and Bratt Landscapes, LLC

Base Bid: \$223,195,90

Additive Alternate 1: \$96,442.90 Additive Alternate 2: \$134,439.00 Additive Alternate 3: \$233 154 34 Total Bid Amount: \$687,232.14

Based upon the criteria established in the Instructions to Bidders and the information received, Stratton and Bratt Landscapes, LLC is the low bidder and meets the qualification requirements. Therefore, we recommend that the project be awarded to Stratton and Bratt Landscapes, LLC.

Copies of the following documents must be signed by the Contractor and then given to the District for their execution:

- Notice of Award
- Contract Agreement

The contractor must submit to the District the following documents prior to obtaining a Notice to Proceed from the District: contractor project references, subcontractor and supplier report, bidder status report, E-verify certification, Performance Bond, and Payment Bond. We have received from the Contractor: Bid Form, acknowledgment of Addenda 1, Unit Price Schedule, Bid Bond, and Proof of Insurance.

Sincerely.

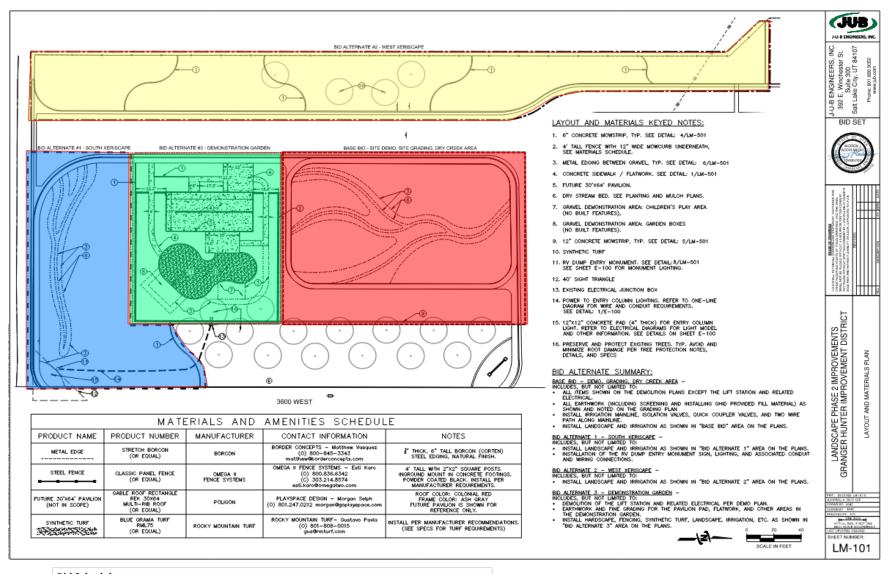
J-U-B Engineers, Inc.

Antre Harlander Andrew Noorlander, PLA

Project Manager

a 466 N. 900 W., Kaysville, UT 84037 p 801 547 0393 w www.jub.com





**Bid Schedules** 

Red: Base Bid Schedule Blue: Bid Alternate No. 1



20A&I: 3100 South to 4100 South Redwood Road Water and Sewer Project

Capital Project: Redwood Road Pipeline Replacement (4100 South to 3100 South) & Valley Fair Mall 2022 Budget: \$3,180,000.00

		Current	% Contract		
	Original Contract	Contract	Change	Amount Paid	% Complete
Consultant: Bowen, Collins	\$390,000.00	\$416,483.00	7%	\$273,569.37	66%
Contractor: TBD	\$0.00	\$0.00	0%	\$0.00	0%

Project Description: Replace aging distribution piping in Redwood Road and construct a new sewer line running north to provide additional capacity for new growth. The pipelines will be funded by the Utah SRF and sewer lines will be funded by District impact fees.

Project Update: In an effort to ensure the project can be constructed at a reasonable cost, the District and consultant evaluated alternate sewer alignment options that still met the objective of the project but with reduced footprint on UDOT right-of-way. Preliminary opinion of probable costs indicate that this new alignment will result in significant cost savings.

It is recommended that the additional cost of \$69,800.00 to design the sewer along this new alignment be approved for Bowen Collins & Associates.

Approval Requested: Consider approval of a Contract Amendment to Bowen Collins & Associates for the 20A: 3100 South to 4100 South Redwood Road Sewer Project in the amount of \$69,800.00.

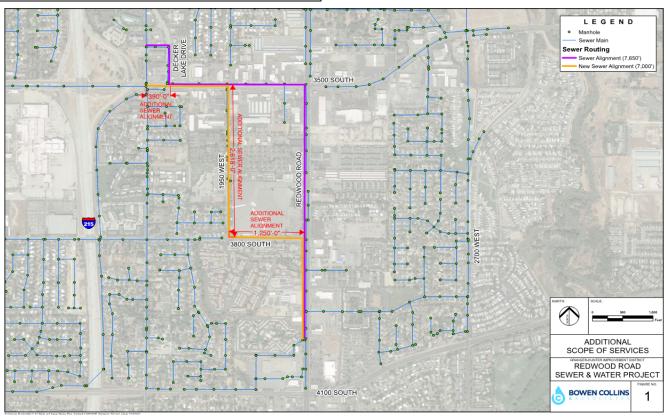


Fig. 1: Location Map

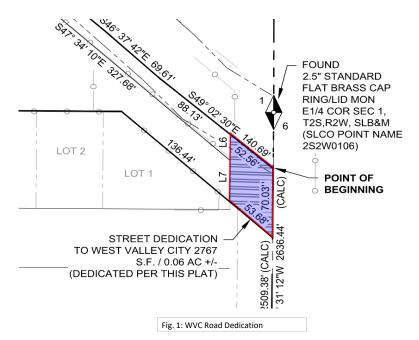


20D: Kent Booster Pump Station Replacement Project Capital Project: Tank Farm Booster Replacement/Tank Purchase/Energy Improvements Project

2022 Budget: 5	\$8,575,000.00				
			% Contract		
	Original Contract	Current Contract	Change	Amount Paid	% Complete
Consultant: Hansen, Allen & Luc	\$334,146.23	\$407,132.21	22%	\$392,532.49	96%
Contractor: TBD	\$0.00	\$0.00	0%	\$0.00	0%

Project Description: Replacement of the existing Kent Booster Pump Station at Tank Farm (4400 South 4800 West), site Project Update: To complete the purchase of the reservoir and land for the 5 MG East reservoir from Jordan Valley Water Conservancy District, West Valley City is requiring a new subdivision plat. As part of this plat, it is required to deed West Valley City the portion of the 4800 West city road that currently falls in GHID and JVWCD property. It is also required to provide a surface easement across GHID and JVWCD property for the Utah and Salt Lake Canal Trail where it already exists to the north of the existing fence.

Approval Requested: Consider Approval of a Street Dedication to West Valley City and an Easement to Salt Lake County at 4404 South 4800 West (Tank Farm) for the 20D: Kent Pump Station Replacement Project.



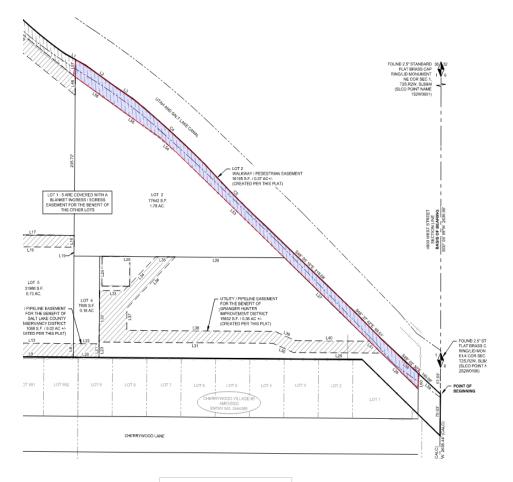


Fig. 2: U&SL Canal Trail Easement

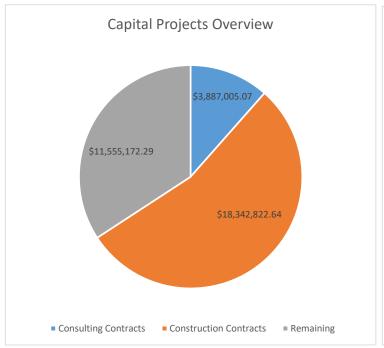


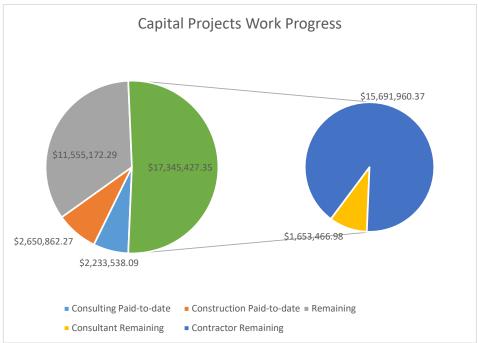


Fig. 3: Overview Map



# **CAPITAL PROJECTS SUMMARY - APRIL 2022**





PROJECT STATUS	
Projects Planned:	2
Projects In Design (Consultant):	8
Projects in Design (GHID):	2
Projects in Construction:	7
Projects in Warranty:	6
TOTAL:	25



### 20A&I: 3100 South to 4100 South Redwood Road Water and Sewer Project

Capital Project: Redwood Road Pipeline Replacement (4100 South to 3100 South) & Valley Fair Mall Feedlines

2022 Budget: \$3,180,000.00

	2022 Budget.	\$3,180,000.00				
ı		Original Contract	Current Contract	% Contract Change	Amount Paid	% Complete
ı	Consultant: Bowen, Collins & Assoc.	\$390,000.00	\$416,483.00	7%	\$273,569.37	66%
ı	Contractor: TBD	\$0.00	\$0.00	0%	\$0.00	0%

Project Description: Replace aging distribution piping in Redwood Road and construct a new sewer line running north to provide additional capacity for new growth. The pipelines will be funded by the Utah SRF and sewer lines will be funded by District impact fees.

Project Update: See Capital Project Approvals.

#### 20B: Rushton Groundwater Treatment Plant

Capital Project: Wells 1,12, 17 Treatment Facility

2022 Budent 610 000

2022 But	aget. \$10,060,000.00				
	Original Contract	Current Contract	% Contract Change	Amount Paid	% Complete
Consultant: J-U-B Engineers	\$581,470.00	\$1,544,744.00	166%	\$801,912.81	52%
Supplier: Kurita	\$97,206.00	\$97,206.00	0%	\$97,206.00	100%
Contractor: Nelson Brothers	\$9,707,890.38	\$9,707,890.38	0%	\$1,098,423.67	11%

Project Description: A new water treatment facility to remove iron, manganese and ammonia from Wells No. 1, 12 and 17 at the Well No. 12 site at 1490 West 3100 South.

Project Update: The contractor has finished pouring the walls for the concrete valve vault. The contractor has started prepping for the filter vessel footings. Submittal reviews are still ongoing.



Concrete Valve Vault



Filter Vessel Footing

### 20B-1: RGWTP Waterlines Project

Capital Project:Wells 1,12, 17 Treatment Facility

2022 Budget: Part of 20B

	Original Contract	Current Contract	% Contract Change	Amount Paid	% Complete
Consultant: J-U-B Engineers	Part of 20B	Part of 20B	Part of 20B	Part of 20B	Part of 20B
Contractor: Silver Spur	\$1,172,500.00	\$1,172,500.00	0%	\$0.00	0%

Project Description: As part of the Rushton Groundwater Treatment Plant, piping modifications are necessary in 3300 South and 3100 South.

Project Update: Work is scheduled to begin along 3300 South by the end of April. Submittal reviews are still ongoing.

### 20D: Kent Booster Pump Station Replacement and Tank Purchase

Capital Project:Tank Farm Booster Replacement/Tank Purchase/Energy Improvements Project

2022 Budget: \$8,575,000.00

ZUZZ Duuget.	. 70,373,000.00				
	Original Contract	Current Contract	% Contract Change	Amount Paid	% Complete
Consultant: Hansen, Allen & Luce	\$334,146.23	\$407,132.21	22%	\$392,532.49	96%
Contractor: TBD	\$0.00	\$0.00	0%	\$0.00	0%

Project Description: Replacement of the existing Kent Booster Pump Station at Tank Farm (4404 South 4800 West), site piping replacements, and purchase of one existing 5 MG Jordan Valley Water tank.

Project Update: The project design is complete and will be available for bidding on U3P starting on April 26. Only general contractors previously prequalified to bid on this project shall be allowed to submit bids. A pre-bid conference will be held on May 11 at 10 AM with bid opening on May 31 at 2 PM. The District is finalizing tank purchase agreement with Jordan Valley Water Conservancy District. See Capital Project Approvals for proposed street dedication and grant of easement.



#### 20E: Pioneer WWPS Replacement Capital Project:Pioneer WWPS 2022 Budget: \$4,315,000.00 **Original Contract** Current Contract % Contract Change Amount Paid % Complete Consultant: Bowen, Collins & Assoc. \$165,104.00 \$378,854.00 129% \$272,825.75 72% \$6,000.00 \$6,000.00 11% Consultant: Mulvey Enterprises 0% \$665.00 Consultant: APCO \$39,724.00 \$39.724.00 0% \$0.00 0% Contractor: COP Construction \$4,117,000.00 \$4,117,000.00 0% \$352,687.76 9%

Project Description: Replacement of the existing 500 GPM Pioneer Wastewater Pump Station located at 2250 South Constitution Boulevard with a new pump station to be located at 2184 South Constitution Boulevard.

Project Update: The gravity sewer installation in Constitution Boulevard is 80% complete. The existing pump station was shut off for 6 hours to install a 10-inch sewer bypass line. This was done to prepare for the installation of the two new 8-inch force mains. The new force mains will be installed by horizontal directional drilling. Utility roadway work is anticipated to be completed in July and pump station start up is expected in early October.



North view of compacted sewer trench at 2236 S.



10-inch bypass piping near existing wastewater pump station

### 20G: Building B Addition and Remodel

Capital Project: Building B Remodel/Addition

2022 Budget: \$1.735.000.00

ZOZZ Budge.	ι φτητοσησσσίου				
	Original Contract	Current Contract	% Contract Change	Amount Paid	% Complete
Consultant: EDA, Inc.	\$165,026.00	\$231,071.00	40%	\$196,631.06	85%
Contractor: B&H Construction, L.C.	\$1,410,500.00	\$1,502,967.26	7%	\$905,539.64	60%

Project Description: Upgrades/repair of the Building B, including bathroom and kitchen remodel, and remodel of the mezzanine and/or addition.

Project Update: Crews have finished hanging drywall and started painting in the remodeled section. The roof for the addition has been delayed due to subcontractor scheduling.



Building Addition -Completion of masonry work for the addition



Building Remodel - New Paint in Shop

# 20G-1: Building B Reroof

Capital Project: Building B Remodel/Addition

2022 Budget: Part of 20G

	Original Contract	Current Contract	% Contract Change	Amount Paid	% Complete
Consultant: EDA, Inc.	Part of 20G	Part of 20G	Part of 20G	Part of 20G	Part of 20G
Contractor: North Face Roofing	\$98,600.00	\$101,038.00	2%	\$95,986.10	95%

Project Description: Replacement of the Building B roof. Replacement will include a new PVC roof membrane, walkway pad, roof hatch guardrail system, metal roof deck and insulation infill, mechanical curb, and roof ladder.

Project Update: Crews have finished their work. North Face Roofing has a contract with Broderick and Henderson to do the roof for the addition as well. A final inspection will be done on the remodeled roof once the roof addition is complete.



#### 

Project Description: Kearns Improvement District has requested new emergency water interconnects along 4700 South. GHID and KID have an existing interconnect at 6000 West and 4750 South

Project Update: Working on finalizing a location for the last interconnect with Kearns Improvement District.

#### 21D: Enterprise Resource Planning Software Replacement

Capital Project: Incode v10 Upgrade

2022 Budget: \$35,000.00

Original Contract Current Contract % Contract Change Amount Paid % Complete Consultant: Tyler Technologies \$67,748.00 \$67,748.00 0% \$25,022.00 37%

Project Description: Replacement of the District's Enterprise Resource Planning (Financial) software to Incode v10 as Incode v9 is at the end of its useful life.

Project Update: Financial cutover is scheduled for April 28, 2022.

### 21F: SCADA Modernization Project

Capital Project: SCADA Modifications/Upgrades

2022 Budget: \$225,000.00

| Complete | Consultant: APCO, Inc. | \$180,000.00 | \$194,163.86 | 8% | \$181,561.00 | 94% |

Project Description: Upgrades and modifications to the District's existing Supervisory Control and Data Acquisition (SCADA) system. This project will modernize the AVEVA System by adding object-based tags and creating high-performance graphics, along with upgrading aging and obsolete hardware.

Project Update: The project is move to phase 3.

#### 21G: Manhole Rehabilitation Project

Capital Project: Sewer Lining and Manhole Rehabilitation

2022 Budget: \$80,000.00

Original Contract Current Contract % Contract Change Amount Paid % Complete

Consultant: GHID Staff - - - - - - - - - - 
Contractor: Cody Ekker Construction \$92,000.00 \$92,000.00 0% \$0.00 0%

Project Description: Rehabilitation of thirty (30) sewer manhole collars throughout the West Valley City area by raising manholes to grade and pouring concrete collars.

Project Update: A preconstruction meeting has been scheduled.

#### 21H: Well No. 15 and 16 Chlorinators

Capital Project: Chlorine Generation Equip – Well No. 15, Chlorine Generation Equip – Well No. 16

2022 Budget: \$410,000.00

	Original Contract	Current Contract	% Contract Change	Amount Paid	% Complete
Consultant: Sunrise Engineering	\$39,500.00	\$55,000.00	39%	\$32,986.50	60%
Supplier: Waterford Systems/PSI	\$375,000.00	\$375,000.00	0%	\$0.00	0%

**Project Description:** The On-Site Sodium Hypochlorite Generator Equipment at Wells No. 15 and 16 have reached their useful life and need to be replaced. The new equipment will help the District avoid future maintenance and parts supply issues.

Project Update: See Capital Project Approvals.

#### 211: Interceptor Vault Modifications

Capital Project: Interceptor Improvements

2022 Budget: \$105,000.00

	Original Contract	Current Contract	% Contract Change	Amount Paid	% Complete
Consultant: JUB Engineers	\$26,000.00	\$26,000.00	0%	\$11,023.00	42%
Contractor: Nelson Bros.	\$135,731.00	\$135,731.00	0%	\$0.00	0%

**Project Description:** Replace the lid of the main District interceptor vault at 1488 W. 3100 S. to improve maintenance access and better match new asphalt elevations.

Project Update: See 20B: Rushton Groundwater Treatment Plant project update.

## 21J: GHID Headquarters Landscaping Phase 2

Capital Project: Headquarters Landscaping Phase 2 (South End)

2022 Budget: \$440,000.00

2022 80					
	Original Contract	Current Contract	% Contract Change	Amount Paid	% Complete
Consultant: JUB Engineers	\$56,000.00	\$56,000.00	0%	\$15,674.54	28%
Contractor: TBD	\$0.00	\$0.00	0%	\$0.00	0%

**Project Description:** Phase 2 landscaping will include landscape improvements along the south side of the GHID Headquarter property. Priority locations are the pond, southwest side along the wall and south entrance.

Project Update: See Capital Project Approvals.



22A: 2022 Large Meter Replacements							
Capital Project: 2022 Meter Vault Upgrades							
2022 B	2022 Budget: \$675,000.00						
	Original Contract	Current Contract	% Contract Change	Amount Paid	% Complete		
Consultant: GHID Staff	-	=	-	=	-		
Contractor: TBD \$0.00 \$0.00 0% \$0.00 0%							
Project Description: Next set of retail meter vault upgrades and rehabilitation.							

**Project Description:** Next set of retail meter vault upgrades and rehabilitation. **Project Update:** Working on compiling list of priority vaults.

22B: 2022 Sewer Rehabilitation Project
Capital Project: Sewer Lining and Manhole Rehabilitation Project

 2022 Budget: \$500,000.00

 Original Contract
 Current Contract
 % Contract Change
 Amount Paid
 % Complete

 Consultant: GHID Staff
 -

Project Description: Rehabilitation of various existing sanitary sewer pipelines by installing a continuous Cured-in-Place Thermosetting Resin Sewer Pipe (CIPP). This is one of the districts annual recurring maintenance/ replacement projects.

Project Update: Crews anticipate starting their work during the fall.

#### 22C: Lake Park and Merry Lane Subdivisions Waterline Replacements Capital Project: Neighborhood Pipe Replacement 2022 Budget: \$1,335,000.00 Original Contract Current Contract % Contract Change Amount Paid % Complete Consultant: CRS Engineers \$49,975,00 \$49,975,00 \$16,976,25 34% 0% Contractor: TBD \$0.00 \$0.00 0% \$0.00 0%

Project Description: Replacement of cast iron pipe in residential neighborhoods.

Project Update: Design is complete and the bid documents are now available on U3P. The bid opening is scheduled for 10 AM on May 4.

#### 22D: 4100 South and 4700 South Waterlines Project Capital Project: 4100 S. from 6000 W. to 6400 W., 4700 South Waterline Replacement 2022 Budget: \$1,270,000.00 Current Contract % Contract Change Amount Paid % Complete Original Contract Consultant: Jones & DeMille Eng. \$98.100.00 \$98.100.00 0% \$12.158.32 12% Contractor: TBD \$0.00 \$0.00 0% \$0.00 0% Project Description: Replacement of cast iron pipe on 4100 South from 6000 West to 6400 West.

**Project Update:** Design for the project has started. It is anticipated that design will be completed in April .

22E: Rawhide, Cochise, Hawke	ve & Blackhawk Wate	erline Renlacements	:				
Capital Project: Rawhide Waterline Replacement, Cochise & Hawkeye Waterline Replacement, Blackhawk Waterline Replacement							
	t: \$645,000.00	e waterinie Replacement,	blackhawk waterinie Replaceme				
	Original Contract	Current Contract	% Contract Change	Amount Paid	% Complete		
Consultant: GHID Staff	-	-	-	-	-		
Contractor: GHID Staff	\$645,000,00	\$645,000,00	0%	\$108 225 10	21%		

Project Description: Replacement of cast iron pipelines in Rawhide Drive, Cochise Drive, Hawkeye Street, Hawkeye Circle, and Blackhawk Drive. The design and construction will be done inhouse.

Project Update: The Rawhide Drive waterline replacement design is complete. The District has already stockpiled materials for the project and plans to start construction the beginning of May.

#### 22F: Ridgeland Pump Station Replacement Capital Project: Ridgeland Pump Station Replacement/Site Improvements 2022 Budget: \$200,000.00 **Original Contract** Current Contract % Contract Change Amount Paid % Complete Consultant: J-U-B Engineers, Inc. \$316,010.00 \$316,010.00 0% \$0.00 0% \$0.00 \$0.00 0% \$0.00 0% Contractor: TBD

Project Description: Replacement of the existing 4,000 GPM pumpstation at 2386 South 3600 West, including the building and generator, and upgrades to the site landscaping and fencing.

Project Update: Finalizing the contract.

2022 Budget	Consulting Contracts	Consulting Paid-to-date	Construction Contracts	Construction Paid-to-date	Remaining
\$33,785,000.00	\$3,887,005.07	\$2,233,538.09	\$18,342,822.64	\$2,650,862.27	\$11,555,172.29



2021 Master Plan and Rate S	Study				
Project: Long-term Facility Capital Plan and Rate Study					
2022 Budget: \$60,000.00					
	Original Contract	Current Contract	% Contract Change	Amount Paid	% Complete
Consultant: Bowen Collins & Assoc. (2021)	\$284,388.00	\$284,388.00	0%	\$224,753.50	79%
2022 Contract:	\$60,000.00	\$60,000.00	0%	\$13,702.00	23%

**Project Description:** In order to best determine rates and impact fees, it is necessary to complete an updated Master Plan (for both the Water and Wastewater systems) and a 20-year Capital and Infrastructure Maintenance Plan. Following completion of the plans, the Consultant (or subconsultant) will complete the Rate Study and Impact Fee Analysis.

**Project Update:** Both the wastewater and water models have been completed. Report preparation is underway, and this will include the detailed infrastructure management and replacement plan. Planning on April Board Presentation.

# Zone 1 Reservoir Siting Study

Project: Zone 1 Reservoir Siting Study

2022 Budget: \$15,000.00

Original Contract Current Contract % Contract Change Amount Paid % Complete
Consultant: Horrocks Engineers, Inc. \$14,922.00 \$14,922.00 0% \$0.00 0%

**Project Description:** A new reservoir is needed for Zone 1. This study will determine options for locating the reservoir on the hill somewhere near 4700 South and 6000 West.

**Project Update:** Currently reviewing an appraisal report to assist with property acquisition negotiations with the developer.

# Well No. 18 Siting Study

Project: Well No. 18 Siting Study

2022 Budget: \$20,000.00

ZUZZ Duuget.	720,000.00				
	Original Contract	Current Contract	% Contract Change	Amount Paid	% Complete
Consultant: CRS Engineers	\$19,650.00	\$19,650.00	0%	\$0.00	0%

**Project Description:** An additional well is necessary for the District to continue to develop its water rights and to meet demands during periods of exception drought. This study will assist in determining where to locate a new well.

Project Update: The District has entered into a contract with CRS Engineers to perform the well siting study.

### Market Street Sewer Study

Project: Market St. Sewer Study

2022 Budget: \$15.000.00

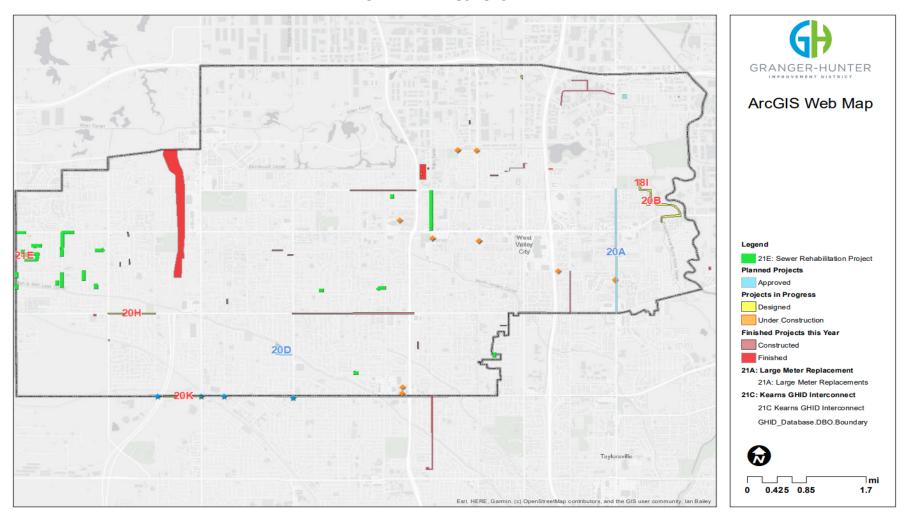
2022 Budget:	\$15,000.00				
	Original Contract	Current Contract	% Contract Change	Amount Paid	% Complete
Consultant: Hansen, Allen & Luce, Inc.	\$9,400.00	\$9,400.00	0%	\$7,220.25	77%
С		Original Contract	Original Contract Current Contract	Original Contract Current Contract % Contract Change	Original Contract Current Contract % Contract Change Amount Paid

**Project Description:** The Market Street sewer pipe behind WVC City Hall has reached capacity. This study will determine the best routing for additional sewer capacity.

**Project Update:** Alternatives have been proposed and are now under review. It is anticipated that the work will be completed by the end of April.

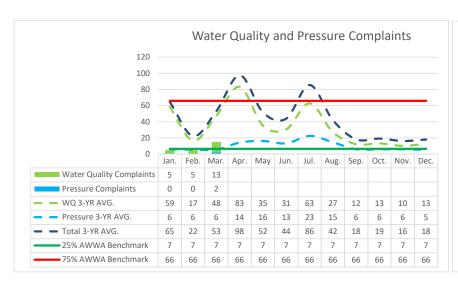
	Consulting	Consulting Paid-to-	
2022 Budget	Contracts	date	Remaining
\$110,000.00	\$103,972.00	\$20,922.25	\$6,028.00

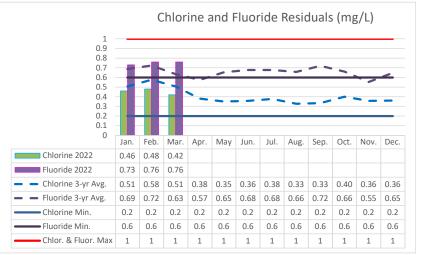
# **CAPITAL PROJECTS MAP**



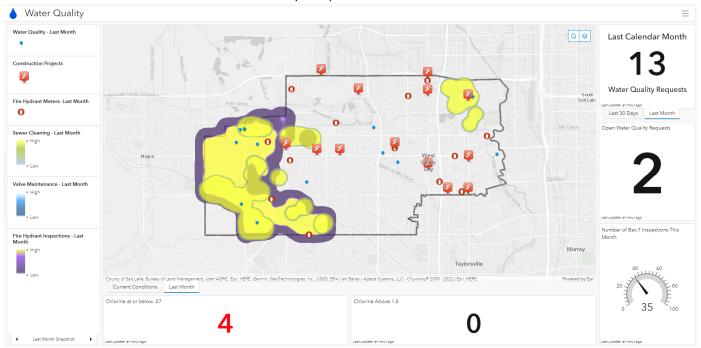




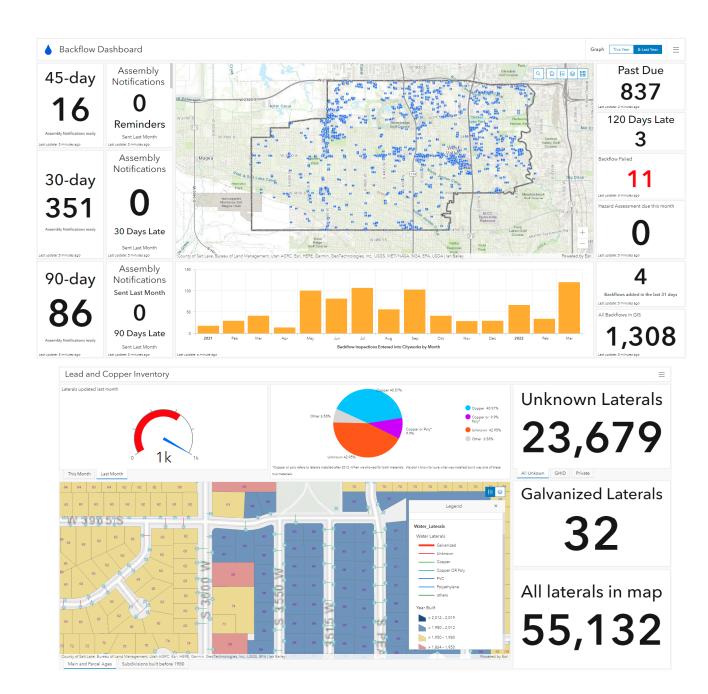




# Water Quality Complaint Locations - March



156 Page 1 of 3



157 Page 2 of 3



# PLAN REVIEW UPDATES

	PROJECT NAME	ADDRESS	TYPE	STATUS
1	SLCO Pioneer Crossing Ph 1	1280 W Cultural Center Dr	Park	Final Approval
2	Cottages at Pearce Farm (65 Lots)	6765 W 3500 S	Residential Subdivision	Resubmittal Required
3	Westways Dental Office	3567 S 5600 W	Commercial	Final Approval
4	Alicia's Bakery; West Valley Retail	4960 W 3500 S	Commercial Stripmall	Final Approval
5	Potters Church	2601 S Constitution Blvd	Tenant Improvement	Resubmittal Required
6	Han Subdivision (15 lots)	3735 South 3200 West	Residential Subdivision	Resubmittal Required
7	Metrodora Institute	3535 S Market St	Tenant Improvement	Resubmittal Required
8	Heather Villas PUD	6087 W Parkway Blvd	Residential Subdivision	Resubmittal Required
9	Truck Pro Office Remodel	5125 W 2100 S	Tenant Improvement	Final Approval
10	Scientia Redwing Building Addition	2460 S 3270 W	Commerical	Final Approval
11	Castlewood Apartment Project (322 Units)	2950 West 3650 South	Residential Multi Unit	Waiting for Submittals
12	West Lake Junior High School	3400 South 3450 West	School	Final Approval
13	Back 9 Apartments (262) Units	2600 West 3800 South	Residential Multi Unit	Resubmittal Required
14	IperionX Limited	1782 West 2300 South	Tenant Improvement	Final Approval
15	Wasatch Soleil Tech 4 Story Office	4601 Parkway Boulevard	Commercial	Resubmittal Required
16	Evans Park Subdivision (12 Lots)	3702 & 3716 S 5450 W	Residential Subdivision	Final Approval
17	Grease Interceptor Relocation for Cobalt Landing	3585 & 3609 S Redwood Road	Commercial	Final Approval
18	Genesis Dental	3725 W 4100 S Ste 211	Tenant Improvement	Final Approval
19	El Pollo Loco	3890 W 4700 S	Commercial	Waiting for Plumbing
20	Vernon Office TI	4139 W SR-201 S Frontage RD Suite 100	Tenant Improvement	Final Approval
21	Shake and Bake Estates (2 Lots)	3897 & 3909 S 4800 W	Residential Subdivision	Final Approval
22	Bout Time	2569 S 5600 W #A150	Tenant Improvement	Final Approval
23	Lora's Ridge Subdvision (2 Lots)	3171 & 3183 South 400 West	Residential Subdivision	Final Approval
24	Loris Ventures Salon	3875 W 3500 South	Tenant Improvement	Final Approval
25	Wasatch - Soleil Tech 3 Story Office amenity TI	4669 W Lake Park Boulevard	Tenant Improvement	Final Approval
26	Starbucks Shell	4065 South 5600 West	Comercial	Resubmittal Required
27	Ensign Learning Center 2022 School TI	2755 South Decker Lake Ln	Tenant Improvement	Final Approval
28	West Valley Familiy Medicine	1778 West 4100 South	Commercial	Final Approval
29	Walmart 5109 Remodel	4570 South 4000 West	Tenant Improvement	Resubmittal Required
30	HH Retail West Valley City	2194 West 3500 South	Tenant Improvement	Resubmittal Required
31	H20 Loft	2864 South Decker Lake Dr	Residential Multi Unit	Resubmittal Required
32	Truck Pro Hydrant Relocation	5103 West 2100 South	Commercial	Resubmittal Required
33	Swire Coca-Cola Blow Molder Project	2269 South 3270 West	Tenant Improvement	Final Approval
34	Kim Heang Catering	1836 West 3600 South	Tenant Improvement	Resubmittal Required
35	Starbucks Coffee Co	2993 South 5600 West	Tenant Improvement	Resubmittal Required

158 Page 3 of 3