THE BOARD OF TRUSTEES OF THE GRANGER-HUNTER IMPROVEMENT DISTRICT

<u>PUBLIC NOTICE</u> is hereby given by the Board of Trustees that Granger-Hunter Improvement District will hold a Board Meeting at 3:00 p.m. on Tuesday, January 19, 2021, at its main office located at 2888 South 3600 West, West Valley City, Utah. Trustees and members of the public are able to attend this meeting in person or electronically.

Agenda

A. GENERAL

- 1. Call to order Welcome Report those present for the record
- 2. Public Comments
- 3. Election of District Officers for 2021
- 4. Consider appointment of representative to CVWRF Board of Trustees
- 5. Consider approval of the December 15, 2020 Board Meeting Minutes
- 6. Discuss potential conflicts of interest

B. OUR COMMUNITY

- 1. Recognition of Gerald Lynn Larson for his years of service to Granger-Hunter Improvement District
- 2. Rate Study presentation
- 3. Jordan Valley Water Conservancy District review
- 4. Central Valley Water Reclamation Facility review
- 5. Legislative update

C. OUR TEAM

- 1. Risk Management/Insurance Claims
 - a. Consider approval of payment to Mr. Daniel and Mrs. Raelynn Beach for water damage caused to their residence resulting from a mainline rupture in the amount of \$42,989.39.
 - b. Review of property damage claim from Mr. Brian Lloyd and Mrs. Trisha Lloyd resulting from a sanitary sewer overflow in the amount of \$15,033.99.
- 2. Strategic Planning update
- 3. COVID and Vaccination update
- 4. Personnel update
- 5. Consider approval of the District's property and liability insurance in the amount of \$288,319.00 to Utah Local Governments Trust
- 6. Conservation Grant report

D. OUR OPERATIONS

- 1. Review & discuss Financial Report for December 2020
- 2. Review & discuss Paid Invoice Report for December 2020
- 3. Water maintenance update
 - a. Consider an award of contract with Wachs Water Services in the amount of \$51,400.00 for water leak detection program.
- 4. Wastewater maintenance update
 - a.Consider approval of purchase for a combination truck in the amount of \$448,304.83. The Vactor components procured from Owen Equipment in the amount of \$335,876.83, the cab and chassis from Premier Truck Group in the amount of \$112,428.00
- 5. Water Supply review
- 6. Capital Projects update
- 7. Engineering Department updates

E. BOARD MEMBERS INPUT, REPORTS, FOLLOW-UP ITEMS OR QUESTIONS

F. CALENDAR

1. The next board meeting will be February 16, 2021

MINUTES OF THE GRANGER-HUNTER IMPROVEMENT DISTRICT BOARD MEETING

The Meeting of the Board of Trustees of the Granger-Hunter Improvement District was held Tuesday, December 15, 2020, at 5:00 P.M. and a Public Hearing at 6:00 P.M. at the District office located at 2888 S. 3600 W., West Valley City, Utah.

This meeting was conducted electronically in accordance with the Utah Open and Public Meetings Act (Utah Code Ann. (1953) §§ 52-4-1 et seq.) and Chapter 7.12 of the Administrative Policy and Procedures Manual ("Electronic Meetings").

Trustees Present (electronically):

Debra Armstrong Chair Corey Rushton Trustee Russell Sanderson Trustee

Staff Members Present (electronically):

Jason Helm General Manager

Todd Marti Assistant General Manager/District Engineer
Troy Stout Assistant General Manager/Chief Operating Officer

Kristy Johnson Executive Assistant

Michelle Ketchum Director of Administration
Dustin Martindale Director of Water Systems
Ricky Necaise Director of Wastewater
Victor Narteh Director of Engineering

Justin Gallegos Director of Information Technology

Austin Ballard Controller

Dakota Cambruzzi Human Resource Manager

Brent Rose Legal Counsel – Clyde Snow & Sessions PC – Excused

Guests (electronically):

Adam Spackman

System Administrator, Granger-Hunter Improvement District

GIS Specialist/IT Specialist, Granger-Hunter Improvement District

Customer Service Representative, Granger-Hunter Improvement District

Idanely Orosco

Customer Service Representative, Granger-Hunter Improvement District

Customer Service Representative, Granger-Hunter Improvement District

Customer Service Representative, Granger-Hunter Improvement District

Roger Nordgren Former GHID Board Member/West Valley City Resident

Darci Stephens Gillmore Bell Public Finance Counsel

Christina Osborn J-U-B Engineers

Mike Charnholm Goble Sampson Associates, Inc.

A copy of the exhibits referred to in these minutes is attached and incorporated by this reference. The exhibits are also included in the official minute books maintained by Granger-Hunter Improvement District.

CALL TO ORDER

At 5:00 P.M. Debra Armstrong called the meeting to order and recognized all those present.

Approval of the November 17, 2020 Board Meeting Minutes

A motion to approve the Board Meeting Minutes from November 17, 2020, was made by Debra Armstrong, followed by a second from Russell Sanderson.

The motion passed as follows;

Armstrong – aye

Rushton – aye

Sanderson – aye

Conflicts of interest

There were none.

MANAGEMENT
TEAM REPORTS
Consider Adoption of
Resolution 12-15-20.2

Darci Stephens with Gillmore Bell Public Finance Counsel, presented Resolution 12-15-20.2 which, she explained, is an amendment to the first supplemental indenture to remove the requirement to fund a debt service fund and related matters. A brief discussion took place regarding the removal of the debt service fund and whether or not it would affect the District's credit for future transactions. Ms. Stephens clarified that removing the debt service fund would not affect the District's ability to borrow funds in the future. Russell Sanderson made a motion to adopt Resolution No. 12-15-20.2, authorizing modification of the first supplemental indenture to remove the requirement to fund a debt service fund and related matters. Following a second from Debra Armstrong, the motion passed as follows;

Armstrong – aye

Rushton - aye

Sanderson – aye

Consider Adoption of Resolution 12-15-20.3

Ms. Stephens presented Resolution 12-15-20.3 which authorizes the issuance and sale of not more than \$4,250,000 aggregate principal amount of water and sewer revenue refunding bonds, series 2021 and related matters. Russell Sanderson made a motion to adopt Resolution No. 12-15-20.3, authorizing the issuance and sale of not more than \$4,250,000 aggregate principal amount of water and sewer revenue refunding bonds, series 2021; fixing the maximum aggregate principal amount of the bonds, the maximum number of years over which the bonds may bear, and the maximum discount from par at which the bonds may be sold; providing for the running of a contest period; authorizing the execution by the issuer of a general indenture and a supplemental indenture, and other documents required in connection therewith; authorizing the taking of all other actions necessary to the consummation of the transactions contemplated by this resolution; and related matters. Following a second from Debra Armstrong, the motion passed as follows;

Armstrong – aye

Rushton - aye

Sanderson – aye

Consider Adoption of the 2024 Strategic Plan

Jason Helm presented the 2024 Strategic Plan. Mr. Helm discussed some of the minor changes that were made and the addition of Appendix A. Mr. Helm asked the Board to consider approval of 2024 Strategic Plan. Debra Armstrong made a motion to approve the adoption of the 2024 Strategic Plan as outlined. Following a second from Corey Rushton, the motion passed as follows:

Armstrong – aye

Rushton – aye

Sanderson – aye

Consider Adoption of the Employee Handbook

Mr. Helm presented the Employee Handbook. Mr. Helm discussed changes and updates made to the Employee Handbook and presented Whistleblower Policy Options for the Board to consider. Corey Rushton made a motion to approve the adoption of the Employee Handbook as outlined. Following a second from Debra Armstrong, the motion passed as follows:

Armstrong – aye

Rushton - aye

Sanderson – aye

Consider Approval of the 2021 Board Meeting Schedule

Mr. Helm asked the Board to consider approval of the 2021 board meeting schedule, noting the addition of a July meeting date if necessary. Corey Rushton made a motion to approve the 2021 board meeting schedule as outlined. Following a second from Russell Sanderson, the motion passed as follows:

Armstrong – aye

Rushton – aye

Sanderson – aye

Administrative Update

Mr. Helm presented the current delinquent account report update. – See Delinquent Account Report attached to these minutes for details.

FINANCIAL REPORT

Consider Adoption of Resolution 12-15-20.1

Austin Ballard asked the Board to consider the adoption Resolution No. 12-15-20.1 replacing the certification of authorized individuals for Zions Bank – Bond Escrow Accounts. This resolution empowers Jason Helm, General Manager and Austin Ballard, Controller to act as Authorized Representatives on behalf of the District for the ongoing administration needs of all outstanding bond issues. Russell Sanderson made a motion to approve Resolution No.12-15-20.1 as specified. Following a second from Corey Rushton, the motion passed as follows:

Armstrong – aye

Rushton – aye

Sanderson – aye

Review & Discuss Financial Report for November 2020 Mr. Ballard summarized the November 2020 Financial Report. Mr. Ballard explained the revenue is close to 90% for the year, leaving the District short about \$500,000 for the year. However, the District has worked hard to mitigate expenses where possible in order to offset the revenue shortage.

Review & Discuss Paid Invoice Report for November 2020 Mr. Ballard discussed the November check report which totaled \$3,198,590.28 coming from five categories; Jordan Valley (24%), Central Valley (27%), taxes, payroll and benefits (9%), infrastructure (30%), and other (10%).

<u>& ENGINEERING</u> <u>REPORTS</u>

Consider Approval of a Contract with Tonka/Water Kurita for Rushton Groundwater Treatment Plant Todd Marti asked the Board to consider approval of a contract with Tonka Water/Kurita for the supply of the Rushton Groundwater Treatment Plant Horizontal Pressure Filter Equipment in the amount of \$1,132,806.00 contingent on final approval of the Granger-Hunter Improvement District tentative 2021 budget. Debra Armstrong made a motion to approve the contract as noted. Following a second from Russell Sanderson, the motion passed as follows:

Armstrong – aye

Rushton – aye

Sanderson – aye

PUBLIC HEARING

At 6:00 P.M., Debra Armstrong opened the Public Hearing on the proposed 2021 budget. Legal notices were put in the newspaper, according to requirement specifications, on December 4, 2021.

Jason Helm welcomed the public and gave a brief overview and history of the District and a timeline of the budget. Mr. Helm discussed some final budget changes that were made since the November 17, 2020 board meeting and gave a summary of the proposed 2021 budget.

At 6:14 P.M., Corey Rushton made a motion to enter into a public comment session, followed by a second from Russell Sanderson.

The motion passed as follows;

Armstrong – aye

Rushton – aye

Sanderson - aye

Public Comments

Mr. Helm explained the process for submitting public comments due to the need to hold an electronic Public Hearing in order to comply with COVID-19 safety guidelines. Mr. Helm read one public comment that was submitted prior to the Public Hearing:

Jerry Hanson at 7015 W Oromia View Dr., West Valley City, representing Bingham Point HOA, a senior development. Mr. Hanson asked if it will cost more in 2021 for the same volume of water that was used in 2020. He stated that most of the residents there, live on fixed incomes and since water is paid by the HOA, an increase in their HOA fees has to be carefully budgeted.

There were no other public comments.

After all public comments were voiced, Russell Sanderson moved to close the public comment section of the public hearing at 6:18 P.M. Following a second from Debra Armstrong, the motion passed as follows;

Armstrong – aye

Rushton - aye

Sanderson – aye

Consider approval of Resolution 12-15-20.4

Corey Rushton made a motion to approve Resolution No. 12-15-20.4, adopting the Granger-Hunter Improvement District's financial plan, budget and other fees for the calendar year ending December 31, 2021, as it stands at the present time. Following a second from Russell Sanderson, the motion passed as follows;

Armstrong – aye

Rushton – aye

Sanderson – aye

At 6:22 P.M., Russell Sanderson made a motion to close the Public Hearing, followed by a second from Debra Armstrong.

The motion passed as follows;

Armstrong – aye

Rushton – aye

Sanderson – aye

Consider Approval of a Contract with Bowen, Collins & Associates for the 2021 Master Plan, Capital Improvement and Infrastructure Management Plan, Rate Study and Impact Fee Analysis Todd Marti asked the Board to consider approval of a contract to begin January 1, 2021 with Bowen, Collins & Associates for the 2021 Master Plan, Capital Improvement and Infrastructure Management Plan, Rate Study and Impact Fee Analysis in the amount of \$284,388.00 contingent on final approval of the Granger-Hunter Improvement District tentative 2021 budget. Russell Sanderson asked that the Board get monthly updates as the study progresses. Corey Rushton made a motion to approve the contract as noted. Following a second from Russell Sanderson, the motion passed as follows:

Armstrong – aye

Rushton – aye

Sanderson – aye

Capital Projects Update Engineering Department Updates Mr. Marti presented and discussed the Capital Projects and Engineering Department reports. – See Engineering Summary attached to these minutes for details.

MAINTENANCE
REPORT
Water Maintenance
Update

Troy Stout presented the water maintenance report. Mr. Stout discussed the water maintenance update report and noted the spike in breaks and leaks during December 2020 with some discussion regarding possible earthquake related leaks. – See Water Maintenance Board Report attached to these minutes for details.

Wastewater Maintenance Update Mr. Stout presented the wastewater maintenance report. – See Wastewater Maintenance Report attached to these minutes for details.

ADJOURNED

Inasmuch as all agenda items have been satisfied, Debra Armstrong made a motion to adjourn the meeting. Following a second from Russell Sanderson, the motion passed as follows and the meeting adjourned at 7:00 P.M.

Armstrong – aye

Rushton - aye

Sanderson – aye

Debra K. Armstrong, Chair

Austin Ballard, Clerk

Master Plan Update, Rate Study & Impact Fee Analysis Update

Master Plan, Rate & Impact Fee Study & Long-Project:

Term Capital Facility Plan – Operations &

Maintenance (Eng. Consulting)

Bowen, Collins & Associates Consultant:

Progress: 1%

\$290,000 Budget: \$284,388 Contract:

Project Description: In order to best determine rates and impact fees, it is necessary to complete an updated Master Plan (for both the Water and Wastewater systems) and a 20-year Capital and Infrastructure Maintenance Plan. Following completion of the plans, the Consultant (or sub-consultant) will complete the Rate Study and Impact Fee Analysis. This project will be complete in time to set rates for 2021.

Project Update: The contract has been signed and the Consultant is beginning work. The project kick-off meeting was held January 14, 2021 and District staff are beginning to compile documents relating to assets and past studies.



(Zions Public Finance) Susie Becker Marcus Keller



Project Manager Keith Larson, P.E.

KEITH'S **FINANCIAL** STUDIES EXP.

- American Fork City
- Ash Creek SSD
- Cedar Hills
- Cody, Wyoming
- Herriman City
- Jordanelle SSD
- Kearns ID
- Layton City
- Lehi City
- Logan City
- Magna Water District
- McCall City, Idaho
- Murray City
- North Davis SD North Village SSD
- Park City
- Payson City
- Pleasant Grove City
- Provo City
- Sandy City
- Sandy Suburban SD
- Saratoga Springs City
- Salt Lake County MSD
- South Valley SD
- Spanish Fork City
- Springville City
- Strawberry Lake View
- St. George City
- Summit Water
- Taylorsville-Bennion ID
- Timpanogos SSD
- Twin Creek SSD
- Virgin Valley WD WaterPro

KEITH'S MASTER PLANNING EXP.



Capital Improvement and Infrastructure Management Plans

GRANGER-HUNTER IMPROVEMENT DISTRICT JANUARY 19, 2021

Challenges Facing the District



FUTURE GROWTH



AGING INFRASTRUCTURE



INCREASED O&M COSTS

The Solution – Capital Improvement and Infrastructure Management Plans

Identify Required Improvements

- Project growth and evaluate system capacity
- Assess rehabilitation and replacement needs
- Estimate future operation and maintenance costs

Explore Funding Alternatives

- Impact fee contributions
- Comparison of needs verses revenue
- Explore options to increase revenue if needed: User rates, property taxes increases, etc.

Execute the Plan

- Adopt multiple year improvement and financial plan
- Periodic review and revision

Identify Required Improvements

CAPACITY EVALUATION

INFRASTRUCTURE MANAGEMENT



Project Future Growth



Review Existing GIS and Inspection Data



Model System Performance



Field Assess Condition of Larger Facilities



Identify Projects to Resolve System Deficiencies



Develop Plan for the Rehabilitation and/or Replacement of System Infrastructure

Explore Funding Alternatives

Impact Fees

- Impact fees strictly dictated by state law
- Will calculate impact fees based on updated facility plan

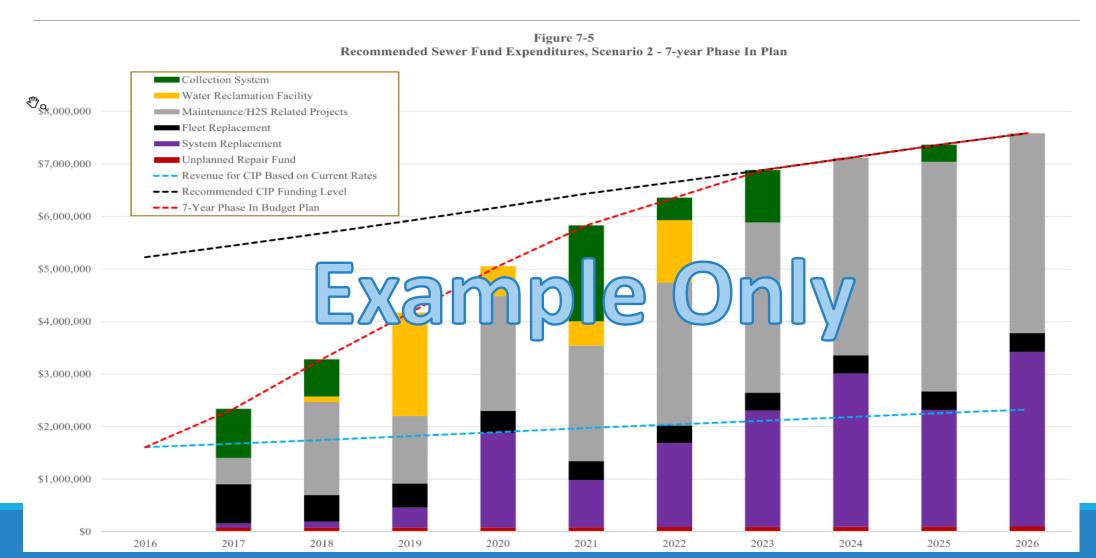
Taxes

Will explore
 revenue associated
 with current
 assessment and
 potential impacts of
 changing tax

Rates

- Will evaluate up to 3 different rate structure alternatives
- Develop phase-in plan
- Comparison with other entities

Execute the Plan



What to expect

Master P	Master Plan Updates:									
Collect and Review Date		System Modelir	Modeling Identify Capital Improvements							
Infrastru	cture Manage	ment Plan:		R	eview Ca	apital and R&F	R Improvemer	nts Results		
	Infrastructure GIS Inventory	Evaluation of Inspection Data	Condition Assessment Inspections	Identify R&R Improvements						
Impact Fees:										
						ft Coord	Review and nation with ceholders	Final		
Rates:		Review Revenu	ue Needs and D	Praft Impact Fee R	esults <					
					-		on of Rate Alternatives	Final Rate Development		
				Discuss Rate	Structu	re Alternative	s			
Januai	ry February	March	April	May		une	July	August		
<u> </u>	Presentation of Final Results									



Jordan Valley Water Conservancy District review



JORDAN VALLEY WATER CONSERVANCY DISTRICT

Monthly Summary of Water Deliveries in Acre Feet November 2020

Municipal and Industrial (M&I) Water Deliveries

Wholesale System	This Month	Previous Year	% Change	YTD	YTD Prev Year	YTD % Change	Fiscal YTD	Fiscal YTD Prev Year	Fiscal YTD % Change	Contract Amount	% of Contrac Used
Bluffdale City	127.85	117.46	9%	3,613.77	2,796.50	29%	2,078.23	1,756.06	18%	2,500	145%
Copperton Improvement District	0.00	0.00		0.96	20.64	-95%	0.96	0.00		0	
Draper City	147.22	121.63	21%	4,921.43	3,887.13	27%	3,012.13	2,554.29	18%	3,800	130%
Granger-Hunter Improvement District	761.84	667.79	14%	19,478.62	18,208.04	7%	10,944.53	11,478.15	-5%	18,500	105%
Herriman City	171.89	222.87	-23%	5,999.22	4,314.40	39%	3,577.14	3,010.74	19%	2,667	225%
Hexcel Corporation	58.56	55.88	5%	656.38	823.82	-20%	281.72	336.76	-16%	720	91%
Kearns Improvement District	338.53	367.12	-8%	8,632.80	7,105.00	22%	5,011.06	4,319.47	16%	7,000	123%
Magna Water District	65.57	62.29	5%	736.18	764.48	-4%	333.18	342.45	-3%	800	92%
Midvale City	110.67	155.76	-29%	3,425.14	2,461.95	39%	1,814.22	1,736.92	4%	3,085	111%
Riverton City	252.26	264.47	-5%	4,514.66	4,075.38	11%	2,355.11	2,221.16	6%	4,000	113%
South Jordan City	629.77	524.82	20%	18,528.42	14,649.23	26%	11,064.63	9,535.62	16%	14,200	130%
City of South Salt Lake	90.25	99.38	-9%	923.02	905.38	2%	532.15	476.93	12%	1,020	52%
Taylorsville-Bennion Improvement District	254.86	187.14	36%	4,397.42	4,044.12	9%	1,994.94	1,830.16	9%	4,700	94%
Utah Department of Corrections	38.44	45.96	-16%	463.96	486.96	-5%	195.83	218.84	-11%	548	85%
WaterPro, Inc.	11.68	80.37	-85%	1,350.90	911.77	48%	1,111.72	864.89	29%	950	142%
City of West Jordan	903.44	715.90	26%	21,922.59	17,671.13	24%	12,321.66	10,821.06	14%	16,500	133%
White City Water Improvement District	0.00	0.00		0.00	0.00		0.00	0.00		0	
Willow Creek Country Club	3.68	0.19	1831%	385.48	284.82	35%	241.57	204.81	18%	350	110%
Wholesale System Subtotal	3,966.51	3,689.04	8%	99,950.97	83,410.77	20%	56,870.78	51,708.32	10%	81,340	122%
Retail System	324.65	327.20	-1%	8,465.88	7,567.06	12%	4,898.52	4,605.29	6%		
Total Wholesale & Retail	4,291.17	4,016.24	7%	108,416.85	90,977.83	19%	61,769.31	56,313.61	10%		
Other M&I											
MWDSLS (Transported)	290.84	57.00	410%	12,612.88	10,608.00	19%	8,467.88	7,321.00	410%		
MWDSLS (Treated)	0.00	0.00		0.00	0.00		0.00	0.00			
District Use (Non-revenue)	25.75	24.10	7%	650.50	545.87	19%	370.62	337.88	7%		
Other Deliveries Subtotal	316.59	81.10	290%	13,263.38	11,153.87	19%	8,838.49	7,658.88	290%		
Total M&I Deliveries	4,607.75	4,097.34	12%	121,680.23	102,131.70	19%	70,607.80	63,972.49	10%		

Irrigation and Raw Water Deliveries

Welby Jacob Water Users	0.00	0.00		32,327.74	26,195.16	23%	19,762.45	18,733.02	5%	
Total Irrigation and Raw Water	0.00	0.00		32,327.74	26,195.16	23%	19,762.45	18,733.02	5%	
Total Deliveries	4,607.75	4,097.34	12%	154,007.96	128,326.86	20%	90,370.25	82,705.51	9%	

Most contracts are based on a calendar year except for the City of South Salt Lake which is based on a fiscal year beginning on July 1st. Water transported for MWDSLS is 0,10WCD. Is delivered to Salt Lake City at 2100 South. Water treated by JVWCD for MWDSLS is delivered to Sandy City along 11400 South. District use includes water consumed in breaks, reservoir waehing, fires, and irrigation.



Jordan Valley Water Conservancy District Wholesale Contract Progress by % Actual % of Contract November 2020 Projected % of Contract² Agency Name Contract Type Actual: 3,614 (af) (145%) Conventional Projected: 3,716 (af) (149%) Bluffdale City contract: 2,500 (af) Actual: 4,921 (af) (130%) Draper City Conventional Projected: 5,047 (af) (133%) Contract: 3,800 (af) Actual: 19,479 (af) (105%) Granger-Hunter Conventional rejected: 20,358 (af) (110%) Improvement District Contract: 18,500 (af) Actual: 5,372 (af) (269%) Projected: 5,451 (af) (273%) Herriman City Conventional Contract: 2,000 (af) Actual:627 (af) (94%) Remediated³ Projected: 678 (af) (102%) Contract: 667 (af) Actual: 656 (af) (91%) Projected: 724 (af) (101%) Hexcel Corporation Conventional ontract: 720 (af) Actual: 8,633 (af) (123%) Kearns Improvement Conventional Projected: 8,986 (af) (128%) District Contract: 7,000 (af) Actual: 736 (af) (92%) Magna Water District Conventional Projected: 794 (af) (99%) ontract:800 (af) Actual: 3,425 (af) (111%) Midvale City¹ Conventional Projected: 3,483 (af) (113%) Contract: 3,085 (af) Actual: 4,515 (af) (113%) Riverton City Projected: 4,770 (af) (119%) Conventional Contract: 4,000 (af) Actual: 17,276 (af) (134%) South Jordan City Conventional Projected: 17,700 (af) (138%) Actual: 1,253 (af) (94%) Remediated⁸ Projected: 1,354 (af) (102%) ntract: 1,333 (af) Actual: 532 (af) (52%) City of South Salt Projected: 1,248 (af) (122%) Lake Contract: 1,020 (af) Actual: 4,397 (af) (94%) Taylorsville-Bennion Projected: 4,629 (af) (98%) Improvement District ontract: 4,700 (af) tual: 464 (af) (85%) Utah Department of Conventional Plojected: 509 (af) (93%) Corrections tract: 548 (af) Actual: 1,351 (af) (142%) Projected: 1,374 (af) (145%) WaterPro, Inc. Conventional Contract: 950 (af) Actual: 20,513 (af) (137%) City of West Jordan Conventional Projected: 21,205 (af) (141%) Contract: 15,000 (af) Actual: 1,409 (af) (94%) rojected: 1,524 (af) (102%) Remediated⁸ ontract: 1.500 (af) Willow Creek Country Conventional Actual: 385 (af) (110%) Projected: 386 (af) (110%) ontract: 350 (af)

¹Due to an increase in contract Midvale projections fall short of their contract total.

²Projected deliveries are calculated as an average monthly delivery over the previous three years for months left in the contract year.

*Remediated water is credited first as it becomes available.

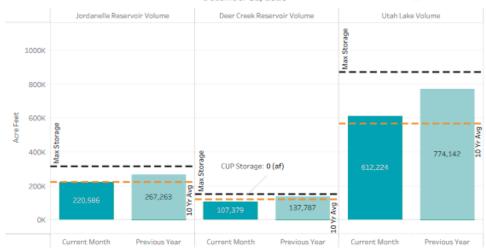


Jordan Valley Water Conservancy District

Provo River Reservoirs Update

December 31, 2020





The available data for Jordanelle Reservoir 10 Yr Avg begins with April, 2014.

Wholesale + Retail Actual & Projected Deliveries FY 2021 Actual

Water Outlook Update

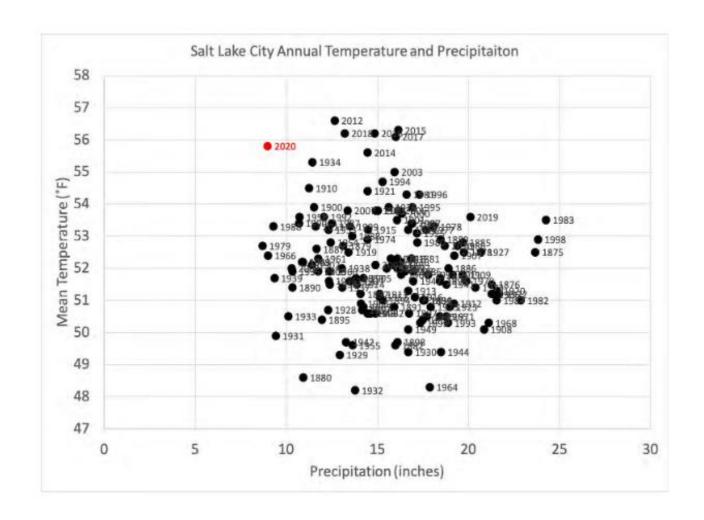
(Provo River - Utah Lake - Jordan River) January 5, 2021

			Th	rougl	n Nov	/emb	er 20	20			Proje	cted	
15K	17,133	16,300										13,727	Site Na Beaver
₩ 10K-			11,872								9,112	1	Cascad Clear C Clear C Daniels Dry For
Q 5K−				5,728	3,961	4,140	4,382	3,997	4,288	4,860			Lookou Louis M Mill-D r Parleys Payson Snowbi
0K	17,273	18,089	14,051	8,065	4,291								Timpar Trial La Basin II
	3	9	9	ğ	8	90	E	æ	è	9	6	5	+ = Anab

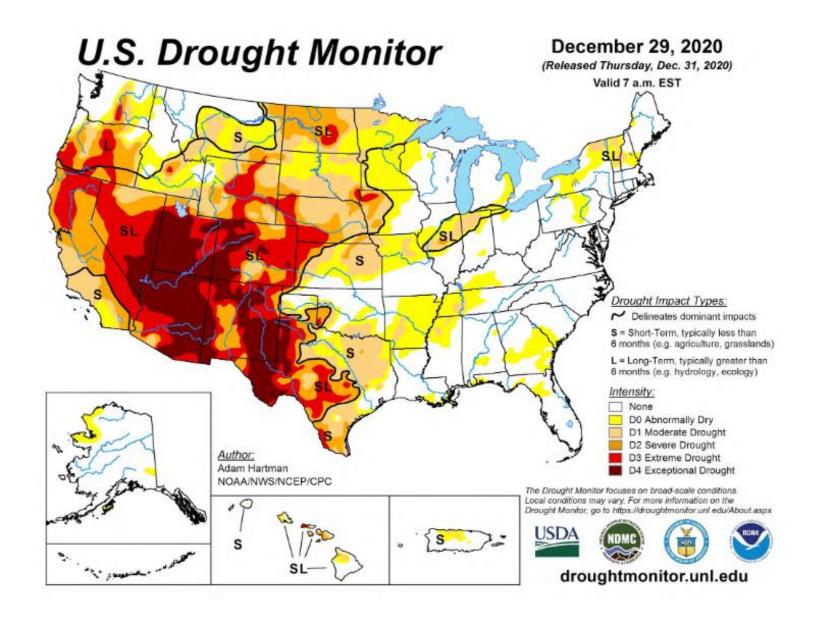
BASIN		SNOW W	ATER EQU	IIVALENT	TOTAL PRECIPITATION			
Site Name	Elev (ft)	Curre	Median	% of Median	Current	Avg	% of Avg	
Beaver Divide	8,280	2.5	4.4	57%	4.5	8.4	54%	
Brighton	8,766	4.9	8.9	55%	6.6	13.0	51%	
Cascade Mountain	7,774	3.9	9.5	4196	5.1	13.0	39%	
Clear Creek #1	8,975	3.7	6.2	60%	6.4	9.8	65%	
Clear Creek #2	7,837	3.9	5.2	75%	5.3	8.0	66%	
Daniels-Strawberry	8,008	3.8	5.5	69%	4.5	9.8	46%	
Dry Fork	7,093	3.1	5.9	53%	4.2	9.3	45%	
Lookout Peak	8,161	6.8	9.4	72%	8.9	15.0	59%	
Louis Meadow	6,700	4.7	9.4	50%	6.3	13.5	47%	
Mill-D North	8,963	6.0	8.7	69%	6.0	12.4	48%	
Parleys Summit	7,585	4.5	6.4	70%	6.7	11.3	59%	
Payson R.S.	8,044	3.5	6.2	56%	5.4	8.3	65%	
Snowbird	9,177	9.3	12.1	7796	10.7	17.9	60%	
Timpanogos Divide	8,140	4.8	7.1	68%	6.1	12.8	4896	
Trial Lake	9,992	6.1	8.1	75%	6.2	11.2	55%	
Basin Index (%)					75%		64%	

= Analysis may not provide a valid measure of conditions R= Rough, <10 years of data available...













Water Quality Report

Lead and Copper Rule Revisions

January 13, 2021



Central Valley Water Reclamation Facility review



Central Valley Water Reclamation Facility Monthly Cost Summary December 31, 2020

Description	Monthly Costs
Facility Operation	1,831,938
Pretreatment Field	74,492
Entity Lab Work	4,590
Net Lab Costs	67,771
Bond Trust Payment	453,062
Bond/Cash Capital	4,416,572
State Loan	3,300,600
Pay-as-you-go CIP	206,939
	10,355,964

	(O & M Monthly				
Member Entity	Capital %	Average %	Pretreatment %	2017A Bond %	2017B Bond %	2019A Bond %
Cottonwood	18.3866%	15.5841%	6.96%	32.7511%	0.00%	30.1386%
Mt Olympus	22.8006%	23.9141%	24.19%	0.00%	0.00%	0.0000%
Granger-Hunter	22.9532%	25.5076%	21.64%	40.8854%	0.00%	37.6239%
Kearns	10.9200%	11.8422%	4.55%	0.00%	100.00%	17.8996%
Murray	8.7471%	7.4639%	16.20%	15.5807%	0.00%	14.3379%
South Salt Lake	6.0535%	4.6045%	24.60%	10.7828%	0.00%	0.0000%
Taylorsville-Ben	10.1390%	11.0836%	1.86%	0.00%	0.00%	0.0000%
	100.0000%	100.0000%	100.0000%	100.0000%	100.00%	100.0000%

			Mount	Granger-				Taylorsville-	
Calculation	Description	Cottonwood	Olympus	Hunter	Kearns	Murray	South Salt Lake	Bennion	Total
Monthly flows % (Table 5)	Facility Operation	285,491.05	438,091.49	467,283.42	216,941.76	136,734.02	84,351.59	203,044.68	1,831,938.01
Directly reimbursable costs	Pretreatment Field	5,184.64	18,019.61	16,120.07	3,389.39	12,067.70	18,325.03	1,385.55	74,491.99
Directly reimbursable costs	Entity Lab Work	120.00	1,170.00	1,221.00	180.00	624.00	315.00	960.00	4,590.00
Monthly flows % (Table 5)	Net Lab Costs	10,561.50	16,206.82	17,286.76	8,025.58	5,058.36	3,120.52	7,511.47	67,771.01
	Total O & M	301,357.19	473,487.92	501,911.25	228,536.73	154,484.08	106,112.14	212,901.70	1,978,791.01
2019 Bond Entit	ty Capital Draws (Do not pay)	812,057.43	-	1,013,744.60	482,289.66	386,321.97	-	-	2,694,413.66
St	ate Loan Draws (Do not pay)	606,868.12	752,556.60	757,593.32	360,425.52	288,706.78	-	334,647.83	3,100,798.17
	State Loan SSL	-	-	-	-	_	199,801.82	-	199,801.82
	Cash Entity Capital	-	1,007,004.92	-	-	-	267,357.19	447,796.24	1,722,158.35
	Monthly CIP (pay-as-you-go)	38,049.05	47,183.33	47,499.12	22,597.74	18,101.16	12,527.05	20,981.55	206,939.00
	A & B Bond Trust Payments	60,391.72	-	75,391.04	40,928.00	28,730.19	19,883.05	-	225,324.00
	2019A Bond Trust Payments	68,637.04	-	85,683.92	40,764.19	32,652.85	-	-	227,738.00
	Total Entity Bill for Month	468,435.00	1,527,676.17	710,485.33	332,826.66	233,968.28	605,681.25	681,679.49	4,560,752.18



Table 3
November-2020

Summary Of Loadings To The Central Valley Plant Based On Data From Previous 12 Months

ENTITY	FLOW MGD	BOD Mg/I	BOD # Per Day	TSS Mg/I	TSS # Per Day
COTTONWOOD	6.38	239.18	12,735.19	261.95	13,947.51
MOUNT OLYMPUS	11.17	212.21	19,775.25	210.93	19,655.81
GRANGER-HUNTER	10.72	232.49	20,793.96	252.18	22,554.61
KEARNS	3.25	422.67	11,462.89	407.59	11,054.04
MURRAY	3.24	254.59	6,870.40	218.16	5,887.25
SOUTH SALT LAKE	1.95	311.40	5,060.29	188.13	3,057.16
TAYLORSVILLE-BENNION	4.27	289.31	10,312.83	259.84	9,262.37
TOTALS	40.99	254.51	87,010.81	249.85	85,418.74

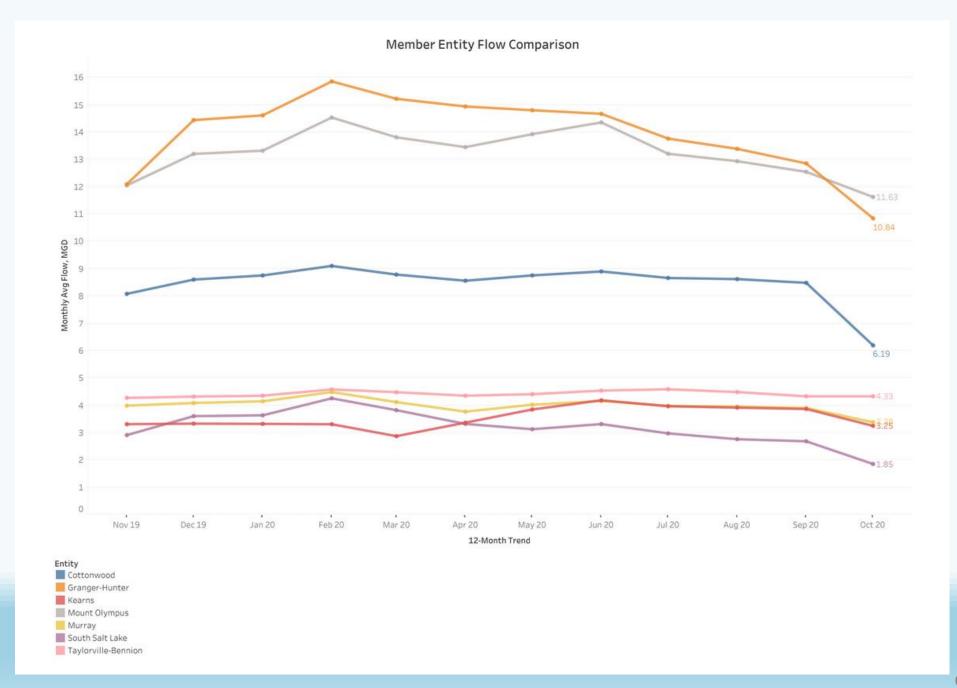
Table 5

November-2020

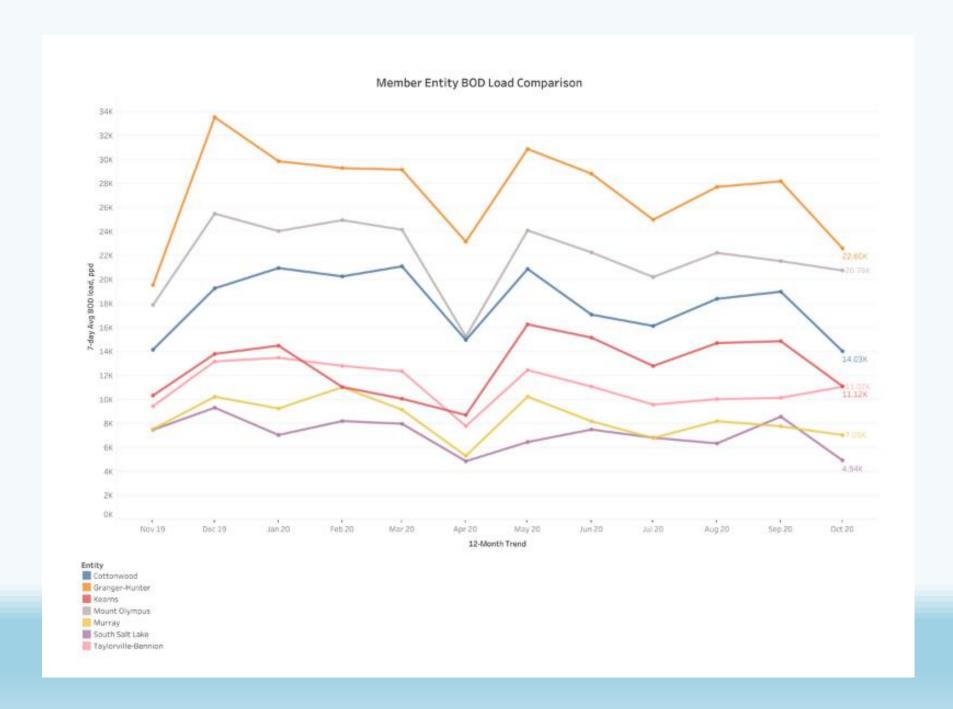
Entities Share Of O&M Cost

ENTITY	Percent Based On Flow	Percent Based On BOD	Percent Based On TSS	Percent Of Total O&M Cost's
COTTONWOOD	3.6601%	4.9048%	7.0192%	15.5841%
MOUNT OLYMPUS	6.4059%	7.6162%	9.8920%	23.914099%
GRANGER-HUNTER	6.1482%	8.0085%	11.3508%	25.507548%
KEARNS	1.8643%	4.4148%	5.5631%	11.8421%
MURRAY	1.8551%	2.6460%	2.9628%	7.4639%
SOUTH SALT LAKE	1.1171%	1.9489%	1.5385%	4.6045%
TAYLORSVILLE-BENNION	2.4504%	3.9719%	4.6614%	11.0836%
TOTALS	23.5011%	33.5111%	42.9879%	100.0000%

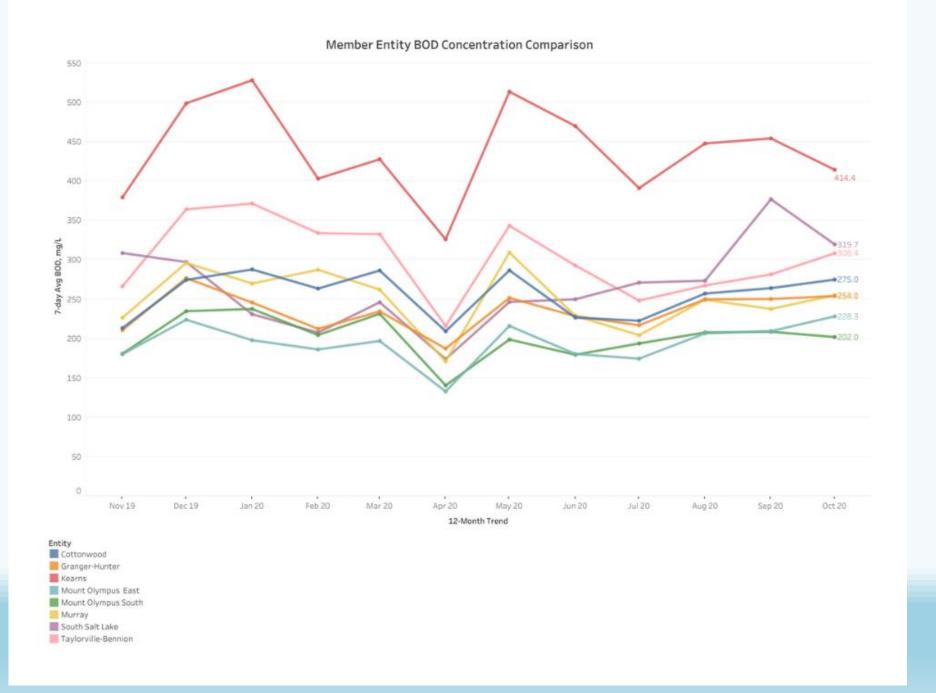




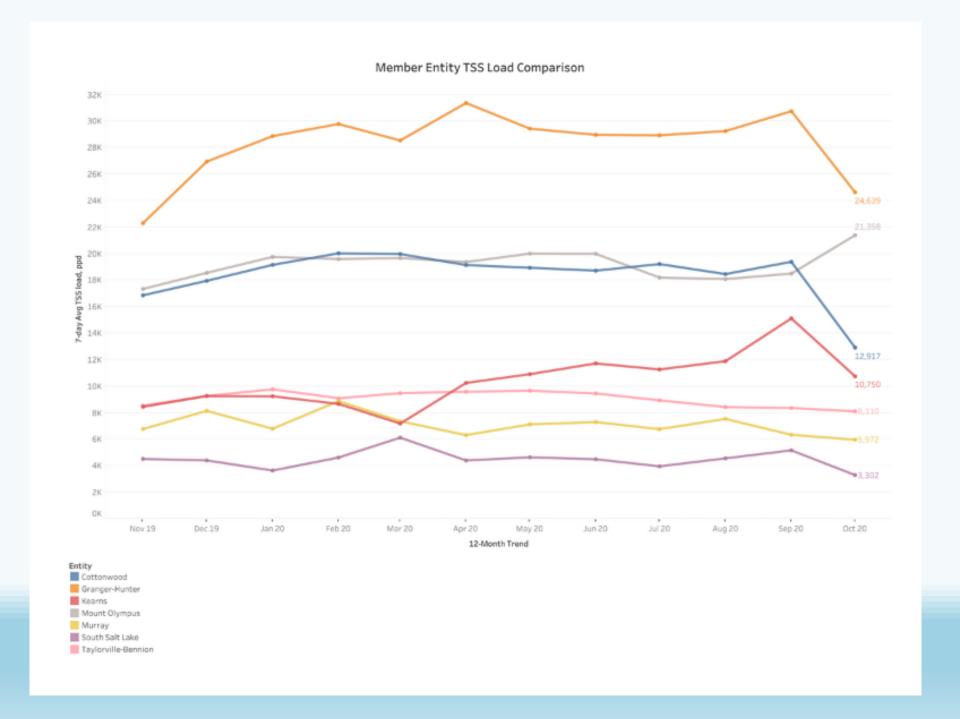




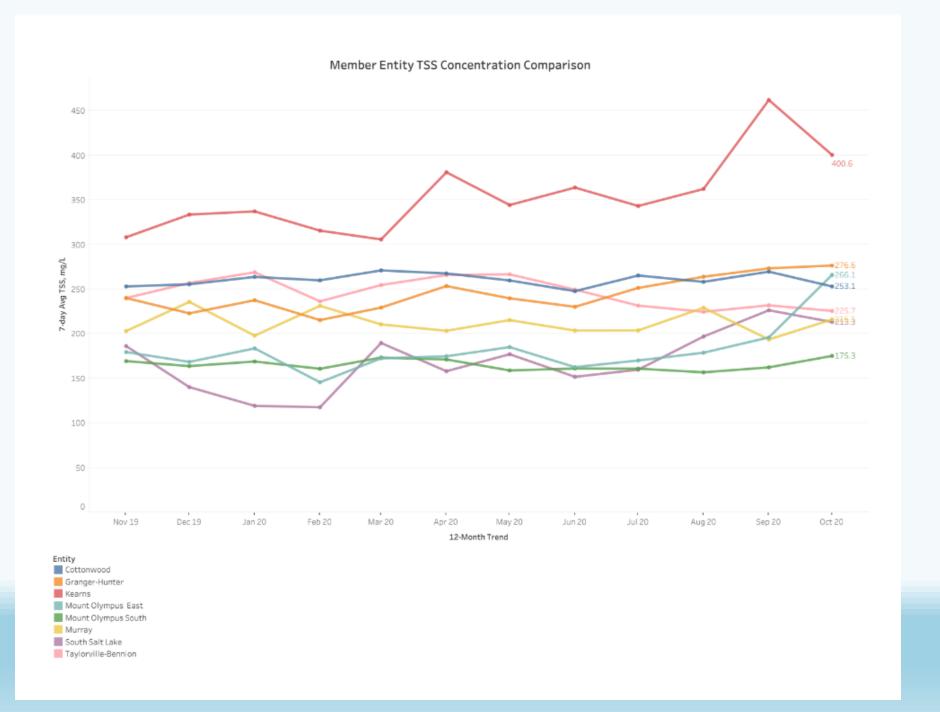






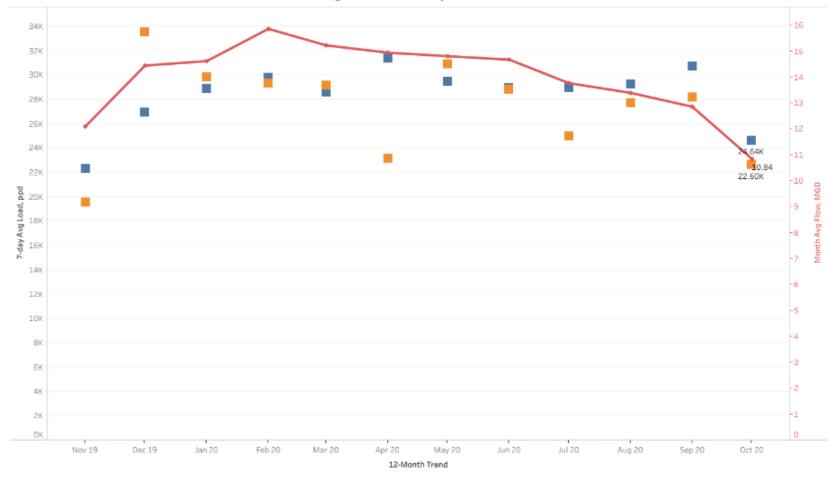








Granger-Hunter Monthly Flow and Load



Measure Names

Sum of Monthly Avg Entity Flows

7-day Avg BOD load

7-day Avg TSS load



Legislative Update

January 19



H.B. 13

School and Child Care Center Water Testing Requirements (Rep. Handy)

- Requires testing of drinking water for lead at schools and child care centers
- Addresses funding
- Requires action if lead tests results are above a certain level
- Utah's Lead and Copper Rule



H.B. 14

Water Conservancy District Amendments (Rep. Handy)

Amends provisions of the Election Code to provide for filling a vacancy on the board of a water conservancy district located in more than one county.



H.B. 144

Water Conservancy District Amendments

(Rep. Moss)

- Requires retail water provider to establish a culinary water rate structure that incorporates increasing block units of water used
- Inclusion of provision to take into consideration the lot size of a customer receiving water



S.B. 16 Utah Retirement Systems Amendments (Senator Harper)

Minor amendments



Claims Against the District Not Covered by Insurance

Section 8.3.C Administrative Handbook

The District will provide restoration or replacement of damaged furnishings and/or structure based on the current fair market value. The General Manager or an Assistant General Manager is authorized to settle claims for restoration and replacement up to \$20,000 per occurrence. **Any claim in excess of \$20,000 must be authorized by the Board.**

Claim Description:

- Water Main Rupture Cast Iron Pipe Shear on October 23, 2020
- Flooded basement at 4394 Early Duke Street with three feet of water

Liability Review:

- Homeowner's Insurance Policy does not provide Coverage
- GHID General Liability Coverage Declined Liability, Not Negligent
 - Contesting In Process and Review
- GHID No-Fault Insurance Coverage \$5,000
- Section 8.3 requires District payment for clean-up costs

Cost Review:

- Clean-up Costs \$27,893.46 (Section 8.3 requires District payment)
- Restoration \$34,701.98 (A)
- Contents \$13,287.41 (B)
- No-Fault Insurance Coverage \$5,000.00 (C)
- Resulting No-Fault Claim \$42,989.39 (A + B C)

RECOMMENDATION:

Consider Approval, in accordance with the Administrative Handbook and the GHID Sewer System Management Plan, of payment in the amount of \$42,989.39. to the Property Owners for restoration and contents replacement as damaged during the October 23, 2020 water main rupture incident at 4394 Early Duke Street.



COVID-19 Vaccination Update

Priority Groups:

- Healthcare Workers
- School Staff
- Age Based 70+ starting January 18th
- General Public / Essential Workers
 - Essential Workers have been removed from the Distribution Timeline

Vaccine Distribution Timing:

- · Highly dependent upon number of vaccines received
- · Efficiency of distribution
- ~103,000 doses administered to date with some being second doses, ~3% of the State population

Frequently Asked Questions:

- Vaccine can be required by employers of staff, most opting for strong encouragement
- Public administration and management of vaccines will be overseen by the Health Department
- Unknown when masks can stop being worn, to be determined by CDC, Health Departments
- If you've had COVID-19 within 90 days discouraged from getting vaccine
- Side effects include slight fever, headache, soreness that go away in a couple days
- Health Department is advising not necessary or possible to get on a waiting list. When available it will be available in multiple locations and process outlined.



Vaccine distribution timeline*



Now - February

- Any healthcare worker who has contact with patients (like dentists, pharmacists, independent medical clinics, physical or occupational therapists, front office staff in a clinic, medical aesthetics, home healthcare workers, community health workers, public health workers, etc.)
- Tribal health, Tribal EMS, and Tribal public health workers
- Long-term care facility staff and residents (including assisted living and skilled nursing facilities)
- K-12 teachers and school staff
- All first responders like EMS personnel, law enforcement officers, dispatchers, and corrections officers
- · Utahns 70 years of age and older



March - July

- Tribal reservation communities
- · Additional Utahns based on age (prioritization to be determined)
- Utahns with certain underlying medical conditions (specific medical conditions to be determined)
- · Additional Utahns living in congregate care settings (prioritization to be determined)
- · Racial and ethnic groups at higher-risk
- · All Utahns

*Subject to change based on vaccine availability







Coronavirus.Utah.gov/Vaccine



COVID-19 Vaccination Update

Priority Groups:

- Healthcare Workers
- School Staff
- Age Based 70+ starting January 18th
- General Public / Essential Workers
 - Essential Workers have been removed from the Distribution Timeline

Vaccine Distribution Timing:

- Highly dependent upon number of vaccines received
- · Efficiency of distribution
- ~103,000 doses administered to date with some being second doses, ~3% of the State population

Frequently Asked Questions:

- Vaccine can be required by employers of staff, most opting for strong encouragement
- Public administration and management of vaccines will be overseen by the Health Department
- Unknown when masks can stop being worn, to be determined by CDC, Health Departments
- If you've had COVID-19 within 90 days discouraged from getting vaccine
- Side effects include slight fever, headache, soreness that go away in a couple days
- Health Department is advising not necessary or possible to get on a waiting list. When available it will be available in multiple locations and process outlined.



OFFICIAL VACCINE INFORMATION FOR THE STATE OF UTAH

Vaccine distribution timeline*

Now – February

- Any healthcare worker who has contact with patients (like dentists, pharmacists, independent medical clinics, physical or occupational therapists, front office staff in a clinic, medical aesthetics, home healthcare workers, community health workers, public health workers, etc.)
- Tribal health, Tribal EMS, and Tribal public health workers
- Long-term care facility staff and residents (including assisted living and skilled nursing facilities)
- K-12 teachers and school staff
- All first responders like EMS personnel, law enforcement officers, dispatchers, and corrections officers
- · Utahns 70 years of age and older

March – July

- Tribal reservation communities
- Additional Utahns based on age (prioritization to be determined)
- Utahns with certain underlying medical conditions (specific medical conditions to be determined)
- · Additional Utahns living in congregate care settings (prioritization to be determined)
- · Racial and ethnic groups at higher-risk
- · All Utahns

^{*}Subject to change based on vaccine availability







Coronavirus.Utah.gov/Vaccine




Insurance Coverage General Term Sheet

Coverage will be governed by the terms and conditions of your policies.

- 1. Insured: Granger-Hunter Improvement District
- 2. Coverage Type: Liability, Property, and Auto Physical Damage
- 3. Coverage Term: 1/23/21 to 1/23/22
- 4. 2021 Liability Premium: \$105,967
- 5. 2021 Property Premium: \$71,353 per current rate and statement of values
- 6. 2021 Auto Physical Damage Premium: \$20,302 per current rate and schedule
- 7. 2021 Excess Earthquake & Flood: \$90,697 per current statement of values
- 8. Granger-Hunter Improvement District retains the right to any rate reductions offered by the Trust during policy term

Order to bind insurance coverage:	
Approved By	 <mark>Date</mark>
Name, Title	1.12.21
Stavan A. Hanson CEO	Date

Conservation Grant Update



2021 Conservation Calendars are now available to GHID customers.

WaterSense Showerheads and Spray Nozzles are now available to new customers to promote and encourage water conservation.







Vivante HOA near Redwood Rd. and 3100 South



Old Turbo Meter-Not able to register in gallons



New OMNI Meter

The Large Meter Replacement portion of the Vivante HOA project is complete, and all meters are now reading in gallons.





REVENUES

Preliminary

IMPROVEMENT DISTRICT	_1\	Amended				
	Actual	Budget	% of	Actual	Budget	% of
	12/31/2019	2019	Budget	12/31/2020	2020	Budget
REVENUES						
Operating Revenues:						
Water Sales	\$ 18,818,502	\$ 19,629,500	95.9%	\$ 20,816,138	\$ 19,728,000	105.5%
Sewer Service Charges	11,844,134	11,748,000	100.8%	11,003,591	11,807,000	93.2%
Central Valley Assessmt	2,681,835	2,700,000	99.3%	2,687,030	2,700,000	99.5%
Engineering Fees	8,970	4,100	218.8%	7,542	6,000	125.7%
Connection fees	31,222	34,000	91.8%	41,271	34,000	121.4%
Inspection	50,647	49,000	103.4%	77,394	49,000	157.9%
Delinquent/Turn-on Fees	31,955	35,000	91.3%	10,340	35,000	29.5%
Conservation Grant	69,706	68,500	101.8%	58,211	68,500	85.0%
Total Operating Revenue	33,536,971	34,268,100	97.9%	34,701,517	34,427,500	100.8%
Property Tax Revenue:						
Property Tax	3,316,896	3,300,000	100.5%	3,351,602	3,400,000	98.6%
Motor Vehicle	232,938	250,000	93.2%	215,789	250,000	86.3%
Personal Property	346,485	315,000	110.0%	333,213	325,000	102.5%
Delinquent Tax/Interest	76,643	80,000	95.8%	73,016	80,000	91.3%
Tax Increment for RDA	213,243	239,000	89.2%	158,840	200,000	79.4%
Total Property Tax Revenue	4,186,205	4,184,000	100.1%	4,132,460	4,255,000	97.1%
Non-operating Revenue:						
Impact Fees - Water	632,736	375,000	168.7%	796,642	300,000	265.5%
Impact Fees - Sewer	290,373	188,000	154.5%	396,138	150,000	264.1%
Interest	653,964	500,000	130.8%	336,820	525,000	64.2%
Sale of Surplus Equipment	56,727	109,000	52.0%	77,086	59,000	130.7%
Other	142,552	110,000	129.6%	101,474	120,000	84.6%
Culci	1 12,002	110,000	1201070	101,171	120,000	0-11070
Total Non-operating Revenue	1,776,352	1,282,000	138.6%	1,708,160	1,154,000	148.0%
Total Revenues	\$ 39,499,528	\$ 39,734,100	99.4%	\$ 40,542,137	\$ 39,836,500	101.8%

Percent of Year Completed: 100.00%



EXPENSES

Preliminary

GRANGER-HUNTER		Actual 12/31/2019		Amended Budget 2019	% of Budget		Actual 12/31/2020		Budget 2020	% of Budget
EXPENSES	-		-			-		_		
Payroll Wages:										
Salaries & Wages	\$	4,896,363	\$	4,785,017	102.3%	\$	4,905,821	\$	5,028,072	97.6%
Overtime Wages		151,473		200,000	75.7%		128,249		175,000	73.3%
On-call Pay		36,797		56,280	65.4%		67,011		71,280	94.0%
Incentive Pay		13,087		15,000	87.2%		10,027		15,000	66.8%
Vehicle Allowance		877		-	0.0%		5,997		9,000	66.6%
Other/OPEB		-		250,000	0.0%		327,131		250,000	130.9%
Clothing Allowance	_	20,350	_	21,450	94.9%	_	18,975	_	22,000	86.3%
Total Payroll Wages	-	5,118,947	-	5,327,747	96.1%	-	5,463,211	_	5,570,352	98.1%
Payroll Benefits:										
State Retirement Plan		853,891		901,300	94.7%		803,381		955,045	84.1%
401K Plan		570,732		572,100	99.8%		593,319		598,677	99.1%
Health/Dental Insurance		1,417,410		1,628,877	87.0%		1,295,819		1,670,320	77.6%
Medicare		70,491		70,350	100.2%		73,686		73,547	100.2%
Workers Compensation Ins		35,602		45,000	79.1%		18,091		40,000	45.2%
Life/LTD/LTC Insurance		74,245		75,000	99.0%		67,411		75,000	89.9%
State Unemployment	-	_	_	5,000	0.0%	_	7,784	_	5,000	155.7%
Total Payroll Benefits	-	3,022,371	-	3,297,627	91.7%	-	2,859,491	_	3,417,589	83.7%
Operations & Maintenance:										
Repair & Replacement		806,223		801,373	100.6%		580,606		655,560	88.6%
Building & Grounds		89,219		82,462	108.2%		67,220		82,450	81.5%
Vehicle Maint & Fuel		216,158		229,000	94.4%		152,831		189,431	80.7%
Vehicle Lease		19,719		218,409	9.0%		232,900		254,600	91.5%
Tools & Supplies		31,750		35,000	90.7%		65,255		73,400	88.9%
Water Purchases		10,520,489		10,506,937	100.1%		10,796,402		11,010,400	98.1%
Treatment Chemicals		38,451		68,800	55.9%		36,867		41,300	89.3%
Water Lab Testing Fees		60,839		106,000	57.4 %		38,787		76,750	50.5%
Utilities	_	823,504	_	1,009,000	81.6%	_	897,921	_	982,000	91.4%
Total O&M	_	12,606,352	-	13,056,981	96.5%	-	12,868,789	_	13,365,891	96.3%
CVWRF:										
Facility Operations		3,693,088		4,400,414	83.9%		3,914,418		4,494,860	87.1%
Project Betterments		-		1,712,549	0.0%		705,355		1,360,725	51.8%
Interceptor Monitoring		2,849		3,875	73.5%		(2,967)		-	0.0%
Pre-treatment Field		235,564		243,993	96.5%		247,763		283,675	87.3%
Laboratory		225,166		239,538	94.0%		219,486		227,418	96.5%
CVW Debt Service		1,424,239		1,488,436	95.7%		1,912,270		1,954,999	97.8%
Total CVWRF	\$	5,580,906	_	8,088,805	69.0%	\$	6,996,325	\$	8,321,677	84.1%



Preliminary

	Actual 12/31/2019		Budget 2019	% of Budget		Actual 12/31/2020		Budget 2020	% of Budget
General & Administrative:		_			_		•		
Office Supplies/Printing	\$ 24,787	\$	37,100	66.8%	\$	20,566	\$	33,940	60.6%
Postage & Mailing	153,639		159,500	96.3%		133,505		159,500	83.7%
General Administrative	114,916		125,130	91.8%		50,446		61,000	82.7%
Computer Supplies	406,487		409,582	99.2%		373,970		494,243	75.7%
General Insurance	413,850		423,600	97.7%		276,268		439,612	62.8%
Utilities	88,511		105,500	83.9%		75,607		95,500	79.2%
Telephone	105,020		101,250	103.7%		100,699		120,200	83.8%
Training & Education	129,500		131,325	98.6%		58,149		133,200	43.7%
Safety	42,693		43,100	99.1%		41,091		39,620	103.7%
Legal fees	25,523		49,000	52.1%		41,012		44,000	93.2%
Auditing Fees	11,000		11,000	100.0%		12,000		12,000	100.0%
Professional Consulting	247,982		266,900	92.9%		65,126		97,400	66.9%
Public Relations/Conservation	39,681		69,450	57.1%		38,563		55,000	70.1%
Banking & Bonding	350,963		600,900	58.4%		356,872		330,900	107.8%
Admin Contingency	-		180,000	0.0%		-		180,000	0.0%
Total General Administrative	2,154,552	_	2,713,337	79.4%	-	1,643,874		2,296,115	71.6%
Total Operating Expenses	28,483,128		32,484,497	87.7%		29,831,690		32,971,624	90.5% 0.0%
Net Operating Revenues	11,016,400	\$_	7,249,603	152.0%	=	10,710,447		6,864,876	156.0%
Indirect Operating Expenses:									
Depreciation	7,809,067		7,000,000	111.6%		7,137,014		7,700,000	92.7%
•									
RDA Pass-Through	213,243 8,022,310	φ-	239,000 7,239,000	89.2% 110.8%	-	158,840 7,295,854		7,900,000	79.4% 92.4%
Total Indirect Operating Exp	6,022,310	\$_	7,239,000	110.0%	=	7,290,004	:	7,900,000	92.470
Equipment and Infrastructure:									
Infrastructure	9,327,739		13,276,600	70.3%		8,028,781		15,746,152	51.0%
New Vehicles & Equipment	409,105	_	414,050	98.8%		414,785	_	409,747	101.2%
Total Equipment	9,736,844	_	13,690,650	71.1%	-	8,443,566		16,155,899	52.3%
Debt Service:									
Bond Interest	117,371		408,683	28.7%		22,971		244,995	9.4%
Bond Principal Pmt ('12 Bond)	281,000		281,000	100.0%		288,000		288,000	100.0%
Bond Princ Pmt (2019 DEQ)	-		-	0.0%		435,525		310,000	140.5%
Total Debt Service	398,371	_	689,683	57.8%	-	746,496		842,995	88.6%
Total Equip & Debt Service	10,135,215	\$_	14,380,333	70.5%	_	9,190,062		16,998,894	54.1%
Net Revenues after Deprec, Infrastructure and Debt	(7,141,125)	\$_	(14,369,730)	49.7%	=	(5,775,469)	: :	(18,034,018)	32.0%
Add back Depreciation	7,809,067		7,000,000	111.6%		7,137,014		7,700,000	92.7%
Add back Infrastructure	9,327,739		13,276,600	70.3%		8,028,781		15,746,152	51.0%
Net Revenues, net of Infr & Depr	\$ 9,995,681	\$	5,906,870	169.2%	\$	9,390,326	\$	5,412,134	173.5%

1/12/2021 10:37 AM
VENDOR SET: 01 Granger - Hunter Improvem
BANK: * ALL BANKS
DATE RANGE:12/01/2020 THRU 12/31/2020 A/P HISTORY CHECK REPORT

1

BANK: * TOTALS:

VENDOR	I.D.	NAME		STATU	CHECK JS DATE	AMOUNT	DISCOUNT 1	ECK ATUS	CHECK AMOUNT
1710	C-CHECK M-CHECK	CHAMBERWEST CHAMBERWEST CHAMBERWEST CHAMBERWEST	UNPOST UNPOST		12/10/2020 12/16/2020		121! 121!		950.00CF
	T O T A L S * * GULAR CHECKS: HAND CHECKS: DRAFTS: EFT: NON CHECKS:		NO 0 0 0 0			INVOICE AMOUNT 0.00 0.00 0.00 0.00 0.00	DISCOUNTS 0.00 0.00 0.00 0.00 0.00	CHECK	AMOUNT 0.00 0.00 0.00 0.00
	VOID CHECKS:		1 VOID DEBITS VOID CREDIT		0.00 950.00CR	950.00CR	0.00		
TOTAL E	ERRORS: 0								
VENDO	DR SET: 01 BANK: *	TOTALS:	NO 1			INVOICE AMOUNT 950.00CR	DISCOUNTS 0.00	CHECK	AMOUNT 0.00

950.00CR

0.00

PAGE:

1/12/2021 10:37 AM A/P HISTORY CHECK REPORT PAGE:

VENDOR	I.D.	NAME	STATUS	CHECK DATE	AMOUNT	DISCOUNT	CHECK NO	CHECK STATUS	CHECK AMOUNT
4990		WORKERS COMPEN OF UTAH NOV 2020/SCHEDULED PREMIUM WORKERS COMP INS	D 12 NOV 2020/	/02/2020 SCHEDULED P	2,676.05		001145	2	2,676.05
	I-T1 202012036017 01 23010 I-T4 202012036017 01 23010 01 500150	US TREASURY FEDERAL WITHHOLDING FEDERAL W/H & MEDICARE PAYABL MEDICARE WITHHOLDING FEDERAL W/H & MEDICARE PAYABL MEDICARE	EFEDERAL W D 12 EMEDICARE	/03/2020	5.76 27.56 27.56		001146 001146		60.88
	I-T1 202012086023 01 23010 I-T4 202012086023 01 23010 01 500150	US TREASURY FEDERAL WITHHOLDING FEDERAL W/H & MEDICARE PAYABLE MEDICARE WITHHOLDING FEDERAL W/H & MEDICARE PAYABLE MEDICARE	EFEDERAL W D 12 EMEDICARE	ITHHOLDING /08/2020	15,412.47 2,631.59 2,631.59		001147	20	0,675.65
2532	I-HSB202012086023 01 22090	HEALTHEQUITY INC HEALTH SAVINGS ACCOUNT CAFETERIA PLAN PAYABLE	D 12 HEALTH SA	/08/2020 VINGS ACCOU	3,633.29		001148		3,633.29
	I-2DC202012086023 01 500110 I-2HY202012036017 01 500110 I-2HY202012086023 01 500110 I-45%202012086023 01 22040 I-457202012086023 01 22040 I-45B202012086023 01 500120 I-4K2202012086023 01 22040 I-4KB202012086023 01 2040 I-4KB202012086023 01 500120 I-4KP202012086023	UTAH RETIREMENT SYSTEMS TIER 2 DEFINED CONTRIBUTION STATE RETIREMENT PLAN TIER 2 HYBRID CONTRIBUTION STATE RETIREMENT PLAN TIER 2 HYBRID CONTRIBUTION STATE RETIREMENT PLAN 457 CONTRIBUTION % RETIREMENT CONTRIB PAYABLE 457 CONTRIBUTION AMOUNT RETIREMENT CONTRIB PAYABLE 457 CONTRIBUTION AMOUNT RETIREMENT CONTRIB PAYABLE 457 CONTRIB - BOARD 401K PLAN EXPENSE 401(K) \$ TIER 2 EMP CONTRIB RETIREMENT CONTRIB PAYABLE 401(K) CONTRIB - BOARD 401K PLAN EXPENSE 401(K) CONTRIB PAYABLE TIER 2 DC 401K STATE RETIREMENT PLAN TIER 2 HYBRID 401K STATE RETIREMENT PLAN TIER 2 HYBRID 401K STATE RETIREMENT PLAN	D 12 TIER 2 DE D 12 TIER 2 HY D 12 TIER 2 HY D 12 457 CONTR D 12 457 CONTR D 12 457 CONTR D 12 401(K) \$ D 12 401(K) CO D 12 401(K) \$	/08/2020 FINED CONTR /08/2020 BRID CONTRI /08/2020 BRID CONTRI /08/2020 IBUTION % /08/2020 IBUTION AMO /08/2020 IB - BOARD /08/2020 TIER 2 EMP /08/2020 NTRIB - BOA /08/2020 CONTRIBUTIO /08/2020 401K /08/2020 BRID 401K /08/2020 BRID 401K	563.97 47.40 11,891.08 307.71 90.00 110.78 20.00 27.69 161.50 843.01 2.68 669.80		001149 001149 001149 001149 001149 001149 001149 001149 001149 001149		,, ,,,,,,,,,,,,,,,,,,,,,,,,,,,,,,,,,,,,

1/12/2021 10:37 AM A/P HISTORY CHECK REPORT PAGE:

VENDOR	I.D.	NAME	STATUS	CHECK DATE	AMOUNT	DISCOUNT	CHECK NO	CHECK STATUS	CHECK AMOUNT
	I-PRA202012086023 01 500110 I-RT2202012086023	UTAH RETIREMENT SYSTEMCONT POST RET AMORTIZATION STATE RETIREMENT PLAN TIER 2 ROTH IRA CONTRIB AMOUNT	POST RET A	08/2020 MORTIZATIO 08/2020	29.52		001149		
	01 22040 I-RTH202012086023	RETIREMENT CONTRIB PAYABLE ROTH IRA CONTRIBUTION AMNT	TIER 2 ROI	O6/2020 TH IRA CONT '08/2020	450.00		001149		
	01 22040 I-T24202012086023	RETIREMENT CONTRIB PAYABLE TIER 2 - 457 CONTRIB	ROTH IRA C D 12/	CONTRIBUTIO '08/2020	330.00		001149		
	01 22040 I-USR202012036017 01 500110	RETIREMENT CONTRIB PAYABLE UT STATE RET CONTRIBUTION STATE RETIREMENT PLAN	D 12/	157 CONTRIB '08/2020 RET CONTRIB	5.00 295.52		001149		
	I-USR202012086023 01 500110	UT STATE RET CONTRIBUTION STATE RETIREMENT PLAN	D 12/	08/2020 RET CONTRIB	18,273.29		001149	3	4,118.95
1267	I-110166-1220 01 510470	APELLO DEC 2020 ANSWERING SERVICE TELEPHONE		10/2020 ANSWERING S	672.15		001150		672.15
	I-103232 01 530210 I-103663 01 530210 I-103847	Asphalt for Repairs REPAIR SUPPLIES - CONST Asphalt for Repairs	Asphalt for D 12/Asphalt for D 12/	/10/2020 or Repairs /10/2020	557.54 2,275.73		001151 001151 001151		
2188	01 530210	REPAIR SUPPLIES - CONST	Asphalt fo	or Repairs	699.70				3,532.97
	I-1136418 01 530210	FERGUSON ENTERPRISES, INC Emergency Repair Parts REPAIR SUPPLIES - CONST		'10/2020 Repair Par	420.50		001152		
	I-1137544 01 530210	Emergency Site Repairs REPAIR SUPPLIES - CONST	D 12/	/10/2020 Site Repai	1,417.50		001152		1,838.00
3040	I-202012086028 01 41020 01 41020 01 41020 01 41020 01 41020 01 41020	MAGNA WATER CO NOV 2020 SEWER CHARGES SEWER SERVICE CHARGES	HUNTER VII HUNTER VII 7200 WEST ORCHARDVIE		2,235.75 596.20 178.86 924.11 2,444.42		001153		6 , 379.34
	I-89453 01 530210 I-89500 01 530210 I-89553 01 530210 I-89554	SALT LAKE CEMENT CUTTING Cement Cutting for Repair REPAIR SUPPLIES - CONST Cement Cutting for Repair REPAIR SUPPLIES - CONST Cement Cutting for Repair REPAIR SUPPLIES - CONST Cement Cutting for Repair	Cement Cut D 12/ Cement Cut D 12/ Cement Cut	/10/2020 cting for R /10/2020 cting for R /10/2020 cting for R /10/2020	150.00 150.00 276.00		001154 001154 001154 001154		

1/12/2021 10:37 AM A/P HISTORY CHECK REPORT PAGE:

VENDOR		NAME	STATUS	CHECK DATE	AMOUNT	DISCOUNT	CHECK NO	CHECK STATUS	CHECK AMOUNT
3850	01 530210 I-89556 01 530210 I-89591 01 530210 01 530210 I-89597 01 530210 I-89699 01 530210	REPAIR SUPPLIES - CONST	Cement Cutt D 12/1 Cement Cutt D 12/1 Cement Cutt Cement Cutt D 12/1 Cement Cutt D 12/1 Cement Cutt	zing for R .0/2020 zing for R .0/2020 zing for R .0/2020 zing for R .0/2020	150.00 150.00 150.00 124.00 26.00 150.00		001154 001154 001154 001154 001154 001154		1,476.00
4880	I-202012096030 01 510460 01 510460 01 550280 01 550280 01 550280 01 550280 01 550280 01 550280 01 550280 01 550280 01 550280 01 550280 01 550280 01 530280 01 530280 01 530280 01 530280 01 530280 01 530280 01 530280 01 530280 01 530280 01 530280 01 530280 01 530280 01 550280 01 550280 01 550280 01 550280 01 530280 01 550280 01 550280 01 550280	WEST VALLEY CITY NOV 2020 STORMWATER UTILITIES - ADMIN UTILITIES - ADMIN UTILITIES - WW UTILITIES - WATER/OPS UTILITIES - WW	D 12/1 2888 S 3600 2824 S 3600 1247 W 2320 1155 W 2320 1247 W 2320 3100 S DECR 1460 W 3100 1313 W 3300 2117 W 2343 1629 W 2320 2250 S CONS 4080 S 2200 4080 S 2200 4080 S 2200 4080 S 3600 4404 S 4800 6551 W 4100 2149 W 3100 2557 S 5370 4525 S 6000 4381 S NUGO 2911 S 2910 2212 W 3100 3222 S CULT	O/2020) W) W) S A) S B KER LAKE D) S) S S S) S STITUTION) W) W) W) W) W) W) W) W CET DR) W) S CURAL CENT	296.00 276.00 4.00 4.00 24.00 28.00 12.00 8.00 52.00 28.00 4.00 8.00 60.00 16.00 12.00 4.00 8.00 8.00		001155		948.00
1730	I-154241 01 510500	CLYDE SNOW & SESSIONS MATTER 006400/GENERAL LEGAL EXPENSE	D 12/1 MATTER 0064	6/2020 100/GENERA	1,365.00		001156		1,365.00

A/P HISTORY CHECK REPORT

CHECK

PAGE:

CHECK

CHECK

CHECK

1/12/2021 10:37 AM
VENDOR SET: 01 Granger - Hunter Improvem
GENCK GENERAL - CHECKING

BANK:	GENCK	GEN	ERAL	 CH 	ECKII	ΝG
DATE RANGE:1	2/01/20	20	THRU	12/3	1/202	20

VENDOR	I.D.	NAME	STATUS	DATE	AMOUNT	DISCOUNT	NO	STATUS	AMOUNT
2400	I-202012156037 01 530280 I-202012156038 01 510460 01 530280	GRANGER HUNTER IMP DIST GHID-2 DEC 2020 UTILITIES - WATER/OPS GHID-4 NOV 2020 UTILITIES - ADMIN	GHID-2 DI	2/16/2020 EC 2020 2/16/2020 OV 2020	26.00 821.20		001157 001157		
	01 530280 01 550280 I-202012166042 01 530280	UTILITIES - ADMIN UTILITIES - WATER/OPS UTILITIES - WW GHID-1 DEC 2020 UTILITIES - WATER/OPS	GHID-4 NO	OV 2020 OV 2020	92.77 53.00 117.00		001157	-	1,109.97
4704	I-9868454923 01 510470 01 510440	VERIZON WIRELESS NOV 2020 CELL PHONE & EQUIPME TELEPHONE COMPUTER SUPPLIES/EQUIPMENT	OCT 2019	CELL PHONE	3,065.12 49.99		001158		3,115.11
0001	I-T1 202012226050 01 23010	US TREASURY FEDERAL WITHHOLDING FEDERAL W/H & MEDICARE PAYABL		2/22/2020 WITHHOLDING	15,135.95		001159		
	I-T4 202012226050 01 23010 01 500150	MEDICARE WITHHOLDING FEDERAL W/H & MEDICARE PAYABL MEDICARE	D 1: EMEDICARE	2/22/2020	15,135.95 2,581.23 2,581.23		001159	20	0,298.41
2532	I-HSB202012226050 01 22090 01 500130	HEALTHEQUITY INC HEALTH SAVINGS ACCOUNT CAFETERIA PLAN PAYABLE HEALTH INSURANCE	D 1: HEALTH SI HEALTH SI	2/22/2020 AVINGS ACCOU AVINGS ACCOU	3,633.29 4,625.00		001160	8	8,258.29
4640	I-2DC202012226050	UTAH RETIREMENT SYSTEMS TIER 2 DEFINED CONTRIBUTION	D 1:	2/22/2020			001161		
	01 500110 I-2HY202012226050	STATE RETIREMENT PLAN	TIER 2 D	EFINED CONTR 2/22/2020	574.00		001161		
	01 500110 I-45%202012226050	STATE RETIREMENT PLAN 457 CONTRIBUTION %	TIER 2 H	YBRID CONTRI	11,837.84		001161		
	01 22040 I-457202012226050	RETIREMENT CONTRIB PAYABLE 457 CONTRIBUTION AMOUNT	457 CONT	RIBUTION % 2/22/2020	307.71		001161		
	01 22040 I-4K2202012226050	RETIREMENT CONTRIB PAYABLE 401(K) \$ TIER 2 EMP CONTRIB	457 CONT	RIBUTION AMO 2/22/2020	90.00		001161		
	01 22040 I-4KP202012226050	RETIREMENT CONTRIB PAYABLE 401(K) % CONTRIBUTION AMOUNT	D 1:	TIER 2 EMP 2/22/2020	20.00		001161		
	01 22040 I-DC4202012226050	RETIREMENT CONTRIB PAYABLE TIER 2 DC 401K	D 1:	CONTRIBUTIO 2/22/2020	152.10		001161		
	01 500110 I-HY4202012226050 01 500110	STATE RETIREMENT PLAN TIER 2 HYBRID 401K STATE RETIREMENT PLAN	TIER 2 DO	2/22/2020 XPRID 401F	858.00 666.79		001161		
	01 500110 I-RT2202012226050 01 22040	TIER 2 ROTH IRA CONTRIB AMOUN' RETIREMENT CONTRIB PAYABLE	T D 1:	2/22/2020	450.00		001161		
	I-RTH202012226050 01 22040	ROTH IRA CONTRIBUTION AMNT	D 1:	2/22/2020 CONTRIBUTIO	330.00		001161		
	I-T24202012226050	TIER 2 - 457 CONTRIB	D 1	2/22/2020	550.00		001161		

A/P HISTORY CHECK REPORT

VENDOR SET: 01 Granger - Hunter Improvem BANK: GENCK GENERAL - CHECKING DATE RANGE:12/01/2020 THRU 12/31/2020

VENDOR	I.D.	NAME	STATUS	CHECK DATE	AMOUNT	DISCOUNT	CHECK NO	CHECK STATUS	CHECK AMOUNT
4640	I-T24202012226050 01 22040 I-USR202012226050 01 500110	UTAH RETIREMENT SYSTEMCONT TIER 2 - 457 CONTRIB RETIREMENT CONTRIB PAYABLE UT STATE RET CONTRIBUTION STATE RETIREMENT PLAN	TIER 2 D	12/22/2020 - 457 CONTRIB 12/22/2020 E RET CONTRIB	5.00 17,915.62		001161	33	3,207.06
2400	I-202012296056 01 530280 01 550280 I-202012296057 01 510460 01 530280	GRANGER HUNTER IMP DIST GHID-3 DEC 2020 UTILITIES - WATER/OPS UTILITIES - WW GHID-4 DEC 2020 UTILITIES - ADMIN UTILITIES - WATER/OPS	GHID-3 GHID-3 D GHID-4	12/30/2020 DEC 2020 DEC 2020 12/30/2020 DEC 2020 DEC 2020	117.00 53.00 801.76 92.77		001162		
1	01 550280	UTILITIES - WW		DEC 2020	53.00			-	1,117.53
1	I-202005185760	R & S DRILLING, ,FIRE HYD RFD	V	5/20/2020			120582		616.84
1	M-CHECK	R & S DRILLING, UNPOS' R & S DRILLING, UNPOS'		12/09/2020			120582		616.84CR
1	I-202011256005 01 43099	MCMANUS CONSTRUCTION, ,FH REF MISC INCOME		12/02/2020 CONSTRUCTION	1,486.08		121519	-	1,486.08
1	I-202011256006 01 43099	AMERICOM TECHNOLOGY, ,FH REF MISC INCOME		12/02/2020 M TECHNOLOGY,	734.59		121520		734.59
1	I-202011306007 01 43099	JOHANSEN INTERIORS, ,FR HY REF MISC INCOME		12/02/2020 N INTERIORS,:	644.58		121521		644.58
1	I-202011306008 01 43099	ICO CONSTRUCTION, ,FIRE HY REF MISC INCOME		12/02/2020 STRUCTION,:,F	885.26		121522		885.26
1	I-202011306011 01 520920-20E	BRIGHTON CANAL COMPANY, LLC, , PIONEER WWPS REPLACEMENT		12/02/2020 N CANAL COMPA	20,000.00		121523	20	0,000.00
1069	I-202012016016 01 510430	ADAMS, MARY ON CALL TRAINING REFRESHMENTS GENERAL ADMINISTRATIVE		12/02/2020 TRAINING REF	53.04		121524		53.04

PAGE:

1/12/2021 10:37 AM A/P HISTORY CHECK REPORT PAGE:

CHECK

CHECK CHECK

CHECK

VENDOR	I.D.	NAME	STATUS DATE	AMOUNT	DISCOUNT NO	STATUS AMOUNT
1087	I-7263 01 520920-20N	APCO INC SCADA Master Plan SCADA MODIFICATIONS/UPGRADES	R 12/02/2020 SCADA Master Plan	9,705.00	121525	9,705.00
1403	I-INV3180	AZTECA SYSTEMS, LLC CITYWORKS ANNUAL RENEWAL COMPUTER SUPPLIES/EQUITEMENT	R 12/02/2020	EN 35,000.00	121526	35,000.00
1680	I-SP36567 01 570230 01 570230 01 570230	CENTURY EQUIPMENT CO OUTRIGGER PADS #42 & 44 VEHICLE MAINT & FUEL - VEH	R 12/02/2020 BACKHOE TEETH STAB PADS - BACKHOI SMART KEYS	209.50 736.32 118.00	121527	
	01 570230	VEHICLE MAINT & FUEL - VEH VEHICLE MAINT & FUEL - VEH STARTER MOTOR & RELAY VEHICLE MAINT & FUEL - VEH VEHICLE MAINT & FUEL - VEH VEHICLE MAINT & FUEL - VEH	SURCHARGE	3 80	121527	1,457.59
1726	I-202011306010 01 510490	CLARK, STEVE 2020 SAFETY BOOT REIMB SAFETY EXPENSE	R 12/02/2020 2020 SAFETY BOOT RE	EI 100.00	121528	100.00
	I-CLA202011105988 01 22050 I-CLA202011236002 01 22050 I-CLP202011105988 01 22050 I-CLP202011236002 01 22050	COLONIAL LIFE & ACCIDENT INSU COLONIAL LIFE INS AFTER TAX HEALTH INSURANCE PAYABLE COLONIAL LIFE INS AFTER TAX HEALTH INSURANCE PAYABLE COLONIAL LIFE INS PRETAX HEALTH INSURANCE PAYABLE COLONIAL LIFE INS PRETAX HEALTH INSURANCE PAYABLE	COLONIAL LIFE INS A	AF 62.46	121529	241.98
	I-0485120 01 570230 01 570230 01 570230 01 570230 01 570230 01 570230 01 570230 I-0485121 01 570230 I-0485124 01 510230 I-0485353	VEHICLE MAINT & FUEL - VEH VEHICLE MAINT & FUEL - VEH VEHICLE MAINT & FUEL - VEH	FFF5319 FLF14000NN FLF17519 FLF691 BB7238 FRPH2FP R 12/02/2020 RAGS R 12/02/2020	6.89 14.36 47.11 83.99 17.49 3.65 3.16 110.64 208.50	121530 121530 121530 121530	

A/P HISTORY CHECK REPORT

PAGE:

1/12/2021 10:37 AM
VENDOR SET: 01 Granger - Hunter Improvem

BANK:	GENCK	GENERAL	- CHECKING
DATE RANGE	:12/01/2	020 THRU	12/31/2020

VENDOR	I.D.	NAME	STATUS	CHECK DATE	AMOUNT	DISCOUNT	CHECK NO	CHECK STATUS	CHECK AMOUNT
	I-0485353	BACKHOE FILTER VEHICLE MAINT & FUEL - VEH		2/2020 e Filter	6.32 14.88 82.50		121530 121530		599.49
1945	I-202011306009 01 510470	DEX YP NOV 2020 ADVERTISING CHARGE TELEPHONE	R 12/0 NOV 2020 AD	2/2020 VERTISING	135.00		121531		135.00
2663	I-SLC105403 01 510450		R 12/0 CLAIM/B LLO		456.20		121532		456.20
2734	I-0138265 01 520920-20B	J-U-B ENGINEERS, INC. 20B:RUSHTON WTR TRTMT PLT/PROPRUSHTON WATER TREATMENT PLANT			30,249.57		121533	30	0,249.57
	I-1523 01 520920-19F I-1524 01 520920-18K I-1525 01 520920-19C	JACQUES & ASSOCIATES 19F:3600 W WATERLINE/PROFESSION 3600 WEST WATERLINE 18K:PRINTERS ROW WTRLN REPLACE PRINTERS ROW WATERLINE REPLACE 19C:2200 W WATERLINE/PROFESSION 2200 W WATERLINE PROJECT	19F:3600 W E R 12/0 E18K:PRINTER O R 12/0	WATERLINE 2/2020 S ROW WTR 2/2020	4,101.64 2,001.72 2,924.00		121534 121534 121534	·	9,027.36
2772	I-202012016013 01 510430 01 510430		N R 12/0 STAFF MEETI HEALTHY LIV	NG REFRES	81.33 31.98		121535		113.31
	C-202012016015 01 500170 I-LSP202011105988 01 22061 I-LSP202011236002 01 22061	LEGAL SHIELD PAYABLE LEGAL SHIELD PAYABLE LEGAL SHIELD PAYABLE	LEGAL SHIEL	G ADJ 2/2020 D PAYABLE 2/2020	0.07CR 102.65 102.65		121536 121536 121536		205.23
3210	I-S103746761.001 01 560210	MOUNTAINLAND SUPPLY COMPANY HANDHELD REPAIR REPAIR SUPPLIES - METER	R 12/0 HANDHELD RE		580.33		121537		580.33

1/12/2021 10:37 AM A/P HISTORY CHECK REPORT

CHECK

PAGE:

CHECK

CHECK

CHECK

VENDOR SET: 01 Granger - Hunter Improvem

BANK:	GENCK	GENERAL	- CHECKING
DATE RANGE:	12/01/20	20 THRU	12/31/2020

VENDOR	I.D.	NAME	STATUS	DATE	AMOUNT	DISCOUNT	NO NO	STATUS	AMOUNT
3215	I-INV5776 01 510220	MOUNTAIN VALLEY MECHANICAL AIR HAND/DAMPER/ACTUATOR MAIN BUILDING & GROUNDS	T R 12/0 AIR HAND/DA		280.00		121538		280.00
3245	I-778939 01 510520	NATIONAL BENEFIT SERVICES LLC NOV 2020 COBRA PROFESSIONAL CONSULTING	R 12/0 NOV 2020 CC		72.80		121539		72.80
	I-854461-0 01 510410 I-854461-1	OFFICE PRODUCTS DEALER Whiteboards OFFICE SUPPLIES/PRINTING Whiteboards	R 12/0 Whiteboards R 12/0	3	849.00		121540 121540		
	01 510410	OFFICE SUPPLIES/PRINTING	Whiteboards	;	150.00		121010		999.00
3790	I-6695-706194 01 510440	ROYAL WHOLESALE ELECTRIC FALCON ST PRV/WIRE COMPUTER SUPPLIES/EQUIPMENT	R 12/0 FALCON ST F)2/2020 PRV/WIRE	72.37		121541		72.37
3980	I-8180934222 01 510430	SHRED-IT USA NOV 2020 DOCUMENT SHREDDING GENERAL ADMINISTRATIVE	R 12/0 NOV 2020 DC		76.71		121542		76.71
	I-202012016012 01 500170	UNUM LIFE INSURANCE CO OF AMER DEC 2020 LTC PREMIUM PAYMENT LIFE/LTD/LTC INSURANCE	R 12/0 DEC 2020 LT	C PREMIUM	202.35		121543		
	I-UNM202010275965 01 22060	LONG TERM CARE ER OTHER INSURANCE PAYABLE	R 12/0 LONG TERM C	CARE ER	1.75		121543		
	I-UNM202011105988 01 22060	LONG TERM CARE ER OTHER INSURANCE PAYABLE	R 12/0 LONG TERM C	02/2020 CARE ER	1.75		121543		
	I-UNM202011236002 01 22060	LONG TERM CARE ER OTHER INSURANCE PAYABLE	R 12/0 LONG TERM C		1.75		121543		207.60
4938	I-105929 01 510220	WINGFOOT CORPORATION DEC 2020 JANITORIAL SVCS BUILDING & GROUNDS	R 12/0 DEC 2020 JA		1,889.00		121544	1	.,889.00
1106	I-AAX202011236002 01 22050	AFLAC GROUP INSURANCE AFLAC GROUP INS AFTER TAX HEALTH INSURANCE PAYABLE	R 12/0 AFLAC GROUP		39.77		121545		
	I-AAX202012086023	AFLAC GROUP INS AFTER TAX	R 12/0	08/2020			121545		
	01 22050 I-AGP202011236002	HEALTH INSURANCE PAYABLE AFLAC GROUP INS PRE TAX		08/2020	39.77		121545		
	01 22050 I-AGP202012086023	HEALTH INSURANCE PAYABLE AFLAC GROUP INS PRE TAX	AFLAC GROUP R 12/0	08/2020	82.33		121545		
	01 22050	HEALTH INSURANCE PAYABLE	AFLAC GROUP	' INS PRE	82.33				244.20

1064

I-0002218280

01 510220

A/P HISTORY CHECK REPORT

10

121554

262.20

1/12/2021 10:37 AM PAGE: VENDOR SET: 01 Granger - Hunter Improvem BANK: GENCK GENERAL - CHECKING DATE RANGE:12/01/2020 THRU 12/31/2020

VENDOR	I.D.	NAME	STATUS	CHECK DATE	AMOUNT	DISCOUNT	CHECK NO	CHECK STATUS	CHECK AMOUNT
1725	I-CS2202012086023 01 22080	CHILD SUPPORT SERVICES CASE #C001446501 GARNISHMENT PAYABLE	R 12/ CASE #C001		84.46		121546		84.46
1725	I-CS3202012086023 01 22080	CHILD SUPPORT SERVICES CASE #C001355847 GARNISHMENT PAYABLE	R 12/ CASE #C001		172.62		121547		172.62
2902	I-G07202012086023 01 22080	KIRK A CULLIMORE CIVIL NO 190402707 GARNISHMENT PAYABLE	R 12/ CIVIL NO 1	08/2020 90402707	315.94		121548		315.94
4650	I-T2 202011105988 01 23020 I-T2 202011236002	UTAH STATE TAX COMMISSION STATE WITHHOLDING STATE W/H PAYABLE STATE WITHHOLDING	R 12/ STATE WITH R 12/	HOLDING 08/2020	8,075.03		121549 121549		6 500 51
4870	01 23020 I-202012086025 01 22040	STATE W/H PAYABLE WELLS FARGO ADVISORS 401(K) LOAN PAYMENT - LM2 RETIREMENT CONTRIB PAYABLE	STATE WITH R 12/ 401(K) LOA	08/2020	8,513.68 299.87		121550	10	6,588.71
	I-4K%202012036017 01 500120 I-4K%202012086023 01 22040	401(K) CONTRIBUTIONS 401K PLAN EXPENSE 401(K) CONTRIBUTIONS RETIREMENT CONTRIB PAYABLE	R 12/ 401(K) CON	08/2020 TRIBUTIONS 08/2020	219.08		121550 121550		
	01 500120 I-LMS202012086023 01 22040	401K PLAN EXPENSE 401(K) LOAN PAYMENT RETIREMENT CONTRIB PAYABLE	401 (K) CON R 12/ 401 (K) LOA	08/2020	21,095.05		121550	23	3,490.07
1	I-202005185760 01 43099	R & S DRILLING, ,FIRE HYD RFD MISC INCOME	R 12/ R & S DRIL	10/2020 Rei: LING,:,FIR	ssue 616.84		121551		616.84
1	I-202012036019 01 43099	FIBERTEL, ,FR HYD REFUND MISC INCOME	R 12/ FIBERTEL,:		1,203.25		121552	<u>.</u>	1,203.25
1	I-202012086020 01 510490	DANIEL BARBOSA, ,2020 BOOT REI SAFETY EXPENSE	R 12/ DANIEL BAR	10/2020 BOSA,:,202	100.00		121553		100.00

R 12/10/2020

DEC 2020 MONTHLY CHA

262.20

ACE RECYCLING & DISPOSAL

DEC 2020 MONTHLY CHARGES

BUILDING & GROUNDS

1/12/2021 10:37 AM
VENDOR SET: 01 Granger - Hunter Improvem A/P HISTORY CHECK REPORT

CHECK

PAGE:

CHECK

CHECK

11

CHECK

BANK:	GENCK	GENERAL	- CHECKING
DATE RANGE:	12/01/20	20 THRU	12/31/2020

VENDOR		NAME	STATUS	DATE	AMOUNT	DISCOUNT	NO	STATUS	AMOUNT
1210	01 550210 01 550210 01 510430 01 510440 01 510480 01 510410 01 510440 01 530210 01 510220 01 510220 01 510220 01 510440	AMERICAN EXPRESS NOV 2020 PURCHASES AMEX/MC PAYABLE TRAINING & EDUCATION - ADM A/R - OTHER REPAIR SUPPLIES - WW REPAIR SUPPLIES - WW GENERAL ADMINISTRATIVE COMPUTER SUPPLIES/EQUIPMENT TRAINING & EDUCATION - ADM TRAINING & EDUCATION - ADM OFFICE SUPPLIES/PRINTING COMPUTER SUPPLIES/EQUIPMENT REPAIR SUPPLIES/EQUIPMENT REPAIR SUPPLIES - CONST BUILDING & GROUNDS OFFICE SUPPLIES/PRINTING BUILDING & GROUNDS COMPUTER SUPPLIES/PRINTING OFFICE SUPPLIES/PRINTING	PHOTOCELLS/C LIGHT BULBS ASSP MEMBERS BATTERIES/4C AWWA CONF RE WST WTR CERT CALENDARS LAPTOP KEYBO WELL REPAIRS FLOOR MARKIN CALENDARS MICROWAVE KI ZOOM MEETING	SHIP/N FA G JETPACK GFUND C EXAM FE DARDS/PWR GIG TAPE GI/KITCHE GS RENEW/6 E LIES GUPPLIES	95.22 163.17 235.00 14.84 243.30CR 50.00 78.89 57.62 492.00 40.72 20.38 13.91 214.40		121555	44	1, 806.79
1412	I-202012086024 01 510480	BAILEY, IAN REIMB TUITION/WGU 2020 TRAINING & EDUCATION - ADM	R 12/10 REIMB TUITIO)/2020 DN/WGU 20	1,165.00		121556		,165.00
		BATTERY SYSTEMS INC UNIT 37 AND 4 BATTERY VEHICLE MAINT & FUEL - VEH VEHICLE MAINT & FUEL - VEH)/2020 TERY CRY	85.15 49.90		121557		135.05
1465	I-19C:NO 3 01 520920-19C	BLACK SHEEP OILFIELD SVCS, LLC PMT 3/19C:2200 W WATERLINE 2200 W WATERLINE PROJECT	C R 12/10 PMT 3/19C:22	0/2020 200 W WAT	250,729.04		121558	250	,729.04
1525		BRADY INDUSTRIES OF UTAH LLC JANITORIAL SUPPLIES BUILDING & GROUNDS			300.15				300.15

A/P HISTORY CHECK REPORT

PAGE:

12

VENDOR	I.D.	NAME	STATUS	CHECK DATE	AMOUNT	DISCOUNT	CHECK NO	CHECK STATUS	CHECK AMOUNT
1570	I-1142 01 510430	BREW 2 YOU LLC HOLIDAY CATERING GENERAL ADMINISTRATIVE	R HOLIDAY	12/10/2020 CATERING	686.76		121560		686.76
1650	I-4415403 01 510440 I-4683368 01 510440	CDW GOVERNMENT LLC Replacement laptop for GM COMPUTER SUPPLIES/EQUIPMENT Replacement laptop for GM COMPUTER SUPPLIES/EQUIPMENT	R Replace R Replace	12/10/2020 ement laptop f 12/10/2020 ement laptop f	2,163.31 168.26		121561 121561	:	2,331.57
1710	I-9233	CHAMBERWEST LEADERSHIP INST/BALLARD	V						950.00
1710	M-CHECK	CHAMBERWEST UNPOS	T V	12/16/2020			121562		950.00CR
1725.5	I-4069313563 01 510220	CINTAS CORPORATION MATS BUILDING & GROUNDS	R MATS		119.24				119.24
1845	I-0486803 01 550210	CRUS OIL, INC. Muffin Monster filters REPAIR SUPPLIES - WW	R Muffin	12/10/2020 Monster filte	93.84		121564		93.84
1922		DAWSON INFRASTRUCTURE SOLUTION Bolts for CCTV tractor TOOLS & SUPPLIES - WW TOOLS & SUPPLIES - WW							74.52
1959	I-202012086026 01 510440	DISH DEC 2020 MONTHLY CHARGES COMPUTER SUPPLIES/EQUIPMENT							65.56
1980	I-202012086029 01 530280 01 530280 01 550280 01 550280 01 550280 01 530280 01 530280 01 530280 01 530280 01 530280 01 530280 01 530280 01 530280 01 530280 01 530280	DOMINION ENERGY NOV 2020 MONTHLY CHARGES UTILITIES - WATER/OPS UTILITIES - WW UTILITIES - WW UTILITIES - WW UTILITIES - WW UTILITIES - WATER/OPS UTILITIES - WATER/OPS UTILITIES - WATER/OPS UTILITIES - WATER/OPS UTILITIES - WW UTILITIES - WW UTILITIES - WW UTILITIES - WATER/OPS	R 3222 S 2320 S 2911 WH 4555 S 6000 W 4092 S 1285 W 1540 W 2151 W 2390 S 4500 S 6525 W	12/10/2020 CULTURAL CENT 1600 W HISTLING LN 6000 W 2920 S 2200 W 2320 S 3100 S 3100 S 3100 S 3600 W 4800 W REAR 4100 S	40.17 47.73 7.65 130.05 37.61 140.88 14.68 101.21 550.36 180.78 1,241.36 46.10 138.92		121567		

1/12/2021 10:37 AM A/P HISTORY CHECK REPORT PAGE:

CHECK

13

CHECK

445.59

CHECK

CHECK

VENDOR SET: 01 Granger - Hunter Improvem BANK: GENCK GENERAL - CHECKING DATE RANGE:12/01/2020 THRU 12/31/2020

01 530210

REPAIR SUPPLIES - CONST

VENDOR	I.D.	NAME	STATUS	DATE	AMOUNT	DISCOUNT	NO	STATUS	AMOUNT
1980	I-202012086029 01 530280	DOMINION ENERGY CONT NOV 2020 MONTHLY CHARGES UTILITIES - WATER/OPS	R 12/1 3745 S 1000	0/2020 W WH #8	65.60		121567		2,743.10
2102	I-FBN4102252 01 510235	VEHICLE LEASE	UNIT 7 LEAS UNIT 16 LEA UNIT 22 LEA UNIT 32 LEA UNIT 32 MAI UNIT 33 LEA UNIT 37 LEA UNIT 37 LEA UNIT 50 LEA UNIT 50 LEA UNIT 30 MAI UNIT 14 LEA UNIT 14 LEA UNIT 54 LEA UNIT 57 LEA UNIT 58 LEA UNIT 58 LEA UNIT 58 LEA UNIT 57 LEA UNIT 57 LEA	E CHARGES SE CHARGE SE CHARGE SE CHARGE NT CHARGE SE CHARGE E CHARGE SE CHARGE	532.29 572.38 572.38 572.12 2,071.78 8.00 540.01 500.16 521.55 829.19 540.01 995.67 8.00 621.10 731.33 684.80 712.53 289.09 2,052.07 623.32 533.84 533.84 533.84 616.91 541.91		121568	1	7,248.60
2184.1	I-UTSAL69002 01 510490 I-UTSAL69240	FASTENAL COMPANY PPE VENDING SUPPLIES SAFETY EXPENSE PPE VENDING SUPPLIES SAFETY EXPENSE	R 12/1 PPE VENDING R 12/1	0/2020 SUPPLIES 0/2020	580.41		121569 121569		
	01 510490	SAFETY EXPENSE	PPE VENDING	SUPPLIES	96.25				676.66
2380	I-9721782382 01 530210 I-9722353530	GRAINGER INC HVAC Repairs REPAIR SUPPLIES - CONST	R 12/1 HVAC Repair	0/2020 s	148.53		121570		
	I-9722353530	HVAC Repairs	R 12/1	0/2020	207.06		121570		445 EQ

HVAC Repairs

UTAH MEDIA GROUP

I-0001304716-01 DEC 2020/PUBLIC NOTICE R 12/10/2020

01 510500 LEGAL EXPENSE DEC 2020/PUBLIC NOTI 57.08

1/12/2021 10:37 AM A/P HISTORY CHECK REPORT VENDOR SET: 01 Granger - Hunter Improvem

BANK: GENCK GENERAL - CHECKING

DATE RANGE:12/01/2020 THRU 12/31/2020

3119

CHECK CHECK CHECK CHECK CHECK NAME STATUS DATE AMOUNT DISCOUNT NO STATUS AMOUNT VENDOR I.D. GS TRACKME LLC

I-8137 DEC 2020 GPS TRACKING SERVICE R 12/10/2020 121571

01 510440 COMPUTER SUPPLIES/EQUIPMENT DEC 2020 GPS TRACKIN 1,049.60 2443 1,049.60 HARRINGTON INDUSTRIAL PLASTICS

I-020C4270 WELL 17/LEVEL TRANSMITTER R 12/10/2020 121572

01 510440 COMPUTER SUPPLIES/EQUIPMENT WELL 17/LEVEL TRANSM 308.32 2511 308.32 | HOME DEPOT CREDIT SERVICES | R | 12/10/2020 | 1530210 | REPAIR SUPPLIES - CONST | SPRINKLER ACCESSORIE | 18.49 | 18.49 | 18.49 | 18.49 | 18.49 | 18.49 | 18.49 | 18.49 | 18.49 | 18.49 | 18.49 | 18.49 | 18.49 | 18.49 | 18.49 | 18.49 | 18.49 | 18.49 | 18.49 | 18.49 | 18.49 | 18.49 | 18.49 | 18.49 | 18.49 | 18.49 | 18.49 | 18.49 | 18.49 | 18.49 | 18.49 | 18.49 | 18.49 | 18.49 | 18.49 | 18.49 | 18.49 | 18.49 | 18.49 | 18.49 | 18.49 | 18.49 | 18.49 | 18.49 | 18.49 | 18.49 | 18.49 | 18.49 | 18.49 | 18.49 | 18.49 | 18.49 | 18.49 | 18.49 | 18.49 | 18.49 | 18.49 | 18.49 | 18.49 | 18.49 | 18.49 | 18.49 | 18.49 | 18.49 | 18.49 | 18.49 | 18.49 | 18.49 | 18.49 | 18.49 | 18.49 | 18.49 | 18.49 | 18.49 | 18.49 | 18.49 | 18.49 | 18.49 | 18.49 | 18.49 | 18.49 | 18.49 | 18.49 | 18.49 | 18.49 | 18.49 | 18.49 | 18.49 | 18.49 | 18.49 | 18.49 | 18.49 | 18.49 | 18.49 | 18.49 | 18.49 | 18.49 | 18.49 | 18.49 | 18.49 | 18.49 | 18.49 | 18.49 | 18.49 | 18.49 | 18.49 | 18.49 | 18.49 | 18.49 | 18.49 | 18.49 | 18.49 | 18.49 | 18.49 | 18.49 | 18.49 | 18.49 | 18.49 | 18.49 | 18.49 | 18.49 | 18.49 | 18.49 | 18.49 | 18.49 | 18.49 | 18.49 | 18.49 | 18.49 | 18.49 | 18.49 | 18.49 | 18.49 | 18.49 | 18.49 | 18.49 | 18.49 | 18.49 | 18.49 | 18.49 | 18.49 | 18.49 | 18.49 | 18.49 | 18.49 | 18.49 | 18.49 | 18.49 | 18.49 | 18.49 | 18.49 | 18.49 | 18.49 | 18.49 | 18.49 | 18.49 | 18.49 | 18.49 | 18.49 | 18.49 | 18.49 | 18.49 | 18.49 | 18.49 | 18.49 | 18.49 | 18.49 | 18.49 | 18.49 | 18.49 | 18.49 | 18.49 | 18.49 | 18.49 | 18.49 | 18.49 | 18.49 | 18.49 | 18.49 | 18.49 | 18.49 | 18.49 | 18.49 | 18.49 | 18.49 | 18.49 | 18.49 | 18.49 | 18.49 | 18.49 | 18.49 | 18.49 | 18.49 | 18.49 | 18.49 | 18.49 | 18.49 | 18.49 | 18.49 | 18.49 | 18.49 | 18.49 | 18.49 | 18.49 | 18.49 | 18.49 | 18.49 | 18.49 | 18.49 | 18.49 | 18.49 | 18.49 | 18.49 | 18.49 | 18.49 | 18.49 | 18.49 | 18.49 | 18.49 | 18.49 | 18.49 | 18.49 | 18.49 | 18.49 | 18.49 | 18.49 | 18.49 | 18.49 | 18.49 | 18.49 | 18.49 | 18.49 | 18.49 | 18.49 | 18.49 | 18.49 | 18.49 | 18.49 | 18.49 | 18.49 | 18.49 | 18.49 | 18. 2590 121573 1,331.89 INDUSTRIAL SAFETY EQUIPMENT, L

I-2020-20431 PPE/HIP BOOTS R 12/10/2020

01 510490 SAFETY EXPENSE PPE/BOOTS 2637 104.20 121574 104.20 2844 19,748.20 H W LOCHNER, INC I-17689-02 20K:4700 S WTRLN RPLC 5600 W/P R 12/10/2020 121576 01 520920-20K 4700 S Wtrln Rplc 5600 W Inter20K:4700 S WTRLN RPL 20,907.82 3007 20,907.82

PAGE:

121577

3790

3935

I-6695-705963

01 510220

01 510440

I-514080

VENDOR SET: 01 Granger - Hunter Improvem

BANK: GENCK GENERAL - CHECKING DATE RANGE: 12/01/2020 THRU 12/31/2020

A/P HISTORY CHECK REPORT

ROYAL WHOLESALE ELECTRIC

SCOTT R HALE PLUMBING CAFETERIA SINK CLOG

BUILDING & GROUNDS

COMPUTER SUPPLIES/EQUIPMENT MISC WIRE

MISC WIRE

STATUS AMOUNT DISCOUNT VENDOR I.D. NAME DATE NO STATUS AMOUNT 3404 PACE, JOSHUA R 12/10/2020 2020 BOOT DEIMDURG I-202012096031 121578 2020 BOOT REIMBURSEMENT 2020 BOOT REIMBURSEM 01 510490 100.00 100.00 SAFETY EXPENSE 3464 PERRY, AARON R 12/10/2020 I-202012036018 2020 BOOT REIMBURSEMENT 121579 2020 BOOT REIMBURSEM 01 510490 SAFETY EXPENSE 100.00 100.00 3466 PERRY, RYAN R 12/10/2020 I-202012086027 2020 BOOT REIMBURSEMENT 121580 2020 BOOT REIMBURSEM 100.00 100.00 01 510490 SAFETY EXPENSE 3480 PITNEY BOWES 2020 4TH QTR LEASING POSTAGE & MAILING R 12/10/2020 2020 4TH QTR LEASING I-3312469051 121581 01 510420 410.19 410.19 3522 PRECISION POWER INC Generator Repairs I-44267 Generator Repairs
REPAIR SUPPLIES - CONST R 12/10/2020 121582 763.20 01 530210 Generator Repair I - 44303R 12/10/2020 121582 Generator Repairs Generator Repair Generator Repairs 01 530210 01 530210 REPAIR SUPPLIES - CONST 1,045.97 344.82 REPAIR SUPPLIES - CONST I - 44304121582 Generator Repairs R 12/10/2020 01 530210 850.73 REPAIR SUPPLIES - CONST Generator Repair R 12/10/2020 I-44305 121582 Generator Repairs 01 530210 REPAIR SUPPLIES - CONST Generator Repair 1,367.32 4,372.04 3548.1 PROJECT ENGINEERING CONSULTANT I-22274 18B:4100 S WTRLINE/PROF SVC R 12/10/2020 121583 4100 S/WEST OF BANGERTER 18B:4100 S WTRLINE/P 3,858.83 01 520920-18B 3,858.83 3550 PSOMAS I-168268 121584 19F:3600 W WATERLINE/PROFESSIO R 12/10/2020 01 520920-19F 3600 WEST WATERLINE 19F:3600 W WATERLINE 3,713.75 3,713.75

R 12/10/2020

R 12/10/2020

CAFETERIA SINK CLOG 159.00

166.81

CHECK

PAGE:

CHECK

166.81

159.00

CHECK

CHECK

121585

121586

I-202012156039

01 43099

A/P HISTORY CHECK REPORT

16

PAGE:

121596

748.46

DRILL RITE,

FIRE HYD REFUND MISC INCOME

VENDOR SET: 01 Granger - Hunter Improvem BANK: GENCK GENERAL - CHECKING DATE RANGE:12/01/2020 THRU 12/31/2020

VENDOR	I.D.	NAME	STATUS	CHECK DATE	AMOUNT	DISCOUNT	CHECK NO	CHECK STATUS	CHECK AMOUNT
4248	I-108150 01 510440	STREAMLINE DEC 2020 WEBSITE HOSTING COMPUTER SUPPLIES/EQUIPMENT	R 12/1 DEC 2020 WE	0/2020 BSITE HOS	550.00		121587		550.00
	I-52994 01 510420 I-52995 01 510420	THE DATA CENTER NOV 2020 FULL SERVICE PRINTING POSTAGE & MAILING NOV 2020 POSTAGE & HANDLING POSTAGE & MAILING	G R 12/1 NOV 2020 FU R 12/1 NOV 2020 PC	LL SERVIC .0/2020	3,164.31 8,522.45		121588 121588	11	L , 686.76
4405	I-0062456-IN 01 510230 01 510230 01 510230	THOMAS PETROLEUM FUEL RIDGLELAND & PLANT VEHICLE FUEL - ADM VEHICLE FUEL - ADM VEHICLE FUEL - ADM	R 12/1 FUEL RIDGLE FUEL PLANT FUEL RIDGLE	LAND	1,863.55 874.20 1.89		121589	2	2,739.64
4587	I-128908 01 570230	UTAH COMMUNICATIONS, INC RADIOS MOVED TO NEW UNITS VEHICLE MAINT & FUEL - VEH	R 12/1 RADIOS MOVE		208.45		121590		208.45
4703.1	I-4682555 01 510470	VERACITY NETWORKS, LLC NOV 2020 LAND LINE/INTERNET TELEPHONE	R 12/1 NOV 2020 LA		2,601.24		121591	2	2,601.24
4899	I-2100749-00 01 530210	WESTERN WATER WORKS SUPPLY COM Water Valve Boxes REPAIR SUPPLIES - CONST	M R 12/1 Water Valve		2,196.00		121592	2	2,196.00
4910	I-PS001066402 01 530210	WHEELER MACHINERY CO Generator Repair REPAIR SUPPLIES - CONST	R 12/1 Block Heate		738.60		121593		738.60
4995	I-547722 01 510520	WORKFORCE QA RANDOM EMPLOYEE DRUG TESTING PROFESSIONAL CONSULTING	R 12/1 RANDOM EMPI		220.00		121594		220.00
1	I-202012106035 01 43099	CAZIER EXCAVATION, ,FR HYD RFD MISC INCOME	R 12/1 CAZIER EXCA		161.68		121595		161.68

R 12/16/2020

DRILL RITE,:,FIRE HY

1845

I-0487762

01 550240

1/12/2021 10:37 AM A/P HISTORY CHECK REPORT

CRUS OIL, INC.

VENDOR SET: 01 Granger - Hunter Improvem BANK: GENCK GENERAL - CHECKING DATE RANGE:12/01/2020 THRU 12/31/2020

CHECK CHECK CHECK CHECK STATUS DATE AMOUNT DISCOUNT NO STATUS AMOUNT VENDOR I.D. NAME FLEETWASH INC, I-202012156040 ,FIRE HYD REF R 12/16/2020 01 43099 MISC INCOME FLEETWASH INC,:,FIRE 589.82 121597 589.82 ALPINE SUPPLY 1160 I-242277 01 560210 01 560210 01 560210 BOLTS FOR LARGE METERS R 12/16/2020 REPAIR SUPPLIES - METER 5/8-11X2 3/4 HHCS S. REPAIR SUPPLIES - METER 5/8 FW SAE SS REPAIR SUPPLIES - METER 5/8-11 HEX NUT 316 S 121598 65.22 17.59 48.79 131.60 1298 ARLINGTON SALES AND RENTAL LLC I-20339 Crane Safety Training R 12/16/2020 121599 01 510480 TRAINING & EDUCATION - ADM Crane Safety Trainin 2,400.00 2,400.00 1610 CARDWELL DISTRIBUTING oil for Muffin Monsters R 12/16/2020
REPAIR SUPPLIES - WW Hydraulic oil for Mu 856.95 I-0703886-IN 01 550210 121600 856.95 1625 CARSON ELEVATOR, LLC WWPS elevator inspection R 12/16/2020
REPAIR SUPPLIES - WW WWPS elevator inspec 973.40 I-J60270 01 550210 121601 973.40 I-202012106034 01 580310 01 580340 01 580350 01 580350 01 580320 01 580380 1670 CENTRAL VALLEY WATER REC FACIL NOV 2020 INVOICE

FACILITY OPERATION - C.V. FACILITY OPERATION
PRETREATMENT FIELD - C.V. PRETREATMENT FIELD
LABORATORY - C.V. ENTITY LAB WORK
LABORATORY - C.V. NET LAB COSTS
PROJECT BETTERMENTS - C.V. MONTHLY CIP
CVW DEBT SERVICE

R 12/16/2020
S55,589.81
25,599.54
5,932.00
16,212.50
70,507.41CI
161,074.96 121602 70,507.41CR 493,901.40 1725.7 CISCO SYSTEMS I-5100376514 01 510440 DEC 2020 WEBEX EVENTS R 12/16/2020 121603 COMPUTER SUPPLIES/EQUIPMENT DEC 2020 WEBEX EVENT 113.30 01 510440 113.30 1740 COLONIAL FLAG AND SPECIALTY CO FLAG ROTATION R 12/16/2020 BUILDING & GROUNDS FLAG ROTATION I-0232795-IN 121604 97.00 97.00 01 510220

Vehicle Cleaning Supplies R 12/16/2020 TOOLS & SUPPLIES - WW Vehicle Cleaning Sup 51.93

PAGE:

121605

PAGE:

18

1/12/2021 10:37 AM A/P HISTORY CHECK REPORT VENDOR SET: 01 Granger - Hunter Improvem BANK: GENCK GENERAL - CHECKING DATE RANGE:12/01/2020 THRU 12/31/2020

VENDOR	I.D.	NAME	STATUS	CHECK DATE	AMOUNT	DISCOUNT	CHECK NO	CHECK STATUS	CHECK AMOUNT
1911	I-29250 01 510430	DATA SERVICES - SLCO DEC 2020 MONTHLY CHARGES GENERAL ADMINISTRATIVE	R 12, DEC 2020 I	/16/2020 MONTHLY CHA	25.00		121606		25.00
2070	I-19056 01 520920	ECT SALES AND SERVICE Well 16 VFD INFRASTRUCTURE PURCHASES	R 12, Well 16 V	/16/2020 FD	28,941.83		121607	28	3,941.83
2101	I-0000361405 01 510520	EMPLOYERS COUNCIL HR SUPPORT PROFESSIONAL CONSULTING	R 12. HR SUPPOR		1,697.50		121608	1	L,697.50
2380	I-9743530801 01 550210	GRAINGER INC Chain hoists for stations REPAIR SUPPLIES - WW	R 12. Chain hoi:	/16/2020 sts for sta	1,667.60		121609	1	L,667.60
2631	I-108836 01 550210	I-D ELECTRIC CO New transformer Montec REPAIR SUPPLIES - WW		/16/2020 former Mont	3,385.00		121610	3	3,385.00
2790	I-INV00829 01 520270	JORDAN VALLEY WATER CONSERVAN NOV 2020 LABORATORY SERVICES WATER TESTING FEES	R 12	/16/2020 LABORATORY	1,125.60		121611	1	1,125.60
2987	I-1256831-20201130 01 510430	LEXISNEXIS RISK SOLUTIONS NOV 2020 MINIMUM COMMITMENT GENERAL ADMINISTRATIVE	R 12,	/16/2020 MINIMUM COM	50.00		121612		50.00
3010	I-202012106033 01 550240	LOWES COMPANIES INC NOV 2020 PURCHASES TOOLS & SUPPLIES - WW	R 12.	/16/2020 ENCH	189.05		121613		189.05
3170	I-PM-INV004351 01 510430	MONSEN ENGINEERING LLC ESTIMATE TRIMBLE GPS REPAIR GENERAL ADMINISTRATIVE	R 12	/16/2020 TRIMBLE GPS	140.87		121614		140.87
3225	I-401995 01 570230	MOUNTAIN WEST TRUCK CENTER UNIT 10 COOLANT LEAK FIX VEHICLE MAINT & FUEL - VEH	R 12. UNIT 10 C	/16/2020 OOLANT LEAK	1,442.06		121615	1	L,442.06
3243	I-44-00356333 01 550210	NPW/AUTO VALUE fan belt for exhaust fan REPAIR SUPPLIES - WW	R 12,	/16/2020 for exhaust	14.86		121616		14.86

A/P HISTORY CHECK REPORT

1/12/2021 10:37 AM
VENDOR SET: 01 Granger - Hunter Improvem
BANK: GENCK GENERAL - CHECKING
DATE RANGE:12/01/2020 THRU 12/31/2020

VENDOR	I.D.	NAME	STATUS	DATE	AMOUNT	DISCOUNT	NO	STATUS	AMOUNT
3466	I-202012156041 01 510480	PERRY, RYAN REIMB CDL/TANKER ENDORSEMENT TRAINING & EDUCATION - ADM		12/16/2020 DL/TANKER END	61.00		121617		61.00
3480	I-202012106032 01 510420	PITNEY BOWES POSTAGE MACHINE POSTAGE & MAILING	R 2 POSTAGE	12/16/2020 MACHINE	450.00		121618		450.00
4000	I-19F:NO 4 01 520920-19F	SILVER SPUR CONSTRUCTION PMT 4/19F:3600 WEST WATERLINE 3600 WEST WATERLINE		12/16/2020 9F:3600 WEST	369,635.50		121619	369	9,635.50
4100	I-ARV/46201439 01 570240	SNAP-ON INDUSTRIAL DIV OF IDST SNAPON DIAGNOSTIC UPGRADE TOOLS - VEH	R 1	12/16/2020 DIAGNOSTIC UP	588.64		121620		588.64
4510	I-000037Y34X500 01 570230	UNITED PARCEL SERVICE SHIPPING/K ROBISON VEHICLE MAINT & FUEL - VEH	R SHIPPING	12/16/2020 G/K ROBISON	27.39		121621		27.39
4882	I-16972 01 510530	WEST WIND LITHO 2021 CALENDAR PRINT PUBLIC RELATIONS/CONSERVATION		12/16/2020 LENDAR PRINT	6,069.00		121622	6	6,069.00
1725	I-CS2202012226050 01 22080	CHILD SUPPORT SERVICES CASE #C001446501 GARNISHMENT PAYABLE	R CASE #C	12/22/2020 001446501	84.46		121623		84.46
1725	I-CS3202012226050 01 22080	CHILD SUPPORT SERVICES CASE #C001355847 GARNISHMENT PAYABLE		12/22/2020 001355847	172.62		121624		172.62
2902	I-G07202012226050 01 22080	KIRK A CULLIMORE CIVIL NO 190402707 GARNISHMENT PAYABLE		12/22/2020 D 190402707	315.94		121625		315.94
4870	I-4K%202012226050 01 22040	WELLS FARGO ADVISORS 401(K) CONTRIBUTIONS RETIREMENT CONTRIB PAYABLE	401(K) (12/22/2020 CONTRIBUTIONS	259.78		121626		
	01 500120 I-LM2202012226050 01 22040 I-LMS202012226050	401K PLAN EXPENSE 401(K) LOAN PAYMENT RETIREMENT CONTRIB PAYABLE 401(K) LOAN PAYMENT	Ř 1 401(K) I	CONTRIBUTIONS 12/22/2020 LOAN PAYMENT 12/22/2020	20,849.11		121626 121626		
	01 22040	RETIREMENT CONTRIB PAYABLE		LOAN PAYMENT	1,616.29		121020	23	3,025.05

CHECK

PAGE:

CHECK

CHECK

19

CHECK

01 510430

I-4070731968

01 510220

DATE RANGE: 12/01/2020 THRU 12/31/2020

A/P HISTORY CHECK REPORT

PAGE: VENDOR SET: 01 Granger - Hunter Improvem BANK: GENCK GENERAL - CHECKING

CHECK CHECK CHECK CHECK AMOUNT DISCOUNT VENDOR I.D. NAME STATUS DATE NO STATUS AMOUNT LANDMARK INSTALLATIONS HDD, I-202012216045 , F R 12/23/2020 121627 LANDMARK INSTALLATIO 01 43099 MISC INCOME 230.00 230.00 LEVI ALLRED, ,2020 BOOT REIMBU R 12/23/2020 LEVI ALLRED,:,2020 B I-202012226051 121628 01 510490 SAFETY EXPENSE 100.00 100.00 1 KEVIN KILLPACK, I-202012226052 R 12/23/2020 , REIMB BATTERY 121629 REPAIR SUPPLIES - METER KEVIN KILLPACK,:, REI 7.93 7.93 01 560210 ALLIANZ CONSULTING SOLUTIONS, 1142 R 12/23/2020 I-202012216046 NOV 20 CC FEE REDUC SRVCS 121630 NOV 20 CC FEE REDUC 347.33 01 510540 BANKING & BONDING EXPENSE 347.33 1160 ALPINE SUPPLY I-242624 R 12/23/2020 121631 ANTI-SEIZE PASTE 32.08 01 560210 REPAIR SUPPLIES - METER ANTI-SEIZE PASTE 32.08 1268.1 APPLICANTPRO JAN 2021 MONTHLY CHARGES R 12/23/2020 GENERAL ADMINISTRATIVE JAN 2021 MONTHLY CHA 169.00 I-139748 121632 01 510430 169.00 1444 BEASON, RILEY M I-202012226053 TUITION REIMB/IND ELEC, CET R 12/23/2020 121633 01 510480 TRAINING & EDUCATION - ADM TUITION REIMB/IND EL 871.76 871.76 1465 BLACK SHEEP OILFIELD SVCS, LLC I-19C:NO 4 PMT 4/19C:2200 W WATERLINE R 12/23/2020 121634 66,775.50 2200 W WATERLINE PROJECT PMT 4/19C:2200 W WAT 66,775.50 01 520920-19C 1500 BOWEN COLLINS AND ASSOCIATES I-24872 20E:PIONEER WWPS REPLACEMENT R 12/23/2020 121635 01 520920-20E PIONEER WWPS REPLACEMENT 20E:PIONEER WWPS REP 17,008.20 17,008.20 1721 CHASE CARD SERVICES I-202012216047 R 12/23/2020 121636 NOV 2020 PURCHASES 01 510440 COMPUTER SUPPLIES/EQUIPMENT MICROSOFT SECURE EMA 120.00 120.00 1725.5 CINTAS CORPORATION I-1901781046 R 12/23/2020 121637 GHID LOGO HATS & SCARVES

GHID LOGO HATS & SCA

WEEKLY MATS & DUST M

R 12/23/2020

GENERAL ADMINISTRATIVE

BUILDING & GROUNDS

MATS

757.50

119.24

121637

2620

I-23853 01 530210

A/P HISTORY CHECK REPORT

PAGE:

121647

1,200.00

VENDOR SET: 01 Granger - Hunter Improvem BANK: GENCK GENERAL - CHECKING DATE RANGE:12/01/2020 THRU 12/31/2020

HYDRO SPECIALTIES CO

WS Emergency Site Repairs REPAIR SUPPLIES - CONST

VENDOR	I.D.	NAME	STATUS	CHECK DATE	AMOUNT	DISCOUNT	CHECK NO	CHECK STATUS	CHECK AMOUNT
1845	I-0487428 01 550210 01 550210	CRUS OIL, INC. Muffin Monster oil filter REPAIR SUPPLIES - WW REPAIR SUPPLIES - WW	Muffin M	.2/23/2020 Monster oil f Monster oil f	200.00 106.40		121638		306.40
1925	I-202012216048 01 510490	DEAN, KYLE 2020 BOOT REIMBURSEMENT SAFETY EXPENSE		.2/23/2020 DT REIMBURSEM	100.00		121639		100.00
2072	I-220068.002 01 520920-20G	EDA ARCHITECTS, INC. 20G:BLDG B REMODEL & EXPSN/PR BLDG B REMODEL & EXPANSION		.2/23/2020 S B REMODEL &	34,615.00		121640	34	1,615.00
2184.1	I-MN019484077 01 510490			.2/23/2020 DING SUPPLIES	20.00		121641		20.00
2283	I-07044 01 520920-19C	FRANSON CIVIL ENGINEERS INC. 19C:2200 W WATERLINE/PROFESSI 2200 W WATERLINE PROJECT		.2/23/2020 W WATERLINE	9,593.00		121642	S	9 , 593.00
2333	I-202012216043 01 510490	GARCIA, ALEJANDRO 2020 BOOT REIMBURSEMENT SAFETY EXPENSE		.2/23/2020 DT REIMBURSEM	100.00		121643		100.00
2380	I-9750433535 01 550240	GRAINGER INC Hose Reel for Unit 35 TOOLS & SUPPLIES - WW	R 1 Hose Ree	.2/23/2020 el for Unit 3	229.06		121644		229.06
2490	I-43157 01 520920-20D I-43300	HANSEN, ALLEN & LUCE, INC. 20D:KENT BOOSTER RPLCMNT & TN KENT BOOSTER RPLCMNT & TANK 2020 WST WTR MODEL UPDATE	20D:KENT	.2/23/2020 BOOSTER RPL .2/23/2020	8,500.25		121645 121645		
	01 520520	PROFESSIONAL CONSULTING - ENG			7,946.66		121010	16	5,446.91
2505	I-112803/1 01 510430	HARMONS DIST. SYMPATHY/L ALLRED GENERAL ADMINISTRATIVE		.2/23/2020 Z/L ALLRED	39.50		121646		39.50

R 12/23/2020

WS Emergency Site Re

1,200.00

A/P HISTORY CHECK REPORT

PAGE:

VENDOR	I.D.	NAME	STATUS	CHECK DATE	AMOUNT	DISCOUNT	CHECK NO	CHECK STATUS	CHECK AMOUNT
2734	I-0139037 01 520920-20B	J-U-B ENGINEERS, INC. 20B:RUSHTON WTR TRTMT PLT/PRO RUSHTON WATER TREATMENT PLANT			70,431.86		121648	7(0,431.86
2772	I-202012216049 01 510430	JOHNSON, KRISTY BOARD MTG/WRAPPING/DRINKS GENERAL ADMINISTRATIVE		.2/23/2020 :G/WRAPPING/D	152.15		121649		152.15
2790	I-202012216044 01 530250	JORDAN VALLEY WATER CONSERVAN NOV 2020 WATER DELIVERIES WATER SUPPLY EXPENSE	R 1	.2/23/2020) WATER DELIV	419,490.70		121650	419	9,490.70
2920	I-19D:NO 6 01 520920-19D	LANCE EXCAVATING INC. PMT #6/19D:LARGE METER REPLAC PRV UPGRADES & LRG MTR REPLAC		2/23/2020 9D:LARGE MET	30,353.45		121651	3(0,353.45
3003	I-VLI202012086023 01 22062 I-VLI202012226050 01 22062	LINCOLN NATIONAL LIFE INSURAN ACCT:BL-1579923/VOLUNTARY LIF VOLUNTARY LIFE PAYABLE ACCT:BL-1579923/VOLUNTARY LIF VOLUNTARY LIFE PAYABLE	FE R 1 ACCT:BL- FE R 1	.2/23/2020 -1579923/VOLU .2/23/2020 -1579923/VOLU	178.36 178.36		121652 121652		356.72
3215	I-INV5901 01 530210	MOUNTAIN VALLEY MECHANICAL PM for HVAC water sites REPAIR SUPPLIES - CONST		.2/23/2020 .nt-Wtr Sites	2,010.00		121653	2	2,010.00
3340	I-J22428 01 530210 01 530210	NICKERSON COMPANY INC Emergency Well Repair REPAIR SUPPLIES - CONST REPAIR SUPPLIES - CONST	Emergenc	.2/23/2020 cy Well Repai cy Well Repai	14,000.00 625.00		121654	14	4,625.00
	I-10119856 01 530210 I-10121889 01 530210	RASMUSSEN EQUIPMENT Emergency Site Repairs REPAIR SUPPLIES - CONST Emergency Site Repairs REPAIR SUPPLIES - CONST	Emergenc R 1	.2/23/2020 cy Site Repai .2/23/2020 cy Site Repai	334.00 167.00		121655 121655		501.00
3722	I-INV3019 01 550210	RHINO PUMPS LLC Impellers for Chesterfile REPAIR SUPPLIES - WW		2/23/2020 rs for Cheste	16,315.67		121656	16	6,315.67
3950	I-203560001226 01 500130 01 500130 01 500130 01 500130	SELECTHEALTH JAN 2021 PREMIUM PAYMENT HEALTH INSURANCE HEALTH INSURANCE HEALTH INSURANCE HEALTH INSURANCE	RETIREE NEW EMPL C JENSEN	.2/23/2020 HEALTH INS LOYEE HEALTH COBRA/NOV R	10,608.10 1,786.10 1,324.80CR 854.40		121657		
		HEALTHY LIVING INC-GLASS SCAL		2/23/2020	034.40		121657		

PAGE:

1/12/2021 10:37 AM A/P HISTORY CHECK REPORT

VENDOR	I.D.	NAME	STATUS	CHECK DATE	AMOUNT	DISCOUNT	CHECK NO	CHECK STATUS	CHECK AMOUNT
	01 510430 I-FSM202012086023	SELECTHEALTH CONT HEALTHY LIVING INC-GLASS SCALE GENERAL ADMINISTRATIVE HEALTH INS FAM. SELECT MED HEALTH INSURANCE SINGLE SELECT MED HEALTH INSURANCE	HEALTHY LIV	VING INC-G 23/2020 FAM. SELE 23/2020	55.00 82,261.60 3,638.40		121657 121657 121657	9.	7,878.80
4189	I-0227748 01 520920-18K	STANLEY CONSULTANTS, INC 18K:PRINTERS ROW WATERLINE RE PRINTERS ROW WATERLINE REPLACE			4,838.50		121658	4	4,838.50
4324	I-472930 01 510430	TEKCOLLECT NOV 2020 COLLECTIONS GENERAL ADMINISTRATIVE	R 12/2 NOV 2020 CC	23/2020 OLLECTIONS	75.57		121659		75.57
4374	I-1223273 01 510410	THE HON COMPANY LLC 3 Guest Chairs OFFICE SUPPLIES/PRINTING	R 12/2 3 Guest Cha	23/2020 airs	779.94		121660		779.94
4478	I-53681 01 510410	TYLER BUSINESS FORMS 2020 1095 FORMS OFFICE SUPPLIES/PRINTING	R 12/2 2020 1095 I		113.52		121661		113.52
	01 22060	UNUM LIFE INSURANCE CO OF AMED JAN 2021 LTC PREMIUM PAYMENT LIFE/LTD/LTC INSURANCE LONG TERM CARE ER OTHER INSURANCE PAYABLE LONG TERM CARE ER OTHER INSURANCE PAYABLE	ER R 12/2 JAN 2021 L R 12/2 LONG TERM (R 12/2 LONG TERM (TC PREMIUM 23/2020 CARE ER 23/2020	258.50 1.75 1.75		121662 121662 121662		262.00
4693	I-EPIV00000670746 01 510440	UTOPIA DEC 2020 FIBER OPTICS COMPUTER SUPPLIES/EQUIPMENT	R 12/2 DEC 2020 F		500.00		121663		500.00
1	I-202012306061 01 43099	AMERICAN TECHNOLOGY, ,FH REF MISC INCOME	R 12/3 AMERICAN TH		1,297.74		121664	1	1,297.74
1434	I-6258140	BATTERY SYSTEMS INC NEW BATTERY - UNIT 22 VEHICLE MAINT & FUEL - VEH	R 12/3 NEW BATTER		72.70		121665		72.70

A/P HISTORY CHECK REPORT

CHECK

PAGE:

CHECK

CHECK

CHECK

VENDOR	I.D.	NAME	STATUS	DATE	AMOUNT	DISCOUNT	NO NO	STATUS	AMOUNT
1650	I-5733865 01 510440	CDW GOVERNMENT LLC Security Cameras COMPUTER SUPPLIES/EQUIPMENT		12/30/2020 y Cameras	4,676.16		121666	2	4,676.16
1798	I-18C: NO 4 01 520920-18C	CORRIO CONSTRUCTION, INC. PMT 4/18C:METER 80 PIPING MOD METER 80 PIPING MODIFICATIONS		12/30/2020 3C:METER 80 P	21,350.72		121667	21	1,350.72
	I-20C:NO 1 01 520920-20C I-20C:NO 2 01 520920-20C	GRANITE INLINER, LLC PYMT 1/20C:SWR REHAB PROJECT 2020 SWR REHAB PROJECT PYMT 2/20C:SWR REHAB PROJECT 2020 SWR REHAB PROJECT	PYMT 1/2 R 1	12/30/2020 20C:SWR REHAB 12/30/2020 20C:SWR REHAB	394,668.00 154,266.70		121668 121668	548	3 , 934.70
2885	I-202012306062 01 510430	KETCHUM, MICHELLE MILEAGE/MAY - DEC 2020 GENERAL ADMINISTRATIVE		12/30/2020 /MAY - DEC 20	385.48		121669		385.48
	C-202012296060 01 500170 I-LSP202012086023 01 22061 I-LSP202012226050 01 22061	LEGAL SHIELD PAYABLE	W/H ROUN R 1 LEGAL SH R 1	12/30/2020 NDING ADJ 12/30/2020 HIELD PAYABLE 12/30/2020 HIELD PAYABLE	0.07CR 102.65 102.65		121670 121670 121670		205.23
3117	I-202012246055 01 510480	MCMICHAEL, DERRICK R TUITION REIMB/BUS 301 TRAINING & EDUCATION - ADM		12/30/2020 REIMB/BUS 30	225.00		121671		225.00
3270	I-202012306063 01 510490	NECAISE, RICKY 2020 BOOT REIMBURSEMENT SAFETY EXPENSE		12/30/2020 DT REIMBURSEM	100.00		121672		100.00
3382	I-856463-0 01 510410	OFFICE PRODUCTS DEALER Whiteboards Rick/Austin OFFICE SUPPLIES/PRINTING		12/30/2020 ards Rick/Aus	510.00		121673		510.00
3747	I-202012296058 01 530280 01 510460 01 550280	ROCKY MTN POWER NOV 2020 MONTHLY CHARGES UTILITIES - WATER/OPS UTILITIES - ADMIN UTILITIES - WW	NOV 2020 NOV 2020	12/30/2020) MONTHLY CHA) MONTHLY CHA) MONTHLY CHA	42,441.01 2,929.39 11,964.10		121674	5	7,334.50

A/P HISTORY CHECK REPORT

PAGE:

CHECK

CHECK

CHECK

0.00

1/12/2021 10:37 AM

VENDOR SET: 01 Granger - Hunter Improvem BANK: GENCK GENERAL - CHECKING DATE RANGE:12/01/2020 THRU 12/31/2020

VENDOR I.D.	NAME	STATUS	DATE	AMOUNT	DISCOUNT	NO	STATUS	AMOUNT
4435 I-8467 01 550210	TITUS INDUSTRIAL GROUP INC. Composite MH Frame & Cove REPAIR SUPPLIES - WW	R 12/ Composite	30/2020 MH Frame &	9,002.35		121675		9,002.35
* * T O T A L S * * REGULAR CHECKS: HAND CHECKS: DRAFTS: EFT:	NO 156 0 18			INVOICE AMOUNT 2,948,835.81 0.00 144,482.65 0.00		UNTS 0.00 0.00 0.00 0.00	2,94	K AMOUNT 8,502.65 0.00 4,482.65 0.00
NON CHECKS:	0			0.00		0.00		0.00

CHECK

616.84

1,566.84CR

950.00CR

TOTAL ERRORS:

VOID CHECKS:

** G/L ACCOUNT TOTALS **

2 VOID DEBITS

VOID CREDITS

G/L ACCOUNT	NAME	AMOUNT
01 12060 01 21015 01 22040 01 22050 01 22060 01 22061 01 22062 01 22080 01 22090 01 23010 01 23020 01 41020 01 43099 01 500110 01 500120 01 500130 01 500150 01 500160 01 500170 01 510220 01 510235 01 510410 01 510420 01 510430	A/R - OTHER AMEX/MC PAYABLE RETIREMENT CONTRIB PAYABLE HEALTH INSURANCE PAYABLE OTHER INSURANCE PAYABLE OTHER INSURANCE PAYABLE LEGAL SHIELD PAYABLE VOLUNTARY LIFE PAYABLE GARNISHMENT PAYABLE CAFETERIA PLAN PAYABLE FEDERAL W/H & MEDICARE PAYABLE STATE W/H PAYABLE SEWER SERVICE CHARGES MISC INCOME STATE RETIREMENT PLAN 401K PLAN EXPENSE HEALTH INSURANCE MEDICARE WORKERS COMP INS LIFE/LTD/LTC INSURANCE BUILDING & GROUNDS VEHICLE FUEL - ADM VEHICLE LEASE OFFICE SUPPLIES/PRINTING POSTAGE & MAILING GENERAL ADMINISTRATIVE	48.49 42,252.51 7,070.90 486.18 8.75 410.60 356.72 1,146.04 7,266.58 35,794.56 16,588.71 6,379.34 8,598.30 64,468.52 42,301.71 102,448.80 5,240.38 2,676.05 460.71 3,355.02 2,948.14 17,248.60 2,801.29 12,546.95 3,014.89

PAGE:

VENDOR SET: 01 Granger - Hunter Improvem BANK: GENCK GENERAL - CHECKING DATE RANGE:12/01/2020 THRU 12/31/2020

** G/L ACCOUNT TOTALS **

G/L ACCOUNT	NAME	AMOUNT
01 510440 01 510450 01 510460 01 510470 01 510490 01 510520 01 510520 01 510520 01 510520 01 520240 01 5202270 01 520220 01 520920-18K 01 520920-18K 01 520920-19C 01 520920-19C 01 520920-19C 01 520920-19F 01 520920-20B 01 5502920-20B 01 530240 01 530240 01 550240 01 550240 01 550240 01 570230 01 580310 01 580320 01 580340	COMPUTER SUPPLIES/EQUIPMENT GENERAL INSURANCE UTILITIES - ADMIN TELEPHONE TRAINING & EDUCATION - ADM SAFETY EXPENSE LEGAL EXPENSE PROFESSIONAL CONSULTING PUBLIC RELATIONS/CONSERVATION BANKING & BONDING EXPENSE TOOLS & SUPPLIES - ENG WATER TESTING FEES PROFESSIONAL CONSULTING - ENG INFRASTRUCTURE PURCHASES 4100 S/WEST OF BANGERTER METER 80 PIPING MODIFICATIONS PRINTERS ROW WATERLINE REPLACE 2200 W WATERLINE PROJECT PRV UPGRADES & LRG MTR REPLACE 3600 WEST WATERLINE RUSHTON WATER TREATMENT PLANT 2020 SWR REHAB PROJECT KENT BOOSTER RPLCMNT & TANK PIONEER WWPS REPLACEMENT BLDG B REMODEL & EXPANSION 4700 S Wtrln Rplc 5600 W Inter BLDG A BATHROOM UPGRADES SCADA MODIFICATIONS/UPGRADES REPAIR SUPPLIES - CONST TOOLS & SUPPLIES - CONST TOOLS & SUPPLIES - CONST TOOLS & SUPPLIES - WW UTILITIES - WATER/OPS REPAIR SUPPLIES - WW TOOLS & SUPPLIES - WFER VEHICLE MAINT & FUEL - VEH TOOLS - VEH FACILITY OPERATION - C.V. PROJECT BETTERMENTS - C.V. PRETREATMENT FIELD - C.V. LABORATORY - C.V. CVW DEBT SERVICE *** FUND TOTAL ***	45, 337.82 456.20 6, 365.71 6, 473.51 5, 484.46 1,700.86 1,422.08 1,990.30 6,069.00 347.33 59.94 1,125.60 7,946.66 28,941.83 3,858.83 21,350.72 6,840.22 330,021.54 30,353.45 377,450.89 100,681.43 548,934.70 8,500.25 37,008.20 34,615.00 20,907.82 19,748.20 9,705.00 33,593.48 100.16 419,490.70 43,850.62 33,661.76 612.43 13,036.77 798.82 3,734.23 588.64 355,589.81 70,507.41CR 25,599.54
01 580380	CVW DEBT SERVICE *** FUND TOTAL ***	161,074.96 3,092,985.30

A/P HISTORY CHECK REPORT

VENDOR SET: 01 Granger - Hunter Improvem

BANK: GENCK GENERAL - CHECKING DATE RANGE:12/01/2020 THRU 12/31/2020

CHECK CHECK CHECK CHECK VENDOR I.D. NAME STATUS DATE AMOUNT DISCOUNT NO STATUS AMOUNT INVOICE AMOUNT DISCOUNTS CHECK AMOUNT NO 3,092,985.30 3,092,985.30 VENDOR SET: 01 BANK: GENCK TOTALS: 176 0.00

PAGE:

176 3,092,985.30 0.00 3,092,985.30 BANK: GENCK TOTALS: 176 3,092,985.30 0.00 3,092,985.30 REPORT TOTALS:

A/P HISTORY CHECK REPORT

SELECTION CRITERIA

PAGE: 28

VENDOR SET: 01-GRANGER-HUNTER IMPRV DIST

VENDOR: ${ t ALL}$ BANK CODES: All

FUNDS: All

CHECK SELECTION

CHECK RANGE: 000000 THRU 999999 DATE RANGE: 12/01/2020 THRU 12/31/2020

CHECK AMOUNT RANGE: 0.00 THRU 999,999,999.99

INCLUDE ALL VOIDS: YES

PRINT OPTIONS SEQUENCE:

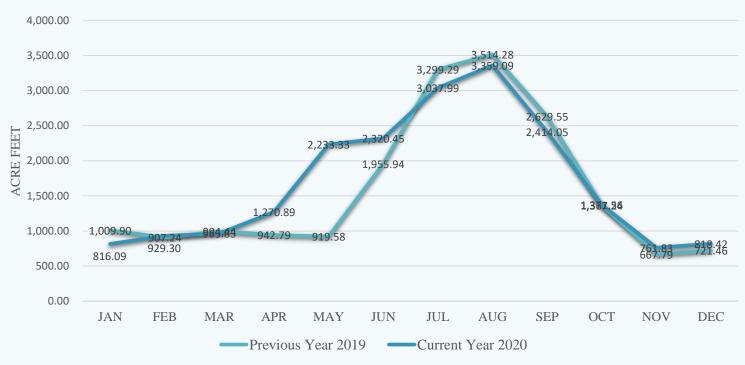
CHECK NUMBER

PRINT TRANSACTIONS: YES PRINT G/L: UNPOSTED ONLY: NO EXCLUDE UNPOSTED: NO MANUAL ONLY: NO STUB COMMENTS: NO REPORT FOOTER: NO

CHECK STATUS: NO * - All PRINT STATUS:

Operations Report

JVWCD TOTAL METER CONSUMPTION BY MONTH



Combined total water produced from JVWCD and GHID in 2020 was 27,688.81 acre-ft (9,022,426,427.31 gal).

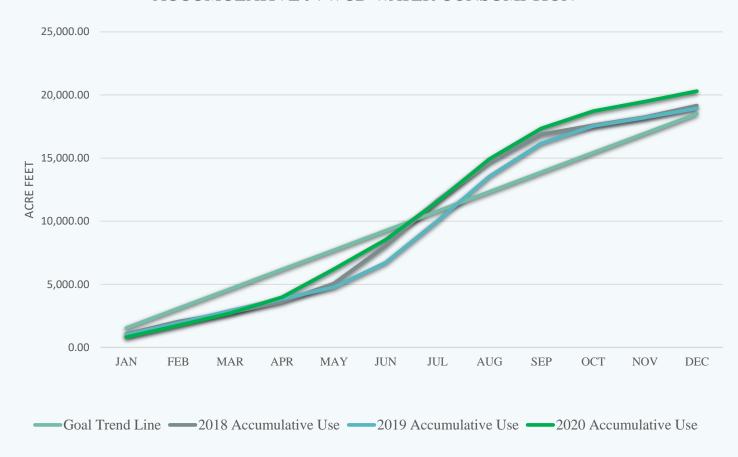
20,296.83 acre-ft (6,613,742,352.33) was purchased from JVWCD. Due to a record dry year and unforeseen/uncontrollable events (4100S, Well 16 VFD, JVWCD disruption of service) we exceeded our contract by 1,796.83 acre-ft or 9.71%

Water production in 2019 was 23,367 acre-ft. Water use hasn't been this high since 2012.



Water Production

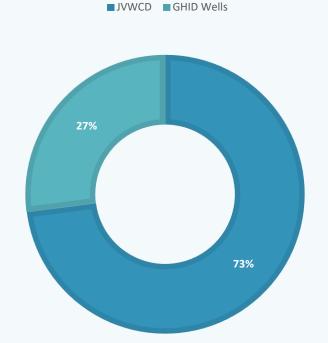
ACCUMULATIVE JVWCD WATER CONSUMPTION



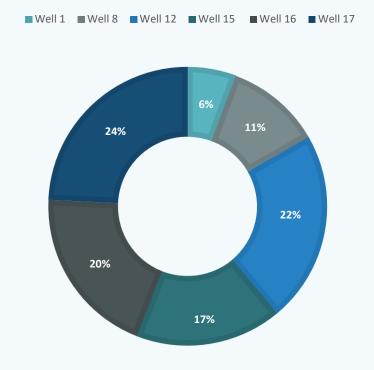


Water Production

2020 YTD PRODUCTION BY SOURCE

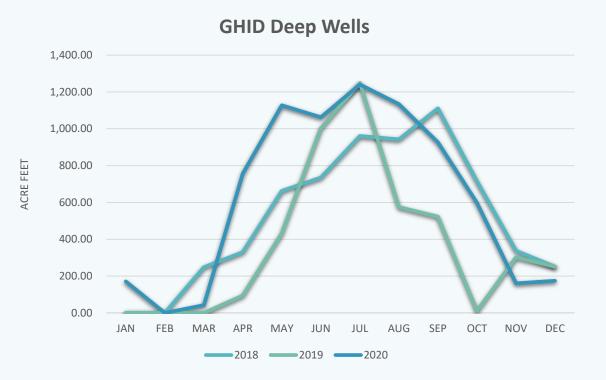


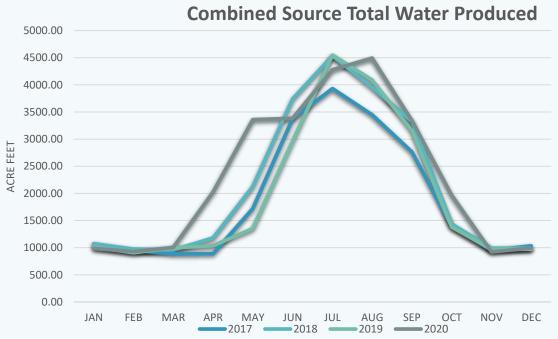
2020 YTD WELL PRODUCTION





Water Production







Capital Projects Status – January 19, 2021

<u>18B: 4100 South Waterline Replacement - Bangerter Highway</u> to 5600 West

Capital Project: 4100 South Pipeline Replacement
Consultant (Design): Horrocks Engineers (WVC/UDOT)
Consultant (CM): PEC (Project Engineering Consultants)

Contractor: Geneva Rock Products, Inc.

Design Progress: 100% Construction Progress: 97%

Original Construction: \$4,803,454 Current Contract: \$4,968,354

Change Order %: 3.3%

Project Description: Replacement of 8-inch and 10-inch cast iron pipe along 4100 South with new 12-inch PVC, and replacement of valves and installation of loops along the existing 16-inch/20-inch shotcoat transmission pipeline. This project is being funded with a loan from the Utah State Revolving Fund (SRF) Program.

Project Update: A punchlist walk-through was held on Thursday, January 7th. Working on pulling power to the Falcon Street PRV. Contractor is working on fence installation.

18K: Printer's Row Waterline Replacement

Capital Project: Printers Row (2320 South) Waterline

Consultant: Stanley Consultants

Contractor: Rolfe Excavating & Construction, Inc.

Design Progress: 100% Construction Progress: 95%

Original Construction: \$2,836,059.53 Current Contract: \$2,874,500.60

Change Order %: 1.4%

Project Description: Replacement of aging 6-inch, 8-inch, and 12-inch cast iron pipe along Printers Row, 2200 South, 2000 West, and 1800 West with PVC pipe. This project is being funded with a loan from the Utah State Revolving Fund (SRF) Program.

Project Update: Work is suspended due to cold weather and will resume in Spring 2021.



19C: 2200 West Waterline

Capital Project: 2200 West (3800 South to 4100 South)

Consultant: Franson Civil Engineers

Contractor: Black Sheep Oilfield Services

Design Progress: 100% Construction Progress: 80%

Original Construction: \$911,888.00 Current Contract: \$911,888.00

Change Order %: -

Project Description: Replacement of existing 8-inch cast iron pipe installed in 1960 along 2200 West (between 3800 South and 4100 South) with PVC pipe. This project is being funded with a loan from the Utah SRF Program.

Project Update: The contractor will shut down for the winter after the pipe installation at the 2200 West 3800 South intersection is complete. Work will resume in early Spring 2021.



Meter box and trench for water service at 3850 S. 2200 W.



12" waterline installation west of 2200 W. 3800 S. intersection

19F: 3600 West Waterline Project

Capital Project: Well No. 4 - 3600 West Pipeline

Consultant: PSOMAS

Contractor: Silver Spur Construction

Design Progress: 100% Construction Progress: 92%

Original Construction: \$1,584,034.00 Current Contract: \$1,584,034.00

Change Order %: 0%

Project Description: Replacement of existing 8-inch cast iron waterline mostly within the 3600 West right-of-way and between the Sorenson Tank (approximately 5350 South) and 4700 South with 18-inch PVC pipe. Work also includes improvements to the tank's overflow piping and access hatches, and addition of safety railings on top of the tank. This project is being funded with a loan from the Utah SRF Program.

Project Update: All pipeline installation from 4700 South to the tank site is complete. The remaining work to be performed include additional pipeline pressure testing and disinfection, water tank improvements, and electrical work including RTU panel construction.



<u>20A&I: Redwood Road – 4100 South to 3100 South Water and</u> Sewer Upgrades

Capital Project: Redwood Road 3100 S to 4100 S

Pre-design: Horrocks Engineers
 Consultant: To be determined
 Contractor: To be determined

Design Progress: 0%
 Construction Progress: Original Construction: Current Contract: Change Order %: -

Project Description: Replace aging distribution piping in Redwood Road and construct a new sewer line running north to provide additional capacity for new growth. The pipelines will be funded by the Utah SRF and sewer lines will be funded by District impact fees.

Project Update: The pre-design report is complete. District staff will prepare an RFP to hire a consultant to design the project in early 2021.

20B: Rushton Groundwater Treatment Plant

Capital Project: Wells 1, 12, 17 Treatment Facility

Consultant: J-U-B Engineers
Contractor: To be determined


Design Progress: 59%

Construction Progress: -Original Construction: -

Current Contract: -Change Order %: -

Project Description: A new water treatment facility to remove iron, manganese and ammonia from Wells No. 1, 12 and 17 at the Well No. 12 site at 1490 West 3100 South. The project also includes piping in 3300 South and tie-ins in 3100 South.

Project Update: Working on the contract and pilot testing with Tonka/Kurita (Filter Supplier). Consultant is working on finalizing pipeline alignment on 3300 South and connections on 3100 South.



Revised internal layout



<u>20D: Kent Booster Pump Station Replacement and Tank</u> Purchase

Capital Project: Tank Farm Booster Replacement/Tank

Purchase/Energy Improvements Project

Consultant: Hansen, Allen & Luce
 Contractor: To be determined

Design Progress: 60%
 Construction Progress: Original Construction: Current Contract: Change Order %: -

Project Description: Replacement of the existing Kent Booster Pump Station at Tank Farm (4400 South 4800 West), site piping replacements, and purchase of two existing 5 MG Jordan Valley Water tanks.

Project Update: 60% design has been submitted and reviewed. The plans will be submitted to West Valley City for input on aesthetics/landscaping/fencing. District staff met with Jordan Valley Water staff and discussed the appraisal and the estimated value of the tanks. GHID/JVWCD will be jointly hiring an Engineer to conduct a third-party analysis of both GHID and JVWCD proposed tank purchase costs.

20E: Pioneer WWPS Replacement

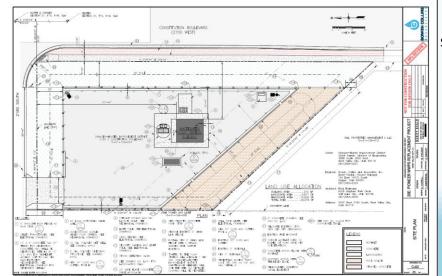
Capital Project: Pioneer WWPS Replacement
 Consultant: Bowen Collins & Associates, Inc.

Contractor: To be determined

Design Progress: 90%
 Construction Progress: Original Construction: Current Contract: Change Order %: -

Project Description: Replacement of the existing 500 GPM Pioneer Wastewater Pump Station located at 2250 South Constitution Boulevard with a new pump station to be located at 2184 South Constitution Boulevard.

Project Update: Design is ongoing. The consultant plans to send documents to West Valley City and the Utah Department of Environmental Quality for review in the next month.



Site plan



RANGER-HUNT

20F: Decker Main WWPS Pump Replacement – Phase 2

Capital Project: Decker Main Pump (and Discharge Piping) Replacement

Consultant: Bowen Collins & Associates, Inc.

Contractor: Corrio Construction, Inc.

Design Progress: 100%Construction Progress: 0%

Original Construction: \$438,251.00Current Contract: \$447,529.51

Change Order %: 2.1%

Project Description: Replacement of existing pumps and the discharge header piping at the Decker Main Wastewater Pump Station.

Project Update: The contractor plans to mobilize in February and begin construction.

20G: Building B Remodel/Addition

Capital Project: Building E Storage/Office Expansion Consultant: EDA (Edwards Daniels Architects)

Contractor: To be determined

Design Progress: 10%
Construction Progress: Original Construction: Current Contract: Change Order %: -

Project Description: Upgrades/repair of the Building B, including bathroom and kitchen remodel, and remodel of the mezzanine and/or addition.

Project Update: District staff are working with the Consultant to prepare a contract amendment to complete the design of the remodel and addition.



20H: 4100 South Sewerline – 6000 West to 6400 West

Capital Project: 4100 South Sewer – 6000 West to 6400 West

Consultant: Jones & DeMille Engineering

Contractor: To be determined

Design Progress: 100%

Construction Progress: Original Construction: Current Contract: Change Order %: -

Project Description: This sewer project is along 4100 South from 6000 West to 6400 West and consists of upsizing the existing sewer comprised of 8-inch and 10-inch RCP pipes to a 15-inch PVC sewer. The District has allocated funding to design the sewer replacement in 2020 with construction anticipated to occur in 2021.

Project Update: The project was advertised for bid on January 7. The District will receive bids until January 27. Construction is anticipated to begin in mid-April.



<u>20K: 4700 South Waterline Replacement – 5600 West</u> Intersection

Capital Project:

Consultant: H.W. Lochner, Inc.
 Contractor: To be determined

Design Progress: 90%
Construction Progress: Original Construction: Current Contract: Change Order %: -

Project Description: This project will replace the existing 12-inch steel waterline at the 4700 South 5600 West intersection with PVC.

Project Update: The design is almost complete. The District is currently reviewing the latest plans and specifications. The project will be advertised for bid after final revisions are completed.



Project location and limits



21A: Large Meter Replacements

Capital Project: -

Consultant: GHID

Contractor: To be determined

Design Progress: 30%
 Construction Progress: Original Construction: Current Contract: Change Order %: -

Project Description: Replacement of existing 4-inch and 6-inch meter vaults at various locations. This is one of the District's annual recurring maintenance/replacement projects.

Project Update: Project design including utility potholing is ongoing.

21C: Kearns Interconnects along 4700 South

Capital Project: Kearns Improvement District Emergency Interconnections

Consultant: Hansen, Allen & Luce, Inc.

Contractor: To be determined

Design Progress: 5%
 Construction Progress: Original Construction: Current Contract: Change Order %: -

Project Description: Kearns Improvement District has requested new emergency water interconnects along 4700 South. GHID and KID have an existing interconnect at 6000 West and 4750 South.

Project Update: The Consultant has identified the preferred locations for the interconnects and is beginning design documents.



21D: Enterprise Resource Planning Software Replacement

Capital Project: Incode v10 Upgrade
 Vendor: To be determined

• Implementation Progress:

Budget: \$80,000

Current Contract: -

Project Description: Replacement or upgrade of the District's Enterprise Resource Planning (Financial) software. Incode v9 is at the end of it's useful life. This project will replace the current software with a more modern platform.

Project Update: The Request for Proposals for the software has been posted on Sciquest for vendors.

21E: Sewer Rehabilitation Project

Capital Project: Sewer Lining and Manhole Rehabilitation

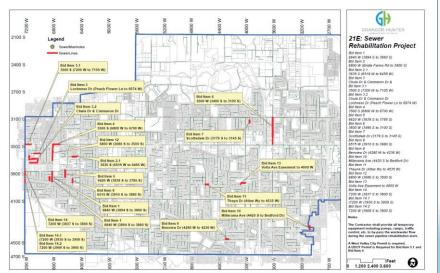
Consultant: GHID

Contractor: To be determined

Design Progress: 95%
 Construction Progress: Original Construction: Current Contract: Change Order %: -

Project Description: Rehabilitation of existing sanitary sewer pipelines by installing a continuous Cured-in-Place resin impregnated tube of Thermosetting Resin Sewer Pipe (CIPP). This is one of the District's annual recurring maintenance/replacement projects.

Project Update: Project design by District staff is almost complete. The project will be advertised for bids by mid-January.





Project location and limits

Small Projects:

Water Innovation Center:

Project Description: Modifying the old Well No. 7 pump house in Chesterfield to use as a pipe coupon exhibit and training area. Design and construction by District staff.

Project Update: The outer walls are complete. Interior furnishing is ongoing.

3425 West Water Line Replacement:

Project Description: Replacement of an existing 4-inch cast iron waterline on a deadend street from 3540 South to approximately 3585 South.

Project Update: Design is 100% complete. District crews will construct in the spring.

Well No. 15 Discharge Relocation:

Project Description: The Brighton Canal West Branch is closing down, and with it our discharge from Well No. 15. We will be relocating the discharge point into the West Valley City storm drain ditch next to the canal.

Project Update: The vault has been ordered and will be installed when delivered. Construction will be completed by the end of February.

Taylorsville-Bennion Improvement District Interlocal Agreement

Project Description: Formalize the interlocal agreement with TBID regarding shared utility service (i.e. GHID provides water service, TBID provides wastewater service).

Project Update: Met with TBID to begin the process. Information on shared utility service is being reviewed by both GHID and TBID.



Breeze/Meter 80 Project Power Savings

Breeze/Meter 80 RMP Incentive

The Meter 80 connection currently has sufficient head pressure to serve Zones #1 and #2, which are currently served by the Breeze Booster Station. Zone #5 will continue to be served by the Breeze Booster Pump Station. Granger Hunter has requested assistance from Rocky Mountain Power in investigating the energy savings associated with installing a bypass to allow water delivered to Meter 80 to be directly piped to the Zones #1 and #2. Utah State Energy Code does not apply for this project.





Breeze PRV Bypass



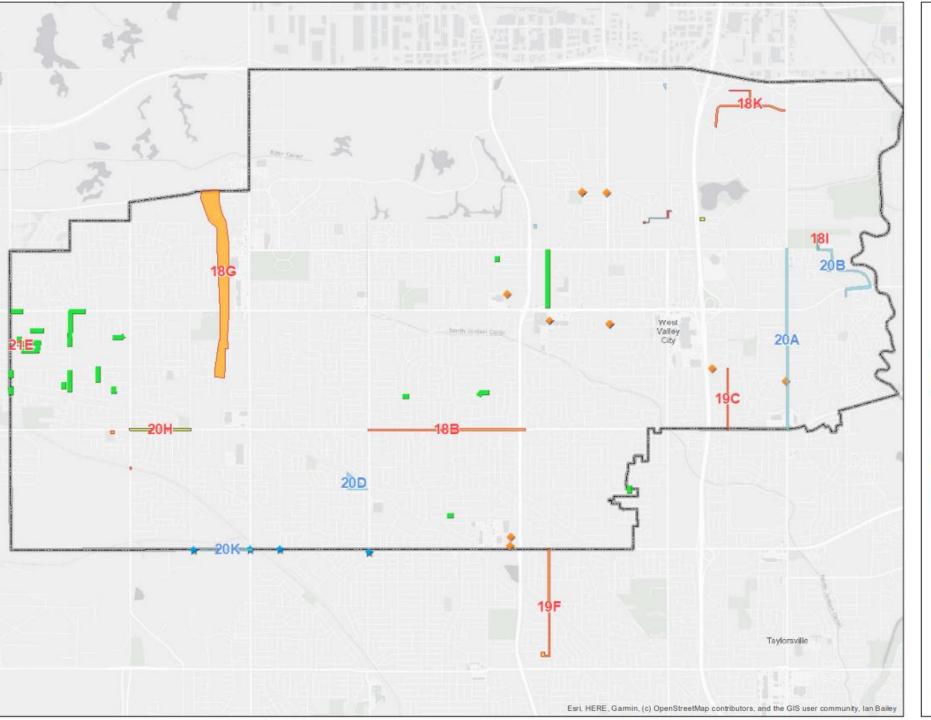
Meter 80 Piping



Chlorination Booster Building

			Electric						
	kWh	kW	Cost			Payback	Payback	Installed Cost	Percentage of
	Savings,	Savings,	Savings,	Incremental		Before	After	After	Cost Paid by
	Annual	avg per mo	Annual	Installed Cost	Incentive	Incentive	Incentive	Incentive	Incentive
Project Totals	447,872	2 49.0	\$24,243	\$164,152.80	\$67,180.80	6.8	4.0	\$96,972.00	40.9%

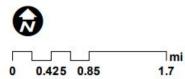






ArcGIS Web Map





GHID_Database.DBO.Boundary

Engineering Report

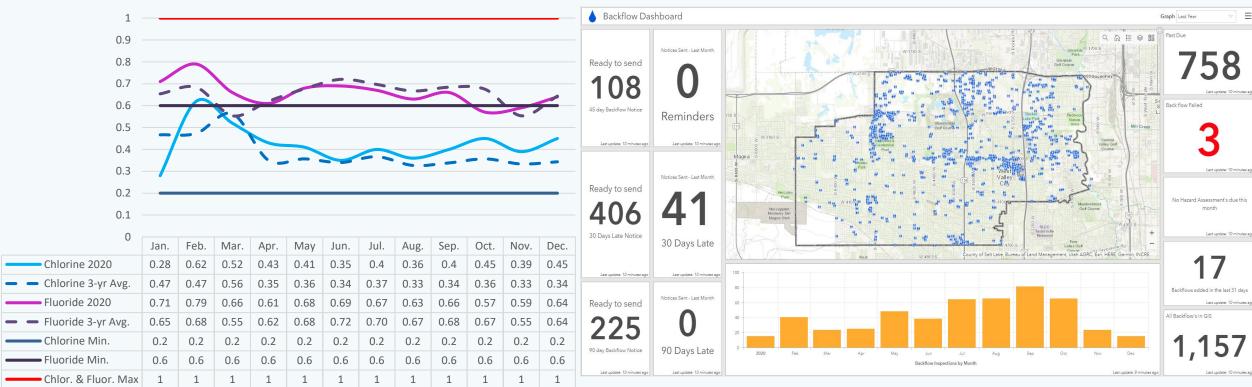
Plans Reviewed in December 2020

1) Phil's Farm Subdivision	4800 W. 4210 S.	Subdivision
7 Lot Subdivision		
2) CVS Pharmacy	5557 W. 4100 S.	Tenant Improvement
Commercial Bldg.		



Water Quality Report

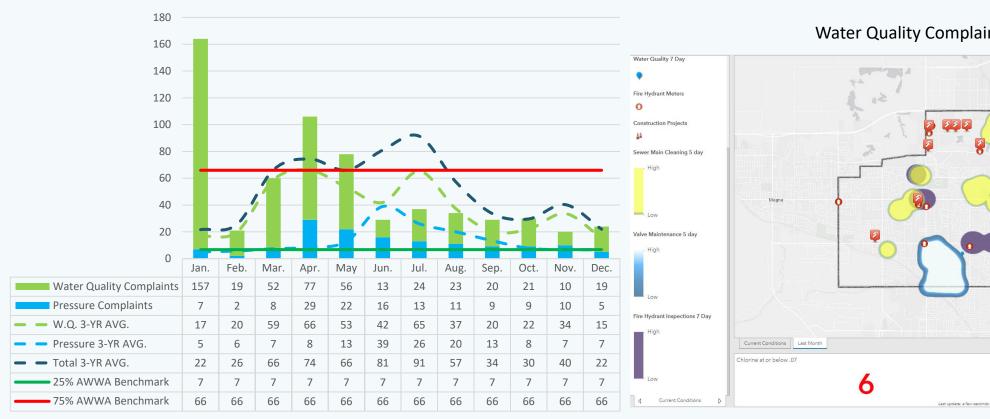
Chlorine and Fluoride Residuals (mg/L)



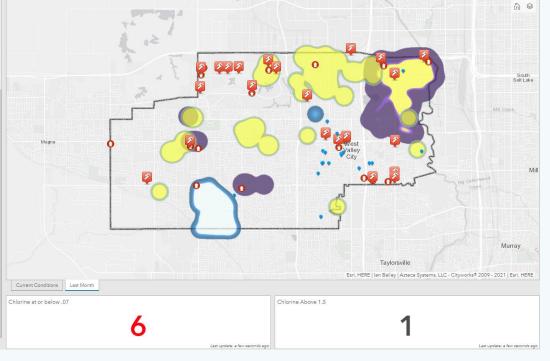


Water Quality Report

Water Quality and Pressure Complaints



Water Quality Complaint Locations – December 2020





Water Maintenance Project Approval

2021 Leak Detection Program

Project Description: As part of the District's Strategic Initiative Water Loss Task Force and to aid with water loss identification, the District solicited proposals with pricing from vendors for leak detection services.

Conservation Funding Agreement: The District and Jordan Valley Water Conservancy District entered a Member Agency Water Conservation Funding Agreement, which outlines a cost-sharing structure between the two Districts. Jordan Valley Water Conservancy District (JVWCD) has agreed to cover 60 percent of the cost with GHID to cover 40 percent.

The request for proposal was posted on the District's website and the Utah Public Procurement Place. The District received four (4) proposals from the following vendors.

- **Echologics Leak Detection Service**
- Utilis
- **Utility Services Associates**
- Wachs Water Services

Summary: Procurement selection was completed using a Request for Proposal Method. An Evaluation Committee was formed and evaluated all proposals with the following selection criteria:

1.	Projects team and experience on past similar projects:	40%
2.	Leak detection technology and plan for implementation:	40%
3.	Cost:	20%

The Evaluation Committee ranked Wachs Water Services the highest with 80 points out of 100 possible. See attached Memorandum for additional information.

Approval Requested: Consider approval of a contract with Wachs Water Services for leak detection services in the amount of \$51,400.00 with \$30,840 to be reimbursed by JVWCD as agreed.

Pure Technologies and Wachs Water Services

In 2015 Wachs Water Services joined the Pure Technologies team, and together have over 20 years of leak detection experience on distribution and transmission systems, small and large diameter pipe size, and using inline and external leak detection technologies.



*Wachs Water Services has inspected over 10,000 miles of water mains

Wachs Water Services has more than a decade of experience with multiple technologies and techniques for water main external leak detection, including specialized correlators, noise loggers, and ultra-sensitive sonic listening devices.

Highly trained field technicians have successfully inspected over 10,000 miles of water mains. In addition Wachs Water Services is the industry leader in valve and hydrant control having assessed over 250,000 hydrants and 850,000 valves.

Pure Technologies' inline leak detection tools have surveyed over 7000 miles of transmission mains, discovering over 6,500 leaks. Proprietary technologies include the SmartBall® and Sahara® leak and gas pocket tools, some of the only technologies available that can inspect pressure pipes while still in operation.



* Pure Technologies has surveyed over 7,000 miles of transmission mains, discovering over





2021 Leak Detection Program



2888 South 3600 West * P.O. Box 701110 * West Valley City, Utah 84170-1110 * Phone (801) 968-3551 * Fax (801) 968-5467 * www.ghid.org

Memorandum

January 13, 2021 Date:

Jason Helm, P.E., General Manager To:

From: **Dustin Martindale, Director of Water Systems**

Award of Granger-Hunter 2021 Leak Detection Program Subject:

Copy: Troy Stout, P.E., Assistant General Manager

Todd Marti, MPA, P.E., Assistant General Manager/District Engineer

Granger-Hunter Improvement District (District) solicited proposals from vendors for leak detection services. It was expressed to the vendors that the objectives of the leak assessment effort include, but are not limited to:

- 1. Obtain field data on the average number and severity of undetected leaks per mile in strategic locations throughout the District and in known hot spot areas. Shall include precise location information for each leak.
- 2. Aid with data development that supports proven quantification of approximate water loss due to undetected leakage.
- 3. Provide information to support the analysis of localized/sectional pipeline replacement

The request for proposal was posted on the District's website and the Utah Public Procurement Place (Sciquest/Jaegger). Proposals were due January 12, and the District received four proposals from the following vendors:

- 1. Echologics Leak Detection Service
- 3. Utility Services Associates
- Wachs Water Services

An Evaluation Committee was formed and evaluated the vendor's proposals based on the following criteria:

No.	<u>Criteria</u>	Weighting
1.	Projects team and experience on past similar projects:	40%
2.	Leak detection technology and plan for implementation:	40%
3.	Cost:	20%

Jason Helm, P.E., General Manager, CEO M. Troy Stout, P.E., Assistant General Manager, CAO Todd Marti, MPA, P.E. Assistant General Manager, District Engineer

The criteria were graded from 0-5, with 5 being the highest grade. The grades were then multiplied by the appropriate weighting factor to determine the total score. The points for cost were awarded by comparison of the total cost proposed vs. the number of miles of pipe inspected for leaks. The lowest cost per mile Vendor received all 20 points. All other Vendors received a weighted portion of the points according to their cost proposal percentage above the lowest proposed cost, with a proposal at twice the lowest cost receiving none of the points.

The Evaluation Committee included the following: Todd Marti (Assistant General Manager/District Engineer), Dustin Martindale (Water Systems Director), Troy Stout (Assistant General Manager), Shawn Ellis (Water Systems Division Manager), Michelle Ketchum (Director of Administrative Services), Victor Narteh (Director of Engineering), Jeremy Gregory (Staff Engineer). The Committee convened on Tuesday, January 12, 2021, to rank the proposals, and the results are as follows (out of 100 total):

PROPOSER	SCORE
Wachs Water Services	80.00
Proposer B	76.35
Proposer C	76.00
Proposer D	40.00

In December 2020, the Districts Board approved the budget for this work in the amount of \$55,500. Granger-Hunter Improvement District and Jordan Valley Water Conservancy District entered a Member Agency Water Conservation Funding Agreement, which outlines a costsharing structure between the two Districts. Jordan Valley Water Conservancy District has agreed to cover 60 percent of the cost of leak detection (\$33,300.00), and Granger-Hunter improvement District has agreed to cover 40 percent of the cost (\$22,200.00). Wachs Water Services proposal was priced at \$51,400.00.

The Committee ranked Wachs Water Services the highest with 80 points out of 100 possible. Based on this analysis, I recommend proceeding with requesting the Board of Trustees approve a contract with Wachs Water Services in the amount of \$51,400,00 for leak detection services.

Jason Helm, P.E., General Manager, CEO M. Troy Stout, P.E., Assistant General Manager, CAO Todd Marti, MPA, P.E. Assistant General Manager, District Engineer



Wastewater Equipment Purchase Approval

<u>Combination Single Engine Sewer Cleaner with Vacuum System and Heavy Duty Truck</u> and Chassis

Purchase Description: During the 2021 Budget, the board approved \$450,000.00 for the purchase of a new combination truck to replace an existing unit the has met its optimal life cycle benefit. Purchase shall include procurement of a combination sewer clean mounted on a heavy duty truck chassis.

Bid Summary: The District solicited bids from State Approved Vendors – Cooperative Contracts and received pricing from the following two (2) entities, in line with the specifications:

1) Dawson Infrastructure Solutions \$449,798.00.

2) Owen Equipment / Premier Truck Group \$448,304.83.

Bid Details:

<u>Dawson Infrastructure Solutions (State Contract MA3254)</u> - Includes Sewer Equipment Company upfit with installation on Freightliner 114SD truck and chassis for a total \$449,798.00.

Owen Equipment (State Contract MA2153) / Premier Truck Group (State Contract MA1460) – Includes purchase of Vactor 2100i including installation from Owen Equipment in the amount of \$335,876.83 and the purchase of a Freightliner 114SD truck and chassis in the amount of \$112,428.00 for a total of \$448,304.83. Owen Equipment requires customer to purchase truck and chassis directly from a manufacturer resulting in two separate purchase contracts.

In compliance with State of Utah Approved Vendor solicitation stipulations, the low bid process performed has been determined to provide the best value to the District by comparing multiple State of Utah Cooperative Contracts vendor bids.

Approval Requested: Consider approval for the purchase of a Vactor 2100i combination single engine sewer cleaner with vacuum system mounted on a Freightliner 114SD heavy duty truck and chassis in the amount of \$448,304.83.



Figure 1 - Vactor 2100i installed on heavy duty truck and chassis.



Wastewater Equipment Purchase Approval



2885 South 3500 West * P.O. Box 701110 * West Valley City, Utah 84170-1110 * Phone (801) 958-1551 * Fox (801) 958-567 * www.ghid.org

Memorandum

Date: January 13, 2021

To: Jason Helm, P.E., General Manager

From: Ricky Necaise, Director of Wastewater Systems

Subject: Purchase of Combination Sewer Cleaning Truck

Troy Stout, P.E., Assistant General Manager
Todd Marti, MPA, P.E., Assistant General Manager/District Engineer

During the 2021 Budget, the board approved \$450,000.00 for the purchase of a new combination truck to replace an existing unit the has met its optimal life cycle benefit. Purchase shall include procurement of a combination sewer clean mounted on a heavy duty truck chassis.

The District solicited bids from State Approved Vendors and received the following two (2):

Dawson Infrastructure Solutions \$449,798.00.
 Owen Equipment / Premier Truck Group \$448,304.83.

<u>Dawson Infrastructure Solutions (State Contract MA3254)</u>- Includes Sewer Equipment Company upfit with installation on Freightliner 114SD truck and chassis for a total \$449,798.00.

Owen Equipment (State Contract MA2153) / Premier Truck Group (State Contract MA1460) – Includes purchase of Vactor 2100i including installation from Owen Equipment in the amount of \$335,876.83 and the purchase of a Freightliner 114SD truck and chassis in the amount of \$112,428.00 for a total of \$448,304.83. Owen Equipment requires customer to purchase truck and chassis directly from a manufacturer resulting in two separate purchase contracts.

State of Utah Approved Vendor - Cooperative Contract Stipulations

The vendors on this multiple award are listed in the Relate Contracts section below. Users are to review the contracts for available equipment and associated prioring. <u>Users should determine the best value to their organization by comparing vendors.</u>

Eligible Users must adhere to the following instructions:

L'Engineeing Projectit286 Rushion Weier Treatment Plants_Skittingts_Filter Prepuethaur0280 ROWTP Filter Prepuethaue Selection - Memodes

Jason Helm, I*.E., General Manager, CEO
M. Iroy Stout, I*.E., Assistant General Manager, CCO
Todd Marb, MI*A, I*.E. Assistant General Manager, District Enginee

Debra K. Armstrong, Chili Russell Sendenson, Truit in

- Make sure to identify your organization as a government entity and provide the contract number in order to receive contract pricing.
- It is the responsibility of the User to ensure that the vendor is given the correct delivery and billing address.
- Users should return any invoice to the vendor reflecting incorrect pricing. Other items or services that are not listed on the contract must be invoiced separately.

In compliance with State of Utah Approved Vendor solicitation stipulations, the low bid process performed has been determined to provide the best value to the District by comparing multiple State of Utah Cooperative Contracts vendor bids.

Approval Requested: Consider approval for the purchase of a Vactor 2100i combination single engine sewer cleaner with vacuum system mounted on a Freightliner 114SD heavy duty truck and chassis in the amount of \$448,304.83.

25Grg/mering Projectal/SIBI Runhiso Weier Treatment Plant/J_Bidding(1_Filter Propundment/SIBI RGWTP Filter Propundment Selection - Memo

Jason Helm, I*Iz., General Manager, CEO M. I roy Stout, I*Iz., Assistant General Manager, COO Toold Marts, NPA, I*Iz. Assistant General Manager, District Enginer

Dabra K. Armstrong, Chili Russell Sandenson, Traitis Cores L. Mushtrer, Traitis

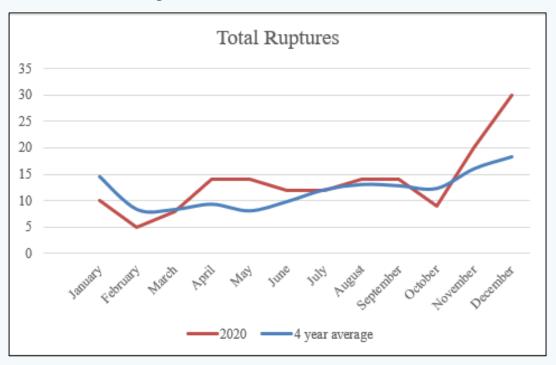


Water Breaks and Leaks

Breaks & Leaks Combined Totals															
	GH	ID Br	eaks				GHID Leaks Total				l Rup	tures			
2016	2017	2018	2019	2020	Year	2016	2017	2018	2019	2020	2016	2017	2018	2019	2020
12	18	10	12	8	January	8	3	4	1	2	20	21	14	13	10
5	8	5	9	3	February	5	1	1	4	2	10	9	6	13	5
1	5	4	1	5	March	5	5	1	9	3	6	10	5	10	8
7	5	9	4	4	April	4	1	2	2	10	11	6	11	6	14
1	4	2	0	9	May	•			5	5	3	6	7	5	14
3	5	4	3	7	June	June 1 July 7		7	5	5	4	8	11	8	12
5	5	5	4	6	July			5	8	6	12	14	10	12	12
3	5	7	3	5	August	3	10	6	7	9	6	15	13	10	14
3	9	6	6	6	September	5	5	6	5	8	8	14	12	11	14
1	5	6	15	5	October	7	8	3	3	4	8	13	9	18	9
6	2	13	14	15	November	6	9	4	2	5	12	11	17	16	20
18	17	7	8	26	December	4	3	5	3	4	22	20	12	11	30
65	88	78	79	99	Totals to Date	57	59	49	54	63	122	147	127	133	162
65	88	78	79	99	Annual Totals	57	59	49	54	63	122	147	127	133	162
+35% -11% +1% +25% +4% -17% +10% +17% +20% -14%									+5%	+21.8%					
	% (Thange fr	om Prior	Year			%(Change fr	om Prior	Year		% Chan	ge from P	rior Year	

Waterline breaks and leaks totaled 26 breaks and 4 service leaks in December 2020. The District experienced a higher-than-average number of breaks this December, and crews worked diligently to restore water services and keep our customers in water.

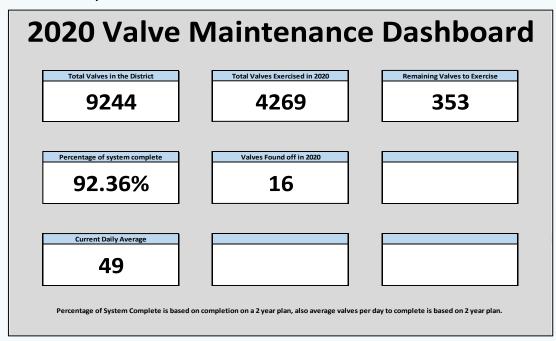
Four Year Average Trends



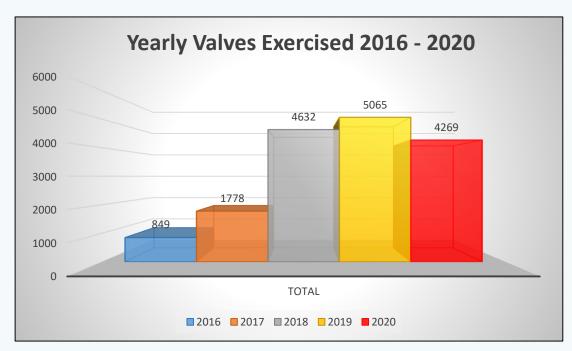
The District's breaks and leaks continued above the four-year trendline in December 2020.



Valve Inspections



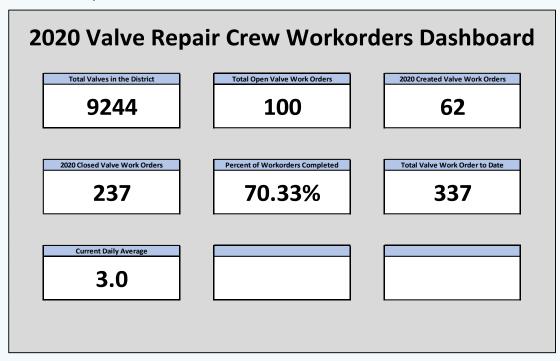
As of the end of December 2020, the District's valve crew has inspected and exercised 4,269 valves. The valve exercise program is on a two-year schedule to complete all the valves in the District. Currently, the valve crew is 92.36 percent complete for this year's valves to stay on track for our two-year plan.



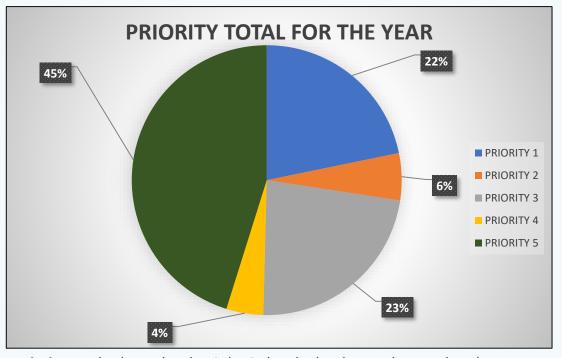
Above is a graph depicting the number of valves the District has exercised and inspected over the past five years. The District is currently on track to finish the year at or near the 2018 level of valves exercised.



Valve Repair Crew



To date the District's valve repair crew has located and repaired 237 valves representing approximately 70.33 percent of the open valve work orders completed in 2020.



Priority 1: A broken valve that is buried under hardscape that needs to be replaced or repaired.

Priority 2: A broken valve that is buried under landscape that needs to be replaced or repaired.

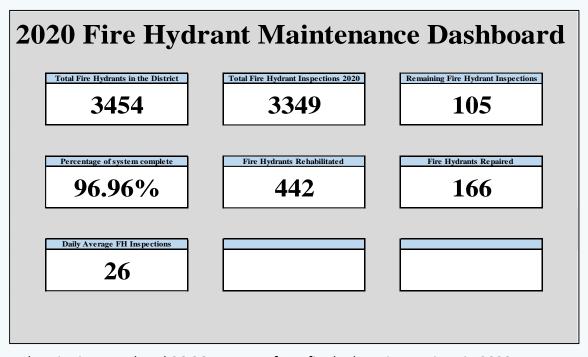
Priority 3: A valve box in hardscape that needs to be realigned so that our crews can operate the valve properly.

Priority 4: A valve box in landscape that needs to be realigned so that our crews can operate the valve properly.

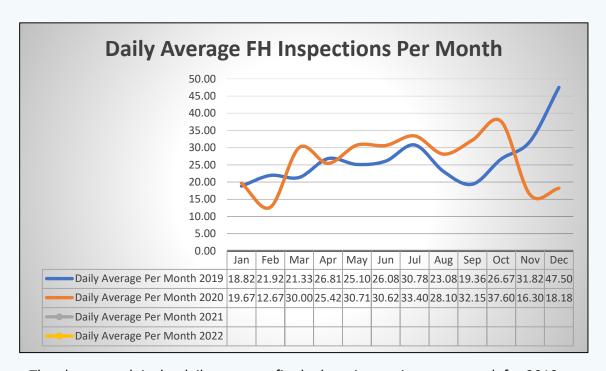
Priority 5: Locating valves that may be buried or misplaced on our map.



Fire Hydrant Maintenance



The District completed 96.96 percent of our fire hydrant inspections in 2020, completing the year 105 fire hydrant inspections shy of our goal of 3,349 fire hydrant inspections.

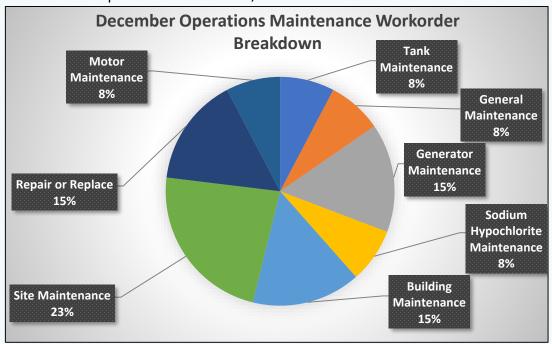


The above graph is the daily, average, fire hydrant inspections per month for 2019 and 2020.



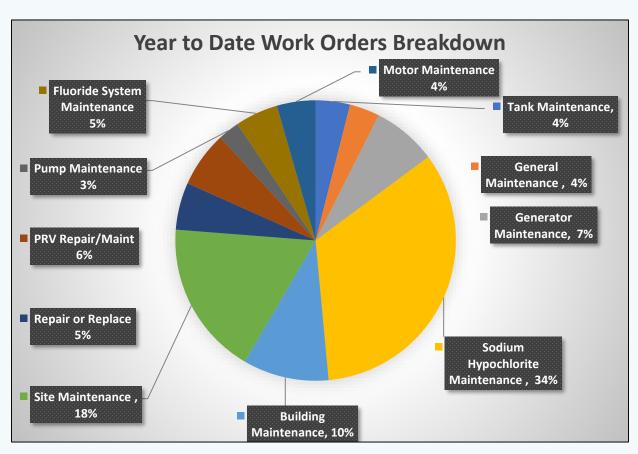
Operations Maintenance

In December, the water operation maintenance crew completed 18 PRV inspections and 25 preventative water site inspections. The water maintenance crew also completed 13 work orders, which includes:



- 1 Tank Maintenance
- 1 General Maintenance
- 2 Generator Maintenance
- 1 Sodium Hypochlorite Maintenance
- 2 Building Maintenance
- 3 Site Maintenance
- 2 Repair or Replace
- 1 Motor Maintenance

Year End Work Order Totals



The above chart is a representation of work order categories completed and the percentages of each category completed for 2020.

Wastewater Maintenance Report


- Wastewater Maintenance –The WW Maintenance staff focused on the annual manhole inspections. There was also the near blockage on one of our trunk lines, where a contractor dropped asphalt down a manhole and nearly blocked the entire channel off with the asphalt.
- Wastewater Pumps Stations The WWPS staff worked on routine proactive maintenance and reactive repair and replace maintenance. The wipes got the best of one of our grinders and completely jammed it, causing it to trip and not operate anymore.
- Pretreatment Pretreatment is researching and performing data analysis, trying to figure the cause of the increase in TSS at the interceptor. Collecting data, performing District wide sampling, and research should help resolve the higher levels of TSS at the source. This research will allow the District to set reasonable benchmarks and focus on intentionally lowering the TSS levels.





Depicts 2020 totals for the Wastewater Maintenance Division

	Total Footage	YTD Total Footage	YTD Total	YTD Total	YTD Total	YTD Total
	of Gravity	of Pipe Cleaned	Footage of	Footage	Footage for	Estimated
	Sewer Pipe in	(Not Including Root	Pipe	Cleaned for	Hotspot	Gallons of
	District	Removal/Hotspots)	CCTV'D	Root Removal	Cleaning	Water Used
	1,605,120	858,955	521,432	28,343	100,258	889,700
1	% of Pipe	53.51 %				
	Cleaned	33.31 /6		_		
	% of Pipe		32.49 %			



This image depicts hot asphalt that was dropped into a manhole that had hardened at Hunter Park. This happened when paving for the MVC project was performed. It was restricting flow and beginning to plug off the 18" sewer main on 3500 S.



This image depicts the asphalt that was removed from the manhole at Hunter Park. The picture doesn't do much justice, but the contractor removed approximately ten 5- gallon buckets of asphalt




This image depicts the manhole after the asphalt was removed from the manhole and displays what it looks like under normal operation.





This is a Channel Grinder (Muffin Monster) we pulled in December. You can see the rags and wipes that have accumulated.



We had to use a hammer and chisel to remove the wipes from between the cutters on the Muffin Monster. You can see the wipes between the cutters.



This picture shows how the Muffin Monster should look under normal conditions without the wipes between the cutters.



GHID Interceptor Sample Results

	dillo interceptor Sample Results												
		FLOW (MGD)			BOD (n	ng/L)		TSS (mg/L)				
Year	2017	2018	2019	2020	2017	2018	2019	2020	2017	2018	2019	2020	
Jan	15.04	11.62	12.64	12.47	220.29	240.86	244.86	245.86	172.86	196.14	182.14	237.71	
Feb	14.44	11.62	12.41	14.49	220.14	209.86	240.57	212.43	173.71	199.00	173.43	215.43	
Mar	14.03	13.35	14.09	12.82	189.86	210.71	245.71	234.57	156.71	187.43	163.14	229.43	
Apr	14.42	12.92	16.34	12.74	185.29	214.00	216.43	187.43	163.14	199.14	174.71	253.57	
May	13.52	13.41	14.41	12.61	186.57	177.71	205.71	251.71	161.00	185.43	166.00	239.86	
Jun	12.67	11.97	13.51	12.99	208.14	241.00	192.57	228.57	157.71	214.29	170.43	230.29	
Jul	13.87	11.47	11.88	11.70	221.00	217.43	220.71	217.00	182.71	196.14	198.86	251.50	
Aug	12.04	11.25	11.84	11.18	201.86	202.00	235.57	250.00	204.43	212.71	233.86	264.00	
Sep	12.12	10.70	11.95	11.39	216.43	240.14	230.71	250.43	193.14	212.00	219.57	273.43	
Oct	12.01	11.67	11.36	10.68	237.86	228.71	279.00	254.00	199.00	203.29	252.57	276.57	
Nov	11.49	10.79	11.13	10.79	221.71	245.86	210.86	231.14	202.29	202.29	240.14	250.71	
Dec	11.45	11.24	12.39		233.00	240.00	276.86		209.43	205.43	223.00		
AVG	13.09	11.83	12.83	12.17	211.85	222.36	233.30	233.01	181.34	201.11	199.82	247.50	
	Percent				Percent				Percent				
	Change	-10%	8%	-5%	Change	5%	5%		Change	11%	-1%	24%	

