THE BOARD OF TRUSTEES OF THE GRANGER-HUNTER IMPROVEMENT DISTRICT

<u>PUBLIC NOTICE</u> is hereby given by the Board of Trustees that Granger-Hunter Improvement District will hold a Board Meeting at 3:00 p.m. on Tuesday, March 21, 2023, at its main office located at 2888 South 3600 West, West Valley City, Utah. Trustees and members of the public are able to attend this meeting in person or electronically through www.ghid.org.

Agenda

A. GENERAL

- 1. Call to order Welcome Report those present for the record
- 2. Public Comments
- 3. Consider approval of the February 21, 2023 Board Meeting Minutes
- 4. Discuss potential conflicts of interest

B. OUR COMMUNITY

- 1. Legislative Update
- 2. Jordan Valley Water Conservancy District Review
- 3. Central Valley Water Reclamation Facility Review

C. OUR TEAM

- 1. Review of compensation assessments in alignment with the Employee Handbook (Personnel Policy) Chapter Three Compensation.
- 2. Review & consider approval of the revised Employee Handbook (Personnel Policy) Chapter Five Work Schedules.
- 3. Cell Phone Policy Discussion

D. OUR OPERATIONS

- 1. Review & discuss Financial Report for February 2023
- 2. Review & discuss Paid Invoice Report for February 2023
- 3. Consider appointment of Audit Committee Chair and consider appointment of Audit Committee member(s) who have professional financial expertise.
- 4. Administrative Services Update
- 5. Water Maintenance Update
- 6. Wastewater Maintenance and Fleet Update
 - a. Consider adoption of the Municipal Wastewater Planning Program (MWPP) Report for the year ending 2022 that will be submitted to the State of Utah Department of Environmental Quality.
- 7. Water Supply Review
- 8. Capital Projects Update
 - a. Consider award of a Construction Contract for the 20I: Redwood Road Waterline Replacement Project to Silver Spur Construction in the amount of \$12,500, 000.00.
 - b. Consider award of a Contract Amendment for Construction Phase Services for the 20A&I: Redwood Road Water and Sewer to Bowen, Collins & Associates in the amount of \$155,958.00.
 - c. Consider approval of a Construction Contract for the 23A: Sewer Rehabilitation Project with Insituform Technologies, LLC in the amount of \$765,587.00.
 - d. Consider approval of a Construction Contract for the 23N: Parkway Waterline Replacement Project with Cody Ekker Construction, Inc. in the amount of \$145.065.00.
 - e. Consider approval of an Engineering Contract for the 23D: Acord Reservoir and Repairs Project to Infinity Corrosion Group in the amount of \$53,500.00.
- 9. Engineering Department Update

E. CLOSED SESSION

F. BOARD MEMBERS INPUT, REPORTS, FOLLOW-UP ITEMS OR QUESTIONS

G. CALENDAR

1. The next board meeting will be April 18, 2023

MINUTES OF THE GRANGER-HUNTER IMPROVEMENT DISTRICT BOARD MEETING

The Meeting of the Board of Trustees of the Granger-Hunter Improvement District (GHID) was held Tuesday, February 21, 2023, at 3:00 P.M. at the District office located at 2888 S. 3600 W., West Valley City, Utah.

This meeting was conducted electronically in accordance with the Utah Open and Public Meetings Act (Utah Code Ann. (1953) §§ 52-4-1 et seq.) and Chapter 7.12 of the Administrative Policy and Procedures Manual ("Electronic Meetings").

Trustees Present:

Debra Armstrong Chair Corey Rushton Trustee Roger Nordgren Trustee

Staff Members Present:

Jason Helm General Manager/Treasurer

Todd Marti Assistant General Manager/District Engineer

Troy Stout Assistant General Manager/Chief Operating Officer

Michelle Ketchum
Dustin Martindale
Ricky Necaise
Victor Narteh

Director of Administration
Director of Water Systems
Director of Wastewater
Director of Engineering

Justin Gallegos Director of Information Technology

Austin Ballard Controller/Clerk

Dakota Cambruzzi Human Resource Manager - *Electronically*

Kristy Johnson Executive Assistant

Brent Rose Legal Counsel – Clyde Snow & Sessions PC

Guests:

Adam Spackman System Administrator, GHID - Electronically

Darcy Brantly Accountant, GHID - *Electronically*Debra Harvey Customer Service, GHID - *Electronically*

Ian Bailey GIS, GHID – *Electronically*

Taylor Paetsch Customer Service, GHID – *Electronically*

Doug Bradfield Division Supervisor of Engineering, GHID - Electronically

A copy of the exhibits referred to in these minutes is attached and incorporated by this reference. The exhibits are also included in the official minute books maintained by Granger-Hunter Improvement District.

CALL TO ORDER

At 3:00 P.M. Debra Armstrong called the meeting to order and recognized all

those present.

Public Comments

There were none.

Approval of the **January 24, 2023 Board Meeting Minutes** A motion to approve the Board Meeting Minutes from January 24, 2023, was made by Roger Nordgren. Followed a second from Debra Armstrong, the

motion passed as follows:

Armstrong – aye

Rushton - aye

Nordgren – aye

Conflicts of interest

There were none.

OUR COMMUNITY Legislative Update

Jason Helm presented the Legislative update. – See Legislative Update attached to these minutes for details.

Jordan Valley Water **Conservancy District**

Review

Mr. Helm presented the Jordan Valley Water Conservancy District (JVWCD)

review. - See JVWCD Review attached to these minutes for details.

Central Valley Water Reclamation Facility Review

Mr. Helm presented the Central Valley Water Reclamation Facility (CVWRF) review. Staff presented a CVWRF drone video to show the Board the progress of the facility updates. - See CVWRF Review attached to these minutes for details.

OUR TEAM

Review & Consider Approval of Revised Employee Handbook (Personnel Policy)

Jason Helm asked the Board to consider approval of the revised Employee Handbook (Personnel Policy) Chapter 11 Information Technology Resources Policy. After a discussion regarding the policy update, the Board asked the staff for further revision and present it at the next board meeting for approval with all changes highlighted to show previous policy.

Review & Consider Approval of Revised Administrative Policy

Mr. Helm asked the Board to consider approval of the revised Administrative Policy. Corey Rushton made a motion to approve the revisions as noted. Following a second from Roger Nordgren, the motion passed as follows:

Armstrong – aye

Rushton – aye

Nordgren – aye

OUR OPERATIONS

Review & Discuss Preliminary Financial Report for January 2023

Austin Ballard summarized the January 2023 Financial Report. Mr. Ballard presented a year-to-date revenues and expenses report. - See January 2023 Financial Report attached to these minutes for details.

Review & Discuss Paid Invoice Report for January 2023 Mr. Ballard discussed the January check report. Mr. Ballard noted the 2021 Bond principal and interest payment that was made in the month of January. The January check report totaled \$4,346,085.83 coming from six categories: Central Valley (36%), infrastructure (25%), Jordan Valley Water (11%), 2021 Bond principal and interest (9%), payroll taxes and employee benefits (8%), and other (11%). – See January 2023 Paid Invoice Report attached to these minutes for details.

Consider Approval of Interlocal Cooperation Agreement with Salt Lake County Clerk Elections Divisions for Election Services Mr. Ballard asked the Board to consider approval of the Interlocal Cooperation Agreement with Salt Lake County Clerk Elections Divisions for election services good faith estimate of \$66,147.00. After a discussion regarding the election costs, Debra Armstrong made a motion to approve the agreement as noted. Following a second from Roger Nordgren, the motion passed as follows:

Armstrong – aye

Rushton – aye

Nordgren – aye

Water Maintenance Update Troy Stout presented the water maintenance update. Mr. Stout noted there were only two leaks for the month of January. – See Water Maintenance Update report attached to these minutes for details.

Wastewater Maintenance Update Mr. Stout presented the wastewater maintenance and fleet report. – See the Wastewater Maintenance and Fleet Update report attached to these minutes for details.

Consider Ratification for Purchase of One (1) Ford F550 from Ken Garff and Crane Utility Body from Truck Equipment, LLC Mr. Stout asked the Board to consider ratification of the purchase of one (1) Ford F550 in the amount of \$63,611.00 from Ken Garff Ford and a Crane Utility Body, in the amount of \$102,478.30 from Truck Equipment, LLC for a combined total of \$166,089.30. Roger Nordgren made a motion to approve the purchase as noted. Following a second from Corey Rushton, the motion passed as follows:

Armstrong – aye

Rushton – aye

Nordgren – ave

Water Supply Review

Todd Marti presented the water supply review report. – See Water Supply Review report attached to these minutes for more details.

Capital Projects Update

Mr. Marti presented the Capital Projects update. – See Capital Projects Update attached to these minutes for details.

Consider Approval of a Sole-Source Purchase of Three (3) Replacement Muffin Monster Lift Station Channel Grinders from Waterford Systems/JWC Environmental Mr. Marti asked the Board to consider approval of a sole-source purchase of three (3) replacement Muffin Monster lift station channel grinders for \$112,318.09 to Waterford Systems/JWC Environmental. Corey Rushton made a motion to approve the purchase as noted. Following a second from Roger Nordgren, the motion passed as follows:

Armstrong – aye

Rushton – aye

Nordgren – aye

Mr. Marti presented the Engineering Department update. – See Engineering Department Update attached to these minutes for details.				
A closed session was not needed for this meeting.				
There were none.				
Inasmuch as all agenda items have been satisfied, Roger Nordgren made a motion to adjourn the meeting. Following a second from Debra Armstrong, the motion passed as follows and the meeting adjourned at 5:27 P.M.				
Armstrong – aye Rushton – aye Nordgren – aye				
Debra K. Armstrong, Chair				
]				

Austin Ballard, Clerk

OUR COMMUNITY

- Legislative Update
- Jordan Valley Water Conservancy District Review
- Central Valley Water Reclamation Facility Review



HB 22 (2nd Sub.)

Local District Amendments

Rep. Barlow

This bill is endorsed by the Utah Association of Special Districts. The bill changes the name of Local Districts back to Special Districts.

Passed House 72-0-2 (1/17/23), Passed Senate 27-0-2 (2/10/23) Governor Signed

HB 33 (1st Sub.)

Water Related Liability Amendments

Rep. Albrecht

This bill codifies the current case law protecting the owners of water conveyances from liability caused by the introduction of storm water runoff into their conveyance system which then causes water damage to other property owners. The bill is recommended and supported by the Farm Bureau and has been endorsed by various water related interim committees and task forces.

Passed House 70-0-5 (1/31/23), Passed Senate 23-0-6 (2/10/23) Bill Enrolled

HB 77 (2nd Sub.)

Local District Revisions

Rep. Barlow

This is the second bill associated with the name change of Local Districts to Special Districts.

Passed House 72-0-2 (1/17/23), passed Senate 27-0-2 (2/13/23) Governor Signed

HB 97

Government Records Access Amendments

Rep. Stoddard

This bill amends the Government Record Access Act by including a definition for electronic communications devices (cell phone, computer, iPad, etc.). Electronic communications devices, even if personally owned, but used for local government purposes (texts, emails, etc.) would be subject to GRAMA requests.

In House Rules Committee (1/17/23) Filed for bills not passed



HB 150 (3rd Sub.)

Emergency Water Shortages Amendments

Rep. Albrecht

This is a follow-up bill to HB 168 adopted by the 2022 General Session. In emergencies, hydroelectric water rights may be protected along with domestic, culinary water rights. A working group under the direction of the State Engineer has been working during the interim on these changes. The bill was vetted and supported by the various interim water groups. Fiscal Note-\$5M one-time

Passed House 70-1-4 (2/9/23), Passed Senate 23-0-6 (2/28/23) Bill Enrolled

HB 173 (3rd Sub.)

Government Attorney Fees Amendments

Citizen Empowerment Task Force

Rep. Birkeland

The bill was modified to create the Citizen Empowerment Task Force to study ways of removing barriers for a citizen to exercise the citizen's due process rights in relation to noncriminal administrative or court action taken against the citizen by a government entity.

House Circled, not reintroduced. Filed for bills not passed

HB 272 (2nd Sub.)

Water Efficient Landscape Amendments

Rep. Owens

Government and county facilities.

This bill intended to restrict the use of lawn or turf by certain governmental entities.

Passes House 38-33-4 (2/27/23), Failed Senate 10-14-5 (3/3/23) Filed for bills not passed

HB 286

Great Salt Lake Funding Modifications

Rep. Briscoe

This bill changes the recipient of the revenue generated from a 1/16% sales and use tax from the Water Infrastructure Restricted Account to the Great Salt Lake Account for five years.

In House Rules Committee Filed for bills not passed



HB 307 (3rd Sub.)

Utah Water Ways

Rep. Musselman

This bill directs oversight of the creation of a partnership and the state's role in that partnership; outlines powers and duties of partners; addresses the selection of an executive director and board of directors; requires reporting; and addresses role of water supply entities.

Fiscal Note- \$2M one-time and \$1M ongoing Passed House 71-0-4 (2/6/23), Passed Senate 25-0-4 (2/28/23). Bill Enrolled

HB 345 (1st Sub.)

Local District Property Tax Amendments

Rep. Peterson

This bill requires a member of a board of trustees of certain local districts to report contemplated property tax increases and certain bond issuances; and allows a legislative body to express the legislative body's sentiment regarding the local district's contemplated property tax increase or bon issuance.

Passed the House 71-0-4 (2/13/23), Senate passed 24-0-5 (3/3/23) Bill Enrolled

HB 349 (4th Sub.)

Water Reuse Projects Amendments

Rep. Snider

This bill would prohibit water reuse projects in the Great Salt Lake basin unless the water right is owned by the federal government or is used to supply water to the Great Salt Lake. CVWRF has met with the sponsor to propose revisions to include and broaden an exception for existing projects.

Passed the House 71-0-4 (2/13/23), Senate passed 22-0-7 (3/3/23) Bill Enrolled

HB 370 (4th Sub.)

Utility Infrastructure Amendments

Rep. Albrecht

This bill makes it a criminal offense to destroy, damage, or tamper with a critical infrastructure facility and to impersonate a critical infrastructure facility officer or employee.

Passed Senate 26-0-3 (2/28/23), House concurred with Senate changes 70-1-4 (3/1/23).

Bill Enrolled



HB 450 (1st Sub.)

Landscaping Requirements

Rep. Wilcox

This bill modifies provisions regarding water wise landscaping. It defines water wise plant material and adds a new requirement that associations may not require a property owner to have more than 50% vegetative coverage on the property.

Passed Senate 20-6-3 (3/3/23), House concurred with Senate changes 70-1-4 (3/3/23).

Bill Enrolled



SB 34 (1st Sub.)

Water Infrastructure Funding Study

Sen. McCay

Senator McCay has expressed concern about Water purveyors' ability to use property tax revenue for water infrastructure, treatment, and delivery. An agreed upon interim step in this process is to direct the Department of Natural Resources department to study this issue and submit a written report to multiple agencies including the Taxation Interim Committee.

Senate passed 25-0-4 (2/14/23), House passed 72-0-3 (2/28/23), then passed amendment #1 69-2-4 (2/28/23), Senate concurred 27-0-2 (3/1/23).

Bill Enrolled

SB 53 (1st Sub.)

Groundwater Use Amendments

Sen. Vickers

This bill makes technical corrections to the existing groundwater statute making it clear that while a water right is being considered as a source for a recharge project, the water right is exempt from the seven-year requirement to use or become eligible for forfeiture. The bill helps the Iron County Water Conservancy District recharge projects and similar projects for other water conservancy districts.

Senate passed 27-0-2 (2/1/23), House passed 74-0-1 (2/9/23)

Bill Enrolled

SB 76 (3rd Sub.)

Water Amendments

Sen. Sandall

This bill requires certain municipal and county planning commissions to consult with the Division of Water Resources in development of general plans; requires counties to notify certain public water systems and request feedback on how elements of the general plan affect certain water planning; provides for action by the director of the Division of Drinking Water to establish regional source and storage minimum sizing standards or adjust system-specific sizing standards; and provides what may be included in a water conservation plan.

Fiscal Note-\$500,000 one-time and \$130,000 ongoing

Senate passed 28-0-1 (2/1/23), House passed 72-0-3 (2/28/23), Senate concurred with House amendment 27-0-2 (3/1/23). Bill Enrolled



SB 118 (5th Sub.)

Water Efficient Landscaping Incentives

Sen. Sandall

This bill authorizes water conservancy districts to receive grants to provide incentives; provides conditions on when an owner may receive an incentive; addresses rulemaking authority; and addresses tracking of local government implementation of water use efficiency standards. Fiscal Note-\$10M ongoing

Passed Senate 28-0-1 (2/6/23), passed House 60-12-3 (3/1/23) Bill Enrolled

SB 119

Per Capita Consumptive Use

Sen. McKell

This bill sets the definitions for measuring water usage in the state to reflect the way other states account and measure water use.

Passed Senate 22-1-6 (2/3/23), passed House 68-3-4 (2/15/23) Bill Enrolled

SB 127 (1st Sub.)

Cybersecurity Amendments

Sen. Harper

This bill will require governmental entities in the state to report a breach of system security to the Utah Cyber Center and will require governmental websites to use an authorized top-level domain by Jan 1, 2025.

Passed Senate 26-0-3 (2/14/23); passed House 72-0-3 (3/1/23) Bill Enrolled

SB 190

Utility Shut Off Protection Amendments

Sen. Pitcher

This bill modifies a program that prohibits a utility provider from disconnecting a customer's water, gas, or electricity during certain periods in the year, and during certain sever weather; and requires a utility provider to provide notice to a customer that includes information about the program prior to disconnecting an essential utility during certain periods of the year.

In Senate Business and Labor Committee Filed for bills not passed





Jordan Valley Water Conservancy Update— March 2023



JORDAN VALLEY WATER CONSERVANCY DISTRICT

Monthly Summary of Water Deliveries in Acre Feet
February 2023

Municipal and Industrial (M&I) Water Deliveries

Bluffdale City	Wholesale System	This Month	Previous Year	% Change	YTD	YTD Prev Year	YTD % Change	Fiscal YTD	Fiscal YTD Prev Year	Fiscal YTD % Change
Draper City 118.47 133.37 -11% 258.19 277.48 -7% 2,895.38 2,862.96 196 Granger-Hunter Improvement District 800.72 851.10 -6% 1.495.31 1,780.95 -16% 13,009.01 12,497.41 446 446 448.15 446 448.15 446 448.15 446 448.15 446 448.15 446 448.15 446 448.15 446 448.15 446 448.15 446 448.15 446 448.15 446 448.15 446 448.15 446 448.15 446 446 448.15 446 446.15 44	Bluffdale City	116.06	132.16	-12%	256.54	274.36	-6%	2,245.27	2,196.61	2%
Granger-Hunter Improvement District 800.72 851.10 -6% 1.495.31 1,780.95 -16% 13,009.01 12,497.41 4% Herriman City* 126.50 132.35 -4% 274.86 292.83 -6% 3,894.45 3,289.28 18% Composition 74.37 56.30 32% 149.72 49.84 58% 603.57 370.19 63% Kearns Improvement District 313.16 317.22 -1% 648.52 690.77 -6% 5,054.07 4,871.99 4% Magna Water District 64.29 62.81 2% 135.05 129.83 4% 525.68 534.57 -2% 438.40 525.68 534.57 -2% 438.40 525.68 534.57 -2% 438.40 525.68 534.57 -2% 438.40 549.50 549.	Copperton Improvement District	0.00	0.00		0.00	0.00		29.23	1.45	1916%
Herriman City	Draper City	118.47	133.37	-11%	258.19	277.48	-7%	2,895.38	2,862.96	196
Hoxcel Corporation 74.37 56.30 32% 149.72 94.84 58% 603.57 370.19 63%	Granger-Hunter Improvement District	800.72	851.10	-6%	1,495.31	1,780.95	-16%	13,009.01	12,497.41	4%
Magna Water District 313.16 317.22 1-96 648.52 699.77 -696 5,054.07 4,871.99 496	Herriman City³	126.50	132.35	-4%	274.86	292.83	-6%	3,894.45	3,289.28	18%
Magna Water District	Hexcel Corporation	74.37	56.30	32%	149.72	94.84	58%	603.57	370.19	63%
Midvale City 143.86 67.03 115% 275.68 183.38 50% 2,397.40 1,974.35 21%	Kearns Improvement District	313.16	317.22	-1%	648.52	690.77	-6%	5,054.07	4,871.99	4%
Riverton City 310.91 311.67 0% 653.75 610.81 7% 3,433.95 3,136.94 9% 500th Jordan City 497.34 488.14 2% 1,033.62 1,033.37 0% 11,331.77 10,100.88 12% 12% 100.05 14% 14% 14%	Magna Water District	64.29	62.81	2%	135.05	129.83	4%	525.68	534.57	-2%
South Jordan City3	Midvale City	143.86	67.03	115%	275.68	183.38	50%	2,397.40	1,974.35	21%
City of South Salt Lake 110.46 70.20 57% 180.90 148.61 22% 602.62 664.50 -9% Taylorsville-Bennion Improvement District 477.34 448.82 6% 924.57 905.24 2% 3,345.61 3,195.27 5% Utah Div. of Fac. Const. and Mgmt. 17.60 39.27 -55% 32.85 81.87 -60% 144.36 285.31 .49% WaterPro, Inc. 67.85 103.63 -35% 104.51 188.87 -45% 806.70 988.81 -18% City of West Jordan³ 796.83 774.19 3% 1,488.23 1,632.85 -9% 14,201.42 12,359.16 15% White City Water Improvement District 0.00	Riverton City	310.91	311.67	0%	653.75	610.81	7%	3,433.95	3,136.94	9%
Taylorsville-Bennion Improvement District 477.34 448.82 696 924.57 905.24 296 3,345.61 3,195.27 596 Utah Div. of Fac. Const. and Mgmt. 17.60 39.27 -556 32.85 81.87 -60% 144.36 285.31 -49% WaterPro, Inc. 67.85 103.63 -35% 104.51 188.87 -45% 806.70 988.81 -18% City of West Jordan³ 796.83 774.19 396 1,488.23 1,632.85 -9% 14,201.42 12,359.16 15% White City Water Improvement District 0.00	South Jordan City ³	497.34	488.14	2%	1,033.62	1,033.37	0%	11,331.77	10,100.88	12%
Utah Div. of Fac. Const. and Mgmt. 17.60 39.27 -55% 32.85 81.87 -60% 144.36 285.31 -49% WaterPro, Inc. 67.85 103.63 -35% 104.51 188.87 -45% 806.70 988.81 -18% City of West Jordan² 796.83 774.19 3% 1,488.23 1,632.85 -9% 14,201.42 12,359.16 15% White City Water Improvement District 0.00	City of South Salt Lake	110.46	70.20	57%	180.90	148.61	22%	602.62	664.50	-9%
WaterPro, Inc. 67.85 103.63 -35% 104.51 188.87 -45% 806.70 98.81 -18% City of West Jordan³ 796.83 774.19 3% 1,488.23 1,632.85 -9% 14,201.42 12,359.16 15% White City Water Improvement District 0.00 14,091.90 15,502.88 -9% <td< td=""><td>Taylorsville-Bennion Improvement District</td><td>477.34</td><td>448.82</td><td>6%</td><td>924.57</td><td>905.24</td><td>2%</td><td>3,345.61</td><td>3,195.27</td><td>5%</td></td<>	Taylorsville-Bennion Improvement District	477.34	448.82	6%	924.57	905.24	2%	3,345.61	3,195.27	5%
City of West Jordan³ 796.83 774.19 3% 1,488.23 1,632.85 -9% 14,201.42 12,359.16 15% White City Water Improvement District 0.00 14,091.90 15,502.88 -9% Welby Jacob Water Users 0.00 0.00 0.00 0.00 0.00 0.00 14,091.90 15,502.88 -9% -9% -0 0.00	Utah Div. of Fac. Const. and Mgmt.	17.60	39.27	-55%	32.85	81.87	-60%	144.36	285.31	-49%
White City Water Improvement District 0.00	WaterPro, Inc.	67.85	103.63	-35%	104.51	188.87	-45%	806.70	988.81	-18%
Willow Creek Country Club ⁶ 0.12 0.11 8% 0.24 0.20 18% 205.29 172.32 19% Wholesale System Subtotal 4,035.88 3,988.36 1% 7,912.51 8,326.27 -5% 64,725.79 59,502.00 9% Retail System ² 301.91 294.05 3% 630.51 619.36 2% 5,032.62 4,849.13 4% Total Wholesale & Retail 4,337.79 4,282.42 1% 8,543.02 8,945.63 -5% 69,758.40 64,351.14 8% Other M&I Deliveries MWDSLS (Treated and Transported) ⁴ 161.20 431.25 -63% 185.12 800.75 -77% 7,409.17 7,866.42 -6% District Use (Non-revenue) ⁵ 26.03 25.69 1% 51.26 53.67 -4% 418.55 386.11 8% Other M&I Subtotal 187.22 456.95 -59% 236.38 854.43 -72% 7,827.72 8,252.53 -5% Total M&I Deliveries 4,525.01 4,73	City of West Jordan ³	796.83	774.19	3%	1,488.23	1,632.85	-9%	14,201.42	12,359.16	15%
Wholesale System Subtotal 4,035.88 3,988.36 1% 7,912.51 8,326.27 -5% 64,725.79 59,502.00 9% Retail System² 301.91 294.05 3% 630.51 619.36 2% 5,032.62 4,849.13 4% Total Wholesale & Retail 4,337.79 4,282.42 1% 8,543.02 8,945.63 -5% 69,758.40 64,351.14 8% Other M&I Deliveries MWDSLS (Treated and Transported) ⁴ 161.20 431.25 -63% 185.12 800.75 -77% 7,409.17 7,866.42 -6% District Use (Non-revenue) ⁵ 26.03 25.69 1% 51.26 53.67 -4% 418.55 386.11 8% Other M&I Subtotal 187.22 456.95 -59% 236.38 854.43 -72% 7,827.72 8,252.53 -5% Total M&I Deliveries 4,525.01 4,739.36 -5% 8,779.40 9,800.06 -10% 77,586.12 72,603.66 7% Irrigation a	White City Water Improvement District	0.00	0.00		0.00	0.00		0.00	0.00	
Retail System² 301.91 294.05 3% 630.51 619.36 2% 5,032.62 4,849.13 4% Total Wholesale & Retail 4,337.79 4,282.42 1% 8,543.02 8,945.63 -5% 69,758.40 64,351.14 8% Other M&I Deliveries MWDSLS (Treated and Transported)⁴ 161.20 431.25 -63% 185.12 800.75 -77% 7,409.17 7,866.42 -6% District Use (Non-revenue)⁵ 26.03 25.69 1% 51.26 53.67 -4% 418.55 386.11 8% Other M&I Subtotal 187.22 456.95 -59% 236.38 854.43 -72% 7,827.72 8,252.53 -5% Total M&I Deliveries 4,525.01 4,739.36 -5% 8,779.40 9,800.06 -10% 77,586.12 72,603.66 7% Welby Jacob Water Users 0.00 0.00 0.00 0.00 14,091.90 15,502.88 -9% Total Irrigation and Raw Water 0.00 0.00 0.00 </td <td>Willow Creek Country Club⁶</td> <td>0.12</td> <td>0.11</td> <td>8%</td> <td>0.24</td> <td>0.20</td> <td>18%</td> <td>205.29</td> <td>172.32</td> <td>19%</td>	Willow Creek Country Club ⁶	0.12	0.11	8%	0.24	0.20	18%	205.29	172.32	19%
Total Wholesale & Retail 4,337.79 4,282.42 1% 8,543.02 8,945.63 -5% 69,758.40 64,351.14 8% Other M&I Deliveries MWDSLS (Treated and Transported) ⁴ 161.20 431.25 -63% 185.12 800.75 -77% 7,409.17 7,866.42 -6% District Use (Non-revenue) ⁵ 26.03 25.69 1% 51.26 53.67 -4% 418.55 386.11 8% Other M&I Subtotal 187.22 456.95 -59% 236.38 854.43 -72% 7,827.72 8,252.53 -5% Total M&I Deliveries 4,525.01 4,739.36 -5% 8,779.40 9,800.06 -10% 77,586.12 72,603.66 7% Irrigation and Raw Water Deliveries Welby Jacob Water Users 0.00 0.00 0.00 0.00 14,091.90 15,502.88 -9% Total Irrigation and Raw Water 0.00 0.00 0.00 0.00 14,091.90 15,502.88 -9%	Wholesale System Subtotal	4,035.88	3,988.36	1%	7,912.51	8,326.27	-5%	64,725.79	59,502.00	9%
Other M&I Deliveries MWDSLS (Treated and Transported) ⁴ 161.20 431.25 -63% 185.12 800.75 -77% 7,409.17 7,866.42 -6% District Use (Non-revenue) ⁵ 26.03 25.69 1% 51.26 53.67 -4% 418.55 386.11 8% Other M&I Subtotal 187.22 456.95 -59% 236.38 854.43 -72% 7,827.72 8,252.53 -5% Total M&I Deliveries 4,525.01 4,739.36 -5% 8,779.40 9,800.06 -10% 77,586.12 72,603.66 7% Irrigation and Raw Water Deliveries Welby Jacob Water Users 0.00 0.00 0.00 0.00 14,091.90 15,502.88 -9% Total Irrigation and Raw Water 0.00 0.00 0.00 0.00 14,091.90 15,502.88 -9%	Retail System ²	301.91	294.05	3%	630.51	619.36	2%	5,032.62	4,849.13	4%
MWDSLS (Treated and Transported) ⁴ 161.20 431.25 -63% 185.12 800.75 -77% 7,409.17 7,866.42 -6% District Use (Non-revenue) ⁵ 26.03 25.69 1% 51.26 53.67 -4% 418.55 386.11 8% Other M&I Subtotal 187.22 456.95 -59% 236.38 854.43 -72% 7,827.72 8,252.53 -5% Total M&I Deliveries 4,525.01 4,739.36 -5% 8,779.40 9,800.06 -10% 77,586.12 72,603.66 7% Irrigation and Raw Water Deliveries Welby Jacob Water Users 0.00 0.00 0.00 0.00 14,091.90 15,502.88 -9% Total Irrigation and Raw Water 0.00 0.00 0.00 0.00 14,091.90 15,502.88 -9%	Total Wholesale & Retail	4,337.79	4,282.42	1%	8,543.02	8,945.63	-5%	69,758.40	64,351.14	8%
District Use (Non-revenue) ⁵ 26.03 25.69 1% 51.26 53.67 -4% 418.55 386.11 8% Other M&I Subtotal 187.22 456.95 -59% 236.38 854.43 -72% 7,827.72 8,252.53 -5% Total M&I Deliveries 4,525.01 4,739.36 -5% 8,779.40 9,800.06 -10% 77,586.12 72,603.66 7% Irrigation and Raw Water Deliveries Welby Jacob Water Users 0.00 0.00 0.00 14,091.90 15,502.88 -9% Total Irrigation and Raw Water 0.00 0.00 0.00 0.00 14,091.90 15,502.88 -9%	Other M&I Deliveries									
Other M&I Subtotal 187.22 456.95 -59% 236.38 854.43 -72% 7,827.72 8,252.53 -5% Total M&I Deliveries 4,525.01 4,739.36 -5% 8,779.40 9,800.06 -10% 77,586.12 72,603.66 7% Irrigation and Raw Water Deliveries Welby Jacob Water Users 0.00 0.00 0.00 14,091.90 15,502.88 -9% Total Irrigation and Raw Water 0.00 0.00 0.00 14,091.90 15,502.88 -9%	MWDSLS (Treated and Transported)⁴	161.20	431.25	-63%	185.12	800.75	-77%	7,409.17	7,866.42	-6%
Total M&I Deliveries 4,525.01 4,739.36 -5% 8,779.40 9,800.06 -10% 77,586.12 72,603.66 7% Irrigation and Raw Water Deliveries Welby Jacob Water Users 0.00 0.00 0.00 14,091.90 15,502.88 -9% Total Irrigation and Raw Water 0.00 0.00 0.00 14,091.90 15,502.88 -9%	District Use (Non-revenue)⁵	26.03	25.69	1%	51.26	53.67	-4%	418.55	386.11	8%
Irrigation and Raw Water Deliveries Welby Jacob Water Users 0.00 0.00 0.00 14,091.90 15,502.88 -9% Total Irrigation and Raw Water 0.00 0.00 0.00 14,091.90 15,502.88 -9%	Other M&I Subtotal	187.22	456.95	-59%	236.38	854.43	-72%	7,827.72	8,252.53	-5%
Welby Jacob Water Users 0.00 0.00 0.00 14,091.90 15,502.88 -9% Total Irrigation and Raw Water 0.00 0.00 0.00 14,091.90 15,502.88 -9%	Total M&I Deliveries	4,525.01	4,739.36	-5%	8,779.40	9,800.06	-10%	77,586.12	72,603.66	7%
Total Irrigation and Raw Water 0.00 0.00 0.00 14,091.90 15,502.88 -9%	Irrigation and Raw Water Deliveries									
•	Welby Jacob Water Users	0.00	0.00		0.00	0.00		14,091.90	15,502.88	-9%
Total Deliveries 4,525.01 4,739.36 -5% 8,779.40 9,800.06 -10% 91,678.02 88,106.54 4%	Total Irrigation and Raw Water	0.00	0.00		0.00	0.00		14,091.90	15,502.88	-9%
	Total Deliveries	4,525.01	4,739.36	-5%	8,779.40	9,800.06	-10%	91,678.02	88,106.54	4%

¹ The City of South Salt Lake contract is based on a fiscal year. All other contracts are based on a calendar year.

PRetail deliveries are finalized after billing. Preliminary estimates using AMI data are made for the month previous to today.

⁵ Contract amount is minimum purchase plus remediated water.

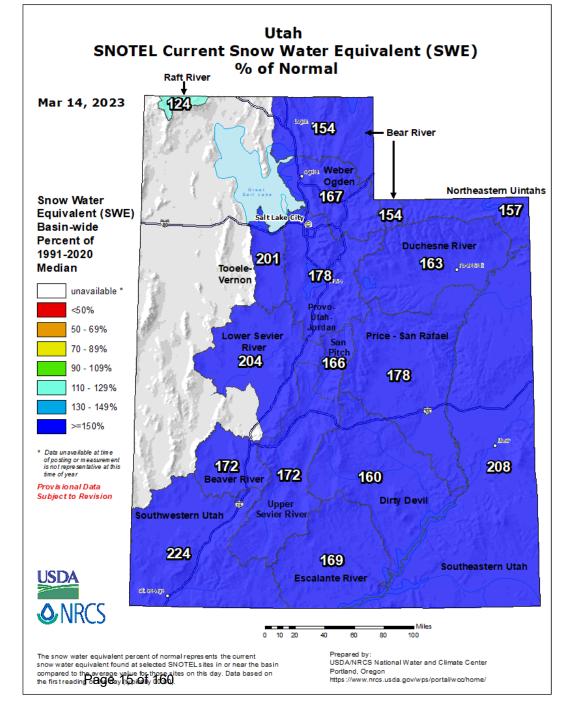
⁴ Water treated and transported for MWDSLS by JVWCD is delivered to Salt Lake City at 2100 South.

⁶ District Use (Non-revenue) includes water consumed in breaks, reservoir washing, fires, irrigation and facility potable water.

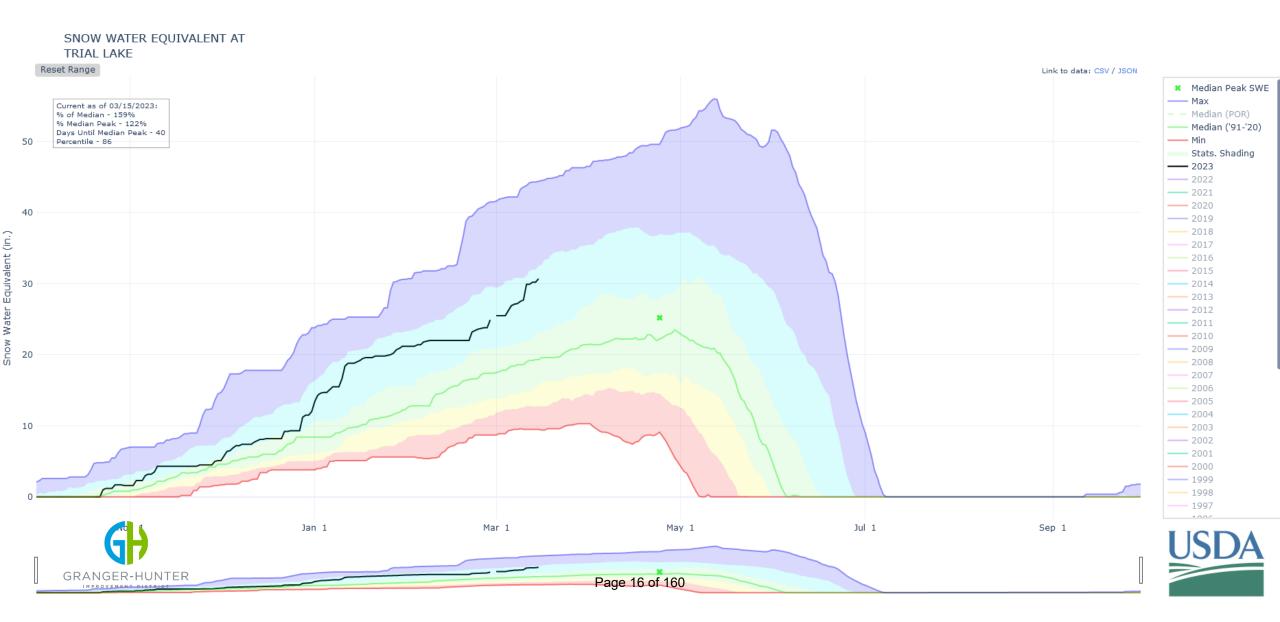
⁶ Willow Creek Country Club average annual usage is estimated at 350 acre-feet.

Jordan Valley
Water
Conservancy
Update— March
2023





Jordan Valley Water Conservancy Update- March 2023



Jordan Valley Water Conservancy Update— March 2023



Drought Response Actions

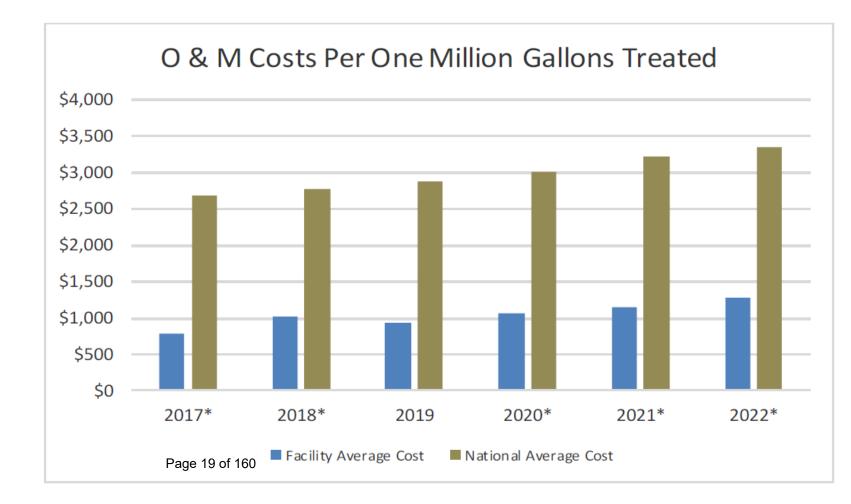
Water
Demand
Reduction
Targets and
Drought
Surcharges

Water Supply Availability Level	Water Shortage Description	Water Demand Reduction Target	Block 1 Wholesale Rate Surcharges	Retail Rate Surcharge
Level 0	Normal	None	n/a	n/a
Level 1	Moderate	5 - 10%	n/a	n/a
Level 2	Severe	10 - 20%	25%	Tier 3: 10% Tier 4: 25%
Level 3	Extreme	20 - 30%	50%	Tier 3: 25% Tier 4: 50%
Level 4	Critical/ e 1 Excep tional	30 - 50%	100%	Tier 3: 50% Tier 4: 100%



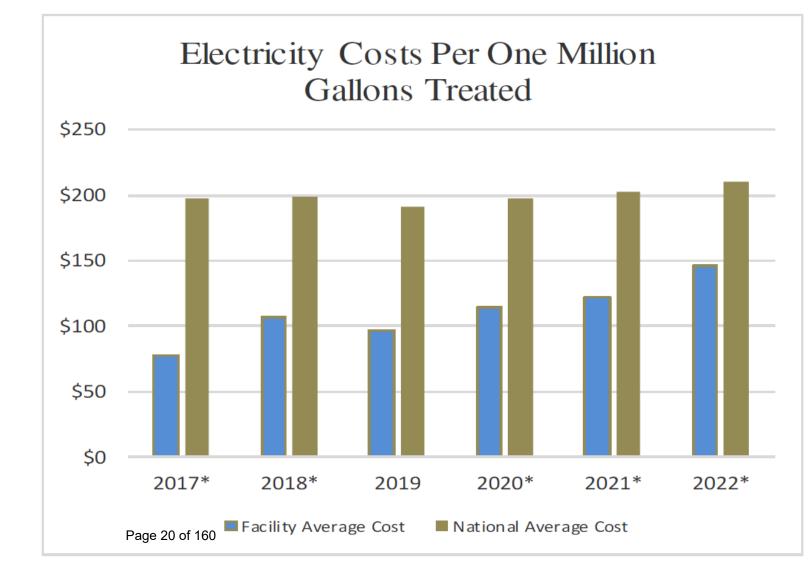
Costs Per One Million Gallons Treated:

Total Operation & Maintenance (O&M) Costs



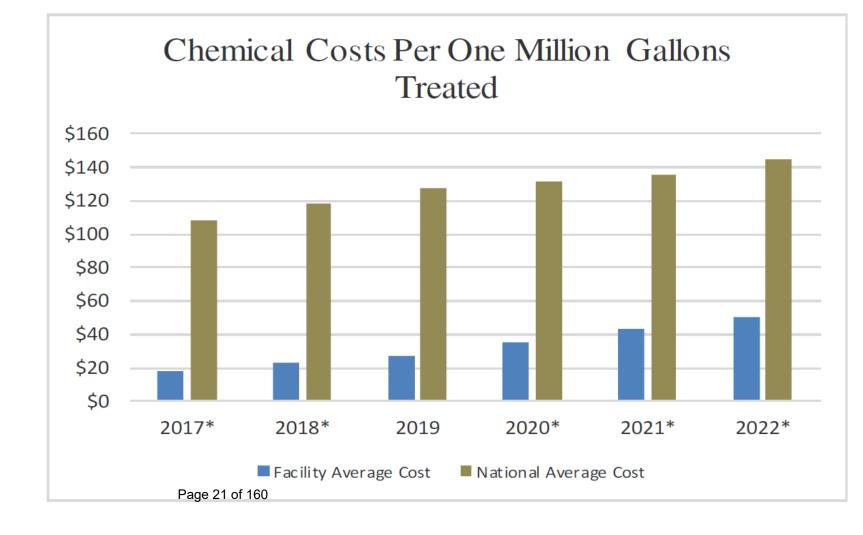


Electricity Costs





Chemical Costs





Capital Costs Per One Million Gallons Treated

Capital Depreciation Costs Chart

		Facility Cost Per
	Average Daily	One Million
Ye ars	Flow	Gallons Treated
2022	47.40	\$527
2021	48.02	458
2020	49.93	402
2019	50.93	335
2018	48.59	389
2017	52.22	278

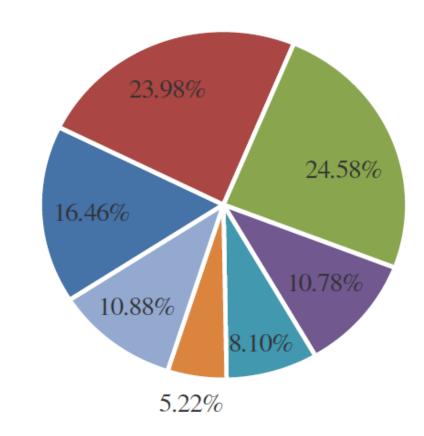
Information taken from NACWA Financial Survey/ Executive Highlights/ August 2019

*Projected from NACWA Single-Family Residential Service Charge 22 of 1160 dex



Member Entity Ownership

- Cottonwood
- Mt Olympus
- Granger-Hunter
- Kearns
- Murray
- South Salt Lake
- Taylorsville-Bennion





OURITEAM

- Review Employee Handbook (Personnel Policy) Ch. Three - Compensation
- Review Employee Handbook (Personnel Policy) Ch. Five - Work Schedules
- Cell Phone Policy Discussion



Review of Compensation Assessments in Alignment with the Employee Handbook (Personnel Policy)
Chapter Three - Compensation:

CDL Licensure and Certification Advancements

March 21, 2023



Objectives – Support Career Advancement





Career Mapping



Competitive Programs



Employee Advancement



Recruit Develop and Retain Top Talent



Successful Transition from Entry Level to Mid-Level within the Organization

- EUM Employee and Leadership Development, Community Sustainability, Operational Resiliency
- Values Sustainability, Quality, Fiscal Responsibility



Industry Standard Practices

Compensation adjustments for the following three career related achievements:



State of Utah Commercial Driver's License Class A or Class B CDL pending the position requirements



Water Distribution Operator Certification

Grade I-IV pending the agency size and policy requirements



Wastewater Collection System Operator Certification Grade I – IV pending the agency size and policy requirements

Review of Process Undertaken - -



General Process:



Policy Review. Reviewed policies of multiple similar agencies throughout State



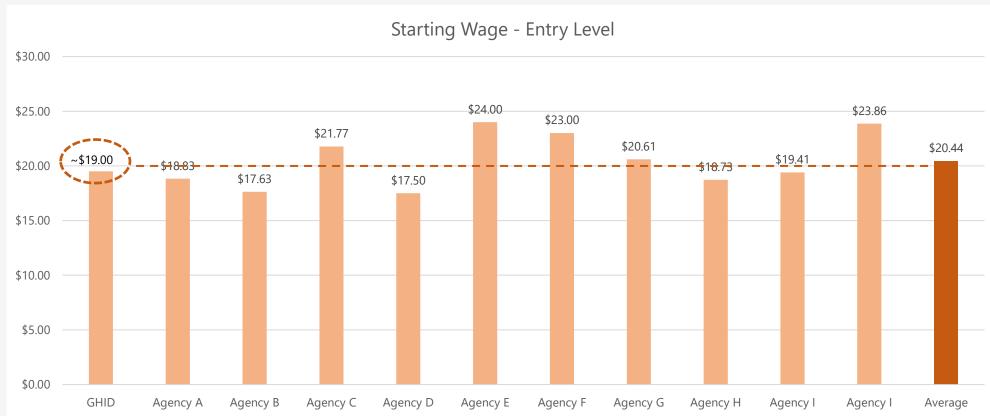
Agency Specifics. Took into consideration size of agency and opportunity for advancement / promotion



Process Details. Surveyed specific criteria – stipend approach, wage increase, triggers for advancement



Starting Pay Review

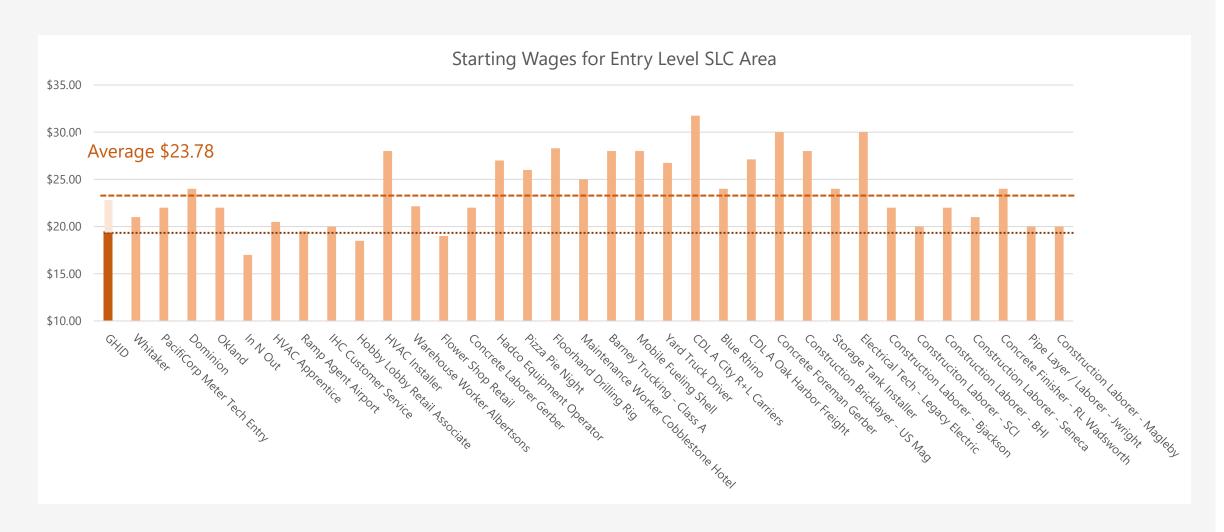


Note:

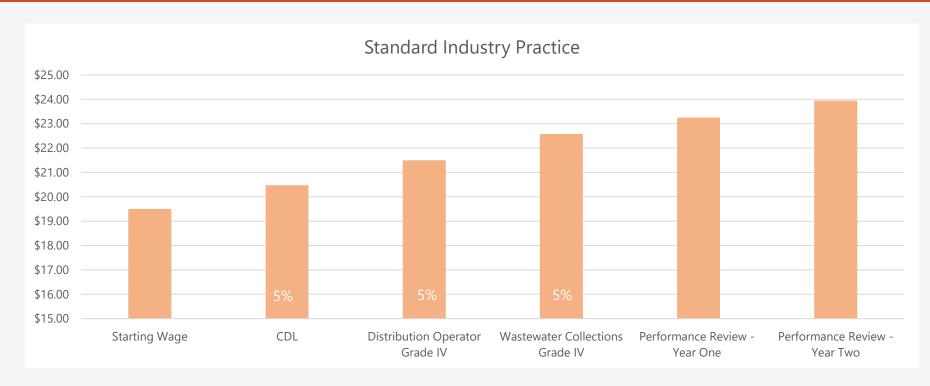
- 1. GHID typical entry level starting wage has been around \$18.50 to \$19.50 the past approximate six months based on experience and credentials.
- 2. Agency E hired six new field staff in 2022; retained two.

Starting Pay Review





Advancement Opportunities



Compensation Strategy: Hire and retain

Hire and retain top candidates at market rate 1

Hire at competitive wage that aids with attracting quality talent

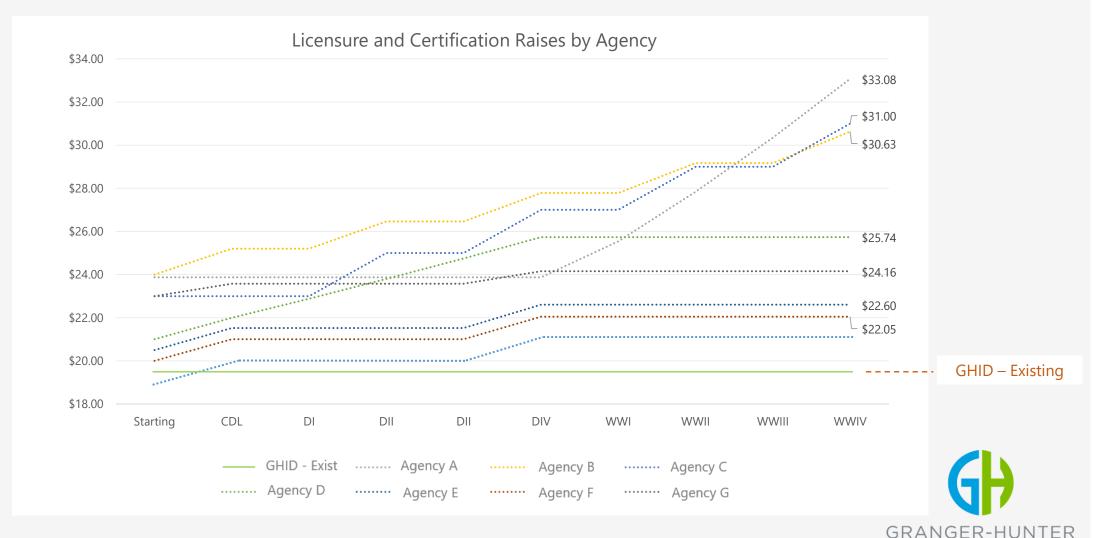
2

Provide competitive advancement and optimized wage growth opportunity during first year 3

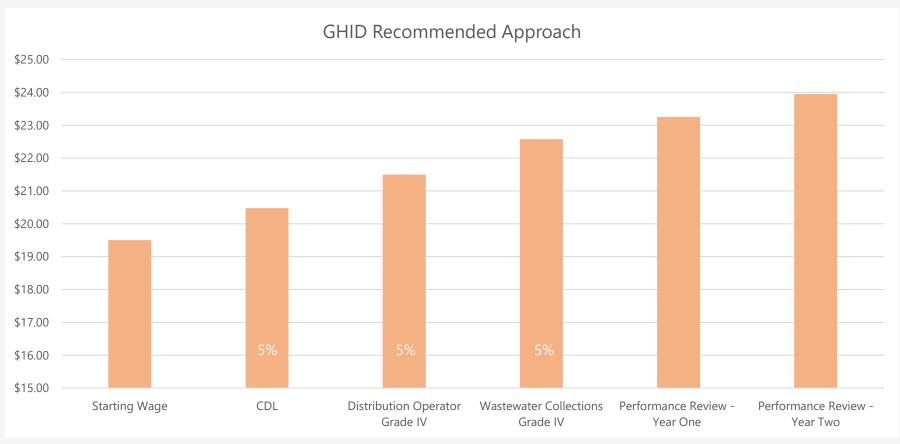
Drive career advancement through continued wage growth through year two with target of year five



Advancement Opportunities – Other Agencies



Advancement Example -





Recommendations



Given GHID long-term career advancement and retention focused objectives as an organization, a Compensation Adjustment of a fixed \$1.00 per hour increase is recommended for each approved field employee position (approximate 5% increase for entry level positions) upon attainment of each of the following:





Water Distribution Operator Certification Grade IV



Wastewater Collection System Operator Certification Grade IV

To facilitate career mapping, competitive programs, market competitiveness, employee advancement, recruit and retain top talent, and workforce evolution.

- EUM Employee and Leadership Development, Community Sustainability, Operational Resiliency
- Values Sustainability, Quality, Fiscal Responsibility

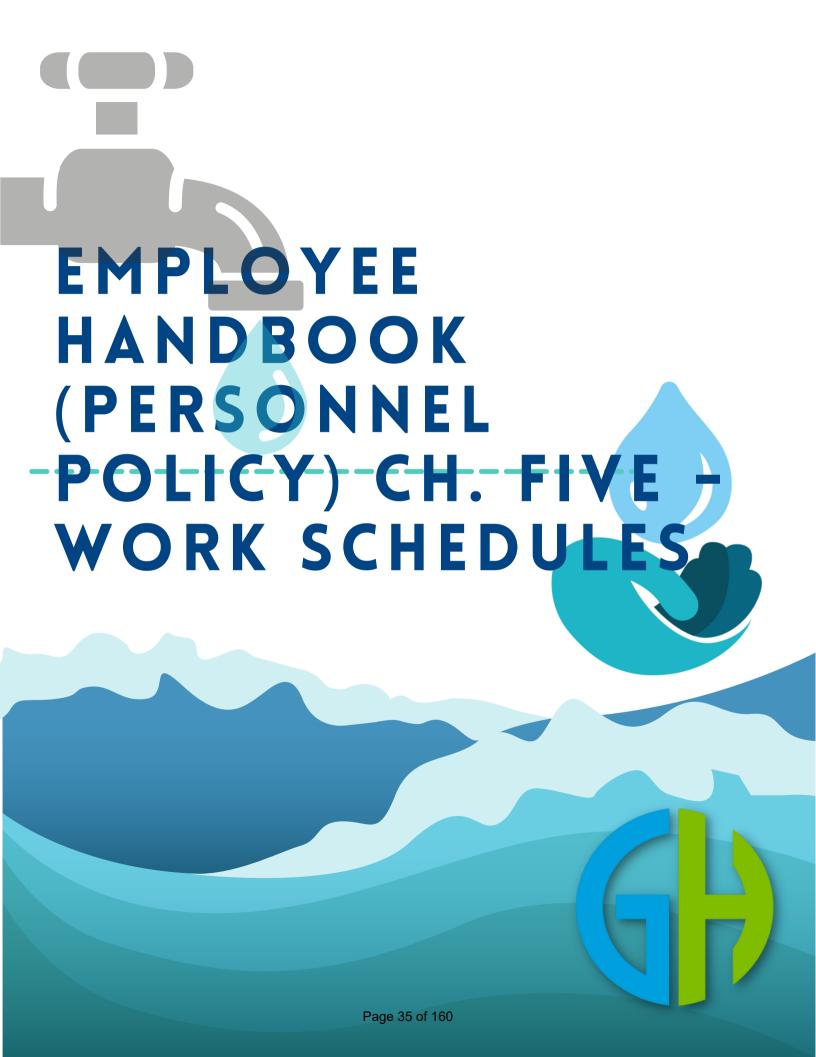
Estimated Cost:

1. Estimated cost of \$163,897 in calendar year 2023 for those in qualifying positions with those licensures and certifications and for those expected to obtain this year (2.3% impact to payroll and benefits).

	Description	Estimated Cost
1	CDL's	\$64,484
2	Distribution Operator Certification Grade IV	\$51,722
3	Wastewater Operator Certification Grade IV	\$47,691
	Subtotal:	\$163,897

Note - Ongoing annual cost of \$24,960 (0.3%) based on assumed new and existing position certification and licensure rate per year.

Feedback, suggestions, and comments would be greatly appreciated as we pursue these beneficial endeavors to advance our workforce and pursue long term operational resilience



Review and Consider Approval of the Revised Employee Handbook (Personnel Policy) Chapter Five – Work Schedules:

Recommended Adjustments to Emergency Call Outs Program

March 21, 2023



Objectives – Support a Thriving On Call Program

Current Program Status ...



<u>High Call Volume</u>. Given the age, condition, and amount of District Cast Iron Pipe, Emergency callout is considered high with significant demand on District resources.



Worklife Balance – Retention. Market trends are towards more flexible work schedules coupled with less after-hours obligations.



Interim Measures and Alternatives Considered

Interim Measures:



Call Efficiencies



On Call Restructure

Other Alternatives Considered:



Expedited Replacement of Cast Iron



Contractor Assistance



After Hours Assigned Shift



Review of Process Undertaken - -



General Process:



Policy Review. Reviewed policies of multiple similar agencies throughout State



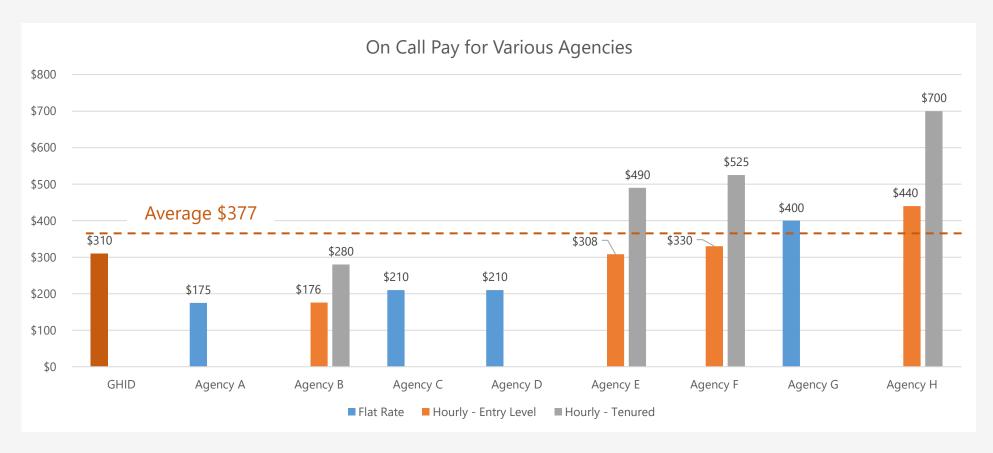
Agency Specifics. Took into consideration size of agency and opportunity for advancement / promotion



Process Details. Surveyed specific criteria – stipend approach, wage increase, triggers for advancement



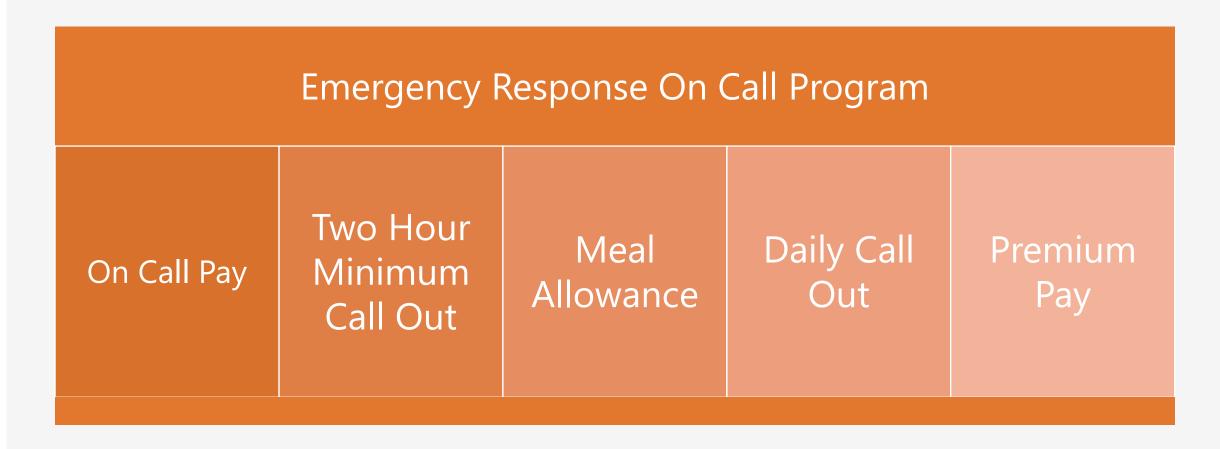
On Call Pay Amounts



Note:

- 1. Flat rate agencies pay the same amount regardless of individual's wage.
- 2. Those that stipulate a set number of hours for being on call are shown with an entry level wage of \$22.00 and a tenured wage of \$35.00.

Adjustment Opportunities in the Following Areas -



Recommended Approval -

Policy edits are recommended to improve the overall on-call program, foster staff support, and provide:

- **1. Employee & Leadership Development** Recruit, develop, and retain a workforce that is competent, motivated, adaptive, and safety-focused supported through overall compensation.
- 2. Employee Commitment Recognize, support, and value employee commitment while systematically working with partner agencies to capture and transfer institutional knowledge. Compensation as a Whole Framework.
- **3. Operational Optimization** Ensure ongoing, timely, cost-effective, reliable, and sustainable performance in all facets of the District's operations in service to the community.

Table 1 - Estimated benefit due to proposed edits.

	Description	Estimated Cost
1	On Call Pay Adjustments ★	\$40,835.96
2	Two Hour Minimum Call Out	\$19,376.25
3	Meal Plan	\$4,500.00
4	Daily Call Out - Single Day Response	\$16,608.21
5	10-Hour Work Day Premium Pay	\$4,844.06
6	Safety Call Back Premium Pay	\$3,633.05
	Total:	\$89,797.53

- ★ Policy edit not required.
- EUM Employee and Leadership Development, Community Sustainability, Operational Resiliency
- Values Sustainability, Quality, Fiscal Responsibility

Given GHID long-term operational excellence, career advancement and retention focused objectives as an organization, the Employee Handbook (Personnel Policy) Chapter Five – Work Schedules are recommended for approval.

GRANGER-HUNTER IMPROVEMENT DISTRICT



Employee Handbook

Revised January March 2023

TABLE OF CONTENTS

	R 1: INTRODUCTION -WILL EMPLOYMENT	1
1.1	Welcome	1
1.2	Vision, Mission, and Core Values Statement	1
1.3	Company History	2
	1.4 Administration	2
1.5	Policy Statement	3
CHAPTER	R 2: EMPLOYMENT	
2.1	Equal Employment Opportunity	4
2.2	Anti-Discrimination and Harassment Policy	4
2.3	Sexual Harassment Policy	5
2.4	Nepotism	6
2.5	Selection and Recruitment	6
2.6	Introductory Period	6
2.7	Employment Reference	7
2.8	Background Checks	7
2.9	Separation from Employment	9
CHAPTER	R 3: COMPENSATION	
3.1	Compensation Plan	10
CHAPTER	R 4: EMPLOYEE CLASSIFICATIONS	
4.1	Exempt Employees	13
4.2	Non-Exempt Employees	13
4.3	Full-Time Employees	13
4.4	Part-Time/Seasonal Employees	13
4.5	Employees Who Change Classifications	
4.6	EFRE Designation	
CHAPTER	R 5: WORK SCHEDULES	
5.1	Attendance and Punctuality	14
5.2	•	
5.3		

	5.4	Working Scheduled Hours
	5.5	Overtime/Compensatory Time
	5.6	EFRE Assignments
	5.7	Emergency Call Outs, Call-back, EFRE Pay, Responding to Emergency Call
		Out, and Premium Pay, and Meal Plan
CHAI	PTER 6	: EMPLOYEE PAY
	6.1	Pay Period
	6.2	Payday
	6.3	Payday Falling on a Holiday
	6.4	Payroll Forms
	6.5	Time Sheets Submitted to the Assistant General Manager/Human Resource
		Manager
	6.6	Payroll Deductions
	6.7	Method of Payment
	6.8	Advances
CHAI	PTER 7	: EMPLOYEE BENEFITS
	7.1	Insurance Benefits
	7.2	Pension and Retirement Benefits
	7.3	Paid Leave
	7.4	Unpaid Leave
	7.5	Military Leave of Absence
	7.6	Short-Term Military Leave of Absence
	7.7	Disability Leave
	7.8	Education Leave
	7.9	Training and Development
	7.10	Other Post-employment Benefits
CHAI	PTER 8	: ETHICS, CONDUCT AND DISCIPLINE
	8.1	Ethics
	8.2	Standards of Conduct
	0 2	Whietlahlower policy

	8.4	Discipline Policy
	8.5	Disciplinary Actions
	8.6	Disciplinary Probation41
СНАР	TER 9:	OPEN DOOR POLICY
CHAP	TER 10	0: MISCELLANEOUS POLICIES
	10.1	Drug and Alcohol Testing
	10.2	Personal Appearance
	10.3	Weapons
СНАР	TER 1	1: INFORMATION TECHNOLOGY RESOURCES POLICY
	11.1	Purpose of District-Provided Information Technology Resources 45 $$
	11.2	Purpose of this Policy
	11.3	Privacy Issues and Legal Implications
	11.4	User Responsibilities
СНАР	TER 12	2: VEHICLES
	12.1	Use of District Vehicles
	12.2	Personal Use
	12.3	Markings
	12.4	Use of Personal Vehicles for District Business
	12.5	Conduct
СНАР	TER 13	3: TRAVEL POLICY
	13.1	Purpose51
	13.2	Approved Travel51
	13.3	Travel Request Procedure
	13.4	Allowed Travel Expenses
	13.5	Counting Business Days for Travel
	13.6	Post Travel Reporting54
	13.7	Credit Cards
	13.8	Travel Limitations
	13.9	Per Diem and Travel Expense Rates
FMPI	OVEE	ACKNOWLEDGEMENT OF RECIEPT OF DISTRICT POLICY

MANUAL AND AUTHORIZATIONS

for at least eight hours, the employee may return to work to complete the reminder of the regularly scheduled shift. The District will then consider the employee to have worked all hours of that shift. If there are less than two hours remaining in the employee's shift, the employee shall not be required to return to work and the District will consider the employee to have worked all hours of that shift. Employees may elect to use paid time off in lieu of returning after the call back safety requirement. An employee's time away from work under this policy shall not be counted toward eligibility for overtime pay. No compensatory time shall be awarded under this policy.

B. Compensation for EFRE

Non-exempt employees are compensated on an hourly basis for all time worked in response to Emergency call outs. Non-exempt employees are also eligible for standby (on-call) pay as approved in the annual budget for each 24-hour period of standby status as an EFRE. Employees on stand-by status are required to keep themselves available for service by staying within contact range and being able to report to the District office or job site within thirty minutes. Non-exempt employees who are not on EFRE status and respond to Emergency call outs shall receive stand-by pay for all Emergency responses made during a single 24-hour period (i.e. 12:00 midnight to 11:59 pm). Exempt employees are not eligible for stand-by pay.

C. Responding to Emergency Call Outs / Reporting Time Pay


An eligible employee who responds to assist EFRE without advanced notice or scheduling will be paid on an hourly basis for all hours worked and will also be paid an additional two hours of straight time pay, which is not counted as hours worked. Exempt employees are not eligible for additional pay under this section.

C.D. Premium Pay

Non-exempt employees who work outside of the normal shift in adverse conditions shall be paid a premium rate of 150125% of their normal hourly rate for each hour worked outside of their regularly scheduled shift. This premium rate applies if the employee is performing work associated with repairs or other similarly unscheduled after-hours work in adverse conditions as determined by the supervisor and approved by the Director. Employees receiving premium pay shall be compensated with premium pay for each hour worked up to forty hours per week. All hours worked over the normal 40-hour workweek shall be compensated in accordance with Section 5.5 of this Manual.

E. Meal Plan

When approved by management, an employee may receive meal allowances as designated by the department head and/or management when the employee works





GHID Mobile Device Options


Why change now?



Use of personal device for work



De minimus use



Mobile apps



GRAMA requests



After-hours



Current Phone Plan

District provided cell phones for select staff

Pros

- Simple to administer
- District receives better plan & phone pricing than personal use
- District phones simple to add to WPS (Wireless Priority Service)
- GRAMA requests are simple

- Only 35 employees receive a phone. Most remaining employees are contacted during work on their personal phones
- Little choice in phone selection
- Many employees carry two devices
- District not reimbursed for de minimus use (or a way to track it)
- District responsible for broken devices



Future Plan Options

3 Different Options

Phone/Plan Allowance

- District provides \$25 per paycheck to all employees
- At employee discretion to obtain 2nd device/plan for work only business
- District continues to provide on-call phones and hotspots

De Minimus Reimbursement

- District provides phone (every 3 years or if broken) and plan to 35 employees
- Each employee with GHID phone pays \$5 per paycheck for de minimus use

Two Phone Plan

- District provides phone (every 3 years or if broken) and plan to 35 employees
- No personal use is allowed



Phone/Plan Allowance

District provides \$25 per paycheck

Pros

- All employees receive a phone allowance due to nature of emergency response
- Can add WPS
- Employees pick device & plan, can purchase 2nd device/plan if desired
- District not responsible for phones/broken devices
- Some employees no longer have to carry two devices
- Compliance with Utah Code
- Not taxed as a benefit

- Concerns with GRAMA requests and privacy
- Concerns with contractors/consultants/salespeople having personal numbers (but employee can have 2nd phone number if concerned)
- Additional cost to District compared to current plan
- Required District applications and how to verify
 - Office 365
 - Include phone number in Directory
 - Samsara (Vehicle Inspection)
 - Microsoft Authenticator
- Other providers (AT&T and T-Mobile) added separately to WPS



De Minimus Reimbursement

Employee reimburses \$5 per paycheck for de minimus use (\$130 per year)

Pros

- WPS
- Compliance with Utah Code
- Select Employees can carry one device instead of two
- District receives better price on plan

- Only some employees receive District provided device/plan, yet all are contacted using mobile device
- GRAMA still applies
- Employees do not select device
- District is responsible if device is broken, 40 additional phones/plans to administer if everyone added
- District will need to reclaim personal phone numbers to its plan
- Plans subject to District I.T. policy



Two Phone Plan

District provided phone and plan, no personal use allowed

Pros

- GRAMA requests are simple
- District receives better price on plan
- Compliance with Utah Code
- WPS

- Only some employees receive device/plan, yet all are contacted using mobile device
- How to ensure compliance with requirement for no personal use
- District is responsible if device is broken
- Employee does not receive phone choice
- o How to enforce no personal use?



One Option vs. Multiple Options

Should we provide multiple options vs. just one option

Multiple Options

- Pros:
 - More flexibility for employees
 - Phone choice
 - Fewer GRAMA conflicts
- Cons:
 - Additional administrative costs
 - Multiple policies
 - Who gets what?

One Option

- Pros:
 - Easier for District staff to administer
 - Less ambiguity for staff
- Cons:
 - Less flexibility for employees
 - Depending on plan, WPS access
 - Depending on plan, GRAMA conflicts



OUR OPERATIONS

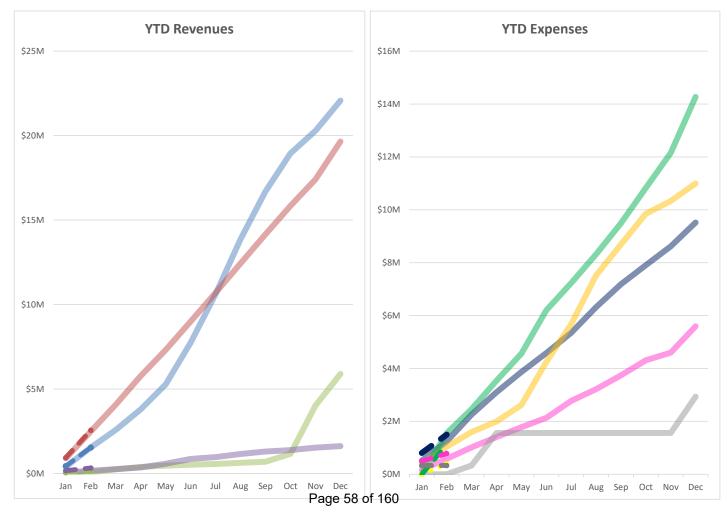
- February 2023 Financial Report
- February 2023 Paid Invoice Report
- Audit Committee
- Administrative Services Update
- Water Maintenance Update
- Wastewater Maintenance & Fleet Update
- Water Supply Review
- Capital Projects Update
- Engineering Department Update





UNAUDITED STATEMENT

DEVENUE	Key	_	Feb 2023		YTD 2023	_	Budget 2023	% of Budget
REVENUES Water Sales		\$	1,103,425	\$	1,544,466	\$	22,073,000	7.0%
Sewer Service Charges Property Taxes			1,617,801 84,592		2,560,746 133,403		19,649,000 5,894,660	13.0% 2.3%
Other Total Revenue		_	151,773 2,957,591	_	326,668 4,565,283	-	1,623,000 49,239,660	20.1% 9.3%
EXPENSES								
Payroll and Benefits			693,612		1,499,127		9,518,441	15.7%
Water Purchases			392,850		392,850		10,997,903	3.6%
Central Valley			1,121,400		1,121,400		14,267,836	7.9%
O&M & Admin			292,764		784,448		5,595,810	14.0%
Debt Service		_		_	331,673	_	2,934,538	11.3%
Total Expenses		_	2,500,626	_	4,129,498	-	43,314,528	9.5%
CAPITAL								
Infrastructure			573,872		574,428		43,872,000	1.3%
Vehicles & Equipment			68,091		111,614	_	1,498,150	7.5%
Total Capital		_	641,963		686,042	_	45,370,150	1.5%
NET REVENUES		\$	(184,998)	\$	(250,257)	\$	(39,445,018)	0.6%
Add back Infrastructure			573,872		574,428		43,872,000	1.3%
ADJ NET REVENUES		\$	388,874	\$	324,171	\$	4,426,982	7.3%





REVENUES - UNAUDITED

					Amended								
		Feb		YTD	Budget	% of		Feb		YTD		Budget	% of
	_	2022	_	2022	2022	Budget	_	2023	_	2023		2023	Budget
REVENUES													
Operating Revenues:													
Water Sales	\$	1,040,739	\$	1,402,114	\$ 21,276,000	6.6%	\$	1,103,425	\$	1,544,466	\$	22,073,000	7.0%
Sewer Service Charges		1,056,867		1,433,268	13,779,000	10.4%		1,093,765		1,512,671		13,439,000	11.3%
Central Valley Assessmt		225,290		450,474	2,700,000	16.7%		524,036		1,048,075		6,210,000	16.9%
Engineering Fees		2,875		9,225	7,000	131.8%		2,725		9,400		125,000	7.5%
Connection fees		3,781		4,852	40,000	12.1%		1,419		2,843		82,000	3.5%
Inspection		9,637		19,357	55,000	35.2%		5,291		9,357		85,000	11.0%
Delinquent/Turn-on Fees		4,540		8,075	35,000	23.1%		6,525		14,155		60,000	23.6%
Conservation Grant	_	626		626	51,000	1.2%	_	331	_	331		51,000	0.6%
Total Operating Revenue	_	2,344,355	_	3,327,991	37,943,000	8.8%	_	2,737,517	_	4,141,298		42,125,000	9.8%
Property Tax Revenue:													
Property Tax		10,032		18,715	4,974,000	0.4%		14,212		27,878		5,023,740	0.6%
Motor Vehicle		14,392		30,489	260,000	11.7%		17,993		39,868		225,000	17.7%
Personal Property		10,595		11,901	392,000	3.0%		15,574		21,047		395,920	5.3%
Delinguent Tax/Interest		8,386		9,567	80,000	12.0%		36,813		44,610		80,000	55.8%
Tax Increment for RDA		-		-	170,000	0.0%		-		-		170,000	0.0%
Total Property Tax Revenue	-	43,405	_	70,672	5,876,000	1.2%	-	84,592	-	133,403	•	5,894,660	2.3%
Non-operating Revenue:													
Impact Fees - Water		44.895		53.313	500,000	10.7%		45,270		88.654		500,000	17.7%
Impact Fees - Sewer		30,768		36,737	275,000	13.4%		20,835		44,274		275,000	16.1%
Interest		11,807		16,793	125,000	13.4%		67,974		155,809		200,000	77.9%
Sale of Surplus Equipment		,,,,,,		-	40,000	0.0%		-		496		120,000	0.4%
Other		1,533		10,943	120,000	9.1%		1,403		1,349		125,000	1.1%
Total Non-operating Revenue	-	89,003	-	117,786	1,060,000	11.1%	-	135,482	-	290,582	•	1,220,000	23.8%
Total Revenues	\$	2,476,763	\$	3,516,449	\$ 44,879,000	7.8%	\$	2,957,591	\$	4,565,283	\$	49,239,660	9.3%

Percent of Year Completed:

16.67%



EXPENSES - UNAUDITED

		□ ob	VTD		Amended	0/ -#		⊑ ab	VTD	Dudant	0/ -1
		Feb 2022	YTD 2022		Budget 2022	% of Budget		Feb 2023	YTD 2023	Budget 2023	% of Budget
EXPENSES	_	LULL	LULL	_	LULL	Daaget	_	2020	2020		Daaget
Payroll Wages:											
Salaries & Wages	\$	370,087	582,983	\$	5,175,735	11.3%	\$	408,130	828,399	\$ 5,599,35	2 14.8%
Overtime Wages		7,145	10,823		150,000	7.2%		14,321	21,534	98,00	
On-call Pay		5,000	8,011		71,280	11.2%		5,000	10,208	70,00	
Incentive Pay		500	714		4,000	17.9%		-	-	6,00	
Vehicle Allowance		554	870		7,200	12.1%		554	1,127	7,20	
Clothing Allowance		-	-		40,000	0.0%		-	-	21,17	
Other/OPEB	_			_	21,450	0.0%				14,00	
Total Payroll Wages	_	383,286	603,401	_	5,469,665	11.0%	_	428,005	861,268	5,815,72	<u>7</u> 14.8%
Payroll Benefits:											
State Retirement Plan		67,426	105,714		990,339	10.7%		70,467	143,308	988,57	
401K Plan		44,309	69,705		627,040	11.1%		49,438	99,437	645,03	
Health/Dental Insurance		123,221	415,603		1,825,000	22.8%		136,271	368,929	1,900,29	
Medicare		5,455	8,580		76,367	11.2%		6,095	12,254	82,50	
Workers Compensation Ins		-	7,901		40,000	19.8%		-	5,061	30,00	
Life/LTD/LTC Insurance		3,467	7,004		68,400	10.2%		3,336	8,870	51,30	
State Unemployment	_			_	5,000	0.0%				5,00	
Total Payroll Benefits	_	243,878	614,507	_	3,632,146	16.9%	_	265,607	637,859	3,702,71	4 17.2%
Operations & Maintenance:							`		•		
Repair & Replacement		39,543	40,201		1,169,300	3.4%		65,939	242,048	1,386,17	
Building & Grounds		10,157	13,757		79,450	17.3%		11,467	21,064	85,55	
Vehicle Maint & Fuel		21,670	21,832		346,390	6.3%		14,459	17,637	226,60	
Vehicle Lease		10,099	22,459		118,000	19.0%		8,928	18,023	88,00	
Tools & Supplies		11,623	17,767		67,957	26.1%		5,267	10,088	89,40	
Water Purchases		516,651	956,152		10,824,567	8.8%		392,850	392,850	10,997,90	
Treatment Chemicals		1,002	1,002		33,500	3.0%		-	2,487	40,50	
Water Lab Testing Fees		771	771		74,500	1.0%			<u>-</u>	56,50	
Utilities	_	6,420	6,420	_	923,900	0.7%		52,617	58,909	923,90	_
Total O&M	_	617,936	1,080,361	_	13,637,564	7.9%	_	551,527	763,106	13,894,52	5.5%
CVWRF:											
Facility Operations		492,671	492,671		5,546,334	8.9%		566,599	566,599	5,882,79	
Project Betterments		123,601	123,601		1,660,415	7.4%		12,953	12,953	1,742,19	6 0.7%
Interceptor Monitoring		-	-		-	0.0%		-	-		- 0.0%
Pre-treatment Field		29,533	29,533		363,160	8.1%		32,242	32,242	343,12	7 9.4%
Laboratory		20,896	20,896		274,019	7.6%		22,599	22,599	290,95	
CVW Debt Service		416,401	416,401		6,522,160	6.4%		487,007	487,007	6,008,76	
Total CVWRF	\$	1,083,102	1,083,102	\$_	14,366,088	7.5%	\$	1,121,400	1,121,400	\$ 14,267,83	<u>6</u> 7.9%



EXPENSES - UNAUDITED

	Feb	YTD		Budget	% of		Feb	YTD		Budget	% of
	2022	2022		2022	Budget		2023	2023		2023	Budget
General & Administrative:			_								
Office Supplies/Printing	\$ 3,50	00 3,500	\$	24,210	14.5%	\$	3,302	4,205	\$	24,470	17.2%
Postage & Mailing	12,92	29 12,929		155,775	8.3%		870	13,084		167,500	7.8%
General Administrative	9,59	9 11,668		76,660	15.2%		1,656	14,237		156,982	9.1%
Computer Supplies	22,35	56,424		473,660	11.9%		56,101	139,425		464,271	30.0%
General Insurance		- 87,084		394,830	22.1%		1,031	102,533		480,273	21.3%
Utilities	6,75	6,750		87,288	7.7%		11,921	19,762		87,288	22.6%
Telephone	7,81	3 9,566		127,200	7.5%		7,434	12,097		134,300	9.0%
Training & Education	9,44	11,182		102,500	10.9%		3,639	12,825		100,700	12.7%
Safety	1,55	3,874		51,425	7.5%		2,352	4,604		68,025	6.8%
Legal fees				53,000	0.0%		1,394	1,394		48,000	2.9%
Auditing Fees				12,000	0.0%		, <u>-</u>	· -		12,000	0.0%
Professional Consulting	13,77	'5 13,775		156,500	8.8%		1,820	11,976		179,296	6.7%
Public Relations/Conservation	-,	- 1,520		87,500	1.7%		-	1,540		87,500	1.8%
Banking & Bonding	25,21			337,280	14.7%		27,770	55,060		353,580	15.6%
Payments to Other Gov't Agencies	32,24			171,000	18.9%		14,797	21,450		155,000	13.8%
Admin Contingency	,-	,		180,000	0.0%		-			180,000	0.0%
Total General Administrative	145,18	300,120	_	2,490,828	12.0%		134,087	414,192	_	2,699,185	15.3%
Total Operating Expenses	2,473,38	3,681,491		39,596,291	9.3%		2,500,626	3,797,825		40,379,990	9.4%
Net Operating Revenues	3,37	78 (165,042)	_	5,282,709	-3.1%	_	456,965	767,458		8,859,670	8.7%
la l'acción Caración Familia			=			=					
Indirect Operating Expenses:											0.00/
Depreciation				8,250,000	0.0%		-	-		8,500,000	0.0%
RDA Pass-Through		<u> </u>	_	170,000	0.0%	_		-		170,000	0.0%
Total Indirect Operating Exp	-	-	-	8,420,000	0.0%	_		-		8,670,000	0.0%
Capital											
Infrastructure	441,69	92 477,689		36,358,000	1.3%		573,872	574,428		43,872,000	1.3%
Vehicles & Equipment	106,87		_	681,660	15.7%		68,091	111,614		1,498,150	7.5%
Total Equipment	548,56	584,564	_	37,039,660	1.6%	_	641,963	686,042	_	45,370,150	1.5%
Debt Service:											
Bond Interest and Fees	26,37	1 35,710		703,278	5.1%		-	8,673		1,725,538	0.5%
Bond Principal Pmt ('21 Bond)	321,00			321,000	100.0%		_	323,000		323,000	100.0%
Bond Principal Pmt ('19 Bond)				753,000	0.0%		_	-		886,000	0.0%
Total Debt Service	347,37	1 356,710	_	1,777,278	20.1%	_		331,673		2,934,538	11.3%
Total Equip & Debt Service	895,93	38 941,274	_	38,816,938	2.4%	_	641,963	1,017,715		48,304,688	2.1%
			. –			_			_		
Net Revenues	(892,56	(1,106,316)	-	(41,954,229)	2.6%	=	(184,998)	(250,257)	_	(48,115,018)	0.5%
Add back Depreciation				8,250,000	0.0%		-	-		8,500,000	0.0%
Add back Infrastructure	441,69	92 477,689		36,358,000	1.3%		573,872	574,428		43,872,000	1.3%
Adjusted Net Revenues	\$ (450,86	68) (628,627)	\$	2,653,771	-23.7%	\$	388,874	324,171	\$	4,256,982	7.6%





Granger-Hunter Improvement District, UT

Paid Check Report

By Vendor Name

Payment Dates 2/1/2023 - 2/28/2023

Vendor Name	Payment Date	Payment Number	Description (Item)	Account Number	Account Name		Amount
Vendor: 1064 - ACE RECYCLING	G & DISPOSAL						
ACE RECYCLING & DISPOSAL	02/08/2023	126271	FEB 2023 MONTHLY CHARGES	01-130-510220	BUILDINGS & GROUNDS - CUST		225.28
					Vendor 1064 - ACE REC	CYCLING & DISPOSAL Total:	225.28
Vendor: 1106 - AFLAC GROUP	INSURANCE						
AFLAC GROUP INSURANCE	02/23/2023	126341	AFLAC GROUP INS AFTER TAX	01-000-220500	HEALTH INSURANCE PAYABLE		28.73
AFLAC GROUP INSURANCE	02/23/2023	126341	AFLAC GROUP INS PRE TAX	01-000-220500	HEALTH INSURANCE PAYABLE		57.38
AFLAC GROUP INSURANCE	02/23/2023	126341	AFLAC GROUP INS AFTER TAX	01-000-220500	HEALTH INSURANCE PAYABLE		28.73
AFLAC GROUP INSURANCE	02/23/2023	126341	AFLAC GROUP INS PRE TAX	01-000-220500	HEALTH INSURANCE PAYABLE		57.38
					Vendor 1106 - AFLAC	GROUP INSURANCE Total:	172.22
Vendor: 5218 - ALLEN, BLAKE							
ALLEN, BLAKE	02/17/2023	10103	2023 BOOT REIMBURSEMENT	01-210-510490	SAFETY EXPENSE		150.00
•						5218 - ALLEN, BLAKE Total:	150.00
V	THE SOLUTIONS ILLS					•	
Vendor: 1142 - ALLIANZ CONS ALLIANZ CONSULTING SOLUTI.	•	126312	JAN 23 CC FEE REDUC SRVCS	01-110-510540	BANKING & BONDING EXPENSE		359.53
ALLIANZ CONSOLTING SOLOTI.	02/10/2023	120312	JAN 23 CC FEE REDUC SRVCS	01-110-310340	Vendor 1142 - ALLIANZ CONSULT	ING SOLUTIONS LLC Total:	359.53
					Vendor 1142 - ALLIANZ CONSOLI	ind Socorions, Ecc rotal.	333.33
Vendor: 1160 - ALPINE SUPPLY							
ALPINE SUPPLY	02/08/2023	126272	1-23-23_WWPS_Bolts	01-350-520210	REPAIR SUPPLIES - OPERATOR		15.73
ALPINE SUPPLY	02/16/2023	126313	Bolts for the Breeze Valves Pro	01-220-520210	REPAIR SUPPLIES - WTR R&R		46.09
					Vendor 1	160 - ALPINE SUPPLY Total:	61.82
Vendor: 1210 - AMERICAN EXI							
AMERICAN EXPRESS	02/08/2023	126273	JAN 2023 PURCHASES	01-000-210150	AMEX/MC PAYABLE	Ferguson \$28,964.11	46,334.82
AMERICAN EXPRESS	02/08/2023	126273	AMZN/EMPLOYEE FUNDED G		EMPLOYEE RESERVE - GYM	Magna Wtr \$ 6,653.26	42.99
AMERICAN EXPRESS	02/08/2023	126273	AMERICANBACKFLOW/MEMB		GENERAL ADMINISTRATIVE	Verizon \$ 3,230.02	77.00
AMERICAN EXPRESS	02/08/2023	126273	UTPROFLIC/LICENSE RENEWAL		GENERAL ADMINISTRATIVE	Other \$ 7,487.43	74.00
AMERICAN EXPRESS	02/08/2023	126273	UTPROFLIC/LICENSE RENEWAL		GENERAL ADMINISTRATIVE		74.00
AMERICAN EXPRESS	02/08/2023	126273	UTPROFLIC/LICENSE RENEWAL		GENERAL ADMINISTRATIVE		74.00
AMERICAN EXPRESS	02/08/2023	126273	UTPROFLIC/LICENSE RENEWAL		GENERAL ADMINISTRATIVE		74.00
AMERICAN EXPRESS	02/08/2023	126273	APWA/MEMBERSHIP-EMP #2		GENERAL ADMINISTRATIVE		211.00
AMERICAN EXPRESS AMERICAN EXPRESS	02/08/2023 02/08/2023	126273 126273	WEF/WEA MEMBERSHIP-EMP . BANZAI TEPPAN YAKI/RECOGN		GENERAL ADMINISTRATIVE GENERAL ADMINISTRATIVE		150.00 93.68
AMERICAN EXPRESS	02/08/2023	126273	AMERICANBACKFLOW/MEMB.		GENERAL ADMINISTRATIVE		77.00
AMERICAN EXPRESS	02/08/2023	126273	UTPROFLIC/LICENSE RENEWAL		GENERAL ADMINISTRATIVE		74.00
AMERICAN EXPRESS	02/08/2023	126273	CHMBRWST/REGISTRATION		TRAINING & EDUCATION - M		20.00
AMERICAN EXPRESS	02/08/2023	126273	RWAU/REGISTRATION/ANNUA		TRAINING & EDUCATION - M		350.00
AMERICAN EXPRESS	02/08/2023	126273	AWWA/REGISTRATION/UTIL		TRAINING & EDUCATION - M		650.00
AMERICAN EXPRESS	02/08/2023	126273	AWWA/LEGISLATIVE UPDATE		TRAINING & EDUCATION - M		160.00
	- ,,		,				_30.00

Paid Check Report						Payment Dates: 2/1/2023 - 2/28/2023
Vendor Name	Payment Date	Payment Number	Description (Item) Acco	ount Number	Account Name	Amount
AMERICAN EXPRESS	02/08/2023	126273	CONSERVATIONMART/TOILET 01-1	110-510530	PUBLIC RELATIONS/CONSERV	68.80
AMERICAN EXPRESS	02/08/2023	126273	PROJECTENERGYSVRS/CONSE 01-1	110-510530	PUBLIC RELATIONS/CONSERV	693.00
AMERICAN EXPRESS	02/08/2023	126273	AWWA/REGISTRATION/UTIL 01-1	120-510480	TRAINING & EDUCATION - HR	910.00
AMERICAN EXPRESS	02/08/2023	126273	AMZN/DRY ERASE BOARD & 01-1	130-510410	OFFICE SUPPLIES/PRINTING	53.93
AMERICAN EXPRESS	02/08/2023	126273	VISTAPRINT/BUSINESS CARDS 01-1	130-510410	OFFICE SUPPLIES/PRINTING	28.95
AMERICAN EXPRESS	02/08/2023	126273	ODP BUSINESS/PAPER 01-1	130-510410	OFFICE SUPPLIES/PRINTING	235.50
AMERICAN EXPRESS	02/08/2023	126273	AMZN/WALL CLOCKS 01-1	130-510410	OFFICE SUPPLIES/PRINTING	49.98
AMERICAN EXPRESS	02/08/2023	126273	AMZN/BANK BAGS 01-1	130-510410	OFFICE SUPPLIES/PRINTING	52.50
AMERICAN EXPRESS	02/08/2023	126273	AMZN/OFFICE SUPPLIES 01-1	130-510410	OFFICE SUPPLIES/PRINTING	66.77
AMERICAN EXPRESS	02/08/2023	126273	AMZN/CALENDAR 01-1	130-510410	OFFICE SUPPLIES/PRINTING	25.40
AMERICAN EXPRESS	02/08/2023	126273	AMZN/OFFICE SUPPLIES 01-1	130-510410	OFFICE SUPPLIES/PRINTING	9.99
AMERICAN EXPRESS	02/08/2023	126273	AMZN/BLDG B KITCHEN SUPPL01-1	130-510410	OFFICE SUPPLIES/PRINTING	95.84
AMERICAN EXPRESS	02/08/2023	126273	AMZN/BLDG B KITCHEN SUPPL01-1		OFFICE SUPPLIES/PRINTING	172.91
AMERICAN EXPRESS	02/08/2023	126273	AMZN/PAPER TRAY ORGANIZER 01-1	130-510410	OFFICE SUPPLIES/PRINTING	19.99
AMERICAN EXPRESS	02/08/2023	126273	AMZN/METER RECHARGEABLE01-1	140-520210	REPAIR SUPPLIES - METER	42.97
AMERICAN EXPRESS	02/08/2023	126273	UTSFTYCNCL/REGISTRATION/201-2	210-510480	TRAINING & EDUCATION - SAF	150.00
AMERICAN EXPRESS	02/08/2023	126273	UTSFTYCNCL/REGISTRATION/F01-2	210-510480	TRAINING & EDUCATION - SAF	87.00
AMERICAN EXPRESS	02/08/2023	126273	AWWA/LEGISLATIVE UPDATE 01-2	220-510480	TRAINING & EDUCATION - WTR	80.00
AMERICAN EXPRESS	02/08/2023	126273	DELTA/AIRFARE/CONEXPO CO 01-2	220-510480	TRAINING & EDUCATION - WTR	327.80
AMERICAN EXPRESS	02/08/2023	126273	CONEXPO/REGISTRATION/CO 01-2	220-510480	TRAINING & EDUCATION - WTR	679.00
AMERICAN EXPRESS	02/08/2023	126273	RWAU/REGISTRATION/ANNUA01-2	220-510480	TRAINING & EDUCATION - WTR	700.00
AMERICAN EXPRESS	02/08/2023	126273	WVC PT/APP CODE #268910 01-2	220-520210	REPAIR SUPPLIES - WTR R&R	100.00
AMERICAN EXPRESS	02/08/2023	126273	WVC PT/APP CODE #232910 01-2	220-520210	REPAIR SUPPLIES - WTR R&R	200.00
AMERICAN EXPRESS	02/08/2023	126273	WVC PT/APP CODE #213022 01-2	220-520210	REPAIR SUPPLIES - WTR R&R	200.00
AMERICAN EXPRESS	02/08/2023	126273	WVC PT/APP CODE #221802 01-2	220-520210	REPAIR SUPPLIES - WTR R&R	400.00
AMERICAN EXPRESS	02/08/2023	126273		220-520210	REPAIR SUPPLIES - WTR R&R	100.00
AMERICAN EXPRESS	02/08/2023	126273	WVC PT/APP CODE #239544 01-2	220-520210	REPAIR SUPPLIES - WTR R&R	200.00
AMERICAN EXPRESS	02/08/2023	126273	WVC PT/APP CODE #262588 01-2	220-520210	REPAIR SUPPLIES - WTR R&R	200.00
AMERICAN EXPRESS	02/08/2023	126273	WVC PT/APP CODE #254163 01-2	220-520210	REPAIR SUPPLIES - WTR R&R	200.00
AMERICAN EXPRESS	02/08/2023	126273	•	220-520210	REPAIR SUPPLIES - WTR R&R	100.00
AMERICAN EXPRESS	02/08/2023	126273	•	220-520210	REPAIR SUPPLIES - WTR R&R	100.00
AMERICAN EXPRESS	02/08/2023	126273	•	220-520210	REPAIR SUPPLIES - WTR R&R	100.00
AMERICAN EXPRESS	02/08/2023	126273	•	220-520210	REPAIR SUPPLIES - WTR R&R	100.00
AMERICAN EXPRESS	02/08/2023	126273	AMZN/PROPANE TANK CONV 01-2		REPAIR SUPPLIES - WTR R&R	28.99
AMERICAN EXPRESS	02/08/2023	126273	•	220-520210	REPAIR SUPPLIES - WTR R&R	100.00
AMERICAN EXPRESS	02/08/2023	126273	•	220-520210	REPAIR SUPPLIES - WTR R&R	200.00
AMERICAN EXPRESS	02/08/2023	126273	RWAU/REGISTRATION/ANNUA01-2		TRAINING & EDUCATION - WTR	350.00
AMERICAN EXPRESS	02/08/2023	126273	RWAU/REGISTRATION/ANNUA01-2		TRAINING & EDUCATION - WTR	280.00
AMERICAN EXPRESS	02/08/2023	126273	WEATHERTECH/UNIT #42/FLO 01-2		MACHINERY & EQUIPMENT - B	273.56
AMERICAN EXPRESS	02/08/2023	126273	AMZN/BATTERIES-GARAGE D 01-2		REPAIR SUPPLIES - BLD/FLT MA	19.77
AMERICAN EXPRESS	02/08/2023	126273	DEQDW/REGISTRATION/CROSS01-3		TRAINING & EDUCATION - SU	125.00
AMERICAN EXPRESS	02/08/2023	126273	UCLS/REGISTRATION/CONF-E 01-3		TRAINING & EDUCATION - SU	495.00
AMERICAN EXPRESS	02/08/2023	126273	UCEA/REGISTRATION,MEMBR 01-3		TRAINING & EDUCATION - ENG	265.00
AMERICAN EXPRESS	02/08/2023	126273	AWWA/LEGISLATIVE UPDATE 01-3	340-510480	TRAINING & EDUCATION - ENG	160.00

Paid Check Report					Payment Dates: 2/1/20	23 - 2/28/2023
Vendor Name	Payment Date	Payment Number	Description (Item)	Account Number	Account Name	Amount
AMERICAN EXPRESS	02/08/2023	126273	WEAU/REGISTRATION/PUMP.	01-350-510480	TRAINING & EDUCATION - OP	45.00
AMERICAN EXPRESS	02/08/2023	126273	WEAU/REGISTRATION/PUMP.	01-350-510480	TRAINING & EDUCATION - OP	45.00
AMERICAN EXPRESS	02/08/2023	126273	WEAU/REGISTRATION/PUMP.	01-350-510480	TRAINING & EDUCATION - OP	45.00
AMERICAN EXPRESS	02/08/2023	126273	AMZN/GATE OPENERS	01-360-510220	BUILDINGS & GROUNDS - SYS	90.36
AMERICAN EXPRESS	02/08/2023	126273	MSFT/ENGINEER LAPTOP TAX .	01-360-510440	COMPUTER SUPPLIES/EQUIP	-130.50
AMERICAN EXPRESS	02/08/2023	126273	ZOOM/ONLINE MTGS	01-360-510440	COMPUTER SUPPLIES/EQUIP	199.90
AMERICAN EXPRESS	02/08/2023	126273	AMZN/LABEL MAKER CASE	01-360-510440	COMPUTER SUPPLIES/EQUIP	44.99
AMERICAN EXPRESS	02/08/2023	126273	AMZN/MOUSE	01-360-510440	COMPUTER SUPPLIES/EQUIP	36.99
AMERICAN EXPRESS	02/08/2023	126273	AMZN/LAPTOP CHARGER	01-360-510440	COMPUTER SUPPLIES/EQUIP	25.98
AMERICAN EXPRESS	02/08/2023	126273	AMZN/DOCK CABLE & STYLUS	01-360-510440	COMPUTER SUPPLIES/EQUIP	23.98
AMERICAN EXPRESS	02/08/2023	126273	AMZN/MOUSEPAD	01-360-510440	COMPUTER SUPPLIES/EQUIP	15.88
AMERICAN EXPRESS	02/08/2023	126273	CDW/LAPTOP	01-360-510440	COMPUTER SUPPLIES/EQUIP	929.31
AMERICAN EXPRESS	02/08/2023	126273	ZAZZLE/EMPLOYEE ID CARD	01-360-510440	COMPUTER SUPPLIES/EQUIP	10.61
AMERICAN EXPRESS	02/08/2023	126273	SIGNNOW/ANNUAL SUBSCRIP.	01-360-510440	COMPUTER SUPPLIES/EQUIP	900.00
AMERICAN EXPRESS	02/08/2023	126273	AMZN/IT MAINT SUPPLIES	01-360-510440	COMPUTER SUPPLIES/EQUIP	302.96
AMERICAN EXPRESS	02/08/2023	126273	ASSETTIGER/ASSET TRACKING	01-360-510440	COMPUTER SUPPLIES/EQUIP	230.00
AMERICAN EXPRESS	02/08/2023	126273	AMZN/PRINTER INK	01-360-510440	COMPUTER SUPPLIES/EQUIP	54.42
AMERICAN EXPRESS	02/08/2023	126273	MSFT/IT LAPTOP TAX REFUND	01-360-510440	COMPUTER SUPPLIES/EQUIP	-130.50
AMERICAN EXPRESS	02/08/2023	126273	ADOBE/ANNUAL SUB-ACROBA	01-360-510440	COMPUTER SUPPLIES/EQUIP	4,186.56
AMERICAN EXPRESS	02/08/2023	126273	GOTO/ANNUAL SUBSCRIPTION	01-360-510440	COMPUTER SUPPLIES/EQUIP	1,024.23
AMERICAN EXPRESS	02/08/2023	126273	AMZN/KEYBOARD	01-360-510440	COMPUTER SUPPLIES/EQUIP	80.99
					Vendor 1210 - AMERICAN EXPRESS Total:	65,415.30
Vendor: 1087 - APCO INC						
APCO INC	02/23/2023	126340	SCADA RADIO SURVEY	01-360-510440	COMPUTER SUPPLIES/EQUIP	160.00
	., .,				Vendor 1087 - APCO INC Total:	160.00
Vendor: 1267 - APELLO						
APELLO	02/08/2023	DFT0000448	FEB 2023 ANSWERING SERVICE	: 01 360 F10470	TELEPHONE	554.00
APELLO	02/06/2023	DF10000448	FEB 2023 ANSWERING SERVICE	01-300-310470	Vendor 1267 - APELLO Total:	554.00
					Vendor 1267 - APELLO Total.	554.00
Vendor: 5204 - ARCADIA BU						
ARCADIA BUILDERS	02/23/2023	126355	ARCADIA BUILDERS/FIRE HYD	. 01-000-430990	MISC INCOME	463.31
					Vendor 5204 - ARCADIA BUILDERS Total:	463.31
Vendor: 5184 - ARCHULETA,	ROBERTO					
ARCHULETA, ROBERTO	02/01/2023	126268	REFUND 1/5 & 1/19 COLONIAL	01-110-500170	LIFE/LTD/LTC INSURANCE - M	68.68
					Vendor 5184 - ARCHULETA, ROBERTO Total:	68.68
Vendor: 1306 - ASAP AUTO	PARTS WAREHOUSE					
ASAP AUTO PARTS WAREHO	U 02/08/2023	126274	#3/BRAKES	01-260-520210	REPAIR SUPPLIES - BLD/FLT MA	133.32
ASAP AUTO PARTS WAREHO		126274	#32/OIL FILTER	01-260-520210	REPAIR SUPPLIES - BLD/FLT MA	4.34
ASAP AUTO PARTS WAREHO		126274	#30, #15/INSPECTION MIRROR		TOOLS & SUPPLIES - WTR MAI	12.88
ASAP AUTO PARTS WAREHO		126274	SHOP/ELECTRICAL FITTINGS	01-260-520210	REPAIR SUPPLIES - BLD/FLT MA	6.66
ASAP AUTO PARTS WAREHO	• •	126274	#37/OIL FILTER	01-260-520210	REPAIR SUPPLIES - BLD/FLT MA	2.01
ASAP AUTO PARTS WAREHO		126274	SHOP/STARTING FLUID	01-260-520210	REPAIR SUPPLIES - BLD/FLT MA	11.44
ASAP AUTO PARTS WAREHO		126274	#35/OIL FILTER	01-260-520210	REPAIR SUPPLIES - BLD/FLT MA	6.92

Name
ASAP AUTO PARTS WAREHOU 02/08/2023 126274 #25/SPARK PLUG WIRE 01-260-520210 REPAIR SUPPLIES - BLD/FLT MA 99.85 ASAP AUTO PARTS WAREHOU 02/08/2023 126274 #25/SPARK PLUG 01-260-520210 REPAIR SUPPLIES - BLD/FLT MA 9.87 ASAP AUTO PARTS WAREHOU 02/08/2023 126274 #25/SPARK PLUG 01-260-520210 REPAIR SUPPLIES - BLD/FLT MA 8.67 ASAP AUTO PARTS WAREHOU 02/08/2023 126274 #21/WIX FILTER 01-260-520210 REPAIR SUPPLIES - BLD/FLT MA 22.80 ASAP AUTO PARTS WAREHOU 02/08/2023 126274 #21/WIX FILTER 01-260-520210 REPAIR SUPPLIES - BLD/FLT MA 22.80 ASAP AUTO PARTS WAREHOU 02/08/2023 126274 #7/CABIN FILTER 01-260-520210 REPAIR SUPPLIES - BLD/FLT MA 28.80 ASAP AUTO PARTS WAREHOU 02/08/2023 126274 #7/CABIN FILTER 01-260-520210 REPAIR SUPPLIES - BLD/FLT MA 8.64 Vendor: 2930 - ASBURY AUTOMOTIVE GROUP ASBURY AUTOMOTIVE GROUP 02/01/2023 126274 #7/CABIN FILTER 01-260-520210 REPAIR SUPPLIES - BLD/FLT MA 8.64 Vendor: 2930 - ASBURY AUTOMOTIVE GROUP ASBURY AUTOMOTIVE GROUP 02/01/2023 126256 PURCHASE OF 2023 FORD MA 01-260-510910 MACHINERY & EQUIPMENT - B FORD Maverick 24,595.32 Vendor: 1320 - ASPHALT MATERIALS INC ASPHALT MATERIALS INC 02/16/2023 126314 Asphalt for repairs 01-220-520210 REPAIR SUPPLIES - WITR R&R 311.43 ASPHALT MATERIALS INC 02/16/2023 126314 Asphalt for repairs 01-220-520210 REPAIR SUPPLIES - WITR R&R 311.43 ASPHALT MATERIALS INC 02/16/2023 126314 Asphalt for repairs 01-220-520210 REPAIR SUPPLIES - WITR R&R 1,448.00 Vendor: 1320 - ASPHALT MATERIALS INC 02/16/2023 126314 Asphalt for repairs 01-220-520210 REPAIR SUPPLIES - WITR R&R 1,448.00 Vendor: 1320 - ASPHALT MATERIALS INC 02/16/2023 126314 Asphalt for repairs 01-220-520210 REPAIR SUPPLIES - WITR R&R 1,448.00 Vendor: 1320 - ASPHALT MATERIALS INC 02/16/2023 126314 Asphalt for repairs 01-220-520210 REPAIR SUPPLIES - WITR R&R 1,448.00 Vendor: 1320 - ASPHALT MATERIALS INC 02/16/2023 126314 Asphalt for repairs 01-220-520210 REPAIR SUPPLIES - WITR R&R 1,448.00 Vendor: 1320 - ASPHALT MATERIALS INC 02/16/2023 126314 Asphalt for r
ASAP AUTO PARTS WAREHOU 02/08/2023 126274 #25/SEA FOAM 01-260-520210 REPAIR SUPPLIES - BLD/FLT MA 8.67 ASAP AUTO PARTS WAREHOU 02/08/2023 126274 #25/SPARK PLUG 01-260-520210 REPAIR SUPPLIES - BLD/FLT MA 8.67 ASAP AUTO PARTS WAREHOU 02/08/2023 126274 #21/WIX FILTER 01-260-520210 REPAIR SUPPLIES - BLD/FLT MA 72.59 ASAP AUTO PARTS WAREHOU 02/08/2023 126274 A/C RELAY SWITCHES 01-260-520210 REPAIR SUPPLIES - BLD/FLT MA 8.64 ASAP AUTO PARTS WAREHOU 02/08/2023 126274 A/C RELAY SWITCHES 01-260-520210 REPAIR SUPPLIES - BLD/FLT MA 8.64 Vendor: 130- ASAP AUTO PARTS WAREHOU 02/08/2023 126274 #7/CABIN FILTER 01-260-520210 REPAIR SUPPLIES - BLD/FLT MA 8.64 Vendor: 130- ASAP AUTO PARTS WAREHOU 02/08/2023 126274 #7/CABIN FILTER 01-260-520210 REPAIR SUPPLIES - BLD/FLT MA 8.64 Vendor: 130- ASAP AUTO PARTS WAREHOUSE Total: 420.48 Vendor: 2930- ASBURY AUTOMOTIVE GROUP ASBURY AUTOMOTIVE GROUP 02/01/2023 126256 PURCHASE OF 2023 FORD MA 01-260-510910 MACHINERY & EQUIPMENT - B FORD MAVERICK 124,595.32 Vendor: 1320- ASPHALT MATERIALS INC 02/16/2023 126314 Asphalt for repairs 01-220-520210 REPAIR SUPPLIES - WTR R&R 232.75 ASPHALT MATERIALS INC 02/16/2023 126314 Asphalt for repairs 01-220-520210 REPAIR SUPPLIES - WTR R&R 311.43 ASPHALT MATERIALS INC 02/16/2023 126314 Asphalt for repairs 01-220-520210 REPAIR SUPPLIES - WTR R&R 1,448.00 Vendor: 1320- ASPHALT MATERIALS INC 02/16/2023 126314 Asphalt for repairs 01-220-520210 REPAIR SUPPLIES - WTR R&R 1,448.00 Vendor: 1320- ASPHALT MATERIALS INC 02/16/2023 126314 Asphalt for repairs 01-220-520210 REPAIR SUPPLIES - WTR R&R 1,448.00 Vendor: 1320- ASPHALT MATERIALS INC 02/16/2023 126314 Asphalt for repairs 01-220-520210 REPAIR SUPPLIES - WTR R&R 1,448.00 Vendor: 1320- ASPHALT MATERIALS INC 02/16/2023 126314 Asphalt for repairs 01-220-520210 REPAIR SUPPLIES - WTR R&R 1,448.00 Vendor: 1320- ASPHALT MATERIALS INC 02/16/2023 126314 Asphalt for repairs 01-220-520210 REPAIR SUPPLIES - WTR R&R 1,448.00 Vendor: 1320- ASPHALT MATERIALS INC 02/16/2023 12
ASAP AUTO PARTS WAREHOU 02/08/2023 126274 #22/SPARK PLUG 01-260-520210 REPAIR SUPPLIES - BLD/FLT MA 8.67 ASAP AUTO PARTS WAREHOU 02/08/2023 126274 #21/WIX FILTER 01-260-520210 REPAIR SUPPLIES - BLD/FLT MA 72.59 ASAP AUTO PARTS WAREHOU 02/08/2023 126274 A/C RELAY SWITCHES 01-260-520210 REPAIR SUPPLIES - BLD/FLT MA 28.80 ASAP AUTO PARTS WAREHOU 02/08/2023 126274 #7/CABIN FILTER 01-260-520210 REPAIR SUPPLIES - BLD/FLT MA 8.64 Vendor: 2930 - ASBURY AUTOMOTIVE GROUP ASBURY AUTOMOTIVE GROUP 02/01/2023 126256 PURCHASE OF 2023 FORD MA 01-260-510910 MACHINERY & EQUIPMENT - B Ford Maverick vendor 2930 - ASBURY AUTOMOTIVE GROUP Total: 24,595.32 Vendor: 1320 - ASPHALT MATERIALS INC ASPHALT MATERIALS INC 02/16/2023 126314 Asphalt for repairs 01-220-520210 REPAIR SUPPLIES - WTR R&R 232.75 ASPHALT MATERIALS INC 02/16/2023 126314 Asphalt for repairs 01-220-520210 REPAIR SUPPLIES - WTR R&R 311.43 ASPHALT MATERIALS INC 02/16/2023 126314 Asphalt for repairs 01-220-520210 REPAIR SUPPLIES - WTR R&R 311.43 ASPHALT MATERIALS INC 02/16/2023 126314 Asphalt for repairs 01-220-520210 REPAIR SUPPLIES - WTR R&R 311.43 ASPHALT MATERIALS INC 02/16/2023 126314 Asphalt for repairs 01-220-520210 REPAIR SUPPLIES - WTR R&R 1,448.00 Vendor 1320 - ASPHALT MATERIALS INC 102/16/2023 126314 Asphalt for repairs 01-220-520210 REPAIR SUPPLIES - WTR R&R 1,448.00 Vendor 1320 - ASPHALT MATERIALS INC 102/16/2023 126314 Asphalt for repairs 01-220-520210 REPAIR SUPPLIES - WTR R&R 1,448.00 Vendor 1320 - ASPHALT MATERIALS INC 102/16/2023 126314 Asphalt for repairs 01-220-520210 REPAIR SUPPLIES - WTR R&R 1,448.00 Vendor 1320 - ASPHALT MATERIALS INC 102/16/2023 126314 Asphalt for repairs 01-220-520210 REPAIR SUPPLIES - WTR R&R 1,448.00 Vendor 1320 - ASPHALT MATERIALS INC 102/16/2023 126314 Asphalt for repairs 01-220-520210 REPAIR SUPPLIES - WTR R&R 1,448.00
ASAP AUTO PARTS WAREHOU 02/08/2023 126274 #21/WIX FILTER 01-260-520210 REPAIR SUPPLIES - BLO/FLT MA 72.59 ASAP AUTO PARTS WAREHOU 02/08/2023 126274 A/C RELAY SWITCHES 01-260-520210 REPAIR SUPPLIES - BLD/FLT MA 28.80 ASAP AUTO PARTS WAREHOU 02/08/2023 126274 #7/CABIN FILTER 01-260-520210 REPAIR SUPPLIES - BLD/FLT MA 8.64 Vendor: 2930 - ASBURY AUTOMOTIVE GROUP ASBURY AUTOMOTIVE GROUP 02/01/2023 126256 PURCHASE OF 2023 FORD MA 01-260-510910 MACHINERY & EQUIPMENT - B Ford Maverick vendor 2930 - ASBURY AUTOMOTIVE GROUP Total: 24,595.32 Vendor: 1320 - ASPHALT MATERIALS INC ASPHALT MATERIALS INC 02/16/2023 126314 Asphalt for repairs 01-220-520210 REPAIR SUPPLIES - WTR R&R 232.75 ASPHALT MATERIALS INC 02/16/2023 126314 Asphalt for repairs 01-220-520210 REPAIR SUPPLIES - WTR R&R 311.43 ASPHALT MATERIALS INC 02/16/2023 126314 Asphalt for repairs 01-220-520210 REPAIR SUPPLIES - WTR R&R 311.43 ASPHALT MATERIALS INC 02/16/2023 126314 Asphalt for repairs 01-220-520210 REPAIR SUPPLIES - WTR R&R 311.43 ASPHALT MATERIALS INC 02/16/2023 126314 Asphalt for repairs 01-220-520210 REPAIR SUPPLIES - WTR R&R 311.43 ASPHALT MATERIALS INC 02/16/2023 126314 Asphalt for repairs 01-220-520210 REPAIR SUPPLIES - WTR R&R 1,448.00 Vendor 1320 - ASPHALT MATERIALS INC 02/16/2023 126314 Asphalt for repairs 01-220-520210 REPAIR SUPPLIES - WTR R&R 1,448.00 Vendor 1320 - ASPHALT MATERIALS INC 02/16/2023 126314 Asphalt for repairs 01-220-520210 REPAIR SUPPLIES - WTR R&R 1,448.00 Vendor 1320 - ASPHALT MATERIALS INC 02/16/2023 126314 Asphalt for repairs 01-220-520210 REPAIR SUPPLIES - WTR R&R 1,448.00
ASAP AUTO PARTS WAREHOU 02/08/2023 126274 A/C RELAY SWITCHES 01-260-520210 REPAIR SUPPLIES - BLD/FLT MA 28.80 ASAP AUTO PARTS WAREHOU 02/08/2023 126274 #7/CABIN FILTER 01-260-520210 REPAIR SUPPLIES - BLD/FLT MA 8.64 Vendor 1306 - ASAP AUTO PARTS WAREHOUSE Total: 420.48 Vendor 2930 - ASBURY AUTOMOTIVE GROUP ASBURY AUTOMOTIVE GROUP 02/01/2023 126256 PURCHASE OF 2023 FORD MA 01-260-510910 MACHINERY & EQUIPMENT - B Ford Maverick 24,595.32 Vendor: 1320 - ASPHALT MATERIALS INC ASPHALT MATERIALS INC 02/16/2023 126314 Asphalt for repairs 01-220-520210 REPAIR SUPPLIES - WTR R&R 232.75 ASPHALT MATERIALS INC 02/16/2023 126314 Asphalt for repairs 01-220-520210 REPAIR SUPPLIES - WTR R&R 311.43 ASPHALT MATERIALS INC 02/16/2023 126314 Asphalt for repairs 01-220-520210 REPAIR SUPPLIES - WTR R&R 311.43 ASPHALT MATERIALS INC 02/16/2023 126314 Asphalt for repairs 01-220-520210 REPAIR SUPPLIES - WTR R&R 1,448.00 Vendor 1320 - ASPHALT MATERIALS INC 02/16/2023 126314 Asphalt for repairs 01-220-520210 REPAIR SUPPLIES - WTR R&R 1,448.00 Vendor 1320 - ASPHALT MATERIALS INC 02/16/2023 126314 Asphalt for repairs 01-220-520210 REPAIR SUPPLIES - WTR R&R 1,448.00 Vendor 1320 - ASPHALT MATERIALS INC 102/16/2023 126314 Asphalt for repairs 01-220-520210 REPAIR SUPPLIES - WTR R&R 1,448.00 Vendor 1320 - ASPHALT MATERIALS INC 102/16/2023 126314 Asphalt for repairs 01-220-520210 REPAIR SUPPLIES - WTR R&R 1,448.00
ASAP AUTO PARTS WAREHOU 02/08/2023 126274 #7/CABIN FILTER 01-260-520210 REPAIR SUPPLIES - BLD/FLT MA 8.64 Vendor: 2930 - ASBURY AUTOMOTIVE GROUP ASBURY AUTOMOTIVE GROUP 02/01/2023 126256 PURCHASE OF 2023 FORD MA 01-260-510910 MACHINERY & EQUIPMENT - B Ford Maverick vendor 2930 - ASBURY AUTOMOTIVE GROUP Total: 24,595.32 Vendor: 1320 - ASPHALT MATERIALS INC ASPHALT MATERIALS INC 02/16/2023 126314 Asphalt for repairs 01-220-520210 REPAIR SUPPLIES - WTR R&R 232.75 ASPHALT MATERIALS INC 02/16/2023 126314 Asphalt for repairs 01-220-520210 REPAIR SUPPLIES - WTR R&R 311.43 ASPHALT MATERIALS INC 02/16/2023 126314 Asphalt for repairs 01-220-520210 REPAIR SUPPLIES - WTR R&R 311.43 ASPHALT MATERIALS INC 02/16/2023 126314 Asphalt for repairs 01-220-520210 REPAIR SUPPLIES - WTR R&R 1,448.00 Vendor 1320 - ASPHALT MATERIALS INC 02/16/2023 126314 Asphalt for repairs 01-220-520210 REPAIR SUPPLIES - WTR R&R 1,448.00 Vendor 1320 - ASPHALT MATERIALS INC 02/16/2023 126314 Asphalt for repairs 01-220-520210 REPAIR SUPPLIES - WTR R&R 1,448.00 Vendor 1320 - ASPHALT MATERIALS INC 02/16/2023 126314 Asphalt for repairs 01-220-520210 REPAIR SUPPLIES - WTR R&R 1,448.00 Vendor 1320 - ASPHALT MATERIALS INC Total: 1,992.18
Vendor: 2930 - ASBURY AUTOMOTIVE GROUP ASBURY AUTOMOTIVE GROUP D2/01/2023 126256 PURCHASE OF 2023 FORD MA 01-260-510910 MACHINERY & EQUIPMENT - B Ford Maverick Pord Pord Pord Pord Pord Pord Pord Pord
Vendor: 2930 - ASBURY AUTOMOTIVE GROUP 202/01/2023 126256 PURCHASE OF 2023 FORD MA 01-260-510910 MACHINERY & EQUIPMENT - B Ford Maverick 24,595.32 Vendor: 1320 - ASPHALT MATERIALS INC ASPHALT MATERIALS INC 02/16/2023 126314 Asphalt for repairs 01-220-520210 REPAIR SUPPLIES - WTR R&R 232.75 ASPHALT MATERIALS INC 02/16/2023 126314 Asphalt for repairs 01-220-520210 REPAIR SUPPLIES - WTR R&R 311.43 ASPHALT MATERIALS INC 02/16/2023 126314 Asphalt for repairs 01-220-520210 REPAIR SUPPLIES - WTR R&R 1,448.00 ASPHALT MATERIALS INC 02/16/2023 126314 Asphalt for repairs 01-220-520210 REPAIR SUPPLIES - WTR R&R 1,448.00 Vendor 1320 - ASPHALT MATERIALS INC Total: 1,992.18
ASBURY AUTOMOTIVE GROUP 02/01/2023 126256 PURCHASE OF 2023 FORD MA 01-260-510910 MACHINERY & EQUIPMENT - B Ford Maverick 24,595.32 Vendor: 1320 - ASPHALT MATERIALS INC ASPHALT MATERIALS INC 02/16/2023 126314 Asphalt for repairs 01-220-520210 REPAIR SUPPLIES - WTR R&R 232.75 ASPHALT MATERIALS INC 02/16/2023 126314 Asphalt for repairs 01-220-520210 REPAIR SUPPLIES - WTR R&R 311.43 ASPHALT MATERIALS INC 02/16/2023 126314 Asphalt for repairs 01-220-520210 REPAIR SUPPLIES - WTR R&R 311.43 ASPHALT MATERIALS INC 02/16/2023 126314 Asphalt for repairs 01-220-520210 REPAIR SUPPLIES - WTR R&R 1,448.00 Vendor 1320 - ASPHALT MATERIALS INC Total: 1,992.18
Vendor: 1320 - ASPHALT MATERIALS INC O2/16/2023 126314 Asphalt for repairs 01-220-520210 REPAIR SUPPLIES - WTR R&R 232.75 ASPHALT MATERIALS INC 02/16/2023 126314 Asphalt for repairs 01-220-520210 REPAIR SUPPLIES - WTR R&R 232.75 ASPHALT MATERIALS INC 02/16/2023 126314 Asphalt for repairs 01-220-520210 REPAIR SUPPLIES - WTR R&R 311.43 ASPHALT MATERIALS INC 02/16/2023 126314 Asphalt for repairs 01-220-520210 REPAIR SUPPLIES - WTR R&R 1,448.00 Vendor 1320 - ASPHALT MATERIALS INC Total: 1,992.18
Vendor: 1320 - ASPHALT MATERIALS INC ASPHALT MATERIALS INC 02/16/2023 126314 Asphalt for repairs 01-220-520210 REPAIR SUPPLIES - WTR R&R 232.75 ASPHALT MATERIALS INC 02/16/2023 126314 Asphalt for repairs 01-220-520210 REPAIR SUPPLIES - WTR R&R 311.43 ASPHALT MATERIALS INC 02/16/2023 126314 Asphalt for repairs 01-220-520210 REPAIR SUPPLIES - WTR R&R 1,448.00 Vendor 1320 - ASPHALT MATERIALS INC Total: 1,992.18
ASPHALT MATERIALS INC 02/16/2023 126314 Asphalt for repairs 01-220-520210 REPAIR SUPPLIES - WTR R&R 232.75 ASPHALT MATERIALS INC 02/16/2023 126314 Asphalt for repairs 01-220-520210 REPAIR SUPPLIES - WTR R&R 311.43 ASPHALT MATERIALS INC 02/16/2023 126314 Asphalt for repairs 01-220-520210 REPAIR SUPPLIES - WTR R&R 1,448.00 Vendor 1320 - ASPHALT MATERIALS INC Total: 1,992.18
ASPHALT MATERIALS INC 02/16/2023 126314 Asphalt for repairs 01-220-520210 REPAIR SUPPLIES - WTR R&R 311.43 ASPHALT MATERIALS INC 02/16/2023 126314 Asphalt for repairs 01-220-520210 REPAIR SUPPLIES - WTR R&R 1,448.00 Vendor 1320 - ASPHALT MATERIALS INC Total: 1,992.18
ASPHALT MATERIALS INC 02/16/2023 126314 Asphalt for repairs 01-220-520210 REPAIR SUPPLIES - WTR R&R 311.43 ASPHALT MATERIALS INC 02/16/2023 126314 Asphalt for repairs 01-220-520210 REPAIR SUPPLIES - WTR R&R 1,448.00 Vendor 1320 - ASPHALT MATERIALS INC Total: 1,992.18
ASPHALT MATERIALS INC 02/16/2023 126314 Asphalt for repairs 01-220-520210 REPAIR SUPPLIES - WTR R&R 1,448.00 Vendor 1320 - ASPHALT MATERIALS INC Total: 1,992.18
Vendor 1320 - ASPHALT MATERIALS INC Total: 1,992.18
Vendor: 1330 - ASSOCIATED BUSINESS TECHNOLOGIES
Vehicus 1330 - ASSOCIATED DOSINESS TECHNOLOGIES
ASSOCIATED BUSINESS TECHN 02/23/2023 126342 BLDG B/PRINTER-SCANNER 01-130-510410 OFFICE SUPPLIES/PRINTING 90.59
Vendor 1330 - ASSOCIATED BUSINESS TECHNOLOGIES Total: 90.59
Vendor: 1412 - BAILEY, IAN PAULY MAN ON A 200 F40400 TRANSPORT OF THE PAUL OF
BAILEY, IAN 02/02/2023 10087 LODGING/ESRI UC CONF - EMP01-360-510480 TRAINING & EDUCATION - SYS 1,511.45 Vendor 1412 - BAILEY, IAN Total: 1,511.45
Vendor: 1425 - BATTERIES PLUS BULBS
BATTERIES PLUS BULBS 02/16/2023 126315 01-350-520210 01-350-520210 REPAIR SUPPLIES - OPERATOR 130.99
Vendor 1425 - BATTERIES PLUS BULBS Total: 130.99
Vendor: 1434 - BATTERY SYSTEMS INC
BATTERY SYSTEMS INC 02/01/2023 126248 BATTERY FOR UNIT #14 01-260-520210 REPAIR SUPPLIES - BLD/FLT MA 86.36
BATTERY SYSTEMS INC 02/01/2023 126248 BATTERY FOR UNIT #27 01-260-520210 REPAIR SUPPLIES - BLD/FLT MA 86.36
BATTERY SYSTEMS INC 02/01/2023 126248 BATTERIES FOR UNIT #21 01-260-520210 REPAIR SUPPLIES - BLD/FLT MA 157.58
Vendor 1434 - BATTERY SYSTEMS INC Total: 330.30
Vendor: 1475 - BLEVINS, DAMIEN M
BLEVINS, DAMIEN M 02/02/2023 10088 MILEAGE, MEALS/UCLS CONF01-320-510480 TRAINING & EDUCATION - SU 410.76
Vendor 1475 - BLEVINS, DAMIEN M Total: 410.76
Vendor: 1470 - BLUE STAKES OF UTAH UTILITY
BLUE STAKES OF UTAH UTILITY 02/16/2023 126316 JAN 2023 MONTHLY CHARGES 01-340-510520 PROFESSIONAL CONSULTING 677.90
Vendor 1470 - BLUE STAKES OF UTAH UTILITY Total: 677.90
Value 2470 DECESTANCE OF CHAIR CHEFT TOUR. 07730
Vendor: 1480 - BOB'S LOCK SAFE & KEY PORIS LOCK SAFE & KEY 20 05 - 1400 1400 1400 1400 1400 1400 1400 14
Vendor: 1480 - BOB'S LOCK SAFE & KEY BOB'S LOCK SAFE & KEY 02/08/2023 126276 KEYS 01-130-510220 BUILDINGS & GROUNDS - CUST 29.95 Vendor 1480 - BOB'S LOCK SAFE & KEY Total: 29.95

Paid Check Report					Payment Dates: 2/1/2	023 - 2/28/2023		
Vendor Name	Payment Date	Payment Number	Description (Item)	Account Number	Account Name	Amount		
Vendor: 1526 - BRANTLY, DARCY								
BRANTLY, DARCY	02/17/2023	10096	MILEAGE	01-110-510430	GENERAL ADMINISTRATIVE	16.62		
BRANTLY, DARCY	02/17/2023	10096	FORMS	01-130-510410	OFFICE SUPPLIES/PRINTING	33.99		
BRANTLY, DARCY	02/17/2023	10096	POSTAGE	01-130-510420	POSTAGE & MAILING	9.48		
					Vendor 1526 - BRANTLY, DARCY Total:	60.09		
Vendor: 1527 - BRIDGESTONI	F HOSEPOWER LLC							
BRIDGESTONE HOSEPOWER,	•	126277	HYDRAULIC HOSE FOR PTO ON	J01-260-520210	REPAIR SUPPLIES - BLD/FLT MA	44.40		
BIND GESTOILE HOSEL OWEN,	L 02/00/2023	120277	11121010210110321011110011	·01 200 320210	Vendor 1527 - BRIDGESTONE HOSEPOWER, LLC Total:	44.40		
V 1 4535 DD0D5D10V0	UENDEDCON CONCE I C							
Vendor: 1535 - BRODERICK &	•	426220	DETENTION /200 DAT NO 12	04 000 340440	DETAINAGE	4 640 20		
BRODERICK & HENDERSON C.	· ·	126239	RETENTION/20G - PMT NO 12		RETAINAGE	-1,619.39		
BRODERICK & HENDERSON C.	· ·	126239	PMT #12/20G:BLDG B REMOD		INFRASTRUCTURE PURCHASES	30,768.43		
BRODERICK & HENDERSON C.	02/01/2023	126239	RETENTION/20G - PMT NO 12	01-340-520920	INFRASTRUCTURE PURCHASES	1,619.39		
					Vendor 1535 - BRODERICK & HENDERSON CONST, L.C. Total:	30,768.43		
Vendor: 1604 - CAMBRUZZI,	DAKOTA							
CAMBRUZZI, DAKOTA	02/02/2023	10089	AIRFARE/AWWA UTILITY MG	. 01-110-510480	TRAINING & EDUCATION - M	397.80		
					Vendor 1604 - CAMBRUZZI, DAKOTA Total:	397.80		
Vendor: 1670 - CENTRAL VAL	LEY WATER REC FACILITY							
CENTRAL VALLEY WATER REC	02/16/2023	126317	FACILITY OPERATION	01-400-580310	FACILITY OPERATION - C.V.	566,599.53		
CENTRAL VALLEY WATER REC	02/16/2023	126317	MONTHLY CIP	01-400-580320	PROJECT BETTERMENTS- C.V.	12,953.33		
CENTRAL VALLEY WATER REC	02/16/2023	126317	PRETREATMENT FIELD	01-400-580340	PRETREATMENT FIELD - C.V.	32,241.54		
CENTRAL VALLEY WATER REC	02/16/2023	126317	NET LAB COSTS	01-400-580350	LABORATORY - C.V.	20,876.01		
CENTRAL VALLEY WATER REC	02/16/2023	126317	ENTITY LAB WORK	01-400-580350	LABORATORY - C.V.	1,723.00		
CENTRAL VALLEY WATER REC	02/16/2023	126317	LOAN PAYMENT	01-400-580380	CVW DEBT SERVICE	487,006.82		
					Vendor 1670 - CENTRAL VALLEY WATER REC FACILITY Total:	1,121,400.23		
Vendor: 1725 - CHILD SUPPO	RT SERVICES							
CHILD SUPPORT SERVICES	02/01/2023	126235	CASE #C001202178	01-000-220800	GARNISHMENT PAYABLE	202.41		
CHILD SUPPORT SERVICES	02/01/2023	126236	CASE #C001177385	01-000-220800	GARNISHMENT PAYABLE	183.90		
CHILD SUPPORT SERVICES	02/15/2023	126307	CASE #C001202178	01-000-220800	GARNISHMENT PAYABLE	202.41		
CHILD SUPPORT SERVICES	02/15/2023	126308	CASE #C001177385	01-000-220800	GARNISHMENT PAYABLE	183.90		
CHILD SUPPORT SERVICES	02/15/2023	126310	CASE #C001202178	01-000-220800	GARNISHMENT PAYABLE	101.20		
CHILD SUPPORT SERVICES	02/15/2023	126311	CASE #C001177385	01-000-220800	GARNISHMENT PAYABLE	91.95		
5.1125 55.1 51.1 52.11.1525	02/15/2025	120011	0,102 11 000127 7 000	01 000 220000	Vendor 1725 - CHILD SUPPORT SERVICES Total:	965.77		
V 1 4705 5 001746 000	NOON ATION							
Vendor: 1725.5 - CINTAS COR		126240	Floor Mark Classics	04 420 540220	DUIL DINICE & CDOUNDS CHET	144.00		
CINTAS CORPORATION	02/01/2023	126249	Floor Mat Cleaning	01-130-510220	BUILDINGS & GROUNDS - CUST	144.89		
CINTAS CORPORATION	02/08/2023	126278	CLOTHING	01-110-510430	GENERAL ADMINISTRATIVE	341.78		
CINTAS CORPORATION	02/16/2023	126318	COVERALLS	01-220-520210	REPAIR SUPPLIES - WTR R&R	40.00		
CINTAS CORPORATION	02/16/2023	126318	COVERALLS	01-220-520210	REPAIR SUPPLIES - WTR R&R	40.00		
CINTAS CORPORATION	02/16/2023	126318	Floor Mat Cleaning	01-130-510220	BUILDINGS & GROUNDS - CUST	144.89		
					Vendor 1725.5 - CINTAS CORPORATION Total:	711.56		

Paid Check Report					Payment Dates: 2/1/20	23 - 2/28/2023
Vendor Name	Payment Date	Payment Number	Description (Item)	Account Number	Account Name	Amount
Vendor: 1740 - COLONIAL F	LAG AND SPECIALTY CO					
COLONIAL FLAG AND SPECIA	AL 02/01/2023	126250	FLAG ROTATION	01-130-510220	BUILDINGS & GROUNDS - CUST	55.20
					Vendor 1740 - COLONIAL FLAG AND SPECIALTY CO Total:	55.20
Vendor: 1741 - COLONIAL L	IFE & ACCIDENT INSURANCE					
COLONIAL LIFE & ACCIDENT	IN 02/01/2023	126251	JAN 2023 W/H ADJ/TERM EMP	P01-110-500170	LIFE/LTD/LTC INSURANCE - M	-85.15
COLONIAL LIFE & ACCIDENT	IN 02/01/2023	126251	COLONIAL LIFE INS AFTER TAX	01-000-220500	HEALTH INSURANCE PAYABLE	346.13
COLONIAL LIFE & ACCIDENT	IN 02/01/2023	126251	COLONIAL LIFE INS PRETAX	01-000-220500	HEALTH INSURANCE PAYABLE	94.22
COLONIAL LIFE & ACCIDENT	IN 02/01/2023	126251	COLONIAL LIFE INS AFTER TAX	01-000-220500	HEALTH INSURANCE PAYABLE	329.66
COLONIAL LIFE & ACCIDENT	IN 02/01/2023	126251	COLONIAL LIFE INS PRETAX	01-000-220500	HEALTH INSURANCE PAYABLE	94.22
					Vendor 1741 - COLONIAL LIFE & ACCIDENT INSURANCE Total:	779.08
Vendor: 5133 - COLUMBUS	FOUNDATION, INC.					
COLUMBUS FOUNDATION, I	•	126302	JAN 2023 DOCUMENT SHREDD	001-110-510430	GENERAL ADMINISTRATIVE	19.97
•					Vendor 5133 - COLUMBUS FOUNDATION, INC. Total:	19.97
Vendor: 1785 - COP CONSTI	DUCTION I.I.C				·	
COP CONSTRUCTION LLC	02/01/2023	126240	RETENTION/20E - PMT NO 9	01-000-210110	RETAINAGE	-15,950.07
COP CONSTRUCTION LLC	02/01/2023	126240	RETENTION/20E - PMT NO 9	01-340-520920	INFRASTRUCTURE PURCHASES	15,950.07
COP CONSTRUCTION LLC	02/01/2023	126240	PMT #9/20E:PIONEER WWPS		INFRASTRUCTURE PURCHASES	303,051.33
COP CONSTRUCTION LLC	02/01/2023	126343	RETENTION/20E - PMT NO 10		RETAINAGE	-8,549.86
COP CONSTRUCTION LLC	02/23/2023	126343	PMT #10/20E:PIONEER WWPS		INFRASTRUCTURE PURCHASES	162,447.42
COP CONSTRUCTION LLC	02/23/2023	126343	RETENTION/20E - PMT NO 10		INFRASTRUCTURE PURCHASES	8,549.86
	,,				Vendor 1785 - COP CONSTRUCTION LLC Total:	465,498.75
Vendor: 1837 - CRS ENGINE	EDC					·
CRS ENGINEERS	02/16/2023	126319	22C:LAKE PARK/MERRY LANE	01-340-520920	INFRASTRUCTURE PURCHASES	1,006.25
CRS ENGINEERS	02/16/2023	126319	22C:LAKE PARK/MERRY LANE		INFRASTRUCTURE PURCHASES	393.75
CNS LIVOINTENS	02/10/2023	120313	ZZC.LAKE FARK/WERKT LANE	. 01-340-320320	Vendor 1837 - CRS ENGINEERS Total:	1,400.00
					Vendor 1057 - ens Endintens Total.	1,400.00
Vendor: 1845 - CRUS OIL, IN		40000				
CRUS OIL, INC.	02/16/2023	126320	WS 1-17-23 Crus Oil	01-220-520210	REPAIR SUPPLIES - WTR R&R	490.05
					Vendor 1845 - CRUS OIL, INC. Total:	490.05
Vendor: 1975 - DLT SOLUTION	ONS LLC					
DLT SOLUTIONS LLC	02/01/2023	126252	AutoCAD Renewal	01-360-510440	COMPUTER SUPPLIES/EQUIP	1,232.55
					Vendor 1975 - DLT SOLUTIONS LLC Total:	1,232.55
Vendor: 5208 - DOLLAR LOA	AN CENTER					
DOLLAR LOAN CENTER	02/01/2023	126238	CIVIL NO: 198400654	01-000-220800	GARNISHMENT PAYABLE	466.78
DOLLAR LOAN CENTER	02/15/2023	126309	CIVIL NO: 198400654	01-000-220800	GARNISHMENT PAYABLE	234.66
					Vendor 5208 - DOLLAR LOAN CENTER Total:	701.44
Vendor: 1980 - DOMINION	ENERGY					
DOMINION ENERGY	02/08/2023	126279	JAN 2023 MONTHLY CHARGES	01-110-510460	UTILITIES - MGMT	7,840.37
DOMINION ENERGY	02/08/2023	126279	JAN 2023 MONTHLY CHARGES	01-230-510460	UTILITIES - WTR	3,810.43
DOMINION ENERGY	02/08/2023	126279	JAN 2023 MONTHLY CHARGES	01-240-510460	UTILITIES - WW	2,481.49
DOMINION ENERGY	02/23/2023	126344	GAS LINE REPAIR/WELL 7	01-220-520210	REPAIR SUPPLIES - WTR R&R	1,843.53
					Vendor 1980 - DOMINION ENERGY Total:	15,975.82

Paid Check Report					Payment Dates: 2/1/202	23 - 2/28/2023
Vendor Name	Payment Date	Payment Number	Description (Item)	Account Number	Account Name	Amount
Vendor: 2030 - DURA CRETE						
DURA CRETE	02/08/2023	126280	Well 7 drain	01-340-520920	INFRASTRUCTURE PURCHASES	273.04
DURA CRETE	02/08/2023	126280	Well 7 drain	01-340-520920	INFRASTRUCTURE PURCHASES	282.96
DURA CRETE	02/08/2023	126280	2" CEMENT RING RISERS/COR	01-140-520210	REPAIR SUPPLIES - METER	-156.00
					Vendor 2030 - DURA CRETE Total:	400.00
Vendor: 5195 - ECOBRITE FR	ANCHISING					
ECOBRITE FRANCHISING	02/08/2023	126304	Janitorial Cleaning for 2023	01-130-510220	BUILDINGS & GROUNDS - CUST	2,340.90
			<u> </u>		Vendor 5195 - ECOBRITE FRANCHISING Total:	2,340.90
Vendor: 2086 - ELLIS, SHAWI	N					
ELLIS, SHAWN	02/17/2023	10097	2023 BOOT REIMBURSEMENT	01-210-510490	SAFETY EXPENSE	119.33
ELLIS, SHAWW	02/17/2023	10057	2023 BOOT KEINIBOKSENIENT	01 210 310430	Vendor 2086 - ELLIS, SHAWN Total:	119.33
V	FAA TOUCT					
Vendor: 2102 - ENTERPRISE ENTERPRISE FM TRUST	02/08/2023	126281	UNIT 47 LEASE CHARGES	01-260-510235	VEHICLE LEASE	712.53
ENTERPRISE FM TRUST	02/08/2023	126281	UNIT 14 LEASE CHARGES	01-260-510235	VEHICLE LEASE VEHICLE LEASE	537.01
ENTERPRISE FM TRUST	02/08/2023	126281	UNIT 5 LEASE CHARGES	01-260-510235	VEHICLE LEASE VEHICLE LEASE	537.01
ENTERPRISE FM TRUST	02/08/2023	126281	UNIT 21 LEASE CHARGES	01-260-510235	VEHICLE LEASE VEHICLE LEASE	2,052.07
ENTERPRISE FM TRUST	02/08/2023	126281	UNIT 12 LEASE CHARGES	01-260-510235	VEHICLE LEASE	541.91
ENTERPRISE FM TRUST	02/08/2023	126281	UNIT 60 LEASE CHARGES	01-260-510235	VEHICLE LEASE	616.91
ENTERPRISE FM TRUST	02/08/2023	126281	UNIT 53 LEASE CHARGES	01-260-510235	VEHICLE LEASE	623.32
ENTERPRISE FM TRUST	02/08/2023	126281	UNIT 54 LEASE CHARGES	01-260-510235	VEHICLE LEASE	684.80
ENTERPRISE FM TRUST	02/08/2023	126281	UNIT 27 LEASE CHARGES	01-260-510235	VEHICLE LEASE	533.84
ENTERPRISE FM TRUST	02/08/2023	126281	UNIT 28 LEASE CHARGES	01-260-510235	VEHICLE LEASE	289.09
ENTERPRISE FM TRUST	02/08/2023	126281	UNIT 52 LEASE CHARGES	01-260-510235	VEHICLE LEASE	533.84
ENTERPRISE FM TRUST	02/08/2023	126281	UNIT 55 LEASE CHARGES	01-260-510235	VEHICLE LEASE	533.84
ENTERPRISE FM TRUST	02/08/2023	126281	UNIT 1 LEASE CHARGES	01-260-510235	VEHICLE LEASE	731.33
					Vendor 2102 - ENTERPRISE FM TRUST Total:	8,927.50
Vendor: 2103 - FNVIRONME	NTAL PRODUCTS & ACCESSORI	FS				
ENVIRONMENTAL PRODUCTS		126282	1-24-23_WWMaint_EPA_Vact.	01-240-520240	TOOLS & SUPPLIES - WW MAI	1,972.39
	5 02, 00, 2020	120202	1 2 1 25_11 11111411116_21 1	01 1 10 3101 10	Vendor 2103 - ENVIRONMENTAL PRODUCTS & ACCESSORIES Total:	1,972.39
V 2440 FRUGALORE						_,=====================================
Vendor: 2140 - ERIKS NORTH	•	126283	1/25/2023 WWPS seal water.	01 350 530310	REPAIR SUPPLIES - OPERATOR	630.00
ERIKS NORTH AMERICA, INC. ERIKS NORTH AMERICA, INC.		126283	1/25/2023_WWPS_seal water.		REPAIR SUPPLIES - OPERATOR	14.16
ERIKS NORTH AMERICA, INC.	02/08/2023	126283	1/25/2023_WWPS_seal water.		REPAIR SUPPLIES - OPERATOR	-535.50
ERIKS NORTH AMERICA, INC.	02/08/2023	126283	1/25/2023_WWPS_seal water.		REPAIR SUPPLIES - OPERATOR	-94.50
ERIKS NORTH AMERICA, INC.		126283	1/25/2023_WWPS_seal water.		REPAIR SUPPLIES - OPERATOR	126.00
EMINS NOMITI AMERICA, INC.	02/00/2023	120203	1/23/2023_WWF3_3eai Water.	01-330-320210	Vendor 2140 - ERIKS NORTH AMERICA, INC. Total:	140.16
V 1 040-4					Tender 22-0 Enno Horiti America, INC. Total.	140.10
Vendor: 2184.1 - FASTENAL		126245	DDE VENDING SES	04 240 540400	CAFETY EVOLUCE	20.00
FASTENAL COMPANY	02/23/2023	126345	PPE VENDING FEE	01-210-510490	SAFETY EXPENSE	20.00
					Vendor 2184.1 - FASTENAL COMPANY Total:	20.00
Vendor: 2188 - FERGUSON E	,					
FERGUSON ENTERPRISES, INC	02/16/2023	DFT0000474	Parts and job supplies for Wat.	01-220-520210	REPAIR SUPPLIES - WTR R&R	192.60

Paid Check Report						Payment Dates: 2/1/202	3 - 2/28/2023
Vendor Name	Payment Date	Payment Number	Description (Item)	Account Number	Account Name		Amount
FERGUSON ENTERPRISES, INC	02/16/2023	DFT0000474	Parts and job supplies for Wat	01-220-520210	REPAIR SUPPLIES - WTR R&R		580.32
FERGUSON ENTERPRISES, INC	02/16/2023	DFT0000474	1/23/2023_WWPS_Bolt packs	01-350-520210	REPAIR SUPPLIES - OPERATOR		497.84
FERGUSON ENTERPRISES, INC	02/16/2023	DFT0000474	WS 1-24-23 Ferguson Waterw	01-220-520210	REPAIR SUPPLIES - WTR R&R		228.00
FERGUSON ENTERPRISES, INC	02/16/2023	DFT0000474	WS 1-24-23 Ferguson Waterw	01-220-520210	REPAIR SUPPLIES - WTR R&R		2,905.25
FERGUSON ENTERPRISES, INC	02/16/2023	DFT0000474	Ferguson Water Works Fire Hy	/01-340-520920	INFRASTRUCTURE PURCHASES		28,120.00
FERGUSON ENTERPRISES, INC	02/16/2023	DFT0000474	Ferguson Water Works Fire Hy	/01-340-520920	INFRASTRUCTURE PURCHASES		16,200.00
FERGUSON ENTERPRISES, INC	02/16/2023	DFT0000474	Ferguson Water Works Fire Hy		INFRASTRUCTURE PURCHASES	Fire Hydrants for In-	1,260.00
FERGUSON ENTERPRISES, INC	02/16/2023	DFT0000474	Ferguson Water Works Fire Hy	/01-340-520920	INFRASTRUCTURE PURCHASES	house capital projects	15,860.00
FERGUSON ENTERPRISES, INC	02/16/2023	DFT0000474	Ferguson Water Works Fire Hy		INFRASTRUCTURE PURCHASES		10,538.00
FERGUSON ENTERPRISES, INC		DFT0000474	Parts and job supplies for Wat		REPAIR SUPPLIES - WTR R&R		1,108.85
FERGUSON ENTERPRISES, INC	• •	DFT0000474	Parts and job supplies for Wat		REPAIR SUPPLIES - WTR R&R		733.91
FERGUSON ENTERPRISES, INC		DFT0000474	WS 1-30-23 Ferguson Waterw		REPAIR SUPPLIES - OPERATOR		1,687.72
FERGUSON ENTERPRISES, INC		DFT0000474	WS 1-30-23 Ferguson Waterw		REPAIR SUPPLIES - OPERATOR		315.00
FERGUSON ENTERPRISES, INC		DFT0000474	Parts and job supplies for Wat		REPAIR SUPPLIES - WTR R&R		118.23
TENGOSON ENTEN NISES, INC	02/10/2023	51 10000474	Tarts and job supplies for wat	01 220 320210		SON ENTERPRISES, INC Total:	80,345.72
_					Vendor 2100 - 1 2100	SON ENVERY MISES, INC. Total.	00,343.72
Vendor: 5115 - FIRST DIGITAL	•						
FIRST DIGITAL COMMUNICATI	02/16/2023	126338	Phone Service Provider	01-360-510470	TELEPHONE		3,000.25
					Vendor 5115 - FIRST DIGITAL CO	OMMUNICATIONS, LLC Total:	3,000.25
Vendor: 2241 - FLEET PRIDE							
FLEET PRIDE	02/01/2023	126254	U-JOINT STRAP KIT FOR DRIVE	01-260-520210	REPAIR SUPPLIES - BLD/FLT MA		13.49
FLEET PRIDE	02/08/2023	126284	Tilt Deck Trailer Brake Light Kit	t 01-260-520210	REPAIR SUPPLIES - BLD/FLT MA		99.99
FLEET PRIDE	02/16/2023	126321	FILTERS FOR PM SERVICE UNIT	Г 01-260-520210	REPAIR SUPPLIES - BLD/FLT MA		345.93
FLEET PRIDE	02/16/2023	126321	SWIVEL 90 FITTING FOR #30 P	01-260-520210	REPAIR SUPPLIES - BLD/FLT MA		140.00
FLEET PRIDE	02/23/2023	126346	OIL HUBCAP, TILT DECK MINI)	K01-260-520210	REPAIR SUPPLIES - BLD/FLT MA		46.99
FLEET PRIDE	02/23/2023	126346	BRAKE CONTROL VALVE FOR	01-260-520210	REPAIR SUPPLIES - BLD/FLT MA		233.99
	· , · , · ·				•	dor 2241 - FLEET PRIDE Total:	880.39
Vd 2205 FILLED TV							
Vendor: 2305 - FULLER, TY	02/47/2022	10000	2022 DOOT DEINARLINGENAENT	04 240 540400	CAFETY EVENICE		450.00
FULLER, TY	02/17/2023	10098	2023 BOOT REIMBURSEMENT	01-210-510490	SAFETY EXPENSE		150.00
					Vei	ndor 2305 - FULLER, TY Total:	150.00
Vendor: 5209 - GARFF-WARN	ER LLC					Mater Department Van	ı
GARFF-WARNER LLC	02/23/2023	126357	PROMASTER VAN TO REPLACE	01-260-510910	MACHINERY & EQUIPMENT - B	Meter Department Van	61,837.16
					Vendor 5209	- GARFF-WARNER LLC Total:	61,837.16
Vendor: 5191 - GMES, LLC							
GMES, LLC	02/16/2023	126339	Face shield and adapters	01-210-510490	SAFETY EXPENSE		85.18
GIVIES, EEC	02/10/2023	120333	race sincia and adapters	01 210 310-30		ndor 5191 - GMES, LLC Total:	85.18
_					•	ndor 5151 - divies, eee rotai.	03.10
Vendor: 2380 - GRAINGER INC			. / /				
GRAINGER INC	02/08/2023	126285	1/05/2023	01-350-520210	REPAIR SUPPLIES - OPERATOR		49.58
GRAINGER INC	02/08/2023	126285	1/05/2023_WWPS_Chesterfie		REPAIR SUPPLIES - OPERATOR		394.09
GRAINGER INC	02/08/2023	126285	1/24/2023_WWPS_Chain hois		TOOLS & SUPPLIES - OPERATOR		510.24
GRAINGER INC	02/08/2023	126285	1/26/2023_WWPS_Hitch and		TOOLS & SUPPLIES - OPERATOR		116.82
GRAINGER INC	02/16/2023	126322	TOOLBOX FOR TRUCK BED TO		TOOLS & SUPPLIES - BLUE STKS		972.03
GRAINGER INC	02/16/2023	126322	01-350-520210	01-350-520210	REPAIR SUPPLIES - OPERATOR		1,172.96

Paid Check Report					Payment Dates: 2/1/20:	23 - 2/28/2023
Vendor Name	Payment Date	Payment Number	Description (Item)	Account Number	Account Name	Amount
GRAINGER INC	02/16/2023	126322	WS 2-1-23 Grainger Supply	01-220-520240	TOOLS & SUPPLIES - WTR R&R	59.32
GRAINGER INC	02/16/2023	126322	WS 2-1-23 Grainger Supply	01-220-520240	TOOLS & SUPPLIES - WTR R&R	14.83
GRAINGER INC	02/16/2023	126322	WS 2-1-23 Grainger Supply	01-220-520240	TOOLS & SUPPLIES - WTR R&R	239.05
GRAINGER INC	02/16/2023	126322	WS 2-1-23 Grainger Supply	01-220-520240	TOOLS & SUPPLIES - WTR R&R	120.55
GRAINGER INC	02/16/2023	126322	Cutting glasses and Safety glas.	01-210-510490	SAFETY EXPENSE	150.50
GRAINGER INC	02/16/2023	126322	Hearing protection signs	01-350-520210	REPAIR SUPPLIES - OPERATOR	141.15
GRAINGER INC	02/16/2023	126322	01-350-520210	01-350-520210	REPAIR SUPPLIES - OPERATOR	1,455.12
					Vendor 2380 - GRAINGER INC Total:	5,396.24
Vendor: 2457 - H.D. FOWLER	COMPANY					•
H.D. FOWLER COMPANY	02/08/2023	126286	1-18-23_WWMAINT_HD FOW.	01-240-520210	REPAIR SUPPLIES - WW MAINT	1,752.60
	. , ,				Vendor 2457 - H.D. FOWLER COMPANY Total:	1,752.60
						_,
Vendor: 2505 - HARMONS DI		426207	CET MELL /ENAD 4.40	04 440 540420	CENEDAL ADMINISTRATIVE	60.00
HARMONS DIST.	02/08/2023	126287	GET WELL/EMP 148	01-110-510430	GENERAL ADMINISTRATIVE	60.00
					Vendor 2505 - HARMONS DIST. Total:	60.00
Vendor: 2532 - HEALTHEQUI	TY INC					
HEALTHEQUITY INC	02/02/2023	DFT0000436	HEALTH SAVINGS ACCOUNT	01-000-220900	CAFETERIA PLAN PAYABLE	11,812.64
HEALTHEQUITY INC	02/16/2023	DFT0000459	HEALTH SAVINGS ACCOUNT	01-000-220900	CAFETERIA PLAN PAYABLE	28,116.49
HEALTHEQUITY INC	02/15/2023	DFT0000471	HEALTH SAVINGS ACCOUNT	01-000-220900	CAFETERIA PLAN PAYABLE	102.81
					Vendor 2532 - HEALTHEQUITY INC Total:	40,031.94
Vendor: 2538 - HELM, JASON						
HELM, JASON	02/02/2023	10090	AIRFARE/AWWA UTIL MGMT	. 01-110-510480	TRAINING & EDUCATION - M	361.80
HELM, JASON	02/17/2023	10099	LODGING/RWAU CONF	01-110-510480	TRAINING & EDUCATION - M	315.53
HELM, JASON	02/17/2023	10099	2023 BOOT REIMBURSEMENT	01-210-510490	SAFETY EXPENSE	144.73
HELM, JASON	02/24/2023	10104	MILEAGE, MEALS/RWAU CONF	01-110-510480	TRAINING & EDUCATION - M	408.76
,			, ,		Vendor 2538 - HELM, JASON Total:	1,230.82
Vendor: 2590 - HOME DEPOT	COLDIT CEDVICES				·	•
HOME DEPOT CREDIT SERVIC		126323	BOLT CUTTING BLADE	01-140-520240	TOOLS & SUPPLIES - METERS	22.97
		126323	WELL 7	01-140-520240	REPAIR SUPPLIES - WETERS	20.07
HOME DEPOT CREDIT SERVIC			SUPPLIES			
HOME DEPOT CREDIT SERVIC		126323	WELL 7 REPAIR SUPPLIES	01-220-520210 01-220-520210	REPAIR SUPPLIES - WTR R&R REPAIR SUPPLIES - WTR R&R	38.19
HOME DEPOT CREDIT SERVIC HOME DEPOT CREDIT SERVIC		126323 126323	TACK COAT/PIPE FITTINGS	01-220-520210	REPAIR SUPPLIES - WTR R&R REPAIR SUPPLIES - WTR R&R	45.72 52.39
			WELL 7		REPAIR SUPPLIES - WTR R&R	78.13
HOME DEPOT CREDIT SERVIC		126323		01-220-520210		
HOME DEPOT CREDIT SERVIC		126323	TACK COAT FUEL FOR SAWS	01-220-520210	REPAIR SUPPLIES - WTR R&R REPAIR SUPPLIES - WTR R&R	3.67 215.82
HOME DEPOT CREDIT SERVIC		126323 126323	TOOLS	01-220-520210		27.56
HOME DEPOT CREDIT SERVIC				01-220-520240	TOOLS & SUPPLIES - WTR R&R	
HOME DEPOT CREDIT SERVIC		126323 126323	TOOLS UNIT 39/TOOLS	01-220-520240	TOOLS & SUPPLIES - WTR R&R	149.35 127.94
HOME DEPOT CREDIT SERVIC			•	01-220-520240	TOOLS & SUPPLIES - WTR R&R	13.44
HOME DEPOT CREDIT SERVIC		126323	LEVEL/CORD	01-220-520240	TOOLS & SUPPLIES - WTR R&R	13.44 34.97
HOME DEPOT CREDIT SERVIC		126323	CIRCULAR SAW BLADE	01-220-520240	TOOLS & SUPPLIES - WTR R&R	
HOME DEPOT CREDIT SERVIC		126323	SAW CHAIN GAS CYLINDER	01-230-520240	TOOLS & SUPPLIES - WTR MAI TOOLS & SUPPLIES - WTR MAI	19.92 89.82
HOME DEPOT CREDIT SERVIC HOME DEPOT CREDIT SERVIC		126323 126323	CHESTERFIELD SUMP PUMP	01-230-520240 01-350-520210	REPAIR SUPPLIES - WTR MAI REPAIR SUPPLIES - OPERATOR	89.82 46.99
HOINE DEPOT CREDIT SERVIC	L3 UZ/10/2UZ3	120323	CHEST EKLIELD SOIMS KOIMS	01-330-320210	NETAIN SUPPLIES - OPENATOR	40.99

Paid Check Report					Payment Dates: 2/1/20)23 - 2/28/2023
Vendor Name	Payment Date	Payment Number	Description (Item)	Account Number	Account Name	Amount
HOME DEPOT CREDIT SERV	ICES 02/16/2023	126323	CHESTERFIELD SUMP PUMP	01-350-520210	REPAIR SUPPLIES - OPERATOR	247.63
HOME DEPOT CREDIT SERVI	ICES 02/16/2023	126323	CHESTERFIELD SUMP PUMP	01-350-520210	REPAIR SUPPLIES - OPERATOR	8.66
HOME DEPOT CREDIT SERV	ICES 02/16/2023	126323	UNIT 42/TOOLS	01-350-520240	TOOLS & SUPPLIES - OPERATOR	863.75
HOME DEPOT CREDIT SERVI	ICES 02/16/2023	126323	TOOLS	01-350-520240	TOOLS & SUPPLIES - OPERATOR	1,292.03
HOME DEPOT CREDIT SERVI	ICES 02/16/2023	126323	HEX T-KEY SET	01-350-520240	TOOLS & SUPPLIES - OPERATOR	64.15
HOME DEPOT CREDIT SERV	ICES 02/16/2023	126323	TOOLS	01-350-520240	TOOLS & SUPPLIES - OPERATOR	33.97
HOME DEPOT CREDIT SERV	ICES 02/16/2023	126323	RATCHET	01-350-520240	TOOLS & SUPPLIES - OPERATOR	33.97
HOME DEPOT CREDIT SERV	ICES 02/16/2023	126323	HACKSAW	01-350-520240	TOOLS & SUPPLIES - OPERATOR	169.00
HOME DEPOT CREDIT SERV	ICES 02/16/2023	126323	TOOLS	01-360-510440	COMPUTER SUPPLIES/EQUIP	27.75
					Vendor 2590 - HOME DEPOT CREDIT SERVICES Total:	3,727.86
Vendor: 5201 - INTERMOU	NTAIN EMERGENCY VEHIC	LE UPFITTING				
INTERMOUNTAIN EMERGEN	NCY02/01/2023	126269	LIGHT BAR FOR #14	01-260-520210	REPAIR SUPPLIES - BLD/FLT MA	1,079.38
					Vendor 5201 - INTERMOUNTAIN EMERGENCY VEHICLE UPFITTING Total:	1,079.38
Vendor: 2708 - INTERMOU	NTAIN WORKMED SL					
INTERMOUNTAIN WORKME	ED 02/08/2023	126288	ACCIDENT SCREEN-EMP #148	01-110-510520	PROFESSIONAL CONSULTING	54.00
INTERMOUNTAIN WORKME	ED 02/08/2023	126288	DOT DRUG SCREEN/EMP #228	3,01-110-510520	PROFESSIONAL CONSULTING	124.00
INTERMOUNTAIN WORKME	ED 02/08/2023	126288	DOT PHYSICAL EXAM/EMP #2.	01-110-510520	PROFESSIONAL CONSULTING	70.00
					Vendor 2708 - INTERMOUNTAIN WORKMED SL Total:	248.00
Vendor: 5169 - J LYNE ROBI	ERTS & SONS INC					
J LYNE ROBERTS & SONS IN	C 02/01/2023	126266	J. LYNE ROBERTS & SONS/FIRE	01-000-430990	MISC INCOME	424.16
					Vendor 5169 - J LYNE ROBERTS & SONS INC Total:	424.16
Vendor: 5215 - J. J. KELLER	& ASSOCIATES, INC					
J. J. KELLER & ASSOCIATES, I	INC 02/08/2023	126306	ASBESTOS TRAINING	01-220-510480	TRAINING & EDUCATION - WTR	66.00
J. J. KELLER & ASSOCIATES, I	INC 02/08/2023	126306	ASBESTOS TRAINING	01-230-510480	TRAINING & EDUCATION - WTR	33.00
					Vendor 5215 - J. J. KELLER & ASSOCIATES, INC Total:	99.00
Vendor: 2772 - JOHNSON, I	KRISTY					
JOHNSON, KRISTY	02/02/2023	10091	BOARD MTG	01-110-510430	GENERAL ADMINISTRATIVE	28.63
JOHNSON, KRISTY	02/09/2023	10094	EAB CAKE	01-110-510430	GENERAL ADMINISTRATIVE	63.96
JOHNSON, KRISTY	02/09/2023	10094	KITCHEN SUPPLIES	01-130-510410	OFFICE SUPPLIES/PRINTING	119.72
JOHNSON, KRISTY	02/17/2023	10100	BREAKFAST/WTR DEPT	01-110-510430	GENERAL ADMINISTRATIVE	157.46
JOHNSON, KRISTY	02/24/2023	10105	GM LUNCHEON	01-110-510430	GENERAL ADMINISTRATIVE	72.53
					Vendor 2772 - JOHNSON, KRISTY Total:	442.30
Vendor: 2780 - JONES & DE	MILLE ENGINEERING					
JONES & DEMILLE ENGINEE	RI 02/23/2023	126347	22D:4100 & 4700 S WTRLINE/	01-340-520920	INFRASTRUCTURE PURCHASES	772.75
					Vendor 2780 - JONES & DEMILLE ENGINEERING Total:	772.75
Vendor: 2790 - JORDAN VA	LLEY WATER CONSERVAN	CY DISTRICT				
JORDAN VALLEY WATER CO	NS 02/01/2023	126242	NOV 2022 LABORATORY SERV	I 01-310-530270	WATER TESTING FEES	616.96
JORDAN VALLEY WATER CO	NS 02/16/2023	126325	JAN 2023 WATER DELIVERIES	01-350-530250	WATER SUPPLY EXPENSE	392,849.75
					Vendor 2790 - JORDAN VALLEY WATER CONSERVANCY DISTRICT Total:	393,466.71
Vendor: 2734 - J-U-B ENGIN	IEERS, INC.					
J-U-B ENGINEERS, INC.	02/01/2023	126241	20B:RUSHTON WTR TRTMT PL	01-340-520920	INFRASTRUCTURE PURCHASES	30,304.54

3/14/2023 9:14:21 AM Page 10 of 21

Paid Check Report					Payment Dates: 2/1/20	23 - 2/28/2023
Vendor Name	Payment Date	Payment Number	Description (Item)	Account Number	Account Name	Amount
J-U-B ENGINEERS, INC.	02/16/2023	126324	22F:RIDGELAND PUMP STATI	01-340-520920	INFRASTRUCTURE PURCHASES	29,957.05
,	. , . ,				Vendor 2734 - J-U-B ENGINEERS, INC. Total:	60,261.59
Vendor: 2881 - KEN GARFF V	VEST VALLEY FORD					
KEN GARFF WEST VALLEY FO		126255	DRIVER SIDE FRONT WINDOW.	01-260-520210	REPAIR SUPPLIES - BLD/FLT MA	293.36
KEN GARFF WEST VALLEY FO	RD 02/01/2023	126255	#50 DRIVER SIDE SEAT TRACK.	01-260-520210	REPAIR SUPPLIES - BLD/FLT MA	514.66
KEN GARFF WEST VALLEY FO	RD 02/08/2023	126289	#55 DRIVER SIDE TAILLIGHT H	. 01-260-520210	REPAIR SUPPLIES - BLD/FLT MA	211.46
KEN GARFF WEST VALLEY FO	RD 02/08/2023	126289	Transmission Service (PM servi	01-260-520210	REPAIR SUPPLIES - BLD/FLT MA	111.26
					Vendor 2881 - KEN GARFF WEST VALLEY FORD Total:	1,130.74
Vendor: 2885 - KETCHUM, M	IICHELLE					
KETCHUM, MICHELLE	02/02/2023	10092	VACUUM CLEANER	01-130-510220	BUILDINGS & GROUNDS - CUST	159.99
KETCHUM, MICHELLE	02/24/2023	10106	TISSUES/CLOROX WIPES	01-110-510430	GENERAL ADMINISTRATIVE	89.86
					Vendor 2885 - KETCHUM, MICHELLE Total:	249.85
Vendor: 2916 - LAFORTUNE,	STEVEN					
LAFORTUNE, STEVEN	02/02/2023	10093	2023 BOOT REIMBURSMENT	01-210-510490	SAFETY EXPENSE	150.00
2 0 02, 0.2.2.2.	02/02/2020	20030	2020 200 1 1121111201101112111	01 110 010 .50	Vendor 2916 - LAFORTUNE, STEVEN Total:	150.00
Vendor: 2967 - LAWN BUTLE	D.				,	
LAWN BUTLER	02/16/2023	126326	Grounds Maint 2022	01-360-510220	BUILDINGS & GROUNDS - SYS	1,066.68
LAWIN BOTLLN	02/10/2023	120320	Grounds Maint 2022	01-300-310220	Vendor 2967 - LAWN BUTLER Total:	1,066.68
					Vendor 2507 EARTH DOTLER TOTAL	2,000.00
Vendor: 2971 - LEGALSHIELD		426257	LEGAL CHIELD DAVABLE	04 000 220540	LECAL SUIFID DAYABLE	00.70
LEGALSHIELD	02/01/2023	126257 126257	LEGAL SHIELD PAYABLE	01-000-220610	LEGAL SHIELD PAYABLE	88.79 88.79
LEGALSHIELD LEGALSHIELD	02/01/2023 02/01/2023	126257	LEGAL SHIELD PAYABLE JAN 23 LEGAL SHIELD ADJ	01-000-220610 01-110-500170	LEGAL SHIELD PAYABLE LIFE/LTD/LTC INSURANCE - M	0.05
LEGALSHIELD	02/01/2023	126257	JAN 23 LEGAL SHIELD ADJ	01-110-500170	Vendor 2971 - LEGALSHIELD Total:	177.63
					Vendor 2571 - LEGALSHIELD Total.	177.03
Vendor: 2980 - LES OLSON Co						
LES OLSON CO	02/01/2023	126243	2022 4TH QTR CONTRACT BILL	01-130-510410	OFFICE SUPPLIES/PRINTING	180.23
					Vendor 2980 - LES OLSON CO Total:	180.23
Vendor: 5126 - LOWTHER W	ATERS, LINDA					
LOWTHER WATERS, LINDA	02/17/2023	10102	2023 BOOT REIMBURSEMENT	01-210-510490	SAFETY EXPENSE	150.00
					Vendor 5126 - LOWTHER WATERS, LINDA Total:	150.00
Vendor: 3040 - MAGNA WAT	TER CO					
MAGNA WATER CO	02/08/2023	DFT0000449	ORCHARDVIEW SUBDIV	01-110-510591	PAYMENTS TO OTHER GOV AG	963.79
MAGNA WATER CO	02/08/2023	DFT0000449	MAJESTIC VILLAS PASS-THRU	01-110-510591	PAYMENTS TO OTHER GOV AG	2,549.38
MAGNA WATER CO	02/08/2023	DFT0000449	HUNTER VILLAGE PH 16	01-110-510591	PAYMENTS TO OTHER GOV AG	621.80
MAGNA WATER CO	02/08/2023	DFT0000449	HUNTER VILLAGE PH 17	01-110-510591	PAYMENTS TO OTHER GOV AG	2,331.75
MAGNA WATER CO	02/08/2023	DFT0000449	7200 WEST SEWER	01-110-510591	PAYMENTS TO OTHER GOV AG	186.54
					Vendor 3040 - MAGNA WATER CO Total:	6,653.26
Vendor: 5210 - MERIDIAN TI	TLE				NAMED To all Donals or a	
MERIDIAN TITLE	02/01/2023	DFT0000446	4408 S 4500 W/TANK FARM P	01-340-520920	INFRASTRUCTURE PURCHASES JVWCD Tank Purchase	1,520,665.00
					Vendor 5210 - MERIDIAN TITLE Total:	1,520,665.00

Paid Check Report					Payment Dates: 2/1/20	23 - 2/28/2023
Vendor Name	Payment Date	Payment Number	Description (Item)	Account Number	Account Name	Amount
Vendor: 3127 - MICHAELSEN	, RYAN D					
MICHAELSEN, RYAN D	02/24/2023	10107	LODGING,MILEAGE,MEALS/R	01-230-510480	TRAINING & EDUCATION - WTR	447.76
					Vendor 3127 - MICHAELSEN, RYAN D Total:	447.76
Vendor: 3129 - MIDWEST HO	OSE & SPECIALTY, INC.					
MIDWEST HOSE & SPECIALTY	, 02/16/2023	126327	WS 2-1-23 Midwest Hose	01-220-520240	TOOLS & SUPPLIES - WTR R&R	153.54
MIDWEST HOSE & SPECIALTY	, 02/16/2023	126327	WS 2-1-23 Midwest Hose	01-220-520240	TOOLS & SUPPLIES - WTR R&R	45.48
					Vendor 3129 - MIDWEST HOSE & SPECIALTY, INC. Total:	199.02
Vendor: 3215 - MOUNTAIN \	ALLEY MECHANICAL					
MOUNTAIN VALLEY MECHAN	II 02/16/2023	126329	ADMIN BLDG REPAIR	01-360-510220	BUILDINGS & GROUNDS - SYS	727.24
MOUNTAIN VALLEY MECHAN	II 02/23/2023	126348	HVAC Pump replacement	01-360-510220	BUILDINGS & GROUNDS - SYS	4,526.84
					Vendor 3215 - MOUNTAIN VALLEY MECHANICAL Total:	5,254.08
Vendor: 3210 - MOUNTAINL	AND SUPPLY COMPANY					
MOUNTAINLAND SUPPLY CO		126258	2" Chambers & ER+ Registers	01-140-520210	REPAIR SUPPLIES - METER	7,364.29
MOUNTAINLAND SUPPLY CO	02/01/2023	126258	WS 1-23-23 Mountainland Sup	01-220-520210	REPAIR SUPPLIES - WTR R&R	66.86
MOUNTAINLAND SUPPLY CO	02/01/2023	126258	WS 1-23-23 Mountainland Sup	01-220-520210	REPAIR SUPPLIES - WTR R&R	25.42
MOUNTAINLAND SUPPLY CO	02/08/2023	126290	3/4" iperls	01-140-520210	REPAIR SUPPLIES - METER	27,361.51
MOUNTAINLAND SUPPLY CO	02/08/2023	126290	3/4" IPERLS	01-140-520210	REPAIR SUPPLIES - METER	29,940.15
MOUNTAINLAND SUPPLY CO	02/16/2023	126328	VESTS/ENGINEERING	01-210-510490	SAFETY EXPENSE	337.74
MOUNTAINLAND SUPPLY CO	02/16/2023	126328	D Ring anchors for vault	01-210-510490	SAFETY EXPENSE	219.36
					Vendor 3210 - MOUNTAINLAND SUPPLY COMPANY Total:	65,315.33
Vendor: 3240 - NAPA AUTO	PARTS				Primarily Meter	Inventory
NAPA AUTO PARTS	02/01/2023	126259	Steering Wheel Cover - Unit #	. 01-260-520210	REPAIR SUPPLIES - BLD/FLT MA	15.02
NAPA AUTO PARTS	02/01/2023	126259	Steering Wheel Cover - Unit #	. 01-260-520210	REPAIR SUPPLIES - BLD/FLT MA	-15.02
NAPA AUTO PARTS	02/01/2023	126259	Steering Wheel Cover - Unit #	. 01-260-520210	REPAIR SUPPLIES - BLD/FLT MA	14.00
NAPA AUTO PARTS	02/08/2023	126291	#7 AIR DOOR ACTUATOR	01-260-520210	REPAIR SUPPLIES - BLD/FLT MA	-24.66
NAPA AUTO PARTS	02/08/2023	126291	#7 AIR DOOR ACTUATOR	01-260-520210	REPAIR SUPPLIES - BLD/FLT MA	22.99
NAPA AUTO PARTS	02/08/2023	126291	#7 AIR DOOR ACTUATOR	01-260-520210	REPAIR SUPPLIES - BLD/FLT MA	24.66
					Vendor 3240 - NAPA AUTO PARTS Total:	36.99
Vendor: 3242 - NARTEH, VIC	TOR N					
NARTEH, VICTOR N	02/09/2023	10095	LODGING/UCEA CONF 2023	01-340-510480	TRAINING & EDUCATION - ENG	289.78
					Vendor 3242 - NARTEH, VICTOR N Total:	289.78
Vendor: 3272 - NELSON BRO	S CONSTRUCTION CO					
NELSON BROS CONSTRUCTIO	N02/01/2023	126244	RETENTION/20B - PMT NO 11	01-000-210110	RETAINAGE	-39,078.13
NELSON BROS CONSTRUCTIO	N02/01/2023	126244	RETENTION/21I - PMT NO 11	01-000-210110	RETAINAGE	-179.25
NELSON BROS CONSTRUCTIO	N02/01/2023	126244	RETENTION/21I - PMT NO 11	01-340-520920	INFRASTRUCTURE PURCHASES	179.25
NELSON BROS CONSTRUCTIO	N02/01/2023	126244	PMT 11/20B:RUSHTON WTR T.	01-340-520920	INFRASTRUCTURE PURCHASES	742,484.55
NELSON BROS CONSTRUCTIO	N02/01/2023	126244	RETENTION/20B - PMT NO 11	01-340-520920	INFRASTRUCTURE PURCHASES	39,078.13
NELSON BROS CONSTRUCTIO	N02/01/2023	126244	PMT 11/21I:RGWTP INTERCEP.	01-340-520920	INFRASTRUCTURE PURCHASES	3,405.75
					Vendor 3272 - NELSON BROS CONSTRUCTION CO Total:	745,890.30
Vendor: 3359 - NORTH FACE	ROOFING					
NORTH FACE ROOFING	02/01/2023	126245	RETENTION/20G-1/PMT NO 3	01-000-210110	RETAINAGE	5,016.90

Paid Check Report					Payment Dates: 2/1/202	23 - 2/28/2023
Vendor Name	Payment Date	Payment Number	Description (Item)	Account Number	Account Name	Amount
NORTH FACE ROOFING	02/01/2023	126245	PMT 3-FINAL/BLDG B REMODE	01-340-520920	INFRASTRUCTURE PURCHASES	97.71
					Vendor 3359 - NORTH FACE ROOFING Total:	5,114.61
Vendor: 3375 - OCCUPATION	AL HEALTH CENTERS					
OCCUPATIONAL HEALTH CENT		126330	PRE-EMP SCREENING	01-110-510520	PROFESSIONAL CONSULTING	246.00
					Vendor 3375 - OCCUPATIONAL HEALTH CENTERS Total:	246.00
Vendor: 3389.5 - OPTICARE V	ISION SERVICES					
OPTICARE VISION SERVICES	02/01/2023	126260	JAN 2023 OPTICARE/TERM EM.	01-110-500130	HEALTH INSURANCE - MGMT	-10.83
OPTICARE VISION SERVICES	02/01/2023	126260	JAN 2023 OPTICARE ROUNDING	G 01-110-500130	HEALTH INSURANCE - MGMT	0.28
OPTICARE VISION SERVICES	02/01/2023	126260	OPTICARE VISION INS	01-000-220500	HEALTH INSURANCE PAYABLE	397.21
OPTICARE VISION SERVICES	02/01/2023	126260	OPTICARE VISION INS	01-000-220500	HEALTH INSURANCE PAYABLE	386.38
					Vendor 3389.5 - OPTICARE VISION SERVICES Total:	773.04
Vendor: 3401 - OWEN EQUIP	MENT COMPANY					
OWEN EQUIPMENT COMPAN		126331	HYDRAULIC COUPLERS FOR H	01-260-520210	REPAIR SUPPLIES - BLD/FLT MA	145.92
•					Vendor 3401 - OWEN EQUIPMENT COMPANY Total:	145.92
Vendor: 3466 - PERRY, RYAN						
PERRY, RYAN	02/24/2023	10108	MILEAGE,MEALS/RWAU CONF	01-230-510480	TRAINING & EDUCATION - WTR	447.76
TERRIT, RIVAN	02/24/2023	10100	WILLAGE, WILAES, NWAO CON	01 230 310400	Vendor 3466 - PERRY, RYAN Total:	447.76
Variable 2404 DITNEY DOWN	C DECEDITE ACCOUNT					
Vendor: 3481 - PITNEY BOWE		426240	DOCTAGE MACHINE DEFILE	04 420 540420	DOCTAGE & MANUALC	450.00
PITNEY BOWES RESERVE ACC.	02/23/2023	126349	POSTAGE MACHINE REFILL	01-130-510420	POSTAGE & MAILING Vendor 3481 - PITNEY BOWES RESERVE ACCOUNT Total:	450.00 450.00
					Velidor 5461 - Princy BOWES RESERVE ACCOUNT Total.	450.00
Vendor: 5203 - PRIME AUTO	•					
PRIME AUTO GLASS, LLC	02/01/2023	DFT0000447	ROCK CHIP REPAIR IN WINDSH.	01-260-520210	REPAIR SUPPLIES - BLD/FLT MA	258.00
					Vendor 5203 - PRIME AUTO GLASS, LLC Total:	258.00
Vendor: 3722 - RHINO PUMP	S LLC					
RHINO PUMPS LLC	02/08/2023	126293	8/16/22_WWPS_Chesterfield	01-250-520210	REPAIR SUPPLIES - WW PUMP	986.00
RHINO PUMPS LLC	02/08/2023	126293	8/16/22_WWPS_Chesterfield	01-250-520210	REPAIR SUPPLIES - WW PUMP	11,674.00
					Vendor 3722 - RHINO PUMPS LLC Total:	12,660.00
Vendor: 3747 - ROCKY MTN P	POWER				Chesterfield Pur	mp Rebuild
ROCKY MTN POWER	02/23/2023	126350	JAN 2023 MONTHLY CHARGES	01-110-510460	UTILITIES - MGMT	3,469.37
ROCKY MTN POWER	02/23/2023	126350	JAN 2023 MONTHLY CHARGES	01-230-510460	UTILITIES - WTR	29,038.06
ROCKY MTN POWER	02/23/2023	126350	JAN 2023 MONTHLY CHARGES	01-240-510460	UTILITIES - WW	16,330.91
					Vendor 3747 - ROCKY MTN POWER Total:	48,838.34
Vendor: 3790 - ROYAL WHOL	ESALE ELECTRIC					
ROYAL WHOLESALE ELECTRIC	02/23/2023	126351	CHESTERFIELD/REPAIR PARTS	01-350-520210	REPAIR SUPPLIES - OPERATOR	445.10
ROYAL WHOLESALE ELECTRIC	02/23/2023	126351	CHESTERFIELD PARTS	01-350-520210	REPAIR SUPPLIES - OPERATOR	26.13
ROYAL WHOLESALE ELECTRIC	02/23/2023	126351	CHESTERFIELD/REPAIR PARTS	01-350-520210	REPAIR SUPPLIES - OPERATOR	240.00
					Vendor 3790 - ROYAL WHOLESALE ELECTRIC Total:	711.23
Vendor: 3850 - SALT LAKE CEI	MENT CUTTING					
SALT LAKE CEMENT CUTTING	02/23/2023	DFT0000476	Saw cutting services	01-220-520210	REPAIR SUPPLIES - WTR R&R	348.00
			-			

Paid Check Report					Payment Dates: 2/1/20	023 - 2/28/2023
Vendor Name	Payment Date	Payment Number	Description (Item)	Account Number	Account Name	Amount
SALT LAKE CEMENT CUTTING	02/23/2023	DFT0000476	Saw cutting services	01-220-520210	REPAIR SUPPLIES - WTR R&R	652.30
					Vendor 3850 - SALT LAKE CEMENT CUTTING Total:	1,000.30
Vendor: 3870 - SALT LAKE COL	JNTY TREASURER					
SALT LAKE COUNTY TREASURE		126261	SLCo Easement at Redwood P	a01-340-520920	INFRASTRUCTURE PURCHASES	38,580.00
SALT LAKE COUNTY TREASURE		126261	SLCo Easement at Redwood P		INFRASTRUCTURE PURCHASES	5,820.00
	. , . ,				Vendor 3870 - SALT LAKE COUNTY TREASURER Total:	44,400.00
Vendor: 3890 - SALT LAKE VAL	LEVIANDEILI				Easement for Rushton Tmnt Plant s	
SALT LAKE VALLEY LANDFILL	02/16/2023	126332	CONCRETE - CLEAN	01-220-520210	REPAIR SUPPLIES - WTR R&R	366.71
JALI LAKE VALLET LANDTILL	02/10/2023	120332	CONCRETE - CLEAN	01-220-320210	Vendor 3890 - SALT LAKE VALLEY LANDFILL Total:	366.71
					VOINGE SOSO - SALT LAKE VALLET LANDTILL TOTAL.	300.71
Vendor: 5166 - SAMSARA INC		425202	6 6066 (1	04 360 540440	COMPUTED SUPPLIES / FOUR	44.240.60
SAMSARA INC.	02/08/2023	126303	Samsara GPS Software	01-360-510440	COMPUTER SUPPLIES/EQUIP	14,310.60
SAMSARA INC.	02/08/2023	126303	Samsara GPS Software	01-360-510440	COMPUTER SUPPLIES/EQUIP	282.60
					Vendor 5166 - SAMSARA INC. Total:	14,593.20
Vendor: 3950 - SELECTHEALTH					New vehicle GPS Track	
SELECTHEALTH	02/16/2023	126333	RETIREE HEALTH INS	01-110-500130	HEALTH INSURANCE - MGMT	8,927.00
SELECTHEALTH	02/16/2023	126333	2023 EMPLOYEE HEALTH INS		HEALTH INSURANCE - CUST SR	-12,747.70
SELECTHEALTH	02/16/2023	126333	2023 HEALTH INSURANCE CO		HEALTH INSURANCE - CUST SR	974.40
SELECTHEALTH	02/16/2023	126333	NEW EMPLOYEE HEALTH INS	01-140-500130	HEALTH INSURANCE - METERS	-539.30
SELECTHEALTH	02/16/2023	126333	TERM EMPLOYEE HEALTH INS		HEALTH INSURANCE - METERS	-1,751.30
SELECTHEALTH	02/16/2023	126333	TERM EMPLOYEE HEALTH INS		HEALTH INSURANCE - WTR R&R	-2,626.95
SELECTHEALTH	02/16/2023	126333	TERM EMPLOYEE HEALTH INS		HEALTH INSURANCE - WTR MA	-1,751.30
SELECTHEALTH	02/16/2023	126333	NEW EMPLOYEE HEALTH INS	01-240-500130	HEALTH INSURANCE - WW MA	-599.80
SELECTHEALTH	02/16/2023	126333	NEW EMPLOYEE HEALTH INS	01-240-500130	HEALTH INSURANCE - WW MA	-899.70
SELECTHEALTH	02/16/2023	126333	HEALTH INS FAM. SELECT ME		HEALTH INSURANCE PAYABLE	65,252.65
SELECTHEALTH SELECTHEALTH	02/16/2023 02/16/2023	126333 126333	SINGLE SELECT MED	01-000-220500	HEALTH INSURANCE PAYABLE HEALTH INSURANCE PAYABLE	4,368.50 52,539.00
SELECTHEALTH	02/16/2023	126333	HEALTH INS FAM. SELECT ME SINGLE SELECT MED	01-000-220500	HEALTH INSURANCE PAYABLE HEALTH INSURANCE PAYABLE	3,298.90
SELECTHEALTH	02/16/2023	120333	SINGLE SELECT IVIED	01-000-220500	Vendor 3950 - SELECTHEALTH Total:	114,444.40
					vendoi 3330 - SEEECTHEAETH Total.	114,444.40
Vendor: 3952 - SEMI SERVICE						
SEMI SERVICE INC	02/23/2023	126352	TARP FOR DUMP BODY ON U		REPAIR SUPPLIES - BLD/FLT MA	240.00
SEMI SERVICE INC	02/23/2023	126352	TARP FOR DUMP BODY ON U	N01-260-520210	REPAIR SUPPLIES - BLD/FLT MA	-50.00
					Vendor 3952 - SEMI SERVICE INC Total:	190.00
Vendor: 4210 - STARR, STEVE						
STARR, STEVE	02/24/2023	10109	MILEAGE, MEALS/RWAU CON	F 01-230-510480	TRAINING & EDUCATION - WTR	447.76
					Vendor 4210 - STARR, STEVE Total:	447.76
Vendor: 4225 - STATE FIRE DC	SPECIALTIES LLC					
STATE FIRE DC SPECIALTIES LLC	02/01/2023	126262	ANNUAL SPRINKLER TESTING,	/ 01-210-510220	BUILDINGS & GROUNDS - SAF	245.00
					Vendor 4225 - STATE FIRE DC SPECIALTIES LLC Total:	245.00
Vendor: 4245 - STOUT, TROY						
STOUT, TROY	02/17/2023	10101	UTPROFLIC/LICENSE RENEWA	L01-110-510430	GENERAL ADMINISTRATIVE	74.00
,	- 1 1		2		Vendor 4245 - STOUT, TROY Total:	74.00
					Conditional States of the Control of	, -1.00

Paid Check Report					Payment Dates: 2/1/202	23 - 2/28/2023
Vendor Name	Payment Date	Payment Number	Description (Item)	Account Number	Account Name	Amount
Vendor: 4247 - STRATTON A	IND BRATT LANDSCAPES, LLC					
STRATTON AND BRATT LANG	OS 02/01/2023	126246	RETENTION/21J - PMT NO 7	01-000-210110	RETAINAGE	-1,410.25
STRATTON AND BRATT LANG	OS 02/01/2023	126246	PMT #7/21J:GHID HDQTRS LA.	01-340-520920	INFRASTRUCTURE PURCHASES	1,030.77
STRATTON AND BRATT LAND	OS 02/01/2023	126246	PMT #7/21J:GHID HDQTRS LA.	01-340-520920	INFRASTRUCTURE PURCHASES	25,764.00
STRATTON AND BRATT LANG	OS 02/01/2023	126246	RETENTION/21J - PMT NO 7	01-340-520920	INFRASTRUCTURE PURCHASES	1,356.00
STRATTON AND BRATT LANG	OS 02/01/2023	126246	RETENTION/21J - PMT NO 7	01-340-520920	INFRASTRUCTURE PURCHASES	54.25
					Vendor 4247 - STRATTON AND BRATT LANDSCAPES, LLC Total:	26,794.77
Vendor: 4248 - STREAMLINE	•					
STREAMLINE	02/08/2023	126294	FEB 2023 WEBSITE HOSTING	01-360-510440	COMPUTER SUPPLIES/EQUIP	1,080.00
	, ,				Vendor 4248 - STREAMLINE Total:	1,080.00
Vendor: 4320 - TAYLORSVIL	LE DENINION IMP DISTRICT					
TAYLORSVILLE-BENNION IM		126295	2022 PROPERTY TAX SHARING.	01_110_510501	PAYMENTS TO OTHER GOV AG	7,869.95
TATEORSVILLE-DEMINION IIVII	D02/08/2023	120233	2022 FROFERIT TAX STARING.	01-110-310331	Vendor 4320 - TAYLORSVILLE-BENNION IMP DISTRICT Total:	7,869.95
					Vendor 4320 - PATEORSVILLE-BERNHON IVII BISTRICT Total.	7,003.33
Vendor: 4350 - THE DATA C		40000			2007.07.0.10.10.10.10	
THE DATA CENTER	02/08/2023	126296	JAN 2023 POSTAGE & HANDLI.		POSTAGE & MAILING	9,323.16
THE DATA CENTER	02/08/2023	126296	JAN 2023 FULL SRVC PRINTING	01-130-510420	POSTAGE & MAILING	2,891.16
					Vendor 4350 - THE DATA CENTER Total:	12,214.32
Vendor: 4405 - THOMAS PE	TROLEUM					
THOMAS PETROLEUM	02/16/2023	126334	UNLEADED FUEL FOR THE FUEL	L01-260-510230	VEHICLE FUEL - BLD/FLT MAINT	8,750.00
THOMAS PETROLEUM	02/16/2023	126334	UNLEADED FUEL FOR THE FUEL	L01-260-510230	VEHICLE FUEL - BLD/FLT MAINT	2,200.35
THOMAS PETROLEUM	02/16/2023	126334	FUEL SURCHARGE/EXISE TAX	01-260-510230	VEHICLE FUEL - BLD/FLT MAINT	74.97
THOMAS PETROLEUM	02/23/2023	126353	800 GALLONS OF DIESEL FUEL .		VEHICLE FUEL - BLD/FLT MAINT	3,073.28
THOMAS PETROLEUM	02/23/2023	126353	FUEL SURCHARGE/EXISE TAX	01-260-510230	VEHICLE FUEL - BLD/FLT MAINT	333.70
THOMAS PETROLEUM	02/23/2023	126353	7 GALLONS OF DIESEL FUEL FO	01-260-510230	VEHICLE FUEL - BLD/FLT MAINT	26.89
					Vendor 4405 - THOMAS PETROLEUM Total:	14,459.19
Vendor: 4404 - THOMAS, GI	JNNER					
THOMAS, GUNNER	02/01/2023	126263	REFUND 01/05/23 OPTICARE	. 01-110-500130	HEALTH INSURANCE - MGMT	10.83
THOMAS, GUNNER	02/01/2023	126263	REFUND 01/05/23 COLONIAL L	01-110-500170	LIFE/LTD/LTC INSURANCE - M	16.47
					Vendor 4404 - THOMAS, GUNNER Total:	27.30
Vendor: 5219 - TIMECLOCK	PLUS, LLC					
TIMECLOCK PLUS, LLC	02/23/2023	126356	Timeclock Plus Software Upgr	01-360-510440	COMPUTER SUPPLIES/EQUIP	8,314.40
					Vendor 5219 - TIMECLOCK PLUS, LLC Total:	8,314.40
Vendor: 4430 - TIRE WORLD					New Timeclo	ock System
TIRE WORLD	02/16/2023	126335	FRONT LOADER TIRE REPAIR	01-260-520210	REPAIR SUPPLIES - BLD/FLT MA	337.78
TINE WORLD	02/10/2023	120333	TRONT EOADER TIRE REPAIR	01-200-320210	Vendor 4430 - TIRE WORLD Total:	337.78
					vendor 4430 - TINE WORLD Total.	337.70
Vendor: 5213 - TRUCKPRO F		40.000				=0.4 =-
TRUCKPRO HOLDING COMPA		126305	NEW PTO FOR UNIT #32.	01-260-520210	REPAIR SUPPLIES - BLD/FLT MA	794.53
TRUCKPRO HOLDING COMPA	A 02/08/2023	126305	NEW PTO FOR UNIT #32.	01-260-520210	REPAIR SUPPLIES - BLD/FLT MA	32.44
					Vendor 5213 - TRUCKPRO HOLDING COMPANY Total:	826.97

Paid Check Report					Payment Dates: 2/1/20	23 - 2/28/2023
Vendor Name	Payment Date	Payment Number	Description (Item)	Account Number	Account Name	Amount
Vendor: 4479 - TYLER TECHN	NOLOGIES					
TYLER TECHNOLOGIES	02/23/2023	126354	ANNUAL MAINT/ERP PRO 10	F 01-360-510440	COMPUTER SUPPLIES/EQUIP	1,004.58
	- , -,		,		Vendor 4479 - TYLER TECHNOLOGIES Total:	1,004.58
Vendor: 4510 - UNITED PAR	CEL SERVICE					
UNITED PARCEL SERVICE	02/08/2023	126297	REFUND SHIPPING OVERCHAF	R 01-231-530270	WATER TESTING FEES	-0.30
UNITED PARCEL SERVICE	02/08/2023	126297	SHIPPING/METERS	01-140-520240	TOOLS & SUPPLIES - METERS	11.67
• • • • • • • • • • • • • • • • • • • •					Vendor 4510 - UNITED PARCEL SERVICE Total:	11.37
Vendor: 3510 - US POSTAL S	CEDVICE					
US POSTAL SERVICE	02/08/2023	126292	BOX #701110/2023 ANNUAL	E 01 110 510420	GENERAL ADMINISTRATIVE	592.00
US FUSTAL SERVICE	02/06/2023	120292	BOX #701110/2023 ANNOAL	r 01-110-310430	Vendor 3510 - US POSTAL SERVICE Total:	592.00 592.00
					Vehicol 3310 - 03 POSTAL SERVICE Total.	332.00
Vendor: 0001 - US TREASUR						
US TREASURY	02/02/2023	DFT0000444	MEDICARE WITHHOLDING	01-000-230100	FEDERAL W/H & MEDICARE P	5,941.48
US TREASURY	02/02/2023	DFT0000445	FEDERAL WITHHOLDING	01-000-230100	FEDERAL W/H & MEDICARE P	17,069.38
US TREASURY	02/16/2023	DFT0000467	MEDICARE WITHHOLDING	01-000-230100	FEDERAL W/H & MEDICARE P	6,186.82
US TREASURY	02/16/2023	DFT0000468	FEDERAL WITHHOLDING	01-000-230100	FEDERAL W/H & MEDICARE P	16,558.93
US TREASURY	02/15/2023	DFT0000473	MEDICARE WITHHOLDING	01-000-230100	FEDERAL W/H & MEDICARE P	26.32
					Vendor 0001 - US TREASURY Total:	45,782.93
Vendor: 4620 - UTAH LOCAL	. GOVERNMENTS TRUST					
UTAH LOCAL GOVERNMENTS	· ·	126336	20120-AUTO/SOLD VEHICLES		GENERAL INSURANCE	-292.86
UTAH LOCAL GOVERNMENTS		126336	20120-PROP/SOLD PROPERTY		GENERAL INSURANCE	-53.46
UTAH LOCAL GOVERNMENTS		126336	20120-AUTO/NEW TRUCKS &		GENERAL INSURANCE	245.41
UTAH LOCAL GOVERNMENTS	S 02/16/2023	126336	20120-PROP/REMODEL BLDG	B 01-110-510450	GENERAL INSURANCE	1,131.92
					Vendor 4620 - UTAH LOCAL GOVERNMENTS TRUST Total:	1,031.01
Vendor: 4640 - UTAH RETIRI	EMENT SYSTEMS					
UTAH RETIREMENT SYSTEMS	02/02/2023	DFT0000426	TIER 2 DEFINED CONTRIBUTION	N 01-000-220400	RETIREMENT CONTRIB PAYAB	1,517.10
UTAH RETIREMENT SYSTEMS	5 02/02/2023	DFT0000427	TIER 2 HYBRID CONTRIBUTION	N 01-000-220400	RETIREMENT CONTRIB PAYAB	11,044.99
UTAH RETIREMENT SYSTEMS	5 02/02/2023	DFT0000428	457 CONTRIBUTION %	01-000-220400	RETIREMENT CONTRIB PAYAB	201.04
UTAH RETIREMENT SYSTEMS	5 02/02/2023	DFT0000429	457 CONTRIBUTION AMOUNT	01-000-220400	RETIREMENT CONTRIB PAYAB	75.00
UTAH RETIREMENT SYSTEMS	02/02/2023	DFT0000430	457 CONTRIB - BOARD	01-000-220400	RETIREMENT CONTRIB PAYAB	103.34
UTAH RETIREMENT SYSTEMS	02/02/2023	DFT0000431	457 CONTRIB - TIER 2	01-000-220400	RETIREMENT CONTRIB PAYAB	51.67
UTAH RETIREMENT SYSTEMS	5 02/02/2023	DFT0000434	401(K) \$ TIER 2 EMP CONTRIB	01-000-220400	RETIREMENT CONTRIB PAYAB	40.00
UTAH RETIREMENT SYSTEMS	5 02/02/2023	DFT0000435	TIER 2 DC 401K	01-000-220400	RETIREMENT CONTRIB PAYAB	2,450.90
UTAH RETIREMENT SYSTEMS	5 02/02/2023	DFT0000437	TIER 2 HYBRID 401K	01-000-220400	RETIREMENT CONTRIB PAYAB	124.18
UTAH RETIREMENT SYSTEMS	5 02/02/2023	DFT0000440	TIER 2 ROTH IRA CONTRIB AM	1 01-000-220400	RETIREMENT CONTRIB PAYAB	720.00
UTAH RETIREMENT SYSTEMS	5 02/02/2023	DFT0000441	ROTH IRA CONTRIBUTION AN	I 01-000-220400	RETIREMENT CONTRIB PAYAB	430.00
UTAH RETIREMENT SYSTEMS		DFT0000442	TIER 2 - 457 CONTRIB	01-000-220400	RETIREMENT CONTRIB PAYAB	5.00
UTAH RETIREMENT SYSTEMS	· ·	DFT0000443	UT STATE RET CONTRIBUTION		RETIREMENT CONTRIB PAYAB	19,932.75
UTAH RETIREMENT SYSTEMS	· ·	DFT0000451	TIER 2 DEFINED CONTRIBUTION		RETIREMENT CONTRIB PAYAB	1,353.76
UTAH RETIREMENT SYSTEMS	· ·	DFT0000452	TIER 2 HYBRID CONTRIBUTION	N 01-000-220400	RETIREMENT CONTRIB PAYAB	11,505.77
UTAH RETIREMENT SYSTEMS	5 02/16/2023	DFT0000453	457 CONTRIBUTION %	01-000-220400	RETIREMENT CONTRIB PAYAB	232.14
UTAH RETIREMENT SYSTEMS		DFT0000454	457 CONTRIBUTION AMOUNT		RETIREMENT CONTRIB PAYAB	75.00
UTAH RETIREMENT SYSTEMS	5 02/16/2023	DFT0000457	401(K) \$ TIER 2 EMP CONTRIB	01-000-220400	RETIREMENT CONTRIB PAYAB	40.00

Paid Check Report					Payment Dates: 2/1/202	23 - 2/28/2023
Vendor Name	Payment Date	Payment Number	Description (Item)	Account Number	Account Name	Amount
UTAH RETIREMENT SYSTEMS	02/16/2023	DFT0000458	TIER 2 DC 401K	01-000-220400	RETIREMENT CONTRIB PAYAB	2,187.02
UTAH RETIREMENT SYSTEMS	02/16/2023	DFT0000460	TIER 2 HYBRID 401K	01-000-220400	RETIREMENT CONTRIB PAYAB	129.36
UTAH RETIREMENT SYSTEMS	02/16/2023	DFT0000463	TIER 2 ROTH IRA CONTRIB AM	. 01-000-220400	RETIREMENT CONTRIB PAYAB	720.00
UTAH RETIREMENT SYSTEMS	02/16/2023	DFT0000464	ROTH IRA CONTRIBUTION AM	. 01-000-220400	RETIREMENT CONTRIB PAYAB	430.00
UTAH RETIREMENT SYSTEMS	02/16/2023	DFT0000465	TIER 2 - 457 CONTRIB	01-000-220400	RETIREMENT CONTRIB PAYAB	5.00
UTAH RETIREMENT SYSTEMS	02/16/2023	DFT0000466	UT STATE RET CONTRIBUTION	01-000-220400	RETIREMENT CONTRIB PAYAB	20,032.52
UTAH RETIREMENT SYSTEMS	02/15/2023	DFT0000469	TIER 2 HYBRID CONTRIBUTION	01-000-220400	RETIREMENT CONTRIB PAYAB	122.96
UTAH RETIREMENT SYSTEMS	02/15/2023	DFT0000472	TIER 2 HYBRID 401K	01-000-220400	RETIREMENT CONTRIB PAYAB	1.38
					Vendor 4640 - UTAH RETIREMENT SYSTEMS Total:	73,530.88
Vendor: 4630 - UTAH SAFETY	COUNCIL					
UTAH SAFETY COUNCIL	02/08/2023	126298	ANNUAL MEMBERSHIP RENE	01-110-510430	GENERAL ADMINISTRATIVE	250.00
					Vendor 4630 - UTAH SAFETY COUNCIL Total:	250.00
Vendor: 4650 - UTAH STATE TA	AX COMMISSION					
UTAH STATE TAX COMMISSION		126237	STATE WITHHOLDING	01-000-230200	STATE W/H PAYABLE	9,722.58
UTAH STATE TAX COMMISSION		126237	STATE WITHHOLDING	01-000-230200	STATE W/H PAYABLE	9,494.67
017411517412 1744 00141141135101	. 02,01,2023	120237	31/112 WITHINGESHIE	01 000 230200	Vendor 4650 - UTAH STATE TAX COMMISSION Total:	19,217.25
					vendor 4050° OTATIOTATE TAX COMMISSION TOTAL	13,217123
Vendor: 5173 - UTAH TRACK 8	•					
UTAH TRACK & WELDING, INC.	02/01/2023	126267	EXCAVATOR REPAIR CAT 315.	01-260-520210	REPAIR SUPPLIES - BLD/FLT MA	562.88
					Vendor 5173 - UTAH TRACK & WELDING, INC. Total:	562.88
Vendor: 4693 - UTOPIA						
UTOPIA	02/08/2023	126299	FEB 2023 FIBER OPTICS	01-360-510470	TELEPHONE	1,000.00
					Vendor 4693 - UTOPIA Total:	1,000.00
Vendor: 4704 - VERIZON WIRE	LESS					
VERIZON WIRELESS	02/16/2023	DFT0000475	Verizon Wireless Services	01-360-510470	TELEPHONE	2,880.03
	., .,				Vendor 4704 - VERIZON WIRELESS Total:	2,880.03
Vandam 4500 VI SN4						,
Vendor: 4698 - VLCM	02/08/2022	136300	Microsoft Office 365 Annual R	01 200 510440	COMPLITED CLIPPLIES /FOLLIP	14 021 00
VLCM	02/08/2023	126300	Microsoft Office 365 Affidal R	. 01-300-510440	COMPUTER SUPPLIES/EQUIP Vendor 4698 - VLCM Total:	14,931.00
					Microsoft Office Suite licens	14,931.00
	IENT INSURANCE AND ANNUITY					
VOYA RETIREMENT INSURANC	• •	DFT0000432	401(K) CONTRIBUTIONS	01-000-220400	RETIREMENT CONTRIB PAYAB	22.00
VOYA RETIREMENT INSURANC		DFT0000433	401(K) CONTRIBUTIONS	01-000-220400	RETIREMENT CONTRIB PAYAB	24,286.23
VOYA RETIREMENT INSURANC		DFT0000438	401(K) LOAN PAYMENT	01-000-220400	RETIREMENT CONTRIB PAYAB	1,531.51
VOYA RETIREMENT INSURANC	• •	DFT0000439	401(K) LOAN PAYMENT	01-000-220400	RETIREMENT CONTRIB PAYAB	865.66
VOYA RETIREMENT INSURANC		DFT0000455	401(K) CONTRIBUTIONS	01-000-220400	RETIREMENT CONTRIB PAYAB	72.00
VOYA RETIREMENT INSURANC		DFT0000456	401(K) CONTRIBUTIONS	01-000-220400	RETIREMENT CONTRIB PAYAB	25,398.11
VOYA RETIREMENT INSURANC		DFT0000461	401(K) LOAN PAYMENT	01-000-220400	RETIREMENT CONTRIB PAYAB	1,531.51
VOYA RETIREMENT INSURANC		DFT0000462	401(K) LOAN PAYMENT	01-000-220400	RETIREMENT CONTRIB PAYAB	865.66
VOYA RETIREMENT INSURANC	02/15/2023	DFT0000470	401(K) CONTRIBUTIONS	01-000-220400	RETIREMENT CONTRIB PAYAB	106.00

Vendor 5178 - VOYA RETIREMENT INSURANCE AND ANNUITY COMPANY Total:

54,678.68

Paid Check Report					Payment Dates: 2/1/20	23 - 2/28/2023
Vendor Name	Payment Date	Payment Number	Description (Item)	Account Number	Account Name	Amount
Vendor: 4739 - WARR, ANDR	EW D					
WARR, ANDREW D	02/24/2023	10110	LODGING,MILEAGE,MEALS/R	. 01-220-510480	TRAINING & EDUCATION - WTR	1,281.44
					Vendor 4739 - WARR, ANDREW D Total:	1,281.44
Vendor: 4880 - WEST VALLEY	CITY					
WEST VALLEY CITY	02/08/2023	DFT0000450	JAN 2023 STRMWTR/ST LIGHT	01-110-510460	UTILITIES - MGMT	783.00
WEST VALLEY CITY	02/08/2023	DFT0000450	JAN 2023 STRMWTR/ST LIGHT	01-230-510460	UTILITIES - WTR	465.00
WEST VALLEY CITY	02/08/2023	DFT0000450	JAN 2023 STRMWTR/ST LIGHT	01-240-510460	UTILITIES - WW	200.10
					Vendor 4880 - WEST VALLEY CITY Total:	1,448.10
Vendor: 4899 - WESTERN WA	TER WORKS SUPPLY COMPANY	•				
WESTERN WATER WORKS SUI		126264	Western Waterworks	01-230-520210	REPAIR SUPPLIES - WTR MAINT	698.80
	.,.,				Vendor 4899 - WESTERN WATER WORKS SUPPLY COMPANY Total:	698.80
Vendor: 4910 - WHEELER MA	CHINEDA CO					
WHEELER MACHINERY CO	02/01/2023	126265	WS 1-17-23 Wheeler Machine	01 220 520240	TOOLS & SUPPLIES - WTR R&R	9.71
WHEELER MACHINERY CO	02/08/2023	126301	11/01/2022 WWPS Generate		REPAIR SUPPLIES - WW PUMP	985.95
WHEELER MACHINERY CO	02/08/2023	126301	11/01/2022_WWPS_Generate		REPAIR SUPPLIES - WW PUMP	1,678.00
WHEELER MACHINERY CO	02/08/2023	126301	11/01/2022_WWPS Generate		REPAIR SUPPLIES - WW PUMP	1,678.00
WHEELER MACHINERY CO	02/16/2023	126337	WS 1-4-23	01-220-510910	MACHINERY & EQUIPMENT Mini-ex compactor	
WHEELER WINCHINERY CO	02/10/2023	120557	W3 1 4 23	01 220 310310	Vendor 4910 - WHEELER MACHINERY CO Total:	10,605.66
V	0.4					
Vendor: 4995 - WORKFORCE	•	426247	DANIDONA FNADI OVEE DDILIC TE	- 04 440 540530	DDOLLECTION AT CONCLUTING	05.00
WORKFORCE QA	02/01/2023	126247	RANDOM EMPLOYEE DRUG TE	: 01-110-510520	PROFESSIONAL CONSULTING	95.00
					Vendor 4995 - WORKFORCE QA Total:	95.00
Vendor: 5211 - XCEL GC						
XCEL GC	02/01/2023	126270	XCEL GC/FIRE HYDRANT REFU.	01-000-430990	MISC INCOME	728.56
					Vendor 5211 - XCEL GC Total:	728.56
					Grand Total:	5,303,051.30

Paid Check Report Payment Dates: 2/1/2023 - 2/28/2023

Report Summary

Fund Summary

Fund		Payment Amount
01 - GENERAL FUND		5,303,051.30
	Grand Total:	5,303,051.30

Account Summary

	Account Summary		
Account Number	Account Name	Payment Amount	
01-000-210110	RETAINAGE	-61,770.05	
01-000-210150	AMEX/MC PAYABLE	46,334.82	
01-000-220400	RETIREMENT CONTRIB PA	128,209.56	
01-000-220500	HEALTH INSURANCE PAY	127,279.09	
01-000-220610	LEGAL SHIELD PAYABLE	177.58	
01-000-220700	EMPLOYEE RESERVE - GYM	42.99	D
01-000-220800	GARNISHMENT PAYABLE	1,667.21	Payroll Taxes and Employee Benefits \$351,394.23
01-000-220900	CAFETERIA PLAN PAYABLE	40,031.94	
01-000-230100	FEDERAL W/H & MEDICA	45,782.93	
01-000-230200	STATE W/H PAYABLE	19,217.25	
01-000-430990	MISC INCOME	1,616.03	
01-110-500130	HEALTH INSURANCE - M	8,927.28	
01-110-500170	LIFE/LTD/LTC INSURANCE	0.05	
01-110-510430	GENERAL ADMINISTRATIVE	2,745.49	
01-110-510450	GENERAL INSURANCE	1,031.01	
01-110-510460	UTILITIES - MGMT	12,092.74	
01-110-510480	TRAINING & EDUCATION	2,663.89	
01-110-510520	PROFESSIONAL CONSULT	589.00	
01-110-510530	PUBLIC RELATIONS/CONS	761.80	
01-110-510540	BANKING & BONDING EX	359.53	
01-110-510591	PAYMENTS TO OTHER GO	14,523.21	
01-120-510480	TRAINING & EDUCATION	910.00	
01-130-500130	HEALTH INSURANCE - CU	-11,773.30	
01-130-510220	BUILDINGS & GROUNDS	3,101.10	
01-130-510410	OFFICE SUPPLIES/PRINTI	1,236.29	
01-130-510420	POSTAGE & MAILING	12,673.80	
01-140-500130	HEALTH INSURANCE - ME	-2,290.60	
01-140-520210	REPAIR SUPPLIES - METER	64,552.92	
01-140-520240	TOOLS & SUPPLIES - MET	34.64	
01-210-510220	BUILDINGS & GROUNDS	245.00	
01-210-510480	TRAINING & EDUCATION	237.00	
01-210-510490	SAFETY EXPENSE	1,676.84	
01-220-500130	HEALTH INSURANCE - WT	-2,626.95	
01-220-510480	TRAINING & EDUCATION	3,134.24	
01-220-510910	MACHINERY & EQUIPME	6,254.00	

Paid Check Report Payment Dates: 2/1/2023 - 2/28/2023

Account Summary

	count summary		
Account Number	Account Name	Payment Amount	
01-220-520210	REPAIR SUPPLIES - WTR R	14,561.28	
01-220-520240	TOOLS & SUPPLIES - WTR	995.74	
01-230-500130	HEALTH INSURANCE - WT	-1,751.30	
01-230-510460	UTILITIES - WTR	33,313.49	
01-230-510480	TRAINING & EDUCATION	1,726.28	
01-230-520210	REPAIR SUPPLIES - WTR	698.80	
01-230-520240	TOOLS & SUPPLIES - WTR	122.62	
01-231-510480	TRAINING & EDUCATION	280.00	
01-231-530270	WATER TESTING FEES	-0.30	
01-240-500130	HEALTH INSURANCE - WW	-1,499.50	
01-240-510460	UTILITIES - WW	19,012.50	
01-240-520210	REPAIR SUPPLIES - WW	1,752.60	
01-240-520240	TOOLS & SUPPLIES - WW	1,972.39	
01-250-520210	REPAIR SUPPLIES - WW P	17,001.95	
01-260-510230	VEHICLE FUEL - BLD/FLT	14,459.19	
01-260-510235	VEHICLE LEASE	8,927.50	24
01-260-510910	MACHINERY & EQUIPME	86,706.04	Meter Van/Ford Maverick
01-260-520210	REPAIR SUPPLIES - BLD/FL	6,251.12	
01-310-530270	WATER TESTING FEES	616.96	
01-320-510480	TRAINING & EDUCATION	1,030.76	
01-330-520240	TOOLS & SUPPLIES - BLUE	972.03	
01-340-510480	TRAINING & EDUCATION	714.78	
01-340-510520	PROFESSIONAL CONSULT	677.90	
01-340-520920	INFRASTRUCTURE PURCH	3,035,870.25	Infrastructure \$2,974,100.20
01-350-510480	TRAINING & EDUCATION	135.00	
01-350-520210	REPAIR SUPPLIES - OPERA	7,014.85	
01-350-520240	TOOLS & SUPPLIES - OPE	3,083.93	
01-350-530250	WATER SUPPLY EXPENSE	392,849.75	Jordan Valley Water
01-360-510220	BUILDINGS & GROUNDS	6,411.12	
01-360-510440	COMPUTER SUPPLIES/EQ	49,149.28	
01-360-510470	TELEPHONE	7,434.28	
01-360-510480	TRAINING & EDUCATION	1,511.45	
01-400-580310	FACILITY OPERATION - C.V.	566,599.53	
01-400-580320	PROJECT BETTERMENTS- C	12,953.33	Control Valley Water \$1,121,400,22
01-400-580340	PRETREATMENT FIELD - C	32,241.54	Central Valley Water \$1,121,400.23
01-400-580350	LABORATORY - C.V.	22,599.01	
01-400-580380	CVW DEBT SERVICE	487,006.82	
	Grand Total:	5,303,051.30	

Paid Check Report

Payment Dates: 2/1/2023 - 2/28/2023

Project Account Summary

Project Account Key		Payment Amount	
None		2,267,181.05	
20BCONSTMGMT		30,304.54	
20BCONSTRUCTION		787,382.68	
20BEASEMENT		38,580.00	
20DTANKPURCHASE		1,520,665.00	
20ECONSTRUCTION		489,998.68	
20GCONSTRUCTION		32,485.53	
21ICONSTRUCTION		3,585.00	
21JCHANGEORDERS		1,085.02	
21JCONSTRUCTION		27,120.00	
22CCONSTMGMT		1,400.00	
22DCONSTMGMT		772.75	
22FDESIGN		29,957.05	
22HCONSTRUCTION		556.00	
23H		71,978.00	% of Total
,	Grand Total:	5,303,051.30	
	Infrastructure	\$ 2,974,100.20	56%
	Central Valley Water	\$ 1,121,400.23	21%
	Jordan Valley Water	\$ 392,849.75	7%
	Payroll Taxes and Employee Benefits	\$ 351,394.23	7%
	Other	\$ 463,306.89	9%



Granger-Hunter Improvement District, UT

Bank Transaction Report

Transaction Detail

Issued Date Range: 02/01/2023 - 02/28/2023

Cleared Date Range: -

Issue	d					
Date		Number	Description	Module	Туре	Amount
Bank	Account: 01-000-110100 - C/	ASH - GENERAL CHEC	KING			
02/02	2/2023	33275	Reverse Refund Check Skylight Properties LLC	Utility Billing	Check Reversal	148.74
02/02	2/2023	33282	Jann Dunnigan	Utility Billing	Check	-54.52
02/02	2/2023	33283	Jaime Ortiz	Utility Billing	Check	-100.00
02/02	2/2023	33284	Raksmey Meas	Utility Billing	Check	-190.02
02/02	2/2023	33285	Andrew C Gallegos	Utility Billing	Check	-52.93
02/02	2/2023	<u>33286</u>	Utah Sell Now LLC	Utility Billing	Check	-85.00
02/02	2/2023	<u>33287</u>	Susan Dana	Utility Billing	Check	-87.23
02/02	2/2023	33288	Tyson G Jacobi	Utility Billing	Check	-104.31
02/02	2/2023	33289	Hai Tran	Utility Billing	Check	-90.75
02/02	2/2023	33290	Limitless Investment Group LLC	Utility Billing	Check	-116.42
02/02	2/2023	<u>33291</u>	Van Pham	Utility Billing	Check	-48.35
02/02	2/2023	33292	Cheryl June Chandler	Utility Billing	Check	-107.00
02/02	2/2023	<u>33293</u>	Robert Delwin Rollins	Utility Billing	Check	-164.27
02/02	2/2023	33294	Muzette Apgood	Utility Billing	Check	-94.39
02/02	2/2023	<u>33295</u>	Jin Ju Soung Choi	Utility Billing	Check	-50.17
02/02	2/2023	<u>33296</u>	Anthony Kingsbury	Utility Billing	Check	-120.00
02/02	2/2023	<u>33297</u>	Robert Schmertz Jr.	Utility Billing	Check	-113.79
02/02	2/2023	33298	Kimberly Manning	Utility Billing	Check	-15.38
02/02	2/2023	33299	Tracy Carter	Utility Billing	Check	-51.68
02/02	2/2023	33300	Treehouse Investments LLC	Utility Billing	Check	-70.46
02/02	2/2023	<u>33301</u>	Tyler Healy	Utility Billing	Check	-53.10
02/02	2/2023	<u>33302</u>	Banded Properties LLC	Utility Billing	Check	-1,331.28
02/02	2/2023	<u>33303</u>	Opendoor Property J LLC	Utility Billing	Check	-98.68
02/02	2/2023	<u>33304</u>	Judy Holm	Utility Billing	Check	-113.41
02/08	3/2023	<u>33305</u>	Nikko Urias	Utility Billing	Check	-3.24
02/08	3/2023	<u>33306</u>	Hickory Tree Rei	Utility Billing	Check	-42.24
02/08	3/2023	<u>33307</u>	At Max Roofing LLC	Utility Billing	Check	-30.39
02/08	3/2023	<u>33308</u>	Peggy Dunn	Utility Billing	Check	-4,912.38
02/08	3/2023	33309	Katec Investments LLC	Utility Billing	Check	-100.00
02/08	3/2023	<u>33310</u>	Alona Roach	Utility Billing	Check	-62.85
02/08	3/2023	<u>33311</u>	Strategic Evolution LLC	Utility Billing	Check	-521.72
02/08	3/2023	33312	Restore Utah LLC	Utility Billing	Check	-114.89
02/08	3/2023	<u>33313</u>	James Thomas	Utility Billing	Check	-215.85
	3/2023	<u>33314</u>	Skylight Properties LLC	Utility Billing	Check	-148.74
02/08	3/2023	<u>33315</u>	Lusi Talili	Utility Billing	Check	-43.19
02/08	3/2023	<u>33316</u>	Curtis Fergus	Utility Billing	Check	-24.40

Bank Transaction Report Issued Date Range: -

Issued					
Date	Number	Description	Module	Туре	Amount
02/16/2023	<u>33317</u>	Joann T Petersen	Utility Billing	Check	-85.00
02/16/2023	<u>33318</u>	Edna Berenice Guerrero	Utility Billing	Check	-62.12
02/16/2023	<u>33319</u>	Josh Lopez	Utility Billing	Check	-29.34
02/16/2023	<u>33320</u>	Dtn Marketing LLC	Utility Billing	Check	-73.72
02/16/2023	<u>33321</u>	Kennie Schlappi	Utility Billing	Check	-141.33
02/16/2023	33322	3559 S 6830 W Trust 06/04/22	Utility Billing	Check	-74.17
02/16/2023	33323	Restore Utah LLC	Utility Billing	Check	-94.19
02/16/2023	33324	Paulo Botero	Utility Billing	Check	-137.27
02/16/2023	<u>33325</u>	Jay Reed	Utility Billing	Check	-39.73
				Bank Account 01-000-110100 Total: (45)	-10,121.16
				Report Total: (45)	-10,121.16

Bank Transaction Report Issued Date Range: -

Summary

Bank Account		Count	Amount
01-000-110100 CASH - GENERAL CHECKING		45	-10,121.16
	Report Total:	45	-10,121.16
Cash Account		Count	Amount
01 01-000-110100 CASH - GENERAL CHECKING		45	-10,121.16
	Report Total:	45	-10,121.16
Tr	ansaction Type	Count	Amount
Ch	eck	44	-10,269.90
Ch	eck Reversal	1	148.74
	Report Total:	45	-10,121.16



Granger-Hunter Improvement District, UT

Bank Transaction Report

Transaction Detail

Issued Date Range: 02/01/2023 - 02/28/2023

Cleared Date Range: -

Issued Date Number Description Bank Account: 01-000-110100 - CASH - GENERAL CHECKING

 02/02/2023
 EFT0000022
 Payroll EFT

 02/15/2023
 2020
 2020

 02/16/2023
 EFT0000024
 Payroll EFT

Module		Туре	Amount
Payroll		EFT	-168,123.53
Payroll	Employee #227 Termination	Check	-677.44
Payroll		EFT	-177,515.78
	Bank Account 01-0	000-110100 Total: (3)	-346,316.75
		Report Total: (3)	-346,316.75

Bank Transaction Report Issued Date Range: -

Summary

Bank Account		Count	Amount
01-000-110100 CASH - GENERAL CHECKING		3	-346,316.75
	Report Total:	3	-346,316.75
Cash Account		Count	Amount
01 01-000-110100 CASH - GENERAL CHECKING		3	-346,316.75
	Report Total:	3	-346,316.75
Transa	action Type	Count	Amount
Check		1	-677.44
EFT		2	-345,639.31
	Report Total:	3	-346,316.75



Audit Committee Members

Background

- On February 21, 2023, the Board established a policy describing the framework for an audit committee
- The 2022 Audit is underway, and a committee will need to be established to review results of the external audit
- · Committee will need to meet prior to May or June board meeting to review audit results and present findings in Board Meeting

Recommended Action

- Motion and vote from Board of Trustees to nominate a member to serve on the committee
- Chair of the Board needs to appoint at least one professional financial expert to serve on committee
- Establish a date for committee to meet

Committee Members

- Member of the of the current Board of Trustees Needs nomination
- General Manager Jason Helm
- District Controller Austin Ballard
- Professional Financial Expert Needs appointment (Bruce Hicken from TBID has expressed willingness to serve on committee)
- Professional Financial Expert Needs appointment

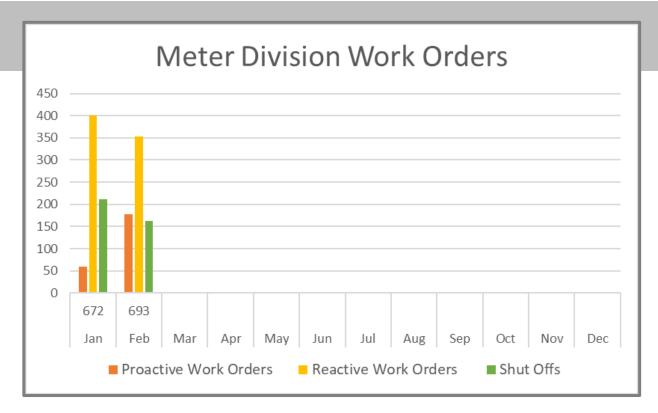




Meter Systems Update

The Meter department completed 693 work orders in the month of February.

- 177 for proactive work such as large meter inspections, leaving door notices for new customers and meter testing.
- 353 for reactive work such as responding to customer calls for leak checks, frozen meters, turnons and shutdowns. It also includes making repairs that arise from routine meter reading or billing such as stopped meters and broken MXU radios.
- 163 for shut offs of delinquent accounts. Meter techs were able to contact 64 customers at the door and avoid actually turning them off.



NEW METE	% Complete	Year Goal			
LARGE METERS & CHAMBERS	11 5			15%	106
SMALL METERS	50	38		7%	1325

Meter Systems Update

In February, the Meter
Department received the
2500 Dodge Ram
ProMaster Cargo Van that
was purchased for the
Large Meter Crew.







The van was not equipped with secure places to hold the tripod and crank, or large meter and valve keys necessary for the job.





Dustin Mills, with assistance from Faiisealofa Asaasa and Dustin Soter of the Large Meter Crew, was able to design and fabricate custom shelving plus relocate the toolbox cabinet to a more easily accessible location and provide the space needed for the long keys. Excellent job guys!

Placemaking Committee

GHID has teamed up with Jordan Valley and LocalScapes Rewards at utahwatersavers.com to present a class for our patrons on how to create the ideal water efficient yard.

The goal of the class is to explain all the free resources available to upgrade landscapes to fit, rather than fight, Utah climate.

West Valley residents are eligible to receive the highest rebates offered in the state as a direct result of the city adopting water-efficiency standards for NEW construction that will reduce the impact of new growth on existing water supply.



Wednesday, March 22nd at 7:00 pm

Granger-Hunter Improvement District Building B ~ 2888 S. 3600 W. WVC

Create a beautiful, water-efficient yard!

Information about **FREE RESOURCES** and **REBATES** too!

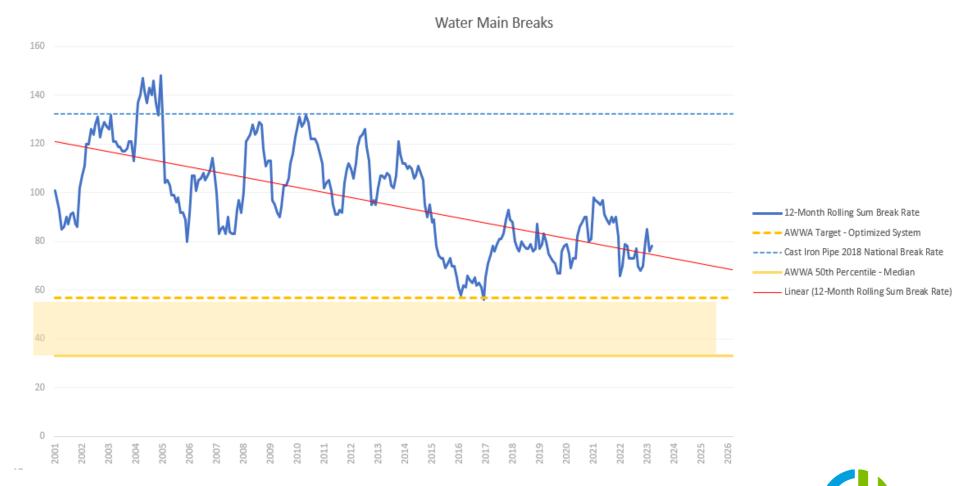


2023 Data:

- 13 Breaks In February
- 15 Breaks Year-to-Date
- 3.95 Breaks Per 100 Miles of Pipe Year to Date
- 32 Percent Decrease From Previous Year to Date Breaks

Long Term Break Rate Target Development Considerations:

- Level of Service Targets / Disruption of Service Rates
- Water Quality Impacts
- Water Rate Impacts
- Claim Exposure
- System Reliability



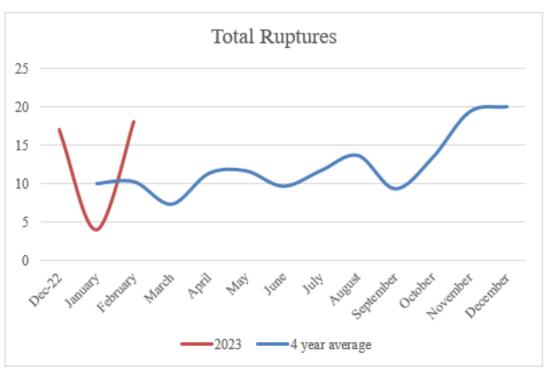


Water Breaks and Leaks

	Breaks & Leaks Combined Totals														
	GHID Breaks							ID L	eaks		Total Ruptures				
2019	2020	2021	2022	2023	Year	2019	2020	2021	2022	2023	2019	2020	2021	2022	2023
12	8	7	11	2	January	1	2	1	7	2	13	10	8	18	4
9	3	2	11	13	February	4	2	3	2	5	13	5	5	13	18
1	5	4	3		March	9	3	5	2		10	8	9	5	
4	4	6	1		April	2	10	10	3		6	14	16	4	
0	9	3	3		May	5	5	3	12		5	14	6	15	
3	7	5	5		June	5	5	3	4		8	12	8	9	
4	6	4	8		July	8	6	5	6		12	12	9	14	
3	5	8	1		August	7	9	7	11		10	14	15	12	
6	6	4	2		September	5	8	2	6		11	14	6	8	
15	5	7	9		October	3	4	3	12		18	9	10	21	
14	15	7	17		November	2	5	10	4		16	20	17	21	
8	26	9	14		December	3	4	4	3		11	30	13	17	
21	11	9	22	15	Totals to Date	5	4	4	9	7	26	15	13	31	22
79	99	66	85	15	Annual Totals	54	63	56	72	7	133	162	122	157	22
	-48%	-18%	+144%	-32%			-20%	+0%	+125%	-22%		-42%	-13%	+138%	-29.0%
	% Change from Prior Year							Change fr	om Prior	Year		% Chan	ige from I	Prior Year	

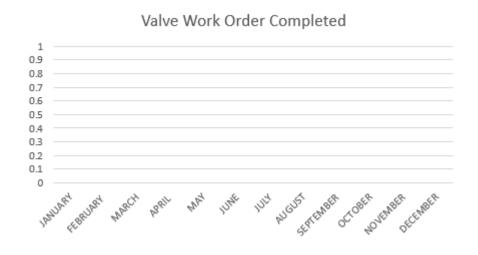
Waterline breaks and leaks totaled 18 in the month of February 2023. Of the 18 breaks and leaks, 13 were water line breaks and 5 were water service line failures.

Four Year Average Trends

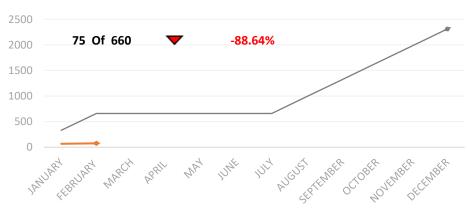


The District's total ruptures increased above the four-year average trendline for February 2023.



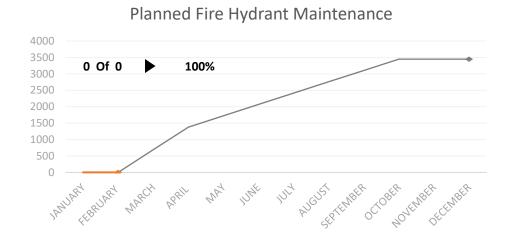




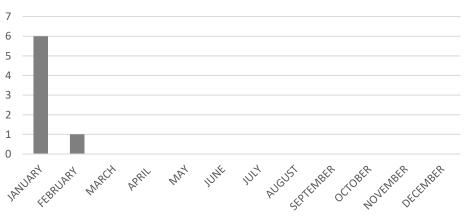


- 0 valve work orders were completed in February. The valve repair and replacement crew has 54 open valve work orders.
- The valve maintenance crew has completed 75 planned valve work orders to date. Crews have again begun working on valve maintenance.






Fire Hydrant Work Order Completed



2023 Data:

- 0 planned fire hydrant inspections have been completed to date.
- Crews completed 1 fire hydrant work order in February. To date, crews have completed 7 work orders. Currently, there are 59 open fire hydrant work orders.
- 10 fire hydrants were inspected for leaks in February.

Fire Hydrant Leak Check Follow Up Inspections

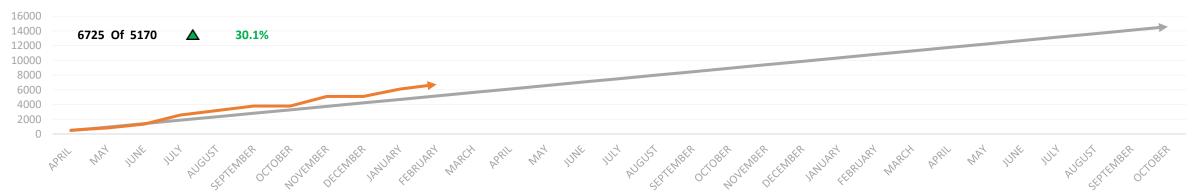




2022 Data:

■ In 2022, the water maintenance group was tasked with assisting in the Lead & Copper identification program that must be completed by October 2024. The target below is based on the total amount of unidentified connections, 14,535, and the completion deadline. The District has determined that if we identify 470 per month, we will reach our goal of identifying all unidentified service lines by the October 2024 deadline.

Lead & Copper Identification Inspections

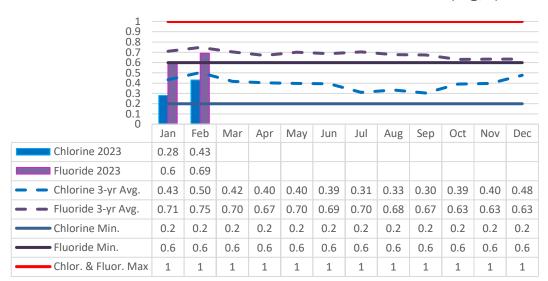




Water Quality Customer Complaints

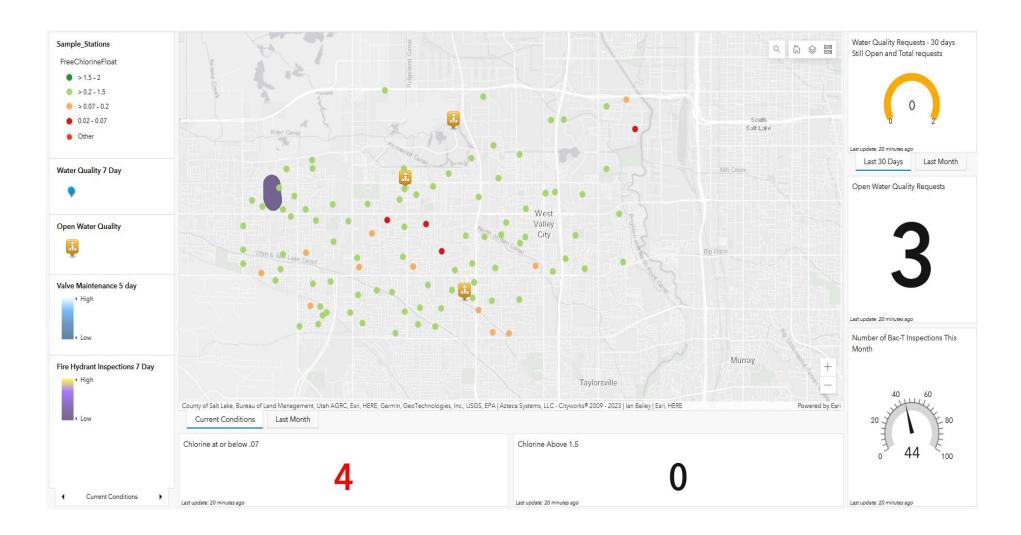


Chlorine and Fluoride Residuals (mg/L)



- The District had 5 customers with water quality complaints in the month of February.
- Chlorine monthly average for February was 0.43 mg/L.
- Fluoride monthly average for February was 0.69 mg/L.









Municipal Wastewater Planning Program
(MWPP)

Annual Report
for the year ending 2022

Granger-Hunter Improvement District



Municipal Wastewater Planning Program (MWPP) Annual Report:

Every year the District is required to complete the MWPP report, adopt the report, and submit the report to the State of Utah Department of Environmental Quality, Water Quality Division.

 Please consider adoption of the Municipal Wastewater Planning Program (MWPP) Report for the year ending 2022 that will be submitted to the State of Utah Department of Environmental Quality, Water Quality Division.

**Adoption Requested: Consider adoption of the Municipal Wastewater Planning Program (MWPP) Report for the year ending 2022.



Collection System Cleaning



Collection System Hot Spot Cleaning



- System Cleaning— It is very typical for the collection system cleaning to be minimal during the colder months of January and February to prevent complications with the combination trucks. Industry standards are to clean all District owned pipelines every two (2) years.
- Hot Spot Cleaning- is typically performed during the spring and fall.



Collection System CCTV



Manhole Inspection

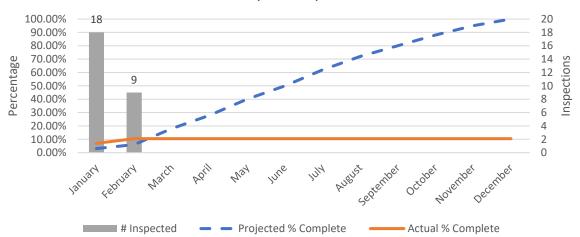


- cctv Inspections— During February, the CCtv crews were pulled away from CCtv inspections to help focus on manhole inspections.

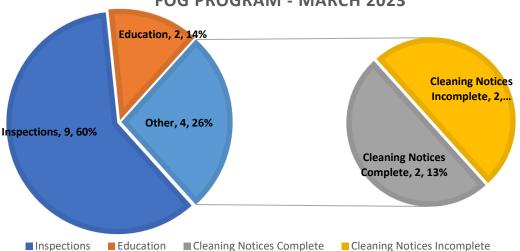
 Throughout February a total of 2.7 miles of pipe was inspected.
- Manhole Inspections—Industry standards are to inspect each manhole annually. Throughout February a total of 1,365 manholes were inspected.



Grease Interceptor Inspections - 2023



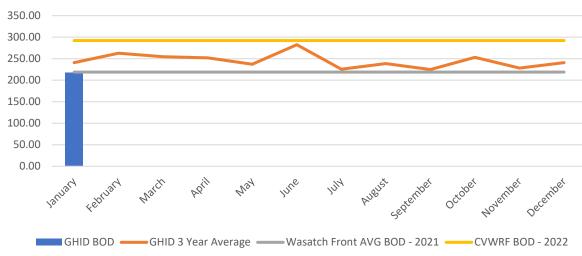
FOG PROGRAM - MARCH 2023



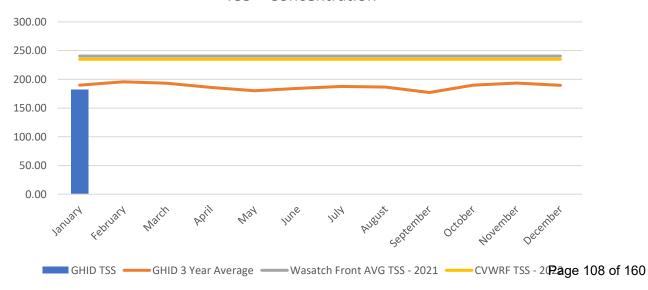
- Nine (9) interceptor and sampling manhole inspections were completed in the month of January.
- Fats, Oil, Grease and Solids (FOGS) program performed:
 - Nine (9) inspections
 - Two (2) education visits with customers
 - Four (4) Cleaning Notices with two (2) of those notices being completed before the follow-up inspections. Two (2) cleaning notices were completed from the previous month.







TSS - Concentration



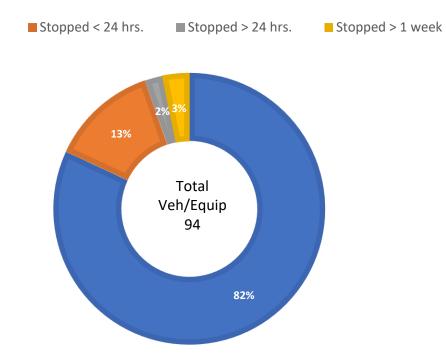
- Biological Oxygen Demand (BOD) and Total Suspended Solids (TSS) are used to measure the overall strength of the sewer.
- The BOD/TSS numbers are an average of the results from a monthly sample.
- The surrounding areas is an annual average of BOD/TSS numbers coming from 2022 data collected from the following entities:
 - South Valley Sewer District
 - South Davis Sewer District
 - Snyderville Basin Water Reclamation Facility
 - Timpanogos Special Service District
 - Springville City



Fleet Maintenance Update



Active:

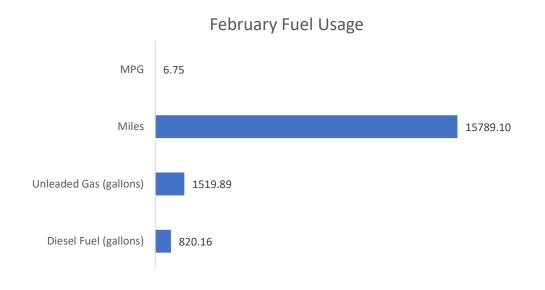


2023 Data:

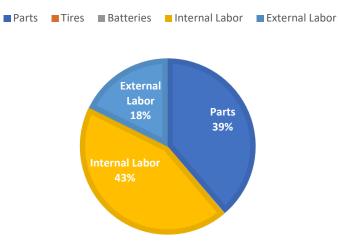
- Fleet level of service (LOS). The LOS is determined by the number of vehicles/equipment and how long those vehicles/equipment were out of service for repairs at any time during the month.
- Fleet LOS are based on the following categories:
 - Active –were not out of service for repair at all for the month.
 - Stopped < 24 hrs. were out for repair and back in service on the same day.
 - Stopped > 24 hrs. were out for repair and not back in service that day but back in service within a week.
 - Stopped > 1 week were out for repair or unsafe to drive for at least one week before being placed back into service.



Fleet Maintenance Update



FEBRUARY FLEET REPAIR COST ALLOCATION



2023 Data:

- Fuel usage shows the amount of diesel fuel used in gallons, the amount of unleaded gasoline used in gallons, the number of miles driven by all vehicles, and the overall average MPG of all vehicles.
- The Fleet repair allocations are for both vehicles and equipment. The categories demonstrate the different areas for the repair cost of the fleet.
- Fleet repair allocations are based on the following categories:
 - Parts cost of all parts to make the repair.
 - Tires cost of tire replacement and repairs.
 - Batteries cost of battery replacements.
 - Internal Labor cost for internal labor based on a shop rate of \$95/hr.
 - External Labor cost of any labor for repairs that isn't performed in-house.



Fleet Maintenance Update

Month	PM Hrs.	Repair Hrs.
Jan	32.50	25.50
Feb	7.50	49.00
Mar		
Apr		
May		
Jun		
Jul		
Aug		
Sep		
Oct		
Nov		
Dec		
Total	40.00	74.50
Total	40.00	74.50

Month	PM \$	Repair \$
Jan	4,895.64	5,945.81
Feb	1,757.08	10,705.45
Mar		
Apr		
May		
Jun		
Jul		
Aug		
Sep		
Oct		
Nov		
Dec		
Total	6,652.72	16,651.26

2023 Data:

 The APWA industry standard for maintenance vs. repair costs states that Preventative maintenance should account for 30% of all maintenance and repair costs. We track all PM services and repairs by hrs. and cost to evaluate our costs against the APWA standard.



Municipal Wastewater Planning Program (MWPP) Annual Report for the year ending 2022 GRANGER-HUNTER IMP. DIST.

Thank you for filling out the reqested information. Please let DWQ know when it is approved by the Council.

Please download a copy of your form by clicking "Download PDF" below.

Below is a summary of your responses

Download PDF

SUBMIT BY APRIL 15, 2023

Are you the person responsible for completing this report for your organization?

O No

This is the current information recorded for your facility:

Facility Name:	GRANGER-HUNTER IMP. DIST.
Contact - First Name:	Ricky
Contact - Last Name:	Necaise
Contact - Title	Dir. of Wassews Sootems

Contact - Phone:	801-955-2236
Contact - Email:	r.necaise@ghid.org
Is this information above	complete and connect?

Yes

 \bigcap No

Your wastewater system is described as Collection & Financial:

Classification: COLLECTION

Grade: IV

(if applicable)

Classification: -

Grade: -

Is this correct?

WARNING: If you select 'no', you will no longer have access to this form upon clicking Save & Continue. DWQ will update the information and contact you again.

Yes

O No

Click on a link below to view a previous year's examples of sections in the survey:

(Your wastewater system is described as Collection & Financial)

MWPP Collection System.pdf

MWPP Discharging Lagoon.pdf

MWPP Financial Evaluation.pdf

MWPP Mechanical Plant.pdf

MWPP Non-Discharging Lagoon.pdf

section.	information for the pe	Name	Notes
	ex. john@email.com	(first and last)	These notes will be sent in the invite email
inancial Evaluation	a.ballard@ghid.org	Austin Ballard	Please fill out the financial evaluation portion.
Collection System	r.necaise@ghid.org	Ricky Necaise	N/A
Review, sign and submit	r.necaise@ghid.org	Ricky Necaise	N/A
you've included (if	an email to each resp f any) with a link to the to this form for the next p	e forms and to	
you've included (if	fany) with a link to the	e forms and to	o receive updates
you've included (if Yes, send the link out. Continue filling o	f any) with a link to the	e forms and to	o receive updates
you've included (if Yes, send the link out. Continue filling o	f any) with a link to the to this form for the next put the form myself and Financial Evalue	e forms and to	o receive updates

Part I: GENERAL QUESTIONS

	er revenues maintained in a dedicated enterprise/district account?		©
		Yes	No
_	collecting 95% or more of your ted sewer revenue?		0
Are Debt	: Service Reserve Fund ⁶ requirements et?		0
What was	s the annual average User Charge ¹⁶	for 2022?	
28.00			
Do you ho	ave a water and/or sewer customer	assistance prog	gram* (CAP)?
Yes			
○ No			
Pa	art II: OPERATING REVENUE	S AND RESE	ERVES
		Yes	No
	erty taxes or other assessments to the sewer systems ¹⁵ ?		0
2022 Reve	enue from these taxes =		
2,641,820			

	Yes Yes	No No
Are sewer revenues ¹⁴ sufficient to cover operations & maintenance costs ⁹ , and repair & replacement costs ¹² (OM&R) at this time?		0
Are projected sewer revenues sufficient to cover OM&R costs for the <i>next five years</i> ?	•	0
Does the sewer system have sufficient staff to provide proper OM&R?		0
Has a repair and replacement sinking fund 13 been established for the sewer system?		0
Is the repair & replacement sinking fund sufficient to meet anticipated needs?		0
Part III: CAPITAL IMPROVEMENT RESERVES	S REVENUE	ES AND
	Yes	No
Are sewer revenues sufficient to cover all costs of current capital improvements ³ projects?	0	•
Has a Capital Improvements Reserve Fund ⁴ been established to provide for anticipated capital improvement projects?		0
Are projected Capital Improvements Reserve Funds sufficient for the <i>next five years</i> ?	0	•
Are projected Capital Improvements Reserve Funds sufficient for the <i>next ten years</i> ?	0	•
Are projected Capital Improvements Reserve Funds sufficient for the <i>next twenty years</i> ?	0	

Part IV: FISCAL SUSTAINABILITY REVIEW Page 116 of 160

Have you completed a Rate Study ¹¹ within the last five years?	Yes	No
Do you charge Impact fees ⁸ ?	•	0
2022 Impact Fee (if not a flat fee, use average o	f all collected	d fees) =
	V	No.
Have you completed an Impact Fee Study in accordance with UCA 11-36a-3 within the last five years?	Yes	No
Do you maintain a Plan of Operations ¹⁰ ?	•	0
Have you updated your Capital Facility Plan ² within the last five years?		0
	Yes	No
Do you use an Asset Management ¹ system for your sewer systems?	•	0
Describe the Asset Management System (check	all that app	ly)
Accounting Software		

	Yes	No
Do you know the total replacement cost of your sewer system capital assets?	•	0
2022 Replacement Cost =		
\$755 Million		
	Yes	No
Do you fund sewer system capital improvements annually with sewer revenues at 2% or more of the total replacement cost?	0	•
What is the sewer/treatment system annual asset renewal* cost as a percentage of its total replacement cost?		0
Vhat is the sewer/treatment system annual ass	set renewal*	cost as a
percentage of its total replacement cost?		
1.35		

Part V: PROJECTED CAPITAL INVESTMENT COSTS

Cost of projected capital improvements

U Otner

Cost Page 118 of 160 Please enter a valid **Purpose of Improvements**

Replace/Restore

New

Increase

	Harrietteat value		recimology	Capacity
	Cost	Purpose (of Improvemen	ts
2023	10,174,000			
2023 thru 2027	Please enter a valid numृद्द्ग्रंदृद्ध्य भूद्र्यीue	Replace/Restore	New Tech <mark>no</mark> logy	Increase Capacity
2028 thru 2032	28,290,154			
2033 thru 2037	27,350,036			
2038 thru 2042	31,706,188			

This is the end of the Financial questions

To the best of my knowledge, the Financial section is completed and accurate.



This is the end of the Financial section. What would you like to do next?

This entire section is complete. Send the link to the next person in

- charge. (Once you Save & Continue, you will no longer be able to use the same link to view/edit your responses).
- O I will continue to fill out/review the next section myself.

Collections System Section

Form completed by:

May Receive Continuing Education /units (CEUs)

Ricky Necaise

What is the largest diameter pipe in the collection system (diameter in inches)?
48 inches
What is the average depth of the collection system (in feet)?
9.93 feet
What is the total length of sewer pipe in the system (length in miles)?
304
How many lift/pump stations are in the collection system?
12
What is the largest capacity lift/pump station in the collection system (design capacity in gallons per minute)?
15,000 gpm
Do seasonal daily peak flows exceed the average peak daily flow by 100 percent or more?
Yes
• No
What year was your collection system first constructed (approximately)?
1958

Page 120 of 160

constructed, replaced or renewed? (If more than one, cite the oldest) 1998 PART II: DISCHARGES How many days last year was there a sewage bypass, overflow or basement flooding in the system due to rain or snowmelt? 0 How many days last year was there a sewage bypass, overflow or basement flooding due to equipment failure (except plugged laterals)? 1 The Utah Sewer Management Program defines two classes of sanitary sewer overflows (SSOs): Class 1- a Significant SSO means a SSO or backup that is not caused by a private lateral obstruction or problem that: (a) affects more than five private structures; (b) affects one or more public, commercial or industrial structure(s); (c) may result in a public health risk to the general public; (d) has a spill volume that exceeds 5,000 gallons, excluding those in single private structures; or

Below include the number of SSOs that of the curred in year: 2022

Class 2 - a Non-Significant SSO means a SSO or backup that is not caused

by a private lateral obstruction or problem that does not meet the Class 1

(e) discharges to Waters of the state.

SSO criteria.

Number of Class 1 SSOs in Calendar year	1
Number of Class 2 SSOs in Calendar year	0
Please indicate what caused the SSO(s) in t A broken pressure line on the discharge side of c	
Valley WWPS. This caused sewage to spill into th our pump station shut down.	e environment until we could get
Please specify whether the SSOs were cause community, etc.	ed by contract or tributary
N/A	
Part III: NEW DEVE	LOPMENT
Did an industry or other development enter production in the past two years, such that the sewerage system increased by 10% or r	flow or wastewater loadings to
) Yes	
) No	
Are new developments (industrial, commercent of the next 2 - 3 years that will increase flow sewerage system by 25% or more?	•
) Yes	
No Page 122 of 160	

Number

Namber of new confinercial/industrial confiections in the last year					
6					
Number of new r	Number of new residential sewer connections added in the last year				
44					
Equivalent reside	ential connections ⁷ serv	red			
45,640					
Р	art IV: OPERATOR	CERTIF	FICATION		
How many collec	ction system operators	do you en	nploy?		
34					
Approximate pop	oulation served				
130,000					
State of Utah Administrative Rules requires all public system operators considered to be in Direct Responsible Charge (DRC) to be appropriately certified at least at the Facility's Grade.					
List the designated Chief Operator/DRC for the Collection System below:					
	Name	Grade	Email		
	First and Last Name Page 123 o	f 160	Please enter full email address		

IV

r.necaise@ghid.org

Ricky Necaise

Chief Operator/DRC

		Name
		separate by comma
SLS ¹⁷ Grade I:		
Collection Grade I:		
Collection Grade II:		
Collection Grade III:		
Collection Grade IV:		Kyle Dean, Andrew Ovard
names by com	mas:	
names by com	mas:	
names by comi	mas:	Name
names by com	mas:	Name separate by comma
SLS ¹⁷ Grade I:	mas:	
,	mas:	
SLS ¹⁷ Grade I:	mas:	
SLS ¹⁷ Grade I: Collection Grade I:	mas:	
SLS ¹⁷ Grade I: Collection Grade I: Collection Grade II:	mas:	

Page 124 of 160

grade for this facility?

Yes

Name

Grade

Email

		N 1 .	
()	N)

Part V: FACILITY MAINTENANCE

	Yes	No
Have you implemented a preventative maintenance program for your collection system?		0
Have you updated the collection system operations and maintenance manual within the past 5 years?		0
Do you have a written emergency response plan for sewer systems?	•	0
Do you have a written safety plan for sewer systems?	•	0
Is the entire collections system TV inspected at least every 5 years?	•	0
Is at least 85% of the collections system mapped in GIS?		0
Part VI: SSMP EVALU	JATION	
	Yes	No
Has your system completed a Sewer System Management Plan (SSMP)?	•	0
Has the SSMP been adopted by the permittee's governing body at a public meeting?		0
Has the completed SSMP been public noticed?	•	0
During the annual assessment of the 550 fm, 160		

were any adjustments needed based on the

•

This section should be completed with the system operators.

Describe the physical condition of the sewerage system: (lift stations, etc. included)

The District has 12 lift stations; six of those stations are over twenty years old since installation or any major upgrades. The District has over 304 miles of gravity sewer pipe ranging from 6 inch to 48 inch in size Some of the pipelines are over 50 years old since the original installation. The District completed a Wastewater Master Plan

Study in 2022.	
What sewerage system capital improvements ³ does the utility need implement in the next 10 years?	d to
The District continues to do an annual rehabilitation project for sewer pipelines(CIPP) and manholes. There are also plans for upgrades and/or replacements of lift stations and other collection system improvements ide in the Wastewater Master Plan Study. One of the oldest Lift Stations (Pionee WWPS) in the District is currently under construction for replacement.	
What sewerage system problems, other than plugging, have you ho the last year?	ad over
Pump repairs and/or replacement at multiple lift stations. A broken dischar (pressure) pipe at one of our older lift stations.	rge
YesNo	
Does the municipality/district pay for the continuing education experiences?	enses of
100% Covered	
Partially cover	
Does not pay	
Is there a written policy regarding continuing education and training wastewater operators?	g for
○ Yes	
No Page 127 of 160	
rage 127 OI 100	

N/A

This is the end of the Collections System questions

To the best of my knowledge, the Collections System section is completed and accurate.




This is the end of the Collection System section, what would you like to do next?

This entire section is complete. Send the link to the next person in charge.

- (Once you Save & Continue, you will no longer be able to use the same link to view/edit your responses).
- I will continue to fill out/review the next section myself.

I have reviewed this report and to the best of my knowledge the information provided in this report is correct.



Has this been adopted by the council? If no, what date will it be presented to the council?

What date will it be presented to the council? Date format ex. mm/dd/yyyy			
03/21/2023			
Please log in.			
Email			
PIN			

(No

NOTE: This questionnaire has been compiled for your benefit to assist you in evaluating the technical and financial needs of your wastewater systems. Completion of the collection section meets the annual reporting requirement for the USMP. If you received financial assistance from the Water Quality Board, annual submittal of this report is a condition of that assistance. Please answer questions as accurately as possible to give you the best evaluation of your facility. If you need assistance, please send an email to wqinfodata@utah.gov and we will contact you as soon as possible. You may also visit our Frequently Asked Questions page.

Powered by Qualtrics ☐



March 2023 Ops Dashboard



Page 131 of 160





20A&I: 3100 South to 4100 South Redwood Road Water and Sewer Project

Capital Project: Redwood Road Pipeline Replacement (4100 South to 3100 South) & Valley Fair Mall Feedlines

Budget: \$16,760,000.00

	Original Contract	Current Contract	% Contract Change	Amount Paid	% Complete
Consultant: Bowen, Collins & Assoc.	\$390,000.00	\$486,283.00	25%	\$437,503.64	90%
Contractor: TBD	\$0.00	\$0.00	0%	\$0.00	0%

Project Description: Replace aging distribution piping in Redwood Road and construct a new sewerline running north to provide additional capacity for new growth. The waterline replacement will be funded by the Utah SRF and sewerline will be funded by District impact fees.

Project Update: The Invitation to Bid the construction of 15,600 LF of waterline and 1,000 LF of sewerline was posted on the Utah Public Procurement Place (U3P) website. A mandatory pre-bid conference was held on February 15, and six out of the 10 prequalified general contractors attended. A public bid opening was held on March 8 and three bids were received as follows:

	Silver Spur Construction	Beck Construction	VanCon Inc
Waterline Bid	\$11,630,045.00	\$15,395,035.00	\$15,220,750.00
Sewerline Bid	\$869,955.00	\$1,965,875.00	\$2,761,250.00
TOTAL BID	\$12,500,000.00	\$17,360,910.00	\$17,982,000.00

The engineer's estimate of probable cost was in the range of \$13M - \$14M for both water and sewer. It is recommended that the low bidder, Silver Spur Construction be awarded the construction contract in the amount of \$12.5M. This contractor has completed several successful projects for the District. The last two projects completed by Silver Spur were the Rushton Groundwater Treatment Plant Waterlines Project and the 3600 West Waterline Project (Sorenson Tank to 4700 South); these were also SRF funded projects.

The scope of work for the waterline includes distribution pipeline replacements along Redwood Road from 3100 South to 4100 South and the replacement of two Valley Fair Mall laterals from 3500 South to the meter vaults. The scope of work for the sewerline includes upsizing the 8 inch sewer in Redwood Road from Sage Valley Apartments to Parliament Avenue. Substantial completion is anticipated to occur on or before October 15, 2024.

The District solicited a fee proposal from the design consultant, Bowen Collins, to add construction phase services to their current contract.

The scope of work includes submittal reviews, construction progress meetings, verifying AIS/BABA and Davis Bacon Wages compliance, change orders, responding to RFIs, payment application review, etc. for the length of the project.

Due to staffing limitations, the consultant's scope does not include inspection services at this time. The contractor anticipates performing 75% of the work at night; therefore, the District would like to supplement in-house inspection with inspection support from a consultant. The District is considering options for additional support and will request Board of Trustees approval at a later date for a construction observation/inspection contract.

Approval Requested: Consider award of a construction contract for the 20I: Redwood Road Water Project to Silver Spur Construction in the amount of \$12,500,000.00.

Approval Requested: Consider award of a contract amendment for Construction Phase Services for the 20A&I: Redwood Road Water and Sewer to Bowen, Collins & Associates in the amount of \$155,958.00.



154 EAST 14075 SOUTH • DRAPER, UTAH 84020 TEL: (801) 495-2224 • FAX: (801) 495-2225

March 14, 2023

Mr. Victor Narteh, P.E. Director of Engineering Granger-Hunter Improvement District 2888 S 3600 W West Valley City, UT 84119

Subject: 20I: 3100 South to 4100 South Redwood Road Water Project

Dear Victor:

As you are aware, we prequalified a total of ten general contractors to bid on the above mentioned project; Beck Construction; Condie Construction; COP Construction; Geneva Construction; Newman Construction; Noland Construction; Silver Spur Construction; VanCon Inc; Whitaker Construction; and WW Clyde Construction.

On March 8, 2023 three bids were received from Silver Spur Construction, Beck Construction, and VanCon Inc. Below are the results of the bid opening:

ı		Silver Spur	Beck	
L		Construction	Construction	VanCon Inc.
	Bid Amount	\$12,500,000.00	\$17,360,910.00	\$17,982,000.00

We have completed our review of contractors' bids received. A copy of the Bid Tabulation is attached. During design we prepared a cost estimate with the help of Whitaker Construction in the amount of \$13M\$ which did not include the 1,000 feet of sewer line replacement. We are encouraged to see that construction pricing has leveled off a little and pricing has come in below the engineer's estimate.

Based on our review of the bids and our understanding of contractor workload and existing market conditions, we recommend award of the contract to Silver Spur Construction in the amount of \$12,500,000.00.

A copy of the Notice of Award for the bid amount is enclosed for execution by GHID. We will also provide copies of the Agreement, Performance Bond, and Payment Bond for execution by GHID and Silver Spur Construction.

Please contact Craig Bagley or myself if you have any questions or need additional information.

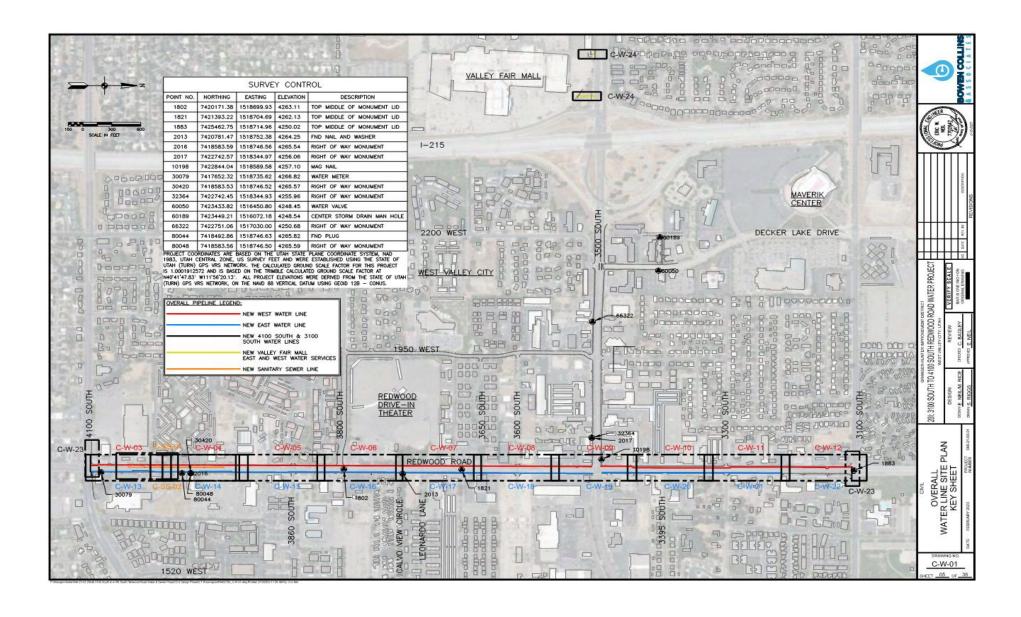
Sincerely.

Bowen Collins & Associates

Evic Heil

Eric Neil, P.E. Principal

Page 2 of 20



Capital Project Approvals - March 2023



23A: 2023 Sewer Rehabilitation Project

Capital Project: 2023 Sewer Lining and Manhole Rehabilitation

Budget: \$750,000.00

	Original Contract	Current Contract	% Contract Change	Amount Paid	% Complete
Contractor (Lining): TBD	\$0.00	\$0.00	0%	\$0.00	0%
Contractor (Manholes): TBD	\$0.00	\$0.00	0%	\$0.00	0%

Project Description: Rehabilitation of various existing sanitary sewer pipelines by installing a continuous cured-in-place thermosetting resin sewer pipe (CIPP). This is an annual sewer pipe lining and manhole lining/rehabilitation projects for the fiscal year 2023.

Project Update: The District posted an Invitation to Bid on the Utah Public Procurement Place (U3P) and on the District's website. A public bid opening was held on February 22, 2023 and two (2) bids were received as follows:

BIDDER	ORIGINAL BID AMOUNT	ADJUSTED BID AMOUNT
Engineer's Estimate	\$701,420.00	\$621,020.00
Insituform Technologies, LLC	\$1,084,387.00	\$765,587.00
Inliner Solutions, LLC	\$1,378,735.00	\$925,175.00

It is recommended that the low bidder, Insituform Technologies, LLC, be awarded the construction contract. Insituform Technologies, LLC has completed several projects similar in size and scope. In addition to this they have worked with the District on several occasions.

The Engineer's estimate was based on the 2022 project which included mostly smaller pipe, didn't include bypass pumping, and didn't include nearly as much traffic control. The 2023 project will include significant traffic control and bypass pumping costs due to the streets being lined (portions of 3100 South, Parkway Boulevard, and Parliament Avenue through an easement).

Approval Requested: Consider award of a construction contract for the 23A: Sewer Rehabilitation Project to Insituform Technologies in the amount of \$765,587.00.



2888 South 3600 West • P.O. Box 701110 • West Valley City, Utah 84170-1110 • Phone (801) 968-3551 • Fax (801) 968-5467 • www.ghid.org

Memorandum

No. 12106293

JEREMY T

GREGORY

Date: March 15, 2023

To: Jason Helm, P.E., General Manager

From: Jeremy Gregory, P.E., Staff Engineer

Subject: Contractor Selection - 23A: Sewer Rehabilitation Project

Copy: Todd Marti, MPA, P.E., Assistant General Manager/District Engineer

Victor Narteh, P.E., Director of Engineering

Granger-Hunter Improvement District (District) posted an Invitation to Bid on the Utah Public Procurement Place (U3P or Sciquest) for the construction contract of the Sewer Rehabilitation Project. On Wednesday February 22, 2023, a public bid opening was held and read aloud for the above referenced project. Two contractors in total submitted bids. The Low Bid was submitted by Insituform Technologies, LLC, in the amount of \$1,084,387.00. Because the project budget for this work is set for \$650,000.00, the scope of bid item number three (3) was reduced to be completed during next year's 2024 Sewer Rehabilitation Project in order to stay within budget. This change reduces the bid amount from the original amount to the adjusted bid amount of \$765,587.00. The submitted bids in the table below reflect the change in bid amounts.

Bidder	Original Bid Amount	Adjusted Bid Amount	
Insituform Technologies, LLC	\$1,084,387.00	\$765,587.00	
Inliner Solutions, LLC	\$1,378,735.00	\$925,175.00	

The contractor's bid package has been reviewed and believed to be complete and accurate. The contractor has provided the proper bid security in the form of a bid bond, E-Verify Certification, and other required documentation.

Based on past work that Insituform Technologies, LLC has done with the District, I recommend proceeding with requesting the GHID Board of Trustees to consider approval of a construction contract to Insituform Technologies, LLC in the amount of \$765,587.00 for the 23A: Sewer Rehabilitation Project. With your approval, I will add this request to the March 2023 Board Packet.



23N: Parkway Waterline Replacement Project

Capital Project: In-house Distribution Pipeline Replacement Project

Budget: \$600,000.00

	Baagett 9000,000.00				
	Original Contract	Current Contract	% Contract Change	Amount Paid	% Complete
Consultant: GHID	\$0.00	\$0.00	0%	\$0.00	0%
Contractor: TBD	\$0.00	\$0.00	0%	\$0.00	0%

Project Description: Replacement of old aging 16-inch asbestos cement pipe with new 12-inch PVC pipe before a West Valley City Road Reconstruction Project from about 5800 West to 5900 West.

Project Update: The District posted an Invitation to Bid on the Utah Public Procurement Place (U3P) and on the District's website. A public bid opening was held on Tuesday March 14, 2023 and five (5) bids were submitted. The low bid was submitted by Cody Ekker Construction, Inc. The bids received were as follows:

BIDDER	TOTAL BID
Cody Ekker Construction, Inc.	\$145,065.00
Engineers Estimate	\$146,467.00
Lyndon Jones Construction, Inc.	\$169,369.50
Newman Construction, Inc.	\$177,930.00
Beck Construction & Excavation, Inc.	\$206,265.00
Cliff Johnson Excavating	\$382,773.00

This project has a short construction window since it needs to be completed before July 2023 prior to West Valley City starting the reconstruction project along Parkway Boulevard. Cody Ekker Construction is currently working with the District on the 22D: 4100 South and 4700 South Waterline Replacement Project. Cody Ekker will be able to easily mobilize their crews to this project and complete this project within the require time frame.

In addition to this Cody Ekker has completed several projects with the District that have remained on schedule and within budget while also still performing quality work.

It is recommended that the low bidder, Cody Ekker Construction, Inc., be awarded the construction contract. Cody Ekker Construction, Inc. has completed several projects similar in size and scope. In addition to this they have completed several projects with the District that have remained on schedule and within budget while also still performing quality work.

Approval Requested: Consider award of a construction contract for the 23N: Parkway Waterline Replacement Project to Cody Ekker Construction, Inc. in the amount of \$145,065.00.



2888 South 3600 West • P.O. Box 701110 • West Valley City, Utah 84170-1110 • Phone (801) 968-3551 • Fax (801) 968-5467 • www.ghid.org

Memorandum

No. 12106293

JEREMY T

GREGORY

Page 4 of 20

Date: March 16, 2023

To: Jason Helm, P.E., General Manager

From: Jeremy Gregory, P.E., Staff Engineer

Subject: Contractor Selection – 23N: Parkway Waterline Replacement Project

Copy: Todd Marti, MPA, P.E., Assistant General Manager/District Engineer

Victor Narteh, P.E., Director of Engineering

Granger-Hunter Improvement District (District) posted an Invitation to Bid on the Utah Public Procurement Place (U3P or Sciquest) for the construction contract of the 23N: Parkway Waterline Replacement Project. On Tuesday March 14, 2023, a public bid opening was held and read aloud for the above referenced project. Five (5) contractors in total submitted bids. The Low Bid was submitted by Cody Ekker Construction, Inc., in the amount of \$145,065.00. The bid for the project is within budget since the project budget for this work is set for \$600,000.00, the project is well within budget.

No.	Bidder	Total Bid Amount
1	Cody Eckker Construction Inc.	\$145,065.00
2	Lyndon Jones Construction Inc.	\$168,069.50
3	Newman Construction	\$177,930.00
4	Beck Construction & Excavations, Inc.	\$206,265.00
5	Cliff Johnson Excavating	\$377,773.00

The contractor's bid package has been reviewed and believed to be complete and accurate. The contractor has provided the proper bid security in the form of a bid bond, E-Verify Certification, and other required documentation.

Based on past work that Cody Ekker Construction, Inc. has done with the District, I recommend proceeding with requesting the GHID Board of Trustees to consider approval of a construction contract to Cody Ekker Construction, Inc. in the amount of \$145,065.00 for the 23N: Parkway Waterline Replacement Project. With your approval, I will add this request to the March 2023 Board Packet.



23D: Acord Reservoir Repairs & Recoating

Capital Project: Well No. 12 Reservoir

Budget: \$915,000.00

9515,000.00				
Original Contract	Current Contract	% Contract Change	Amount Paid	% Complete
\$0.00	\$0.00	0%	\$0.00	0%
\$0.00	\$0.00	0%	\$0.00	0%
	Original Contract \$0.00	Original Contract Current Contract \$0.00 \$0.00	Original Contract Current Contract % Contract Change \$0.00 \$0.00 0%	Original Contract

Project Description: Repairs and recoating of the steel reservoir at 1490 West 3100 South.

Project Update: Granger-Hunter Improvement District requested a Scope and Fee from Infinity Corrosion Group, Inc. who is on the Districts Approved Vendor List for professional on-call engineering services, to help with the repairs on the 2 MG Acord Steel Reservoir. The tank has been identified as having reached the end of its useful life through routine inspections and asset management. In addition to this there are potential structural issues related to the tank floor and roof that have been identified and will be included with the repairs.

Infinity Corrosion Group, Inc. plans to work with AE2S who is also on the Districts Approved Vendor List, to help evaluate the structural concerns and provide a rehabilitation design.

The scope and fee has been evaluated and the fee is in line with other recent projects that are similar in size and scope. The scope will include reservoir inspections, provide recommendations for improvements that will help reduce future maintenance and extend the facilities life, design coordination, evaluate construction schedule options that work with the Districts Engineering and Operations needs, and bidding support services.

Table 2 – Estimated Fee Summary for 2-MG Acord Steel Reservoir Coating and Repairs Project

Task	Description	Not to Exceed Fee
1	Preliminary Design Phase:	
	 Infinity Corrosion Group, Inc. 	\$10,000.00
	AE2S	\$11,250.00
2	Design Phase:	
	 Infinity Corrosion Group, Inc. 	\$16,000.00
	AE2S	\$11,250.00
	Design Contingency	\$5,000.00
	Total Estimated Not to Exceed Fee	\$53,500.00

In addition to this Infinity Corrosion has done several projects for the District that are similar in size and scope. It is recommended that Infinity Corrosion Group be considered for approval for an Engineering Contract.

Approval Requested: Consider award of an Engineering Contract for the 23D: Acord Reservoir and Repairs Project to Infinity Corrosion Group in the amount of \$53,500.00.



Acord Reservoir Roof



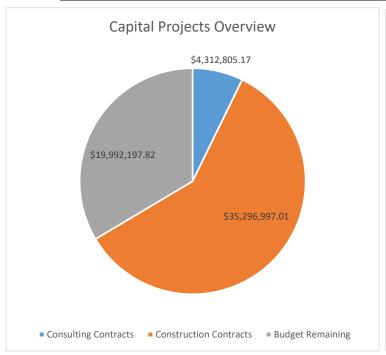
Existing Reservoir Deformations

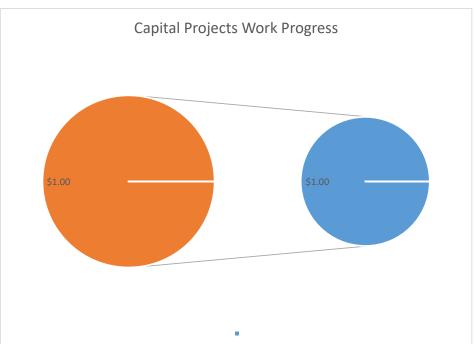


Interior Reservoir Conditions



CAPITAL PROJECTS SUMMARY - MARCH 2023





PROJECT STATUS	
Projects Planned:	7
Projects In Design (Consultant):	5
Projects in Design (GHID):	3
Projects in Construction:	10
Projects in Warranty:	5
TOTAL:	30



INFRASTRUCTURE FUNDING OPPORTUNITIES - MARCH 2023 UPDATE

Funding Opportunity	Funding Agency	Cost Match	Timeline	Projects	Status
American Rescue Plan Act (ARPA) - \$1.4B to Utah		Up to 49% Grant Opportunity if MAGI less than 80% of State MAGI (GHID at 78%).	•	Redwood Road Waterline Replacement, Ridgeland Pump Station Replacement	Received \$13.8 M - \$2.8M in principal forgiveness and \$11M
Infrastructure and Investment Jobs Act (IIJA) - \$360M over 5 years	Drinking Water SRF	Up to 49% Grant Opportunity if MAGI less than 80% of State MAGI (GHID at 78%).	Next 5 Years	Redwood Road Waterline Replacement, Ridgeland Pump Station Replacement	at 0.5% hardship grant assessment fee
Infrastructure and Investment Jobs Act (IIJA) - Community Project Funding	Local Representatives in U.S. House of Representatives	Proposing 75/25 Split	Due March 16	3600 West Waterline Replacement, 5400 West Waterline Replacement	Applied for \$1.5M for each of the two projects
Clean Water State Revolving Fund (CWSRF) - \$14M per year	Utah Water Quality Board	Low-interest loans	TBD	Pleasant Valley Lift Station Replacement	TBD
Bureau of Reclamation WaterSMART Drought Response Program	U.S. Bureau of Reclamation	Up to \$5M in grants per project	Due in July 2022, yearly after.	Anderson Water Treatment Plant (Wells No. 16 & 18) & Well No. 18 Drilling/Construction	Received \$5M Grant for Anderson WTP, Well No. 18
DNR Division of Water Resources	Board of Water Resources	Used to cover match for WaterSMART	Apply by September 30.	Anderson Water Treatment Plant, Zone 1 Reservoir, Future Well No. 18, Well No. 1 Replacement	TBD
Bipartisan Infrastructure Law (BIL) for Lead Service Line Inventory - \$28M per Year for 5 Years		Up to \$100,000 per year up to 5 years	Now	Lead Service Line Inventory (Contractor)	Applied for \$430,000 over 5 years
Emerging Contaminants Funding (Manganese Removal)	Utah Division of Drinking Water	Requesting ~ \$2.5M	TBD	Anderson Water Treatment Plant (Wells No. 16 & 18)	Preliminary Information submitted



20A&I: 3100 South to 4100 South Redwood Road Water and Sewer Project

Capital Project: Redwood Road Pipeline Replacement (4100 South to 3100 South) & Valley Fair Mall Feedlines

Budget: \$16,760,000.00

	Original Contract	Current Contract	% Contract Change	Amount Paid	% Complete
Consultant: Bowen, Collins & Assoc.	\$390,000.00	\$486,283.00	25%	\$437,503.64	90%
Contractor: TBD	\$0.00	\$0.00	0%	\$0.00	0%

Project Description: Replace aging distribution piping in Redwood Road and construct a new sewerline running north to provide additional capacity for new growth. The waterline replacement will be funded by the Utah SRF and sewerline will be funded by District impact fees.

Project Update: See Capital Project Approvals.

20B: Rushton Groundwater Treatment Plant

Capital Project: Wells 1,12, 17 Treatment Facility

Budget: \$12,235,000.00

	Original Contract	Current Contract	% Contract Change	Amount Paid	% Complete
Consultant: J-U-B Engineers	\$581,470.00	\$1,618,744.00	178%	\$1,319,438.89	82%
Contractor: Nelson Brothers	\$9,707,890.38	\$10,062,315.38	3.7%	\$6,457,120.70	64%

Project Description: A new water treatment facility to remove iron, manganese and ammonia from Wells No. 1, 12 and 17 at the Well No. 12 site at 1490 West 3100 South.

Project Update: Crews have started tying in the 24-inch and 36-inch waterlines. The 15-inch storm drain has been installed along the easement within Salt Lake County. the remaining storm drain work will occur after the waterline tie-in is completed.



15" Storm Drain Installation



36" and 24" Main Connections



20D: Kent Booster Pump Station Replacement and Tank Purchase

Capital Project: Tank Farm Booster Replacement/Tank Purchase/Energy Improvements Project

Budget: \$11,470,000.00

	Original Contract	Current Contract	% Contract Change	Amount Paid	% Complete
Consultant: Hansen, Allen & Luce	\$334,146.23	\$906,344.06	171%	\$454,220.59	50%
Consultant: Mulvey Enterprises	\$8,000.00	\$8,000.00	0%	\$3,070.00	38%
Tank Purchase: Jordan Valley Water Cons. Dist.	\$1,517,789.89	\$1,517,789.89	0%	\$1,517,789.89	100%
Contractor: VanCon Inc.	\$17,174,996.00	\$17,174,996.00	0%	\$115,045.00	1%

Project Description: Replacement of the existing Kent Booster Pump Station at Tank Farm (4404 South 4800 West), site piping replacements, and purchase of one existing 5 MG Jordan Valley Water tank.

Project Update: A progress meeting was held onsite on March 7. The contractor has started delivering pipe materials to the job site.



30" and 24" stockpiled pipe on site



20E: Pioneer WWPS Replacement

Capital Project: Pioneer WWPS Replacement & Pipeline/ Forcemain Upgrades

Budget: \$4,315,000.00

	Original Contract	Current Contract	% Contract Change	Amount Paid	% Complete
Consultant: Bowen, Collins & Assoc.	\$165,104.00	\$378,854.00	129%	\$343,925.47	91%
Consultant: Mulvey Enterprises	\$6,000.00	\$6,000.00	0%	\$665.00	11%
Permits/Fees: West Valley City, Rocky Mtn Power	\$52,118.03	\$52,118.03	0%	\$52,118.03	100%
Consultant: APCO	\$39,724.00	\$39,724.00	0%	\$0.00	0%
Contractor: COP Construction	\$4,117,000.00	\$4,138,952.90	1%	\$3,310,058.36	80%

Project Description: Replacement of the existing 500 GPM Pioneer Wastewater Pump Station located at 2250 South Constitution Boulevard with a new pump station to be located at 2184 South Constitution Boulevard.

Project Update: The contractor has connected the two 8" force mains to the pig launch vault and dug out the detention pond. The contractor plans to complete building footings, site electrical conduits, site concrete, and 1" water service lateral by the end of March.



Two 8" force mains connected to pig launch vault



Excavation for detention pond. Installed catch basin

21F: SCADA Modernization Project

Capital Project: SCADA Modifications/Upgrades

Budget: \$405,000.00

	Original Contract	Current Contract	% Contract Change	Amount Paid	% Complete
Consultant: APCO, Inc.	\$180,000.00	\$201,003.86	12%	\$201,003.86	100%

Project Description: Upgrades and modifications to the District's existing Supervisory Control and Data Acquisition (SCADA) system. This project will modernize the AVEVA System by adding object-based tags and creating high-performance graphics, along with upgrading aging and obsolete hardware.

Project Update: Working on scope and amendment for Phase III - Radio Communications Improvements



211: Interceptor Vault Modifications

Capital Project: Interceptor Improvements

Budget: \$141,000.00

	Original Contract	Current Contract	% Contract Change	Amount Paid	% Complete
Consultant: JUB Engineers	\$26,000.00	\$14,023.00	-46%	\$12,218.20	87%
Contractor: Nelson Bros.	\$135,731.00	\$135,731.00	0%	\$126,673.95	93%

Project Description: Replace the lid of the main District interceptor vault at 1488 W. 3100 S. to improve maintenance access and better match new asphalt elevations.

Project Update: See 20B: Rushton Groundwater Treatment Plant project update.

21J: GHID Headquarters Landscaping Phase 2


Capital Project: Headquarters Landscaping Phase 2 (South End)

Budget: \$440,000.00

	Original Contract	Current Contract	% Contract Change	Amount Paid	% Complete
Consultant: JUB Engineers	\$56,000.00	\$93,600.00	67%	\$80,444.19	86%
Contractor: Stratton & Bratt Landscapes, LLC	\$687,232.14	\$731,243.52	0%	\$642,519.51	88%

Project Description: Phase 2 landscaping will include landscape improvements along the south side of the GHID Headquarter property. Priority locations are the pond, southwest side along the wall and south entrance.

Project Update: The contractor has suspended work until early April. They plan to finish up installing plants and installing the fence when they return.



Finished concrete pad for demonstration garden area



22A: 2022 Large Meter Replacements

Capital Project: 2022 Meter Vault Upgrades

Budget: \$675,000.00

	Original Contract	Current Contract	% Contract Change	Amount Paid	% Complete
Consultant: GHID Staff	-	-	-	-	-
Contractor: TBD	\$0.00	\$0.00	0%	\$0.00	0%

Project Description: Next set of retail meter vault upgrades and rehabilitation.

Project Update: Working on design and pothole data.

22C: Lake Park and Merry Lane Subdivisions Waterline Replacements

Capital Project: Neighborhood Pipe Replacement

Budget: \$2,085,000.00

	Original Contract	Current Contract	% Contract Change	Amount Paid	% Complete
Consultant: CRS Engineers	\$49,975.00	\$82,784.25	66%	\$65,451.25	79%
Contractor: Lyndon Jones construction, Inc.	\$1,984,790.00	\$2,040,845.35	3%	\$921,419.05	45%

Project Description: Replacement of cast iron pipe in residential neighborhoods.

Project Update: Crews have suspended their work until late March. They plan to start Merry Lane subdivision and patch up trenches for Lake Park subdivision when they return.



Fire Hydrant Installation



Valve Repair off of Parkway Blvd



22D: 4100 South and 4700 South Waterlines Project

Capital Project: 4100 S. from 6000 W. to 6400 W., 4700 South Waterline Replacement

Budget: \$4,400,000.00

	Original Contract	Current Contract	% Contract Change	Amount Paid	% Complete
Consultant: Jones & DeMille Eng.	\$98,100.00	\$106,775.00	0%	\$67,401.25	63%
Contractor: Cody Ekker Construction, Inc.	\$2,621,000.00	\$0.00	0%	\$0.00	0%
Public Involvement Consultant: Horrocks	\$26,443.94	\$26,443.94	0%	\$0.00	0%

Project Description: Replacement of cast iron pipe on 4100 South from 6000 West to 6400 West, 6400 West from 4100 South to 3980 South, and steel pipe on 4700 South from 5600 West to 6000 West.

Project Update: Contractor broke ground and public involvement efforts began on March 6th.



12-inch PVC installation along 4700 South



Fire Line Tee and Valve Installation

22E: Rawhide, Cochise, Hawkeye & Blackhawk Waterline Replacements

Capital Project: Rawhide Waterline Replacement, Cochise & Hawkeye Waterline Replacement, Blackhawk Waterline Replacement

Budget: \$645,000.00

	Original Contract	Current Contract	% Contract Change	Amount Paid	% Complete
Consultant: GHID Staff	-	-	-	-	-
Contractor: GHID Staff	\$645,000.00	\$645,000.00	0%	\$328,289.11	51%

Project Description: Replacement of cast iron pipelines in Rawhide Drive, Cochise Drive, Hawkeye Street, Hawkeye Circle, and Blackhawk Drive. The design and construction will be done in-house.

Project Update: GHID crews have completed the installation of the waterline and services. Installation of permanent asphalt, landscaping, and other restoration efforts will be completed by Spring 2023.



22F: Ridgeland Pump Station Replacement

Capital Project: Ridgeland Pump Station Replacement/Site Improvements

Budget: \$2,450,000.00

	Original Contract	Current Contract	% Contract Change	Amount Paid	% Complete
Consultant: J-U-B Engineers, Inc.	\$316,010.00	\$341,870.00	8%	\$227,723.04	67%
Contractor: TBD	\$0.00	\$0.00	0%	\$0.00	0%

Project Description: Replacement of the existing 4,000 GPM pumpstation at 2386 South 3600 West, including the building and generator, and upgrades to the site landscaping and fencing.

Project Update: Project is out for bid as of March 9th. Pre-Bid meeting was held March 14th, and bids are due April 4th.

221: Well No. 8 Repairs/Upgrades

Capital Project: N/A

Budget: \$0.00

Original Contract Current Contract % Contract Change Amount Paid % Complete
Contractor: Nickerson Company, Inc. \$132,420.00 \$166,909.00 26% \$0.00 0%

Project Description: Emergency repairs and conversion to water lubrication system to Well No. 8.

Project Update: Pump and column are complete, waiting for motor for install around March 20.

23A: 2023 Sewer Rehabilitation Project

Capital Project: 2023 Sewer Lining and Manhole Rehabilitation

Budget: \$750,000.00

	Original Contract	Current Contract	% Contract Change	Amount Paid	% Complete
ontractor (Lining): TBD	\$0.00	\$0.00	0%	\$0.00	0%
ontractor (Manholes): TBD	\$0.00	\$0.00	0%	\$0.00	0%
ontractor (mamierco): 122	ψ0.00	Ψ0.00	0,0	Ψ0.00	

Project Description: Sewer pipe lining and manhole lining/rehabilitation projects for 2023.

Project Update: See Capital Project Approvals.

23B: HQ Landscaping Project Phase III

Capital Project: HQ Landscaping Phase III (southeast)

Budget: \$151,000.00

	Original Contract	Current Contract	% Contract Change	Amount Paid	% Complete
Consultant: TBD	\$0.00	\$0.00	0%	\$0.00	0%
Contractor: TBD	\$0.00	\$0.00	0%	\$0.00	0%

Project Description: Removal of additional turf grass north of the main entrance. Includes \$81,000 of funding from JVWCD.

Project Update: Determining scope of work and negotiating Engineering fee.



23C: Well No. 1 Chlorinator Replacement

Capital Project: Chlorine Generation Equipment - Well No. 1

Budget: \$275,000.00

	Original Contract	Current Contract	% Contract Change	Amount Paid	% Complete
Consultant: TBD	\$0.00	\$0.00	0%	\$0.00	0%
Contractor: TBD	\$0.00	\$0.00	0%	\$0.00	0%

Project Description: Replacement of the chlorine generation equipment at Well No. 1.

Project Update: Determining scope of work and negotiating Engineering fee.

23D: Acord Reservoir Repairs & Recoating

Capital Project: Well No. 12 Reservoir

Budget: \$915,000.00

	Original Contract	Current Contract	% Contract Change	Amount Paid	% Complete
Consultant: Infinity Corrosion Group	\$0.00	\$0.00	0%	\$0.00	0%
Contractor: TBD	\$0.00	\$0.00	0%	\$0.00	0%

Project Description: Repairs and recoating of the steel reservoir at 1490 West 3100 South.

Project Update: See Capital Project Approval.

23E: Buildings A & C Repairs and Upgrades

Capital Project: Building C Upgrades & Building A Upgrades/Modifications

Budget: \$390,000.00

	Original Contract	Current Contract	% Contract Change	Amount Paid	% Complete
Consultant: TBD	\$0.00	\$0.00	0%	\$0.00	0%
Contractor: TBD	\$0.00	\$0.00	0%	\$0.00	0%

Project Description: Updates to Building C, including replacement of garage doors and security systems, and to Building A, including doors, lights, and security systems.

Project Update: Determining scope of work.



23E-1: Building A Reroof

Capital Project: Building C Upgrades & Building A Upgrades/Modifications

Budget: Part of 23E

	Original Contract	Current Contract	% Contract Change	Amount Paid	% Complete
Consultant: Design West	\$16,800.00	\$16,800.00	0%	\$0.00	0%
Contractor: TBD	\$0.00	\$0.00	0%	\$0.00	0%

Project Description: Replacement of the Building A roof.

Project Update: The District and consultant entered into an agreement for Phase 1 services which include programming of Building A second floor layout options. This initial work will help the District determine the full scope of work.

23E-2: Buildings A & C Repairs and Upgrades - Phase 1

Capital Project: Building C Upgrades & Building A Upgrades/Modifications

Budget: Part of 23E

	Original Contract	Current Contract	% Contract Change	Amount Paid	% Complete
Consultant: Design West	\$5,000.00	\$5,000.00	0%	\$0.00	0%
Contractor: TBD	\$0.00	\$0.00	0%	\$0.00	0%

Project Description: Updates to Building C, including replacement of garage doors and security systems, and to Building A, including doors, lights, and security systems.

Project Update: To determine the scope of work required for Building A, the District and consultant entered into an agreement for Phase 1 services which include programming of Building A second floor layout options. Once this scope is determined a design fee proposal will be submitted to cover building modifications at the District's Headquarters.

23F: East Rec Cathodic Protection System Upgrades

Capital Project: Cathodic Protection System Replacement at East Rec, East Rec Wet Well Lining

Budget: \$190,000.00

	Original Contract	Current Contract	% Contract Change	Amount Paid	% Complete
Consultant: TBD	\$0.00	\$0.00	0%	\$0.00	0%
Contractor: TBD	\$0.00	\$0.00	0%	\$0.00	0%

Project Description: Replacement of the non-functional cathodic protection system and lining of the wet well.

Project Update: Determining scope of work.



23G: Chesterfield & Warner Exhaust System Upgrades

Capital Project: Chesterfield Wet Well Exhaust System, Warner Dry Well Exhaust System

Budget: \$200,000.00

	Original Contract	Current Contract	% Contract Change	Amount Paid	% Complete
Consultant: TBD	\$0.00	\$0.00	0%	\$0.00	0%
Contractor: TBD	\$0.00	\$0.00	0%	\$0.00	0%

Project Description: Replacement of exhaust systems at both Chesterfield and Warner.

Project Update: Determining scope of work.

231: Anderson Water Treatment Plant

Capital Project: N/A

Budget: \$0.00

	1 8 1 1 1 1				
	Original Contract	Current Contract	% Contract Change	Amount Paid	% Complete
Pre-Design Report: J-U-B Engineers	\$15,000.00	\$15,000.00	0%	\$0.00	0%
Consultant: TBD	\$0.00	\$0.00	0%	\$0.00	0%
Contractor: TBD	\$0.00	\$0.00	0%	\$0.00	0%

Project Description: Water Treatment Plant at the Well No. 16 site to remove manganese/iron/ammonia from Well No. 16 and future Well No. 18.

Project Update: J-U-B Engineers will update the water treatment scoping study for Well No. 16 with the most recent information to be used to prepare a RFSQ to hire a consultant for the project.

23L: Well No. 18 Drilling & Equipping

Capital Project: N/A

Budget: \$0.00

	Original Contract	Current Contract	% Contract Change	Amount Paid	% Complete
Consultant: TBD	\$0.00	\$0.00	0%	\$0.00	0%
Contractor: TBD	\$0.00	\$0.00	0%	\$0.00	0%

Project Description: Drilling of new Well No. 18 near Well No. 16 as part of the Anderson Water Treatment Plant.

Project Update: RFSQ opened March 8th to hire a consultant to prepare bid documents for well drilling and pump station design. SOQs are due in April.

0%



23N: Parkway Waterline Replacement Project

Capital Project: In-house Distribution Pipeline Replacement Project

Budget: \$600,000.00

	Original Contract	Current Contract	% Contract Change	Amount Paid	% Complete
Consultant: TBD	\$0.00	\$0.00	0%	\$0.00	0%
Contractor: TBD	\$0.00	\$0.00	0%	\$0.00	0%

Project Description: Replacement of old aging 16-inch asbestos cement pipe with new 12-inch PVC pipe.

Project Update: See Capital Project Approvals

23Q: PRV Vault Electrical Upgrades

Capital Project: 2023 PRV Vault Electrical Upgrades

Budget: \$110,000.00

Original Contract Current Contract % Contract Change Amount Paid % Complete Consultant: GHID Staff \$0.00 0%

\$0.00

Project Description: Replace/Upgrade electrical components within PRV Vaults.

Project Update: Determining Scope of Work.

Contractor: TBD

2023 Budget	Consulting Contracts	Consulting Paid-to-date	Construction Contracts	Construction Paid-to-date	Budget Remaining
\$59,602,000.00	\$4,312,805.17	\$3,209,995.38	\$35,296,997.01	\$11,901,125.68	\$19,992,197.82

\$0.00



Zone 1 Reservoir Site Condemnation

Project: Zone 1 Reservoir Site Condemnation

Budget: \$75,000.00

	Original Contract	Current Contract	% Contract Change	Amount Paid	% Complete
Consultant: Horrocks Engineers - Appraisal	\$3,400.00	\$3,400.00	0%	\$0.00	0%

Project Description: Per the study completed in 2022, the area near 4700 South and 6000 West is the ideal location for a new Zone 1 reservoir. This project will assist the District acquire the property needed to build this reservoir.

Project Update: Completing appraisal.

SRF and BOR Grant Application Assistance

Project: Small Design Support

Budget: \$5,000.00

	Original Contract	Current Contract	% Contract Change	Amount Paid	% Complete
Consultant: J-U-B Engineers, Inc.	\$9,000.00	\$9,000.00	0%	\$0.00	0%

Project Description: Assistance with various grant applications to obtain outside funding.

Project Update: Waiting for additional guidance on Emerging Contaminants.

Well Water Quality Analysis & Rehabilitation Recommendations

Project: Well Water Quality Analysis & Rehabilitation Recommendations

Budget: \$25,000.00

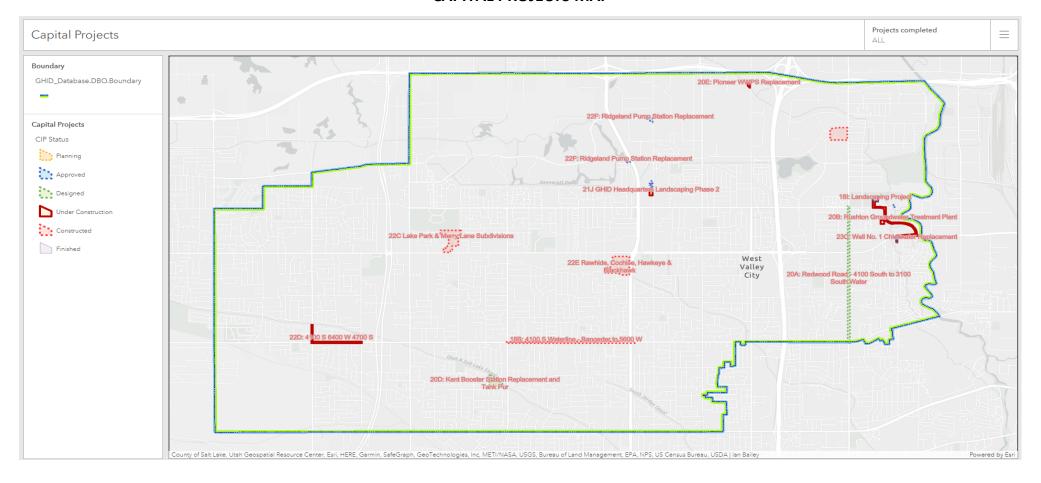
	Original Contract	Current Contract	% Contract Change	Amount Paid	% Complete
Consultant: CRS Engineers	\$24,250.00	\$24,250.00	0%	\$0.00	0%

Project Description: This project will sample the District's six active wells and using historical data develop performance and water quality data. This data would be used to create a maintenance plan which include procedures and quantities for any proposed chemical treatments.

Project Update: The consultant has commenced data gathering.

			Budget
2022 Budget	Consulting Contracts	Consulting Paid-to-date	Remaining
\$80,000.00	\$36,650.00	\$0.00	\$43,350.00

CAPITAL PROJECTS MAP

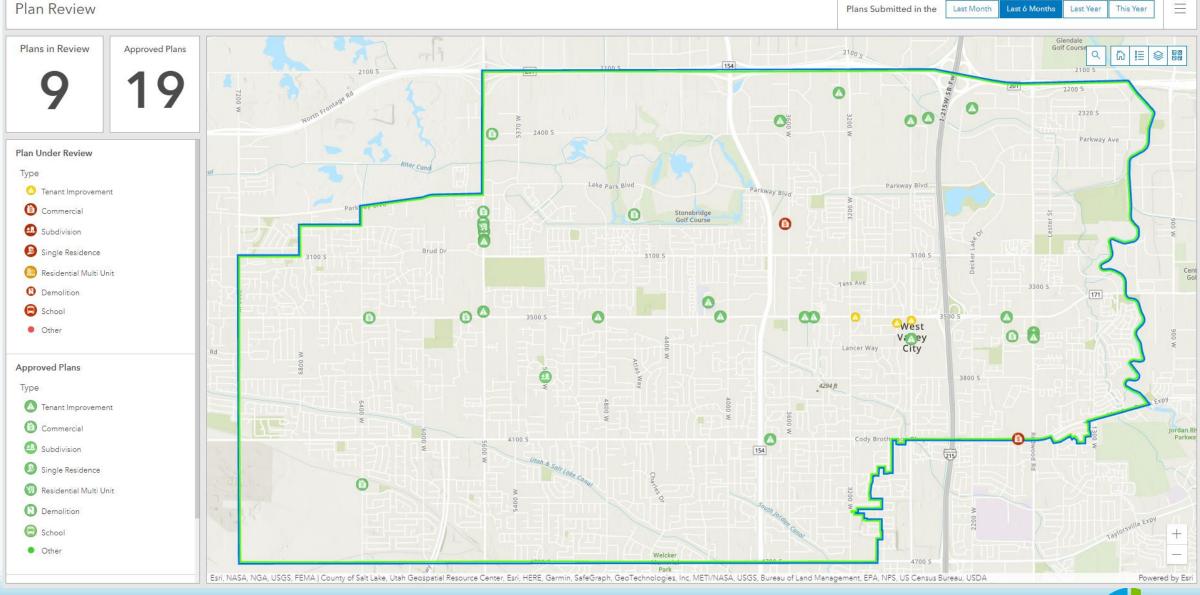


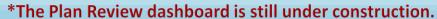


Plan Review Update

	PROJECT NAME		ADDRESS	TYPE	STATUS
1	UDOT/WVC Project 4700 S Phase 2		4700 S 5600 W - 5400 W	Other	Resubmittal Required
2	Taco Bell		1826 W 4100 S	Commercial	Resubmittal Required
3	UTA Midvalley Connector BRT Project		Constitution Blvd 3500 S - 4700 S	Other	Resubmittal Required
4	PSB Investments Subdivision (2 Lot)	Subdividing lots	3909 S 2200 W	Residential	Waiting for Submittals
5	Lake Park Commerce Center Phase 3 (NE Corner of Building)		4927 W 2400 S	Tenant Improvement	Resubmittal Required
6	Valley Behavioral Health TI #2		3735 W 4100 S	Tenant Improvement	Final Approval
7	Ready Made Concrete TI	Office Changes	2635 Constitution Blvd	Tenant Improvement	Resubmittal Required
8	CCI Mechanical Office Remodel TI #2		2345 S CCI Way	Tenant Improvement	Final Approval
9	Dancing Moose Montessori School TI	Classroom changes	4428 Links Dr	Tenant Improvement	Resubmittal Required
10	LIV Salons	Hair Salon	2750 S 5600 W	Tenant Improvement	Under Review

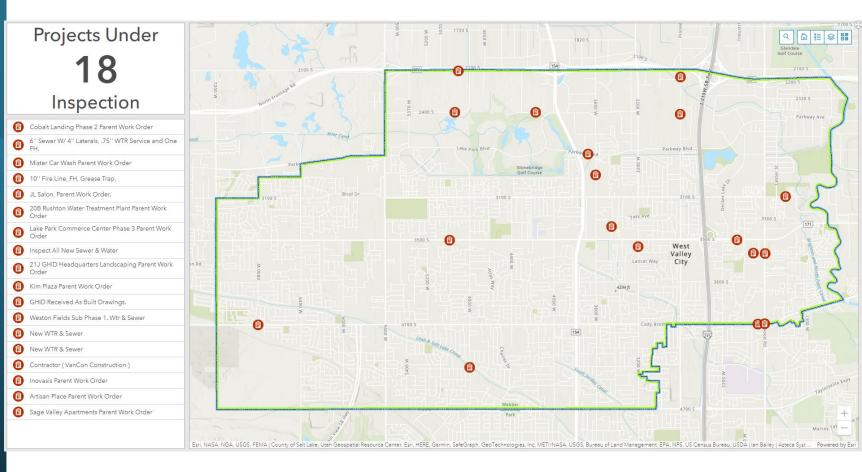








Inspections Update











KeyBank — 2807 S 5600 W









Next Step Warehouse – 3747 W Parkway Blvd







Walmart Fuel Station Fireline Repair – 4570 S 4000 W







Kim Plaza — 1798 W 3600 S

