THE BOARD OF TRUSTEES OF THE GRANGER-HUNTER IMPROVEMENT DISTRICT

<u>PUBLIC NOTICE</u> is hereby given by the Board of Trustees that Granger-Hunter Improvement District will hold a Board Meeting at 3:00 p.m. on Tuesday, August 15, 2023, at its main office located at 2888 South 3600 West, West Valley City, Utah. Trustees and members of the public are able to attend this meeting in person or electronically through www.ghid.org.

Agenda

A. <u>GENERAL</u>

- 1. Call to order Welcome Report those present for the record
- 2. Public Comments
- 3. Consider approval of the June 20, 2023, Strategic Planning Meeting and Board Meeting Minutes
- 4. Discuss potential conflicts of interest

B. OUR COMMUNITY

- 1. Jordan Valley Water Conservancy District Review
 - a. Discussion on Jordan Valley Water Conservancy District Representative
- 2. Central Valley Water Reclamation Facility Review
- 3. 2024 Strategic Plan Initiatives Update
- 4. Consider 2023 Board Meeting schedule.

C. OUR TEAM

1. Review & consider approval of the revised Administrative Handbook Ch. 6 – Procurement Policy

D. OUR OPERATIONS

- 1. Review & discuss Financial Report for June & July 2023
- 2. Review & discuss Paid Invoice Report for June & July 2023
- 3. Administrative Services Update
- 4. Water Maintenance Update
- 5. Wastewater Maintenance and Fleet Update
 - a. Consider approval for the purchase of one (1) Crane Utility Service Body, in the amount of \$105,418.00 from Owen Equipment.
- 6. Capital Projects Update
 - a. Consider approval of a construction contract with Star Landscaping and Engineering, LLC in the amount of \$228,063.00 for the 23B: GHID Headquarters Landscaping Project.
 - b. Consider approval of a construction contract with Hills Construction, Inc. in the amount of \$502,017.80 for the 23C: Well No. 1 Chlorinator Project.
 - c. Consider approval of a construction contract with North Facing Roofing, Inc. in the amount of \$181,600.00 for the 23E: GHID Building A Re-Roof Project.
- 7. Engineering Department Update

E. CLOSED SESSION

F. BOARD MEMBERS INPUT, REPORTS, FOLLOW-UP ITEMS OR QUESTIONS

G. CALENDAR

1. The next board meeting is planned for September 19, 2023.

MINUTES OF THE GRANGER-HUNTER IMPROVEMENT DISTRICT STRATEGIC PLANNING MEETING

The Strategic Planning Meeting of the Board of Trustees of the Granger-Hunter Improvement District (GHID) was held Tuesday, June 20, 2023, at 8:06 A.M. at the District office located at 2888 S. 3600 W., West Valley City, Utah.

This meeting was conducted electronically in accordance with the Utah Open and Public Meetings Act (Utah Code Ann. (1953) §§ 52-4-1 et seq.) and Chapter 7.12 of the Administrative Policy and Procedures Manual ("Electronic Meetings").

Trustees Present:

Debra Armstrong Corey Rushton Roger Nordgren

Staff Members Present:

Jason Helm	General Manager/Treasurer
Todd Marti	Assistant General Manager/District Engineer
Troy Stout	Assistant General Manager/Chief Operating Officer
Michelle Ketchum	Director of Administration
Dustin Martindale	Director of Water Systems
Ricky Necaise	Director of Wastewater
Victor Narteh	Director of Engineering
Justin Gallegos	Director of Information Technology
Austin Ballard	Controller/Clerk
Dakota Cambruzzi	Human Resource Manager
Kristy Johnson	Executive Assistant
Brent Rose	Legal Counsel - Clyde Snow & Sessions PC - Excused

Chair Trustee

Trustee

Guests:

Ryan Perry Linda Waters Water Quality Coordinator, GHID – *Present during water quality presentation* Safety Coordinator, GHID – *Present during safety presentation*

A copy of the exhibits referred to in these minutes is attached and incorporated by this reference. The exhibits are also included in the official minute books maintained by Granger-Hunter Improvement District.

CALL TO ORDER	At 8:06 A.M. Debra Armstrong called the meeting to order and recognized all those present.
Customer Service Strategy	Michelle Ketchum presented some customer service strategies including property liens instead of service shutoffs, lobby hours changes, office restructure and the new state flag See Administrative Service report attached to these minutes for more details.
Conservation Strategy	Jason Helm and Todd Marti presented the conservation strategy. Mr. Helm and Mr. Marti discussed the Jordan Valley Water Conservancy District (JVWC) contract, aquifer status, and water storage. – See Conservation Strategy report attached to these minutes for more details.
Update on Master Plans/Funding and Capital Projects/Bonding/Rates	Todd Marti and Austin Ballard presented the 10-year capital and financial plan update which included discussions regarding grants and property taxes – See 10-Year Capital and Financial Plan Update attached to these minutes for more details.
Water Quality and Regulations	Troy Stout, Dustin Martindale and Ryan Perry presented the water quality progress and updates. – See Water Quality Update attached to these minutes for more details.
Emergency Response Plan/Safety	Ricky Necaise and Linda Waters presented the District's emergency response plan and safety program update. – See Emergency Response Plan Update attached to these minutes for more details.
Human Resources Strategies	Dakota Cambruzzi discussed the District's Human Resource updates including talent acquisition, talent development, and talent engagement. – See Our Team – Talent Update attached to these minutes for more details.
DEPARTMENT	
DISCUSSIONS Fleet Program Management	Ricky Necaise discussed the District's fleet program. – See Fleet Program attached to these minutes for more details.
Engineering Update	Victor Narteh discussed the engineering update. – See Engineering Update attached to these minutes for more details.
Leak Detection/Water Loss	Dustin Martindale discussed the leak detection program. – See 2021-2023 Leak Detection Presentation attached to these minutes for more details.
Cybersecurity	The Cybersecurity presentation took place during a closed session within the regular scheduled board meeting.
ADJOURNED	Inasmuch as all agenda items have been satisfied, the meeting adjourned at 2:47 P.M.

Debra K. Armstrong, Chair

Austin Ballard, Clerk

MINUTES OF THE GRANGER-HUNTER IMPROVEMENT DISTRICT BOARD MEETING

The Meeting of the Board of Trustees and a Public Hearing of the Granger-Hunter Improvement District (GHID) was held Tuesday, June 20, 2023, at 3:00 P.M. at the District office located at 2888 S. 3600 W., West Valley City, Utah.

This meeting was conducted electronically in accordance with the Utah Open and Public Meetings Act (Utah Code Ann. (1953) §§ 52-4-1 et seq.) and Chapter 7.12 of the Administrative Policy and Procedures Manual ("Electronic Meetings").

Trustees Present:

Debra Armstrong Corey Rushton Roger Nordgren Chair Trustee Trustee

Staff Members Present:

Jason Helm Todd Marti Troy Stout Michelle Ketchum Dustin Martindale Ricky Necaise Victor Narteh Justin Gallegos Austin Ballard Dakota Cambruzzi Kristy Johnson Brent Rose

Guests:

Adam Spackman Moriah Gamache Brooke Petersen Teresa Higgs General Manager/Treasurer Assistant General Manager/District Engineer Assistant General Manager/Chief Operating Officer Director of Administration Director of Water Systems Director of Wastewater Director of Engineering Director of Information Technology Controller/Clerk Human Resource Manager Executive Assistant Legal Counsel – Clyde Snow & Sessions PC

System Administrator, GHID - *Electronically* Engineer, GHID – *Electronically* Administrative Assistant, GHID – *Electronically* Customer Service, GHID – *Electronically*

A copy of the exhibits referred to in these minutes is attached and incorporated by this reference. The exhibits are also included in the official minute books maintained by Granger-Hunter Improvement District.

CALL TO ORDER	At 3:00 P.M. Debra Arm those present.	strong called the meeting to or	der and recognized all
Public Comments	Jason Helm read the public website as follows:	lic comments that were receive	ed through GHID's
	Idanely Avalos – 5682 W	⁷ Darley Ave	
	two-week notice. Althou embarrassed of not findin have allowed to happen i division supervisor's una you expect others to spea Granger-Hunter want to	d be embarrassed for quitting a gh it should be Granger-Hunter ng a solution for the hostile woo n the office. When five employ cceptable behavior and yet not k up when nothing happens. H have a liability for this person's per claim has been placed to Ut	r who should be rk environment that you yees speak up about a hing changes. How do low much longer does s actions? I am
	Mr. Helm explained that when it was received by	the Board had all received a co the District.	ppy of the comment
Approval of the May 16, 2023 Board Meeting Minutes		Board Meeting Minutes from National Meeting Minutes from Net A. Followed a second from Det :	-
	Armstrong – aye	Rushton – aye	Nordgren – aye
Conflicts of interest	There were none.		
OUR COMMUNITY			
OUR TEAM Consider Approval of Member Agency Water Conservation Funding Agreement	Water Conservation Fund the use of the funding w	I the Board to consider appro ling Agreement. Following a br within the District, Corey Rus s noted. Following a second free:	rief discussion regarding shton made a motion to
	Armstrong – aye	Rushton – aye	Nordgren – aye
OUR OPERATIONS Consider Approval of District's Property, Liability & Auto Insurance to Utah Local Governments Trust	liability and auto insu Governments Trust. Deb	e Board to consider approva- rance in the amount of \$2 ra Armstrong made a motion to second from Roger Nordgren	09,603 to Utah Local o approve the agreement
Governments Trust	Armstrong – aye	Rushton – aye	Nordgren – aye

Consider Approval of Principal Forgiveness Agreement with State of Utah Division of Drinking Water for Lead & Service Line Inventory

Consider Adoption of RESOLUTION 6-20-23.1 REPLACING THE PUBLIC ENTITY RESOLUTION FOR AUTHORIZED SIGNERS on Granger-Hunter Improvement District Zion Bank Operating & Sweep Accounts

Consider Approval of RESOLUTION 6-20-23.2 ADOPTING CERTIFIED TAX RATE FOR TAX YEAR 2023

> 2024 Property Tax Calculation & Discussion

May 2023 Review & Discuss Paid

Review & Discuss

Financial Report for

Invoice Report for May 2023 Mr. Ballard asked the Board to consider approval Principal Forgiveness Agreement with State of Utah Division of Drinking Water for Lead and Service Line Inventory. Corey Rushton made a motion to approve the agreement as noted. Following a second from Debra Armstrong, the motion passed as follows:

Armstrong – aye

Rushton – aye

Nordgren – aye

Mr. Ballard asked the Board to consider adoption of RESOLUTION 6-20-23.1 REPLACING THE PUBLIC ENTITY RESOLUTION FOR AUTHORIZED SIGNERS on the Granger-Hunter Improvement District Zions Bank operating and sweep accounts. Roger Nordgren made a motion to approve the resolution as noted. Following a second from Debra Armstrong, the motion passed as follows:

Armstrong - aye

Rushton – aye

Nordgren – aye

Mr. Ballard asked the Board to consider adoption of RESOLUTION 6-20-23.2 ADOPTING CERTIFIED TAX RATE FOR TAX YEAR 2023. Roger Nordgren made a motion to approve the resolution as noted. Following a second from Debra Armstrong, the motion passed as follows:

Armstrong - aye

Rushton – aye

Nordgren – aye

Mr. Ballard presented the 2022 year-end property tax analysis. Following a brief discussion, the Board stated the intent to raise property taxes in 2024 with a dollar amount increase of \$758,000 to pay for an increase in bonding in 2023 with an approximate rate increase of 13.6%. Roger Nordgren made a motion to approve the increase as noted. Following a second from Debra Armstrong, the motion passed as follows:

Armstrong - aye

Rushton – aye

Nordgren – aye

Mr. Ballard summarized the May 2023 Financial Report. Mr. Ballard noted that water sales are below what was expected for the budget and he will be watching the sales moving forward. – See May 2023 Financial Report attached to these minutes for details.

d Mr. Ballard discussed the May check report. The May check report totaled \$4,642,351.12 coming from five categories: infrastructure (46%), Central Valley (21%), Jordan Valley Water (12%), payroll taxes and employee benefits (11%), and other (10%). – See May 2023 Paid Invoice Report attached to these minutes for details.

Administrative Services Update	recommended that the account for the sewer a	District standardize its sew overaging adjustments causer r use in the winter time. –	Services Update. The Board ver averaging process to better ed by leaks and/or higher than - See Administrative Services
Water Maintenance Update		he water maintenance upda to these minutes for details	ate. – See Water Maintenance 5.
Wastewater Maintenance & Fleet Update	1	e wastewater maintenance a lee and Fleet Update report	and fleet report. – See the attached to these minutes for
Capital Projects Update	Todd Marti presented t Update attached to thes	he Capital Projects update. se minutes for details.	- See Capital Projects
Consider Approval of Contract Amendment to Bowen Collins & Associates for 20E: Pioneer WWPS Project	Bowen Collins & Asso of \$63,986.00. Roger N	ciates for the 20E: Pioneer	l of a contract amendment to WWPS Project in the amount approve the contract as noted. notion passed as follows:
Tioneer www.istrojeer	Armstrong – aye	Rushton – aye	Nordgren – aye
Engineering Department Update		e Engineering Department ached to these minutes for	
<u>CLOSED SESSION</u>	discuss the sale of real shares and to discuss the	property, including any for	ersonnel, devices or systems.
	Armstrong – aye	Rushton – aye	Nordgren – aye
	Manager; Troy Stout, A counsel; Justin Gallego Narteh, Director of Eng	lm, General Manager; Todo Assistant General Manager; os, Director of IT; Austin B gineering; Dustin Martinda hnson, Executive Assistant	Brent Rose, District legal allard, Controller; Victor
		session. Following a secon	end the closed session and nd from Roger Nordgren, the
	Armstrong – aye	Rushton – aye	Nordgren – aye

PROPERTY UPDATE Consider Approval of Sale of Portion of the Parcel at 1311 W 3300 S to Dominion Energy Mr. Marti asked the Board to consider approval of sale of a portion of the parcel 1311 W 3300 S to Dominion Energy for \$40,000.00. Corey Rushton made a motion to postpone the sale of parcel 1311 W 3300 S indefinitely. Following a second from Debra Armstrong, the motion passed as follows:

Armstrong – aye

Rushton – aye

Nordgren – aye

BOARD MEMBERS INPUT, REPORTS, FOLLOW-UP ITEMS OR QUESTIONS

ADJOURNED

The Board and staff discussed the possibility of a July Board meeting or cancelling the scheduled meeting. If the meeting is cancelled, it will be posted on the Public Notice Website and on the District's website.

Inasmuch as all agenda items have been satisfied, Roger Nordgren made a motion to adjourn the meeting. Following a second from Debra Armstrong, the motion passed as follows and the meeting adjourned at 5:45 P.M.

Armstrong – aye

Rushton – aye

Nordgren-aye

Debra K. Armstrong, Chair

Austin Ballard, Clerk

OUR COMMUNITY

- Jordan Valley Water Conservancy District Review
- Central Valley Water Reclamation Facility Review
- 2024 Strategic Plan Initiatives Update
- 2023 Board Meeting Schedule

JORDAN VALLEY WATER CONSERVANCY DISTRICT

Monthly Summary of Water Deliveries in Acre Feet July 2023

Municipal and Industrial (M&I) Water Deliveries

Wholesale System	This Month	Previous Year	% Change	YTD	YTD Prev Year	YTD % Change	Fiscal YTD	Fiscal YTD Prev Year	Fiscal YTD % Change
Bluffdale City	596.68	536.94	11%	1,958.40	1,927.36	2%	596.68	536.94	11%
Copperton Improvement District	0.00	11.16	-100%	0.00	11.16	-100%	0.00	11.16	-100%
Draper City	831.34	751.82	11%	2,399.08	2,360.09	2%	831.34	751.82	11%
Granger-Hunter Improvement District	2,913.28	2,982.15	-2%	10,338.30	10,798.27	-4%	2,913.28	2,982.15	-2%
Herriman City ³	1,413.23	1,192.53	19%	3,326.57	3,438.92	-3%	1,413.23	1,192.53	19%
Hexcel Corporation	95.35	81.55	17%	575.30	464.45	24%	95.35	81.55	17%
Kearns Improvement District	1,287.78	1,163.28	11%	4,099.95	4,137.08	-1%	1,287.78	1,163.28	11%
Magna Water District	66.96	69.62	-4%	474.95	467.70	2%	66.96	69.62	-4%
Midvale City	485.72	480.54	1%	1,813.80	1,450.32	25%	485.72	480.54	1%
Riverton City	714.15	615.28	16%	3,153.97	2,838.76	11%	714.15	615.28	16%
South Jordan City ³	3,152.08	2,909.91	8%	9,335.53	9,146.71	2%	3,152.08	2,909.91	8%
City of South Salt Lake	90.42	59.08	53%	742.05	563.33	32%	90.42	59.08	53%
Taylorsville-Bennion Improvement District	369.38	287.59	28%	2,773.07	2,566.26	8%	369.38	287.59	28%
Utah Div. of Fac. Const. and Mgmt.	34.61	15.84	119%	150.86	259.67	-42%	34.61	15.84	119%
WaterPro, Inc.	394.10	269.82	46%	821.01	801.31	2%	394.10	269.82	46%
City of West Jordan ³	3,627.02	3,416.19	6%	11,249.97	11,482.55	-2%	3,627.02	3,416.19	6%
White City Water Improvement District	0.00	0.00		0.00	0.00		0.00	0.00	
Willow Creek Country Club ⁶	78.09	79.88	-2%	176.17	176.77	0%	78.09	79.88	-2%
Wholesale System Subtotal	16,150.19	14,923.19	8%	53,388.99	52,890.72	1%	16,150.19	14,923.19	8%
Retail System ²	0.00	1,170.54	0%	0.00	3,952.60	0%	0.00	1,170.54	0%
Total Wholesale & Retail	16,150.19	14,923.19	8%	53,388.99	52,890.72	1%	16,150.19	14,923.19	8%
Other M&I Deliveries									
MWDSLS (Treated and Transported) ⁴	1,981.48	1,835.21	8%	4,864.35	5,394.90	-10%	1,981.48	1,835.21	8%
District Use (Non-revenue) ⁵	99.49	96.56	3%	340.41	341.06	0%	99.49	96.56	3%
Other M&I Subtotal	2,080.96	1,931.77	8%	5,204.76	5,735.96	-9%	2,080.96	1,931.77	8%
Total M&I Deliveries	18,662.17	18,025.49	4%	61,939.71	62,579.28	-1%	18,662.17	18,025.49	4%
Irrigation and Raw Water Deliveries									
Welby Jacob Water Users	5,697.23	5,852.10	-3%	13,987.02	15,063.17	-7%	5,697.23	5,852.10	-3%
Total Irrigation and Raw Water	5,697.23	5,852.10	-3%	13,987.02	15,063.17	-7%	5,697.23	5,852.10	-3%
Total Deliveries	24,359.39	23,877.59	2%	75,926.73	77,642.45	-2%	24,359.39	23,877.59	2%
two encoders to enclose the second									

¹The City of South Salt Lake contract is based on a fiscal year. All other contracts are based on a calendar year.

² Retail deliveries are finalized after billing. Preliminary estimates using AMI data are made for the month previous to today. Missing values from downed towers.

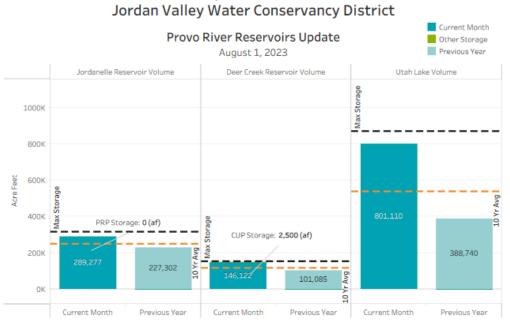
⁴ Water treated and transported for MWDSLS by JVWCD is delivered to Salt Lake City at 2100 South.

⁵ District Use (Non-revenue) includes water consumed in breaks, reservoir washing, fires, irrigation and facility potable water. ⁶ Willow Creek Country Club average annual usage is estimated at 350 acre-feet.

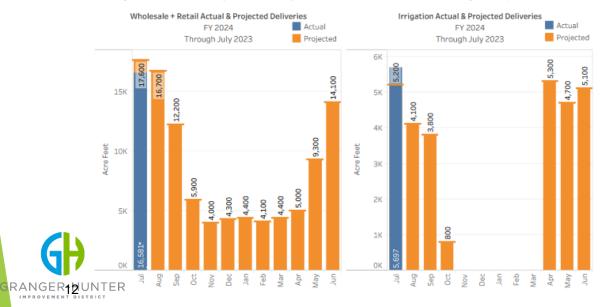
GRANGER HUNTER

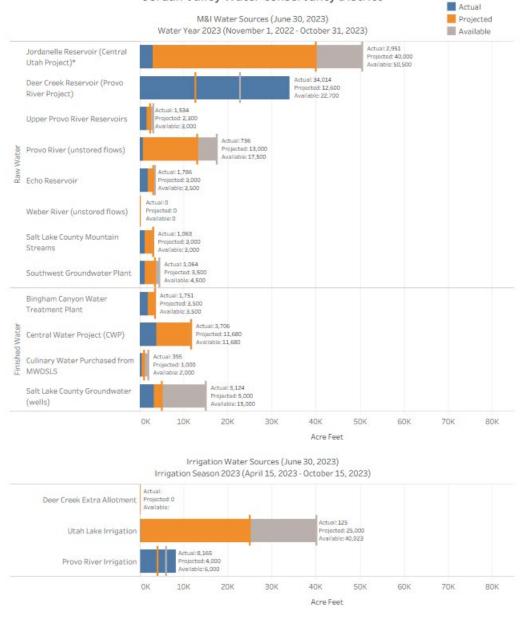
IMPROVEMENT DISTRICT

³ Contract amount is minimum purchase plus remediated water.



10 Yr Avg for Jordanelle Reservoir may not include all ten years. The available data for Jordanelle Reservoir begins with April, 2014.





*Central Utah Project may include holdover water from the previous year.

*This number is an estimate due to current technical difficulties getting the Retail delivery number. The Wholesale deliveries for July are 16,150 AF

NOTICE OF PROPOSED TAX INCREASE JORDAN VALLEY WATER CONSERVANCY DISTRICT

The JORDAN VALLEY WATER CONSERVANCY DISTRICT is proposing to increase its property tax revenue.

- The JORDAN VALLEY WATER CONSERVANCY DISTRICT tax on a \$558,000 residence would increase from \$95.75 to \$104.65, which is \$8.90 per year.

- The JORDAN VALLEY WATER CONSERVANCY DISTRICT tax on a \$558,000 business would increase from \$174.10 to \$190.28, which is \$16.18 per year.

- If the proposed budget is approved, JORDAN VALLEY WATER CONSERVANCY DISTRICT would increase its property tax budgeted revenue by 9.44% above last year's property tax budgeted revenue excluding eligible new growth.

Jordan Valley Water Conservancy District invites all concerned citizens to a public hearing where the District will explain the reasons for the proposed increase and hear public comments.

PUBLIC HEARING

Date/Time:8/9/20236:00 P.M.Location:Administration Building Board Room
8215 South 1300 West
West Jordan, Utah 84088

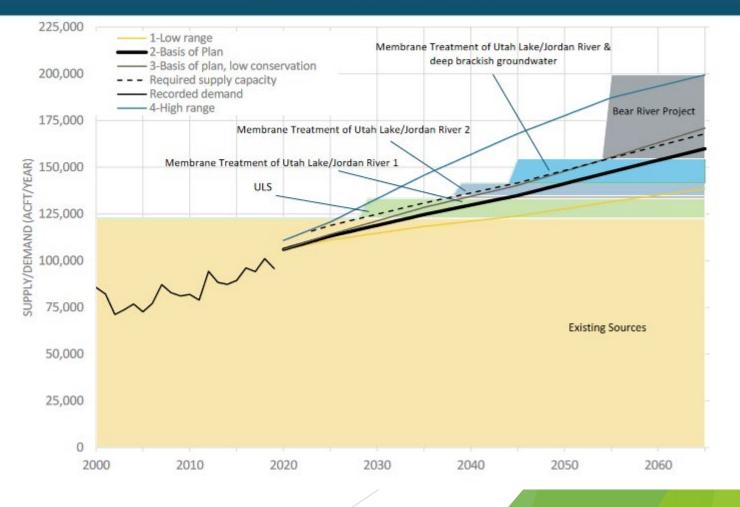
To obtain more information regarding the tax increase, citizens may contact JORDAN VALLEY WATER CONSERVANCY DISTRICT at 801-565-4300.





Public Tax Rate Hearing August 9, 2023





GRANGER14UNTER



Public Tax Rate Hearing August 9, 2023



JORDAN VALLEY'S FUNDING SOURCES

Water Rates

Property Taxes

Capital Funding



* Other funding includes interest income, retail impact fees, miscellaneous income, and Revenue Stabilization Fund transfers.

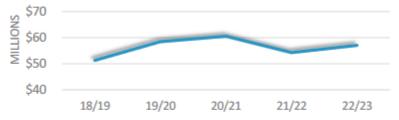


Public Tax Rate Hearing August 9, 2023



JORDAN VALLEY'S FUNDING SOURCES

Water Rates



- Annually updated average 2% to 5% increase per year projected for next 10 years
- Increasing in a steady and modest approach
- Charged per unit on volume delivered
- Cost-of-service based rates based on cost of providing water service



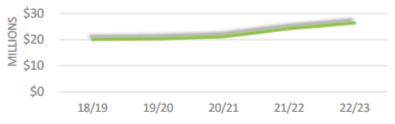
Public Tax Rate Hearing August 9, 2023



RANGER1

JORDAN VALLEY'S FUNDING SOURCES

Property Taxes



- Assessed evenly across Jordan Valley's boundaries
- Provides equity among all water users and landowners
- Supports long-term borrowing plan
- Helps fund "Public Good" of water
 - ✓ Increased property values
 - Conservation programs
 - ✓ Water quality protection
 - ✓ Endangered species protection
- ✓ Fire protection
- Flood control
- ✓ Recreation

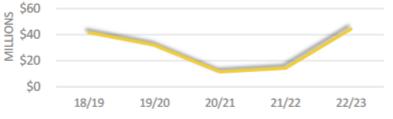


Public Tax Rate Hearing August 9, 2023



JORDAN VALLEY'S FUNDING SOURCES

Capital Funding



- Uses bonding/borrowing and PayGo Capital
- Specifically for capital needs (infrastructure, water source development, etc.)
- Spreads costs over future years and future users
- Provides up-front capital to build expensive projects



Public Tax Rate Hearing August 9, 2023



RANG

JORDAN VALLEY'S CAPITAL FUNDING PLAN

- Replacement projects funded with PayGo Capital (pay as you go)
- New infrastructure and facilities funded with bonding/borrowing
- \$326 million in capital costs over the next 5 years
- New bonds planned every 2-3 years



CAPITAL PROJECTS PLAN SUMMARY





Public Tax Rate Hearing August 9, 2023



JORDAN VALLEY'S PROPOSED PROPERTY TAX RATE INCREASE SUMMARY

- Certified tax rate of 0.000312
- Proposed tax rate of 0.000341
- Impact to Jordan Valley of \$2,292,075 increase of property tax revenue
- Impact to average homeowner or business
 - ✓ \$8.90 per year on a \$558,000 residence
 - ✓ \$16.18 per year on a \$558,000 business

CENTRAL VALLEY WATER RECLAMATION FACILITY REVIEW

Central Valley Water Reclamation Update

Central Valley Water Reclamation Facility

Monthly Cost Summary

June 30, 2023

			(0 & M Monthly	
Description	Monthly Costs	Member Entity	Capital %	Average %	Pretreatment %
Facility Operation	1,161,099	Cottonwood	15.4831%	14.9458%	4.76%
Pretreatment Field	70,469	Mt Olympus	24.9217%	25.1703%	20.77%
Entity Lab Work	4,449	Granger-Hunter	24.5831%	25.8808%	37.48%
Net Lab Costs	83,590	Kearns	11.5066%	11.2457%	3.68%
Bond Trust Payment	1,883,531	Murray	7.5104%	7.1545%	12.98%
Bond/Cash Capital 2021B	6,041,815	South Salt Lake	4.8064%	4.7841%	19.69%
Pay-as-you-go CIP	131,468	Taylorsville-Ben	11.1887%	10.8188%	0.64%
	9,376,421		100.0000%	100.0000%	100.0000%

			Mount				South Salt	Taylorsville-	
Calculation D	escription	Cottonwood	Olympus	Granger-Hunter	Kearns	Murray	Lake	Bennion	Total
Monthly flows % (Table 5)	Facility Operation	173,535.53	292,252.10	300,501.71	130,573.71	83,070.83	55,548.14	125,616.98	1,161,099.00
Directly reimbursable costs	Pretreatment Field	3,354.32	14,636.41	26,411.78	2,593.26	9,146.88	13,875.35	451.00	70,469.00
Directly reimbursable costs	Entity Lab Work	120.00	710.00	1,654.00	105.00	540.00	300.00	1,020.00	4,449.00
Monthly flows % (Table 5)	Net Lab Costs	12,493.19	21,039.85	21,633.76	9,400.28	5,980.45	3,999.03	9,043.44	83,590.00
	Total O & M	189,503.04	328,638.36	350,201.25	142,672.25	98,738.16	73,722.52	136,131.42	1,319,607.00
2021C Bond Ent	ity Draws (Do not pay)	177,600.89	285,867.57	281,983.61	131,987.94	86,149.01		128,341.42	1,091,930.44
2021B Bond Ent	ity Draws (Do not pay)	757,859.37	1,219,855.44	1,203,281.81	563,219.55	367,615.46	235,261.37	547,659.14	4,894,752.14
	Cash Entity Capital	-			-		55,132.43	-	55,132.43
Monthi	y CIP (pay-as-you-go)	20,355.32	32,764.06	32,318.91	15,127.50	9,873.77	6,318.88	14,709.55	131,467.99
2017 A & B	Bond Trust Payments	54,765.02	-	86,952.39	41,073.00	26,564.95	17,000.64	-	226,356.00
2019A	Bond Trust Payments	59,761.87	-	94,886.36	44,413.19	28,988.58	-	-	228,050.00
2020	A Loan DS Payments	78,663.73	126,617.21	124,896.90	58,460.59	38,157.34	-	56,845.23	483,641.00
	2021A Bank of Utah	19,486.87	31,366.20	30,940.04	14,482.09	9,452.51	6,049.29	14,081.99	125,858.99
2021B	Bond Trust Payments	21,104.70	33,970.27	33,508.73	15,684.42	10,237.28	6,551.51	15,251.09	136,308.00
2021C	Bond Trust Payments	111,140.83	178,892.39	176,461.83	82,596.63	53,910.98	-	80,314.35	683,317.01
Tota	Entity Bill for Month	554,781.38	732,248.49	930,166.41	414,509.67	275,923.57	164,775.27	317,333.63	3,389,738.42

Member Entity	2017A Bond %	2017B Bond %	2019A Bond %	2020A Loan %	2021A Bond %	2021B Bond %	2020C Bond %
Cottonwood	29.5575%	0.00%	26.2056%	16.2649%	15.4831%	15.4831%	16.2649%
Mt Olympus	0.00%	0.00%	0.0000%	26.1800%	24.9217%	24.9217%	26.1800%
Granger-Hunter	46.9295%	0.00%	41.6077%	25.8243%	24.5831%	24.5831%	25.8243%
Kearns	0.00%	100.00%	19.4752%	12.0876%	11.5066%	11.5066%	12.0876%
Murray	14.3375%	0.00%	12.7115%	7.8896%	7.5104%	7.5104%	7.8896%
South Salt Lake	9.1755%	0.00%	0.0000%	0.0000%	4.8064%	4.8064%	0.0000%
Taylorsville-Ben	0.00%	0.00%	0.0000%	11.7536%	11.1887%	11.1887%	11.7536%
	100.0000%	100.00%	100.0000%	100.0000%	100.0000%	100.0000%	100.0000%



Central Valley Water Reclamation Update

Table 3

Jun-2022 thru May-2023

Summary Of Loadings To The Central Valley Plant Based On Data From Previous 12 Months

ENTITY	FLOW MGD	BOD Mg/l	BOD # Per Day	TSS Mg/I	TSS # Per Day
COTTONWOOD	6.56	253.33	13,865.18	245.07	13,413.00
MOUNT OLYMPUS	13.76	213.33	24,482.05	168.97	19,390.71
GRANGER-HUNTER	13.37	245.27	27,351.47	173.35	19,331.69
KEARNS	3.33	449.20	12,481.07	371.90	10,333.22
MURRAY	3.54	250.05	7,388.83	189.21	5,590.92
SOUTH SALT LAKE	2.37	294.59	5,820.57	162.10	3,202.78
TAYLORSVILLE-BENNION	4.48	307.32	11,469.92	243.59	9,091.46
TOTALS	47.41	260.12	102,859.09	203.21	80,353.78

Table 5

Jun-2022 thru May-2023

Entities Share Of O&M Cost

ENTITY	Percent Based On Flow	Percent Based On BOD	Percent Based On TSS	Percent Of Total O&M Cost's
COTTONWOOD	3.2528%	4.5172%	7.1757%	14.9458%
MOUNT OLYMPUS	6.8205%	7.9761%	10.3737%	25.1703%
GRANGER-HUNTER	6.6278%	8.9110%	10.3421%	25.8808%
KEARNS	1.6513%	4.0663%	5.5281%	11.2457%
MURRAY	1.7562%	2.4073%	2.9910%	7.1545%
SOUTH SALT LAKE	1.1743%	1.8963%	1.7134%	4.7841%
TAYLORSVILLE-BENNION	2.2182%	3.7369%	4.8638%	10.8188%
TOTALS	23.5011%	33.5111%	42.9879%	100.0000%






2024 STRATEGIC PLAN INITIATIVES UPDATE

APPENDIX A Strategic Plan 2024

2021 - 2024 Strategic Initiatives Quarterly Objective Performance Report

2nd Quarter - April 1, 2023 to June 30, 2023

GRANGER-HUNTER







STATUS GUIDE

Objectives have been completed

Objective is on track to be completed by the original target date

Objective was delayed and is on-track to be completed by the revised target date

Objective is not on track

Object deleted or delayed by the District Board

	1) Our Community - WATER QUALITY PROTOCOLS									
No.	Initiative Description	Target Date	Revised Date	Status	Comments	Effective Utility Management*				
1	Share information on water quality annually in 3 areas.	Dec-23			The 2022 CCCR (Consumer Confidence Report) has been made available on the website.	А, В, С, Н				
2	Prepare Standard Operating Procedure on large-scale water quality boil-water order.	Dec-23			In progress.	А, В, С, Н				
3	Implement targeted flushing program yearly.	Dec-23			Dead ends are scheduled for later this year.	А, В, С, Н				
4	Implement operations plan to minimize water quality events throughout the year.	Dec-23			In progress.	А, В, С, Н, Ј				
5	Obtain funding for future water treatment at Wells No. 15 and No. 16.	Dec-23			Received a Bureau of Reclamation WaterSMART Drought Resiliency Grant for \$5 M. Applying for \$2.5 M in Emerging Contaminants funding.	А, В, С, Н				
6	Complete construction of RGWTP (Wells No. 1, 12, & 17)	Oct-23		\diamond	Construction to be completed in October 2023.	А, В, С, Н				
7	Develop operations and maintenance plan to best manage TSS and BOD concentrations.	Jul-23			Draft outline developed.	А, В, С, Н				

	2) Our Community - DISTRICT COMMUNITY AMBASSADORS PROGRAM									
No.	Initiative Description	Target Date	Revised Date	Status	Comments	Effective Utility Management*				
1	Review and update internal/external stakeholders and scope of Ambassador Training Program.	Sep-23			On track.	C, D, E, I				
2	Annual meeting held with internal and external stakeholders to review and update engagement points and community needs.	Sep-23		٢	On track.	C, D, E, I				
3	Review, update and implement customer satisfaction measures based on internal/external feedback (responsiveness rate, categorizing complaint calls).	Sep-23			On track.	C, D, E, I				
4	Annual review and update of protocols and trainings.	Sep-23			On track.	C, D, E, I				
5	Annual review and update of Training Plan.	Nov-23			On track.	C, D, E, I				
6	Annual review and update of employee satisfaction survey.	Sep-23			Development in progress	C, D, E, I				
7	Annual review and update with program adjustments based on findings and KPI data.	Dec-23			On track.	C, D, E, I				

io.	Initiative Description	Target Date	Revised Date	Status	Comments	Effective Utility Management*
1	Continue to communicate initiative with staff and conduct meetings per plan (meet quarterly).	Quarterly		٢	In progress. The Committee consists of 4 staff from the WVC area. Committee meets informally at least monthly.	C, E, I
2	Post placemaking efforts on website and social media.	Annually			On-track.	C, E, I
3	Develop ideas and protocol for implementing placemaking.	Annually			2023 events to participate in: West Fest, WVC parade, National Night Out, SpringFest, and Valentine's Day Rocky Mountain Care Center fundraiser/care package delivery.	C, E, I
4	Create criteria and topics for posting articles in WVC journal regarding water related issues/opportunities.	Semi-Annual			On-track.	C, E, I

	4) Our Te	am - TOTAL		ATION P	ACKAGE FRAMEWORK	
No.	Initiative Description	Target Date	Revised Date	Status	Comments	Effective Utility Management*
1	Perform annual review of compensation philosophy and strategy.	Dec-23			On track.	D, G
2	Validate District compensation philosophy with annual market study (KPI report).	Jul-23			External analysis complete. Internal equity analysis in process	D, G
3	Annual review and compilation of data for total compensation profiles (Stay/Exit Interview Comparison).	Sep-23			On track.	D, G
4	Annual review and update of educational materials created (local comparison data).	Sep-23			On track.	D, G
5	Annual review and update of Leader Training on Statements (including performance management system).	Sep-23			On track.	D, G
6	Annual rollout, update and delivery of total compensation statements for each employee.	Sep-23			On track.	D, G
7	Update and compile local averages for each position.	Sep-23			On track.	D, G
8	Review and update candidate statements for potential hires. 28	Sep-23			On track.	D, G

	5) Our Team	- IMPROVEI	MENT DISTR	RICT COA	LITION AND MUTUAL AID	
No.	Initiative Description	Target Date	Revised Date	Status	Comments	Effective Utility Management*
1	Determine best locations for water system emergency interconnects.	Jul-22	Dec-24		Have discussed new interconnect with Magna, moving to 2024.	B, E, G, I, J
	Develop Interlocal Agreements with TBID and Kearns ID for shared utility service. Also working with Magna to develop interlocal.	Dec-22	Jan-24		Magna Agreement update is in progress. Looking tio have fully implemented by Jan 2024. Starting in January will help with the billing transition.	F, I
	Continue to annually explore opportunities to participate in advocacy coalitions, such as those hosted by AWWA, WEF, APWA, and ChamberWest.	Dec-23		٢	Staff are involved with AWWA IMS and ChamberWest Legislative Committee.	B, E, I, J

		6) Our Tean	n - EMPLOY	EE ADVIS	ORY BOARD	
No.	Initiative Description	Target Date	Revised Date	Status	Comments	Effective Utility Management*
1	Annual review of Employee Advisory Board Structure.	Sep-23			On-track.	B, D
	Annual review and update of needed resources and create educational materials.	Sep-23		٢	On-track.	B, D
_	Continue solicitation of staff volunteers to serve on the committee.	Dec-23			On-track.	B, D
	Continue appointment of EAB per plan and announce updates to all employees.	Dec-23			On-track.	B, D
	Review and update scope, operational standards, and formalize meetings.	Sep-23		۵	On-track.	B, D

		7) Our Te	am - WATER	LOSS T	ASK FORCE	
No.	Initiative Description	Target Date	Revised Date	Status	Comments	Effective Utility Management*
1	Implentation of Metering Compliance Plan with specific data collection and billing procedures. Complete annual update.	Dec-23			On-track.	B, F, H, I, J
2	Implementation of Meter Maintenance Plan that includes routine calibration processes and meter replacements.	Dec-23			On-track.	B, F, H, I, J
3	Track four-year span of water loss rate metrics and key performance indicators with annual targets.	Dec-23			On-track.	B, F, H, I, J
4	Implement Leakage Mitigation Plan.	Dec-23			On-track.	B, F, H, I, J
5	Establish System Pressure Management Plan including analysis, cost assessments, recommendations, and implementation.	Nov-23			Additional operational data required from advanced metering infrastructure (AMI) entity is anticipated to support this initiative.	B, F, H, I, J
6	Implementation of Unauthorized Connections Identification Plan.	Dec-23			On-track.	B, F, H, I, J
7	Annual implementation of Water Loss Task Force Plan with focus on Company wide collaboration, accuracy, correction, continual evaluation of methods for reduction, minimization and tracking.	Dec-23		٢	On-track.	B, F, H, I, J

	Annual implementation of District Water Loss Legislation Management Plan.	Dec-23		On-track.	B, F, H, I, J
9	Develop Inflow & Infiltration Management Plan.	Oct-23	\diamond	Draft outline developed. Data collection underway.	B, F, H, I, J

	8) Our Opera	tions - WAT	ER STORAG	E AND T	ANK FARM INTEGRATION	
No.	Initiative Description	Target Date	Revised Date	Status	Comments	Effective Utility Management*
1	Purchase east 5 MG reservoir from JVWCD.	Mar-21	Oct-22		Purchase is complete.	В, Н, Ј
2	Complete construction of Pump Station/Piping Improvements at Tank Farm site at 4800 W. 4500 S.	Dec-22	May-24		Construction has begun, approximately 20% complete.	В, Н, Ј
3	Monitor for opportunities to construct additional Zone 4 pipelines to accommodate additional storage at Tank Farm.	Dec-23			Ongoing.	В, Н, Ј
4	Adapt system operation based on supply and demand in a way to minimize peak day and peak hour factors, and fully utilize JVWCD contract.	Dec-23			Wells were run last weeks of July, beginning of August. Analyzing remainder of year for JVWCD contract now.	В, Н, Ј
5	Obtain a parcel for construction of the new 3 MG Zone 1 Reservoir near 4700 South and 6400 West.	Jun-22	23-Oct	\diamond	Working on updated appraisal with new developer.	В, Н, Ј

	9) Our To	eam - SAFET	FY AND EM	ERGENCY	PLANNING UPDATES	
No.	Initiative Description	Target Date	Revised Date	Status	Comments	Effective Utility Management*
1	Perform Annual Emergency Response and Safety Plan assessments, modifications, and updates.	Dec-23			On track.	B, D, G, I
2	Conduct Annual Facility Assessments with Workplace Protocol updates for prevention of the spread of infectious disease.	Dec-23			On track.	B, D, G, I
	Annual Update of Safety and Emergency Response Plans with focus on training and proper inventory supplies.	Dec-23			On track.	B, D, G, I

4	Maintain a recordable incident rate of 3.0 or less.	Dec-23		On track.	B, D, G, I


	10) Our Operatio	ns - TEN-YEA	R CAPITAL	IMPROVI	EMENTS AND FINANCIAL PLAN	
No.	Initiative Description	Target Date	Revised Date	Status	Comments	Effective Utility Management*
1	Annual update of Master Plans for both Water and Wastewater Systems.	Dec-23			Update for 2023 complete.	B, E, F, H
2	Annual update of 10-year Financial Plan to determine annual revenue requirements.	Dec-23			70% complete, working on 2024 budget.	B, E, F, H
3	Annual update of 10-year Capital Improvement and Infrastructure Maintenance Plan.	Dec-23			Update for 2023 complete.	B, E, F, H

Ten Attributes Key:

EFFECTIVE UTILITY MANAGEMENT (EUM)*

No. Initiative Description

1	Product Quality	А
2	Operational Optimization	В
3	Customer Satisfaction	С
4	Employee and Leadership Development	D
5	Stakeholder Understanding and Support	E
6	Financial Viability	F
7	Enterprise Resiliency	G
8	Infrastructure Strategy and Performance	н
9	Community Sustainability	1
10	Water Resource Sustainability	J



2021 - 2024 Strategic Initiatives Quarterly Key Performance Indicators

2nd Quarter - April 1, 2023 to June 30, 2023



			ATER QUALITY PROTOCOLS	
No.	Indicator Description	Status	Comments	Effective Utility Management*
	Key Performance Indicator - 1 Maintain average source iron levels below recommended limit - 0.1 mg/L.		Testing to be performed in Q3.	А, В, С, Е, Н
	Key Performance Indicator - 2 Begin to reduce average source manganese levels to below recommended limit - 0.03 mg/L by 2024.		Testing to be performed in Q3.	A, B, C, E, H
	Key Performance Indicator - 3 Begin to reduce average source ammonia levels to below recommended limit - 0.2 mg-N/L by 2024.	۵	Testing to be performed in Q3.	А, В, С, Е, Н
	Key Performance Indicator - 4 Reduce water quality complaints to below 350 per year by 2024.		51 complaints in 2023 to-date.	A, B, C, E, H
5	Key Performance Indicator - 5 Share water quality information three times per year in different areas (social media, website, mailers).		In progress.	A, B, C, E, H
	Key Performance Indicator - 6 Maintain TSS and BOD rolling 12-month averages below 275 mg/l and 225 mg/l respectively with a combined total of 500 mg/l.		On track.	A, B, C, E, H

No.	Indicator Description	Status	Comments	Effective Utility Management*
	Key Performance Indicator - 1 Quantify the complaint rates of customer service vs core utility service complaints. Initially using available data to benchmark then looking at progression of data over the course of the program.	6	Historically not tracked internally - will be working with new supervisor to implement and research metric for 2023	C, D, E, I
	Key Performance Indicator - 2 Quantify employee satisfaction based on survey data regarding employment, interaction with the public, policy and procedures, etc.	٢	Utilizing engagement survey data on overall org satisfaction, year over year. 2023 Engagement Survey in development	C, D, E, I
	Key Performance Indicator - 3 Yes/No - Do we identify stakeholders, conduct outreach, and actively consider input and ongoing improvements to the program?		On track for 2023.	C, D, E, I

۱o.	Indicator Description	Status	Comments	Effective Utility Management*
1	Key Performance Indicator - 1 Two to three ideas per year from committee involving GHID in community placemaking.		The committee has followed through on ideas presented: West Fest, WVC parade, WVC National Night Out, Spring Fest, and Fundraiser/care packages. Building "A" commemoration still outstanding.	C, E, I
2	Key Performance Indicator - 2 Semi-annual placemaking articles posted on website.		On track for 2023.	C, E, I
3	Key Performance Indicator - 3 Semi-annual articles/postings on social media and/or West Valley City journal.		On track for 2023.	C, E, I

	4) Our Team - TOTAL COMPENSATION PACKAGE FRAMEWORK				
No.	Initiative Description	Status	Comments	Effective Utility Management*	
1	Key Performance Indicator - 1 Evaluate salary competitiveness relative to market rate on an annual basis.	۵	2023 Evaluation in progress - slated to be completed end of Q2	D, G	
2	Key Performance Indicator - 2 Turnover rate comparison over time.	۵	Continued decrease in turnover trends	D, G	
	Key Performance Indicator - 3 Stay and Exit Interview data comparison prior to and annually after rollout of framework.	٢	Years 1 and 2 Complete.	D, G	

5) Our Team - IMPROVEMENT DISTRICT COALITION AND MUTUAL AID					
No.	Initiative Description	Status	Comments	Effective Utility Management*	
	Key Performance Indicator - 1 Hold bi-yearly meetings with neighboring 3 Improvement Districts.		On track.	B, D, E, I	
	Key Performance Indicator - 2 Maintain at least 1 emergency interconnect per water pressure zone (5 total).		Currently have three interconnects, 2 with Kearns and 1 with TBID. Looking for oportunity with Magna.	B, D, E, I	
	Key Performance Indicator - 3 Maintain updated Interlocal Agreements for shared utility service with 3 neighboring entities, verified or updated annually.		Updating Magna Water District Agreement.	B, D, E, I	

	6) Our Team - EMPLOYEE ADVISORY BOARD				
No.	Indicator Description	Status	Comments	Effective Utility Management*	
	Key Performance Indicator - 1 Quantified employee satisfaction based on survey data regarding employment, interaction with the public, policy and procedures, etc.	٢	On track.	B, D	

No.	Indicator Description	Status	Comments	Effective Utility Management*
1	Key Performance Indicator - 1 Metering data collection and billing process compliance with established plan procedures and rate tracking of reporting safeguards.	٠	On-track.	B, F, H, I, J
2	Key Performance Indicator - 2 100% Compliance with Meter Maintenance Plan, including routine calibration and unit output verification, routine adaptation and update to Plan, and implementation.		On-track.	B, F, H, I, J
3	Key Performance Indicator - 3 Complete annual analysis and update of target metrics identified in the Four- Year Target Metric Plan including water loss rate with supporting benchmarks and performance indicators.	٢	On-track.	B, F, H, I, J
4	Key Performance Indicator - 4 Perform routine leak detection analysis of entire system on established completion interval with update of Mitigation Plan.		2023 Leak Detection Project completed.	B, F, H, I, J
5	Key Performance Indicator - 5 Conduct routine system pressure management analysis, review, and recommendation development in line with established plan.		On-track.	B, F, H, I, J
6	Key Performance Indicator - 6 Conduct 100% of annual unauthorized connections assessments as outlined and in accordance to the Identification Plan.		On-track.	B, F, H, I, J
7	Key Performance Indicator - 7 Conduct and implement 100% of Water Loss Task Force Outline and Plan established annual tasks.		On-track.	B, F, H, I, J
8	Key Performance Indicator - 8 Perform Legislation Management activities in line with established plan and with focus on emerging issues to enhance legislative and community support for water loss based legislation each calendar year.		On-track.	B, F, H, I, J

J Keyre	Performance Indicator - 9	On-track.	B, F, H, I, J
Perfor	orm and complete 2022 planned collection system lining project with		
data co	collection pre and post project.		

	8) Our Operations - WATER STORAGE AND TANK FARM INTEGRATION										
No.	Initiative Description	Status	Status Comments								
	Key Performance Indicator - 1 Ensure peak day factor remains below 3-year average (2.3).		2022: 2.07 2021: 2.01	B, F, H, G							
	Key Performance Indicator - 2 Ensure peak hour factor remains below 3-year average (3.4).		2022: 2.72 2021: 2.8	B, F, H, G							
3	Key Performance Indicator - 3 Utilize 105% or less of the JVWCD Contract Annually.		Used 10,950 ac-ft so far in 2023.	B, F, H, G							

9) Our Team - SAFETY AND EMERGENCY PLANNING UPDATES

No.	Initiative Description	Status	Comments	Effective Utility Management*
1	Key Performance Indicator - 1 Maintain a recordable incident rate of 3.0 or less.		On-track.	B, D, G, I
2	Key Performance Indicator - 2 Maintain a preventable vehicle incident rate of 5.0 or less.		On-track.	B, D, G, I
	Key Performance Indicator - 3 Annual update of Safety and Emergency Plans compliance.		On-track.	B, D, G, I

	10) Our Operations - 10-YE	AR CAPITA	L IMPROVEMENT AND FINANCIAL PLAN	
No.	Initiative Description	Status	Comments	Effective Utility Management*
	Key Performance Indicator - 1 Annually update the 10-year Financial Plan.		In progress, 70% complete.	F, G, H
	Key Performance Indicator - 2 Annually update the 10-year Capital Improvement/Infrastructure Management Plan.	٢	Complete for 2023.	F, G, H
	Key Performance Indicator - 3 Evaluate net revenues required to adequately fund capital improvements and future bond issuances.		In progress, 70% complete.	F, G, H
	Key Performance Indicator - 4 Evaluate debt to equity ratio.		Currently 0.08, will be 0.17 when full \$20M SRF loan is drawn. GHID currently uses \$0.08 of debt financing for every \$1.00 in equity financing.	F, G, H

Ten Attributes Key:

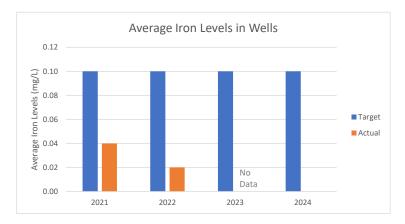
EFFECTIVE UTILITY MANAGEMENT (EUM)*

No.	Initiative Description
1	Product Quality
2	Operational Optimization
3	Customer Satisfaction
4	Employee and Leadership Development
5	Stakeholder Understanding and Support
6	Financial Viability
7	Enterprise Resiliency
8	Infrastructure Strategy and Performance
9	Community Sustainability
10	Water Resource Sustainability

1) Our Community - WATER QUALITY PROTOCOLS

Key Performance Indicator - 1

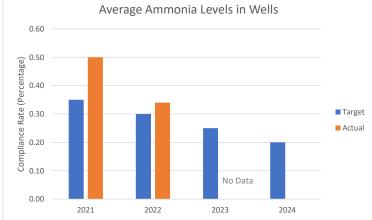
Maintain average source iron levels below recommended limit - 0.1 mg/L.



Key Performance Indicator - 3

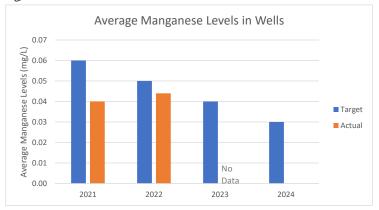
Reduce average source ammonia levels to below recommended limit - 0.02 mg-



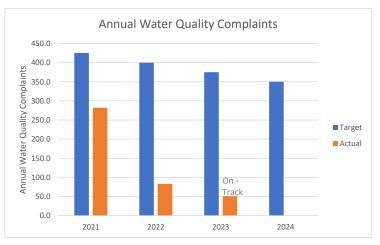


Key Performance Indicator - 2

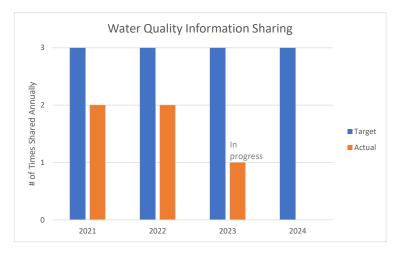
Reduce average source manganese levels to below recommended limit - 0.015 mg/L.



Key Performance Indicator - 4 Reduce water quality complaints to below 350 per year.



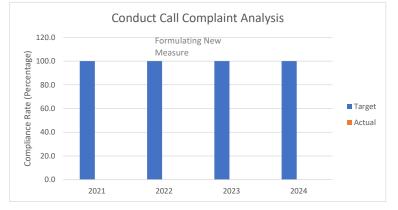
Share water quality information three times per year in different areas (social media, website, mailers).



2) Our Community - DISTRICT COMMUNITY AMBASSADORS PROGRAM

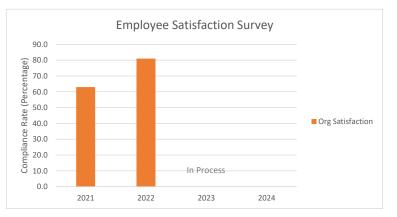
Key Performance Indicator - 1

Quantify the complaint rates of customer service vs core utility service complaints. Initially using available data to benchmark then looking at progression of data over the course of the program.

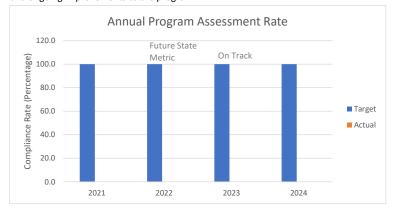


Key Performance Indicator - 2

Quantify employee satisfaction based on survey data regarding employment, interaction with the public, policy and procedures, etc.



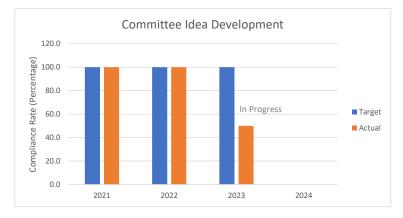
Key Performance Indicator - 3 Annually identify stakeholders, conduct outreach, and actively consider input and ongoing improvements to the program.



3) Our Community - DISTRICT HISTORICAL PLACEMAKING EFFORTS

Key Performance Indicator - 1

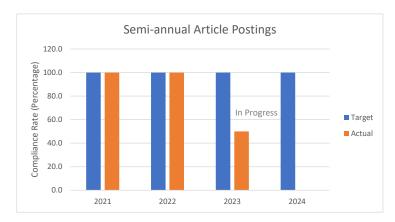
Two to three ideas per year from committee involving GHID in community placemaking.



Key Performance Indicator - 2 Annual placemaking efforts posted on website and social media.



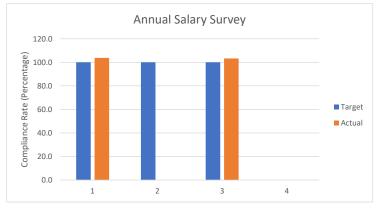
Semi-annual articles/postings on social media and/or West Valley City journal.



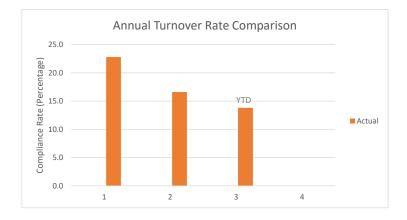
4) Our Community - TOTAL COMPENSATION FRAMEWORK

Key Performance Indicator - 1

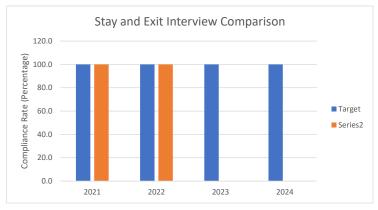
Evaluate salary competitiveness relative to market rate on an annual basis. Goal to be 100% of market



Key Performance Indicator - 2 Turnover rate comparison year over year



Stay and Exit Interview data comparison prior to and annually after rollout of framework.



5) Our Team - IMPROVEMENT DISTRICT COALITION AND MUTUAL AID

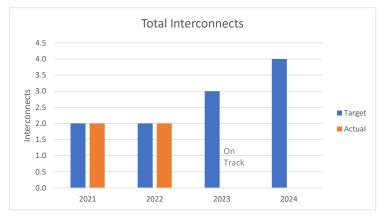
Key Performance Indicator - 1

Hold bi-yearly meetings with neighboring 3 Improvement Districts.

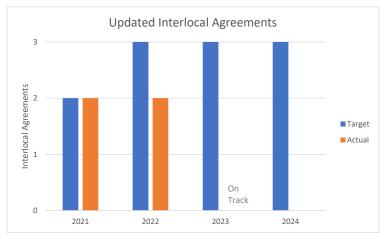


Key Performance Indicator - 2

Maintain at least 1 emergency interconnect per water pressure zone (5 total).



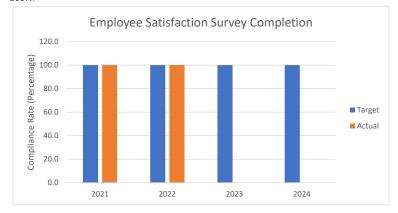
Maintain updated Interlocal Agreements with 3 neighboring entities.



6) Our Team - EMPLOYEE ADVISORY BOARD

Key Performance Indicator - 1

Quantified employee satisfaction based on survey data regarding employment, interaction with the public, policy and procedures ... etc. Survey Complete = 100%.



7) Our Community - WATER LOSS TASK FORCE

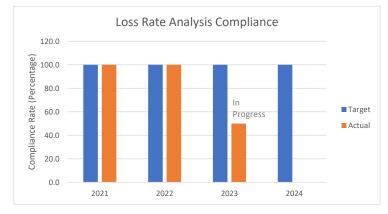
Key Performance Indicator - 1

Meter data collection and billing process compliance with established plan procedures and rate tracking of reporting safeguards.



Key Performance Indicator - 3

Complete annual analysis and update of four-year target metrics identified in the Four-Year Target Metric Plan including water loss rate with supporting benchmarks and performance indicators.



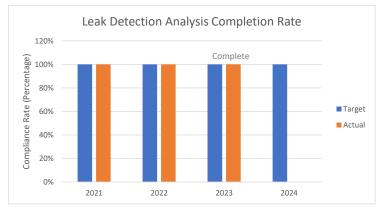
Key Performance Indicator - 2

100% Compliance with Meter Maintenance Plan, including routine calibration and unit output verification, routine adaptation and update to Plan, and implementation.

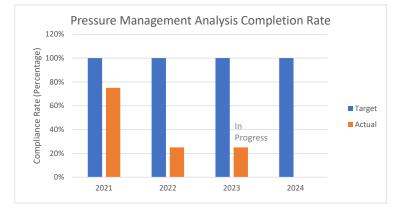


Key Performance Indicator - 4

Perform routine leak detection analysis of entire system on established completion interval with update of Mitigation Plan.

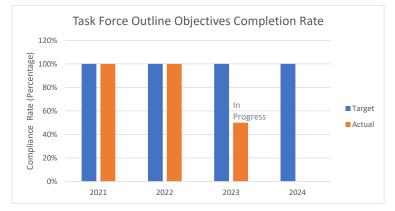


Conduct routine system pressure management analysis, review, and recommendation development in line with established plan.



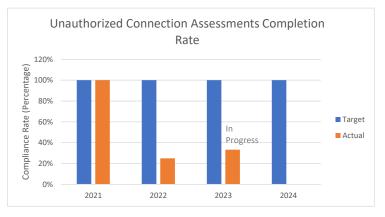
Key Performance Indicator - 7 Conduct and implement 100% of Water Loss Task Force Outline and Plan

established annual tasks.



Key Performance Indicator - 6

Conduct 100% of annual unauthorized connections assessments as outlined and in accordance to the Identification Plan.

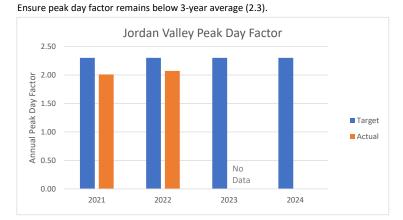


Key Performance Indicator - 8

Perform Legislation Management activities in line with established plan and with focus on emerging issues to enhance legislative and community support for water loss based legislation each calendar year.



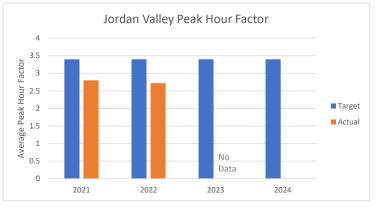
8) Our Operations - WATER STORAGE AND TANK FARM INTEGRATION



Key Performance Indicator - 1

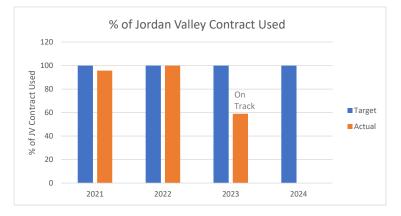
Key Performance Indicator - 2





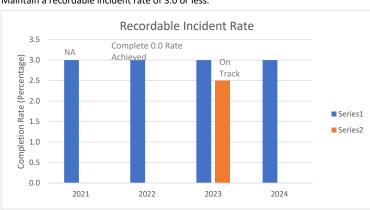
Key Performance Indicator - 3

Utilize 105% or less of the JVWCD contract annually.



9) Our Team - SAFETY AND EMERGENCY PLANNING UPDATES

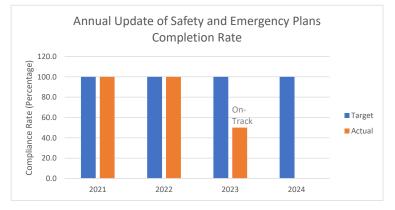
Key Performance Indicator - 1



Maintain a recordable incident rate of 3.0 or less.

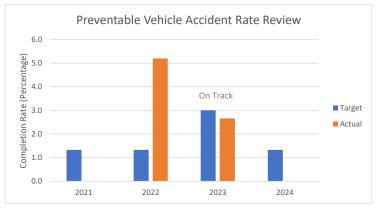
Key Performance Indicator - 3

Annual update of Safety and Emergency Plans compliance.



Key Performance Indicator - 2

Annual review of Preventable Vehicle Accident rate target.



10) Our Operations - TEN-YEAR CAPITAL IMPROVEMENTS AND FINANCIAL PLAN

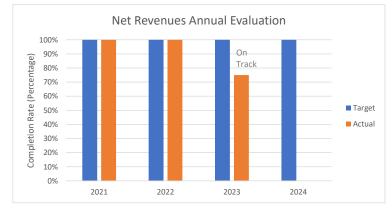
Key Performance Indicator - 1

Annually update the 10-year Financial Plan.



Key Performance Indicator - 3

Evaluate net revenues required to adequately fund capital improvements and future bond issuances.

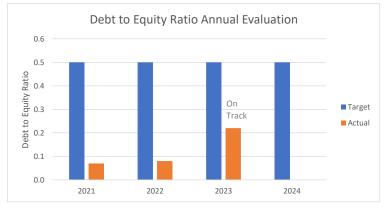


Key Performance Indicator - 2

Annually update the 10-year Capital Improvement/Infrastructure Maintenance Plan.



Key Performance Indicator - 4 Evaluate debt to equity ratio.



2023 BOARD MEETING SCHEDULE

2023 Board Meeting Schedule

- January 24 3:00 p.m.
- February 21 3:00 p.m.
- March 21 3:00 p.m.
- April 18 3:00 p.m.
- May 16 3:00 p.m.
- June 20 Strategic Planning Mtg. 8:00 a.m. / Board Mtg. 3:00 p.m.
- July 18 3:00 p.m. meeting will be held if needed
- August 15 3:00 p.m.
- September 19 3:00 p.m.
- October 17 3:00 p.m.
- November 14 Board Mtg. 5:00 / Public Hearing 6:00 p.m.
- December 12 3:00 p.m.



• Administrative Handbook Ch. 6 -Procurement Policy Revision

CHAPTER 6

PROCUREMENT POLICY

PART 1: GENERAL PROVISIONS

6.1.1 SCOPE

The Utah Association of Special Districts (UASD) has prepared a comprehensive document entitled "Purchasing Policy and Procedures" (the "UASD Purchasing Policy"), which will be updated from time-to-time and is located on the UASD website. The UASD Purchasing Policy, as constituted from time-to-time, shall be and is the official Purchasing Policy of the District, automatically including future amendments and modifications made by UASD to the UASD Purchasing Policy and that, subject to the exceptions listed in this chapter, the entire UASD Purchasing Policy is adopted by reference as the District's rules respecting procurements of every type and description.

6.1.2 BUDGET EXPENDITURES - BOARD OF TRUSTEES APPROVAL

No purchase shall be made and no encumbrance shall be incurred unless funds sufficient to cover the purchase or encumbrance have been budgeted and are available within the approved budget or unless the Board approves the purchase or encumbrance.

6.1.3 RESPONSIBILITY FOR BUDGETARY COMPLIANCE

The General Manager is the authorized officer charged with the responsibility of staying within the department budgets and authorizing no expenditures in excess of those budgets as required by the Utah Fiscal Procedures Act for Special Districts.

6.1.4 STATE CODE PROVISIONS

The District is a Local Public Procurement Unit as defined under the Utah Procurement Code, and as such, District purchases shall be made in accordance with applicable sections of the Procurement Code, the UASD Purchasing Policy and this chapter.

6.1.5 EXCEPTIONS TO THE UASD PURCHASING POLICY

The UASD Purchasing Policy, as the official rules of the District, shall be and hereby is modified as follows:

A. <u>I. A. Policy:</u> This shall be known as the Granger-Hunter Improvement District (the "District") Purchasing Policy.

B. II.C. Procurement Officer: The General Manager shall be the District's Procurement Officer and other employees of the District may act as procurement Officers as authorized and delegated by the Board and/or the Procurement Officer.

C. III.G.1. Disposal of Surplus Property: Surplus property having a salvage value estimated to be \$50,000 or less may be disposed of in a commercially reasonable manner as the procurement officer sees fit, with all proceeds of the disposal to be the property of the District. Surplus property with a salvage value estimated to be in excess of \$50,000 may not be disposed of until the Board has declared the property to be surplus, after which it may be disposed of for the benefit of the District in a commercially reasonable manner as directed by the Board. This requirement shall not apply when the surplus property, such as a vehicle or equipment, is being "traded in" on the purchase of substitute property, provided that the acquisition of the substitute property is in conformance with the requirements of this Policy.

C. III.G.1. <u>Disposal of Surplus Personal Property</u>:

(a) <u>General</u>. It is the purpose of the Board to provide for the manner of disposal of personal property held by the District. For purposes of this section, the term "personal property" shall mean all property of the District that is not real property.

(b) <u>Disposal of Personal Property</u>. Personal property having a salvage value estimated to be \$50,000 or less may be disposed of in a commercially reasonable manner as the procurement officer sees fit, with all proceeds of the disposal to be the property of the District. Surplus property with a salvage value estimated to be in excess of \$50,000 may not be disposed of until the Board has declared the property to be surplus, after which it may be disposed of for the benefit of the District in a commercially reasonable manner as directed by the Board. This requirement shall not apply when the surplus property, such as a vehicle or equipment, is being "traded in" on the purchase of substitute property, provided that the acquisition of the substitute property is in conformance with the requirements of this Policy. The procurement officer shall manage and control the disposition of any District person property.

- 2. Disposal of Surplus Real Property:
 - (a) <u>General</u>.

(1) It is the purpose of the Board to provide for the manner of disposal of real property held by the District. The procurement officer shall manage and control the disposition of any District real property, but no dispositions of real property shall be final without the approval of the District's Board.

(2) The procurement officer shall provide a written memorandum to the Board recommending that a particular parcel of real property be declared surplus, setting forth the factors upon which the recommendation is based, and outlining the manner and method by which the disposition is proposed to be made. (b) <u>Definitions</u>. For the purposes of this section, the following definitions

apply:

(1) "Disposal " or "Disposition" means, as applied to District real property, the transfer of real property, or any interest therein as enumerated herein, by any lawful means including, without limitation: (i) sale; (ii) exchange; (iii) purchase option; or (iv) lease.

(2) "Full and adequate consideration" means the consideration received in connection with the transfer of District real property that is at least reasonably proximate to the real property's fair market value as determined by an appraisal prepared by a certified MAI appraiser or by a market opinion or other commercially reasonable method of valuation when such a method would be more cost effective depending on the size, nature, estimated value, and current market conditions of the property. Such consideration may be other than monetary, subject to and consistent with applicable law.

(3) "Improvements" mean buildings and other structures permanently affixed to real property.

(4) "Public hearing" means a duly noticed public hearing convened by the Board at any special or regularly scheduled meeting of the Board, at which all persons interested in the hearing's subject may appear and be heard.

(5) "Real property" means land and all improvements permanently

affixed thereon.

(6) "Significant parcel of real property" means:

(A)in connection with a disposition involving the sale, exchange or option of real property, real property valued in excess of Fifty thousand dollars (\$50,000); and

(B) in connection with a disposition involving the lease of real property: (i) property valued in excess of Fifty thousand dollars (\$50,000); (ii) a lease term in excess of 20 years; or (iii) leases of real property below the real property's fair market lease value.

(7) "Surplus real property" means real property that is no longer needed by the District in connection with the operation of the District and/or for the performance of its duties, as determined by the procurement officer; except that if the real property is determined to be a significant parcel of real property, then the determination of whether a parcel of District property is surplus shall be determined by the board upon recommendation of the procurement officer.

(c) <u>Disposal of Surplus Real Property - Interests</u>. The following interests in real property shall be disposed of in accordance with the provisions of this chapter: (i) fee interests; (ii) easement interests; and (iii) leasehold interests, subject to the provisions set forth in Section III. G.2.(d) below.

(d) Disposal of Real Property.

(1) <u>Disposition of Real Property - General</u>. Subject to the conditions set forth herein, the procurement officer shall have discretion over the disposition and manner of disposition of real property in accordance with the best interests of the District and its citizens.

(2) <u>Manner of Disposition</u>. The procurement officer may dispose of the real property by sealed bid, public auction, or through the use of a real estate broker, leasing agent or other qualified individual authorized by the procurement officer.

(3) <u>Consideration</u>. Dispositions shall not be for less than full and adequate consideration, unless otherwise permitted by applicable law.

(4) <u>Disposition of a Significant Parcel of Real Property; Other</u> <u>Dispositions</u>. The consideration of any proposed disposition (including lease) of a significant parcel of real property shall require a public hearing, subject to the provisions of Subsection (2)(e) below. Notice of the public hearing shall be published in conformance with applicable law and contain the date, time and place of the hearing, a statement that the purpose of the hearing is to consider the disposition of District real property, and a description of the real property or the interest therein to be disposed of or leased.

(5) <u>Approval of Dispositions – Board; Procurement Officer</u>. The final decision with respect to the disposition of any District real property shall be at the discretion of the Board, and the disposition and terms thereof shall be subject to the Board's final approval.

(e) Exceptions to Certain Requirements. The requirements of Subsections (2)(d)(2) and (4) above do not apply in the case of the disposition of real property or any interest therein: (i) to the United States, the State of Utah, a county, a city, a school district, or any special district within the State that has a use for the property; (ii) to an abutting property owner when the procurement officer determines that the particular parcel is probably incapable of being developed independently or when the property can only be put to its highest and best use when aggregated with the abutter's property because of its size, shape, topography, or other restriction; or (iii) to the original grantor of the parcel of real property which is the subject of the disposition. In the event of disposition under any of the foregoing circumstances, the real property may be disposed of through a negotiated private sale, at the discretion of the procurement officer and the Board.

D. <u>V.A.2. Small Purchase Thresholds:</u> Small Purchase thresholds are as follows:

a.

- The "Individual Procurement Threshold" is a maximum amount of \$2,000 for a procurement item.
- b. The "Single Procurement Aggregate Threshold" is a maximum of \$10,000 for multiple procurement items purchased from one source at one time; and

- c. The annual cumulative threshold from the same source is a maximum amount of \$100,000.
- E. V.D. Quotes for Small Purchases between \$2,001 and \$50,000
 - 1. From \$2,001 to \$10,000: For procurement items(s) other than architectural and engineering services, other professional or consulting services, or construction, where the cost is greater than \$2,000 up to a maximum of \$10,000, the District will obtain at least two price quotations based on minimum specifications and may purchase the procurement item from the vendor offering the lowest quote or best value that meets the specifications.
 - 2. Above \$10,000 to \$50,000: For such procurement item(s) costing more than \$10,000, up to a maximum of \$50,000, the District will obtain at least two competitive quotes that include minimum specifications and may purchase the procurement item(s) from the responsible vendor offering the lowest quote that meets the specifications.
 - <u>3.</u> Above \$50,000: For procurement item(s) costing more than \$50,000, the District will conduct an invitation for bids or other procurement process outlined in the Procurement Code.

6.1.6 CAPITALIZATION VERSUS EXPENSE

The purchase of fixed assets for \$10,000 or more will be capitalized and included on the District's balance sheet. These purchases will include, but are not limited to:

LAND: Including acquisition costs.

BUILDINGS: Permanent structures to house persons and property.

IMPROVEMENTS OTHER THAN BUILDINGS: Permanent improvements, other than buildings, which add value to the land

OTHER ASSETS such as:

- Office Furniture and Equipment.
- Machinery and Equipment.
- Automobiles and Trucks.
- Construction Work in Progress.

The purchase of fixed assets for less than \$10,000 shall be expended from the District's Operation and Maintenance budget.

Other expenditures, for \$10,000 or more, which provide a significant increase in future service potential of a fixed asset shall also be capitalized as part of the existing asset. To meet the criteria for a capital expenditure, the purchase should extend the useful life of an asset, increase the quantity of service provided by an asset, or increase the quality of service provided by an asset.

Capital expenditures may include the following:

- Additions enlargements, expansions or extensions of existing assets.
- Replacements and Improvements.
- Rearrangement and Relocation.

Expenditures for normal repairs and maintenance shall not be considered capital expenditures.

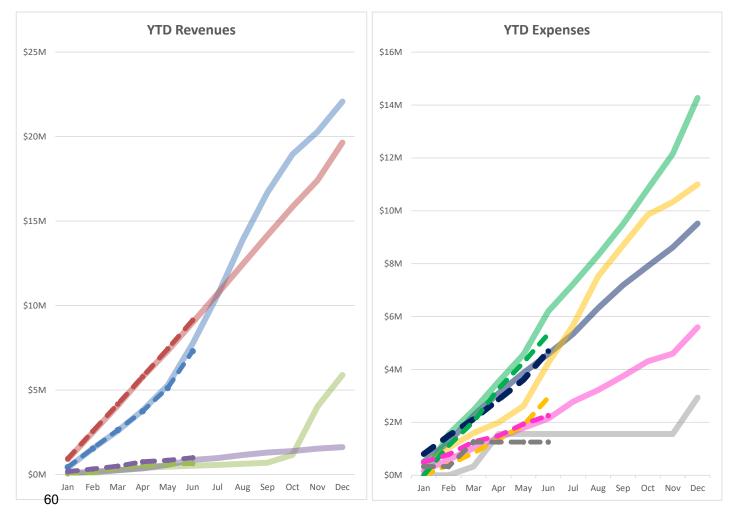
OUR OPERATIONS

- June & July 2023 Financial Report
- June & July 2023 Paid Invoice Report
- Administrative Services Update
- Water Maintenance Update
- Wastewater Maintenance & Fleet
 Update
- Capital Projects Update
- Engineering Department Update



UNAUDITED STATEMENT

REVENUES	Key		Jun 2023		YTD 2023		Budget 2023	% of Budget
Water Sales		\$	2,180,409	\$	7,303,503	\$	22,073,000	33.1%
Sewer Service Charges			1,696,750		9,133,834		19,649,000	46.5%
Property Taxes			52,794		658,828		5,894,660	11.2%
Other			148,566	_	993,833		1,623,000	61.2%
Total Revenue		_	4,078,519	_	18,089,998		49,239,660	36.7%
EXPENSES								
Payroll and Benefits			1,086,365		4,697,208		9,518,441	49.3%
Water Purchases			1,043,061		2,936,743		10,997,903	26.7%
Central Valley			1,072,110		5,339,616		14,267,836	37.4%
O&M & Admin			298,037		2,148,746		5,595,810	38.4%
Debt Service			22,827		1,364,282		2,934,538	46.5%
Total Expenses		_	3,522,400	_	16,486,595	_	43,314,528	38.1%
CAPITAL								
Infrastructure			1,511,521		6,600,119		43,872,000	15.0%
Vehicles & Equipment			29		141,623		1,498,150	9.5%
Total Capital		_	1,511,550	_	6,741,742	_	45,370,150	1 4.9 %
NET REVENUES		\$	(955,431)	\$	(5,138,339)	\$	(39,445,018)	13.0%
Add back Infrastructure			1,511,521		6,600,119		43,872,000	15.0%
ADJ NET REVENUES		\$	556,090	\$	1,461,780	\$	4,426,982	33.0%





REVENUES - UNAUDITED

			Amended					
	Jun	YTD	Budget	% of	Jun	YTD	Budget	% of
BEVENUES	2022	2022	2022	Budget	2023	2023	2023	Budget
REVENUES								
Operating Revenues:								
Water Sales	\$ 1,795,653	\$ 6,355,050	\$ 21,276,000	29.9%	\$ 2,180,409	\$ 7,303,503	\$ 22,073,000	33.1%
Sewer Service Charges	1,108,905	5,746,642	13,779,000	41.7%	1,170,240	5,984,085	13,439,000	44.5%
Central Valley Assessmt	227,206	1,357,915	2,700,000	50.3%	526,510	3,149,749	6,210,000	50.7%
Engineering Fees	10,550	63,370	7,000	905.3%	(375) 20,475	125,000	16.4%
Connection fees	20,350	40,953	40,000	1 02.4%	848	(1,240) 82,000	-1.5%
Inspection	14,525	71,090	55,000	129.3%	4,725	33,572	85,000	39.5%
Delinquent/Turn-on Fees	5,340	27,525	35,000	78.6%	4,027	37,152	60,000	61.9%
Waterwise Customer Reven	u -	-	-	0.0%	-	985	-	0.0%
Conservation Grant	48,000	48,626	51,000	95.3%	-	1,393	51,000	2.7%
Total Operating Revenue	3,230,529	13,711,171	37,943,000	36.1%	3,886,384	16,529,674	42,125,000	39.2%
Property Tax Revenue:								
Property Tax	11,330	46,659	4,974,000	0.9%	11,430	78,550	5,023,740	1.6%
Motor Vehicle	40,820	106,612	260,000	41.0%	26,505	141,281	225,000	62.8%
Personal Property	37,933	285,634	392,000	72.9%	9,136	330,458	395,920	83.5%
Delinquent Tax/Interest	4,987	34,103	80,000	42.6%	5,723	108,539	80,000	135.7%
Tax Increment for RDA	-	-	170,000	0.0%	-	-	170,000	0.0%
Total Property Tax Revenue	95,070	473,008	5,876,000	8.0%	52,794	658,828	5,894,660	11.2%
Non-operating Revenue:								
Impact Fees - Water	521,897	768,115	500,000	153.6%	7,546	214,116	500,000	42.8%
Impact Fees - Sewer	342,294	463,718	275,000	168.6%	5,208	89,378	275,000	32.5%
Interest	39,586	92,335	125,000	73.9%	97,207	505,897	200,000	252.9%
Sale of Surplus Equipment	145,760	146,364	40,000	365.9%	11,333	25,928	120,000	21.6%
Other	16,138	61,970	120,000	51.6%	18,047	66,177	125,000	52.9%
Total Non-operating Revenue	- 1,065,675	1,532,502	1,060,000	144.6%	139,341	901,496	1,220,000	73.9%
Total Revenues	\$ 4,391,274	\$ 15,716,681	\$ 44,879,000	35.0%	\$ 4,078,519	\$ 18,089,998	\$ 49,239,660	36.7%

Percent of Year Completed:

50.00%



EXPENSES - UNAUDITED

	Jun	YTD	Amended Budget	% of	Jun	YTD	Budget	% of
EXPENSES	2022	2022	2022	Budget	2023	2023	2023	Budget
LAF LINGLO								
Payroll Wages:	• • • • • • •							
Salaries & Wages	\$ 384,193	2,266,093	\$ 5,175,735		\$ 642,365	2,733,337		48.8%
Overtime Wages	7,374	37,412	150,000	24.9%	17,878	65,423	98,000	66.8%
On-call Pay	6,340	31,751	71,280	44.5%	14,710	46,448	70,000	66.4%
Incentive Pay	1,000	6,214	4,000	155.4%	-	500	6,000	8.3%
Vehicle Allowance	554	3,363	7,200	46.7%	831	3,620	7,200	50.3%
Clothing Allowance	-	-	40,000	0.0%	-	-	21,175	0.0%
Other/OPEB	-	-	21,450	0.0%		-	14,000	0.0%
Total Payroll Wages	399,461	2,344,833	5,469,665	42.9%	675,784	2,849,328	5,815,727	49.0%
Payroll Benefits:								
State Retirement Plan	69,529	410,577	990,339	41.5%	114,132	479,321	988,579	48.5%
401K Plan	46,161	271,310	627,040	43.3%	77,999	328,878	645,031	51.0%
Health/Dental Insurance	133,814	1,035,655	1,825,000	56.7%	202,812	947,139	1,900,296	49.8%
Medicare	5,681	33,403	76,367	43.7%	9,636	40,599	82,508	49.2%
Workers Compensation Ins	816	28,961	40,000	72.4%	-	27,389	30,000	91.3%
Life/LTD/LTC Insurance	3,596	21,303	68,400	31.1%	6,002	24,554	51,300	47.9%
State Unemployment	-	-	5,000	0.0%		-	5,000	0.0%
Total Payroll Benefits	259,597	1,801,209	3,632,146	49.6%	410,581	1,847,880	3,702,714	49.9%
Operations & Maintenance:								
Repair & Replacement	36,732	322.043	1,169,300	27.5%	53.897	608,345	1,329,175	45.8%
Building & Grounds	7,299	33,509	79,450	42.2%	11,171	63,623	142,550	44.6%
Vehicle Maint & Fuel	46.292	165,481	346,390	47.8%	17,440	57,682	226,600	25.5%
Vehicle Lease	10.099	62.856	118,000	53.3%	7.791	51,096	88,000	58.1%
Tools & Supplies	4,117	40,797	67,957	60.0%	3,551	44,812	89,400	50.1%
Water Purchases	886.758	3.377.152	10,824,567	31.2%	1.043.061	2.936.743	10,997,903	26.7%
Treatment Chemicals	1,006	4,185	33,500	12.5%	1,549	8,027	40,500	19.8%
Water Lab Testing Fees	1,764	9,216	74,500	12.4%	3,694	13,327	56,500	23.6%
Utilities	48.587	171,583	923,900	18.6%	46,033	208,974	923,900	22.6%
Total O&M	1,042,654	4,186,822	13,637,564	30.7%	1,188,187	3,992,629	13,894,528	28.7%
CVWRF:								
Facility Operations	370,808	2,017,700	5,546,334	36.4%	460.976	2.374.974	5,882,792	40.4%
Project Betterments	70,437	431,759	1,660,415	26.0%	77,908	344,803	1,742,196	19.8%
Pre-treatment Field	21,705	140,942	363,160	38.8%	25,532	137,317	343,127	40.0%
Laboratory	13,545	100,682	274,019	36.7%	20,375	120,884	290,957	41.5%
CVW Debt Service	456,853	2,153,334	6,522,160	33.0%	487,319	2,361,638	6,008,764	39.3%
Total CVWRF	\$ 933,348	4,844,417	\$ 14,366,088		\$ 1,072,110	5,339,616	\$ 14,267,836	37.4%



Page 3 of 3

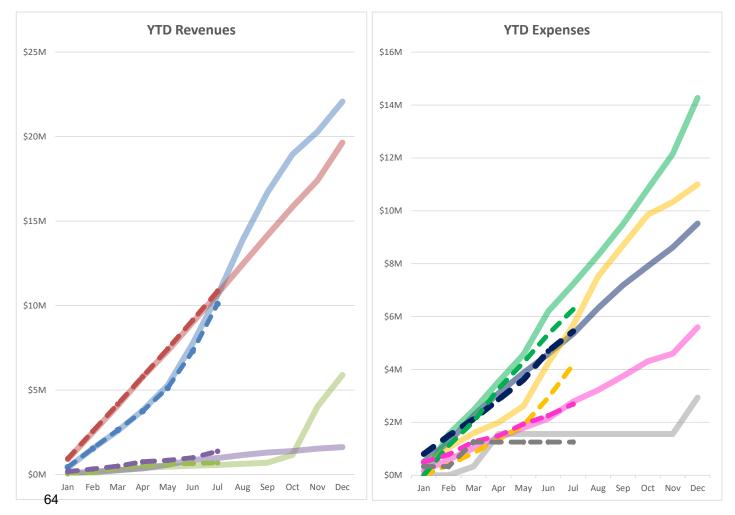
EXPENSES - UNAUDITED

		Jun	YTD		Budget	% of		Jun	YTD		Budget	% of
		2022	2022	_	2022	Budget	_	2023	2023	_	2023	Budget
General & Administrative:				_								
Office Supplies/Printing	\$	206	6,322	\$	24,210	26.1%	\$	152	5,551	\$	24,470	22.7%
Postage & Mailing		23,891	73,664		155,775	47.3%		15,551	66,098		167,500	39.5%
General Administrative		269	19,031		76,660	24.8%		3,288	30,244		156,982	19.3%
Computer Supplies		15,318	171,053		473,660	36.1%		2,592	199,402		464,271	42.9%
General Insurance		101,502	296,191		394,830	75.0%		-	210,239		480,273	43.8%
Utilities		5,907	40,691		87,288	46.6%		6,184	50,309		87,288	57.6%
Telephone		7,200	45,650		127,200	35.9%		10,455	51,198		134,300	38.1%
Training & Education		2,568	43,134		102,500	42.1%		9,583	55,409		100,700	55.0%
Safety		133	11,001		51,425	21.4%		2,863	32,850		68,025	48.3%
Legal fees		3,357	20,122		53,000	38.0%		-	10,184		48,000	21.2%
Auditing Fees		-	12,000		12,000	100.0%		-	12,000		12,000	100.0%
Professional Consulting		10,585	81,806		156,500	52.3%		6,019	37,093		179,296	20.7%
Public Relations/Conservation		33,595	81,520		87,500	93.2%		60,618	84,126		87,500	96.1%
Banking & Bonding		52,832	159,518		337,280	47.3%		28,679	166,709		353,580	47.1%
Payments to Other Gov't Agencies		13,307	105,341		171,000	61.6%		6,927	81,448		155,000	52.5%
Admin Contingency		-	-	_	180,000	0.0%	_	-	-		180,000	0.0%
Total General Administrative	_	270,670	1,167,044	-	2,490,828	46.9%	_	152,911	1,092,860	_	2,699,185	40.5%
Total Operating Expenses		2,905,730	14,344,325		39,596,291	36.2%		3,499,573	15,122,313		40,379,990	37.5%
Net Operating Revenues		1,485,544	1,372,356	=	5,282,709	26.0%	=	578,946	2,967,685	_	8,859,670	33.5%
Indirect Operating Expenses:												
Depreciation		3,929,868	3,929,868		8,250,000	47.6%		3,952,123	3,952,123		8,500,000	46.5%
RDA Pass-Through		-	- 0,020,000		170,000	0.0%		-			170,000	0.0%
Total Indirect Operating Exp		3,929,868	3,929,868	-	8,420,000	46.7%	-	3,952,123	3,952,123	_	8,670,000	45.6%
, otal man oor opproxing 2.1p		0,020,000	0,020,000	-	0,120,000		-	0,002,120	0,002,120		0,010,000	101070
Capital												
Infrastructure		553,575	4,477,209		36,358,000	12.3%		1,511,521	6,600,119		43,872,000	15.0%
Vehicles & Equipment			454,833		681.660	66.7%		29	141,623		1,498,150	9.5%
Total Equipment		553,575	4,932,042	-	37,039,660	13.3%	-	1,511,550	6,741,742	_	45,370,150	14.9%
			//-	-			-	/- /	-1 1			
Debt Service:												
Bond Interest and Fees		-	35,710		703,278	5.1%		22,827	155,282		1,725,538	9.0%
Bond Principal Pmt ('21 Bond)		-	321,000		321,000	100.0%		-	323,000		323,000	100.0%
Bond Principal Pmt ('19 Bond)		-	753,000		753,000	100.0%		-	886,000		886,000	100.0%
Total Debt Service		-	1,109,710	-	1,777,278	62.4%	_	22,827	1,364,282		2,934,538	46.5%
Total Equip & Debt Service		553,575	6,041,752	_	38,816,938	15.6%	_	1,534,377	8,106,024		48,304,688	16.8%
Net Revenues	_	(2,997,899)	(8,599,264)	=	(41,954,229)	20.5%	=	(4,907,554)	(9,090,462)	_	(48,115,018)	1 8.9 %
Add back Depreciation		3,929,868	3,929,868		8,250,000	47.6%		3,952,123	3,952,123		8,500,000	46.5%
Add back Infrastructure		553,575	4,477,209		36,358,000	12.3%		1,511,521	6,600,119		43,872,000	15.0%
Adjusted Net Revenues	\$	1,485,544	(192,187)	\$	2,653,771	-7.2%	\$	556,090	1,461,780	\$	4,256,982	34.3%



UNAUDITED STATEMENT

REVENUES	Key		Jul 2023	_	YTD 2023	_	Budget 2023	% of Budget
Water Sales		\$	2,799,246	\$	10.102.750	\$	22,073,000	45.8%
Sewer Service Charges		•	1,723,514	*	10,857,347	*	19,649,000	55.3%
Property Taxes			36,115		694,943		5,894,660	11.8%
Other			385,152		1,378,985		1,623,000	85.0%
Total Revenue			4,944,027	_	23,034,025	_	49,239,660	46.8%
EXPENSES								
Payroll and Benefits			744,915		5,442,124		9,518,441	57.2%
Water Purchases			1,248,537		4,185,280		10,997,903	38.1%
Central Valley			930,166		6,269,783		14,267,836	43.9%
O&M & Admin			330,862		2,584,409		5,595,810	46.2%
Debt Service			-		1,364,282		2,934,538	46.5%
Total Expenses			3,254,480	_	19,845,878	_	43,314,528	45.8%
CAPITAL								
Infrastructure			5,247,571		11,847,689		43,872,000	27.0%
Vehicles & Equipment			-		141,623		1,498,150	9.5%
Total Capital			5,247,571	_	11,989,312	_	45,370,150	26.4%
NET REVENUES		\$	(3,558,024)	\$	(8,801,165)	\$	(39,445,018)	22.3%
Add back Infrastructure			5,247,571		11,847,689		43,872,000	27.0%
ADJ NET REVENUES		\$	1,689,547	\$	3,046,524	\$	4,426,982	68.8%





REVENUES - UNAUDITED

			Amended					
	Jul	YTD	Budget	% of	Jul	YTD	Budget	% of
	2022	2022	2022	Budget	2023	2023	2023	Budget
REVENUES								
Operating Revenues:								
Water Sales	\$ 2,449,536	\$ 8,804,586	\$ 21,276,000	41.4%	\$ 2,799,246	\$ 10,102,750	\$ 22,073,000	45.8%
Sewer Service Charges	1,138,841	6,885,483	13,779,000	50.0%	1,195,116	7,179,200	13,439,000	53.4%
Central Valley Assessmt	227,216	1,585,131	2,700,000	58.7%	528,398	3,678,147	6,210,000	59.2%
Engineering Fees	3,900	67,270	7,000	961.0%	6,550	27,025	125,000	21.6%
Connection fees	1,145	42,098	40,000	1 05.2%	10,394	9,154	82,000	11.2%
Inspection	7,500	78,590	55,000	142.9%	8,887	42,459	85,000	50.0%
Delinquent/Turn-on Fees	4,340	31,865	35,000	91.0%	2,463	39,615	60,000	66.0%
Waterwise Customer Rever	nu -	-	-	0.0%	-	985	-	0.0%
Conservation Grant	-	48,626	51,000	95.3%	64,000	65,393	51,000	128.2%
Total Operating Revenue	3,832,478	17,543,649	37,943,000	46.2%	4,615,054	21,144,728	42,125,000	50.2%
Property Tax Revenue:								
Property Tax	-	46,659	4,974,000	0.9%	8,708	87,258	5,023,740	1.7%
Motor Vehicle	-	106,612	260,000	41.0%	17,534	158,815	225,000	70.6%
Personal Property	-	285,634	392,000	72.9%	7,561	338,020	395,920	85.4%
Delinquent Tax/Interest	-	34,103	80,000	42.6%	2,312	110,850	80,000	138.6%
Tax Increment for RDA	-	-	170,000	0.0%	-	-	170,000	0.0%
Total Property Tax Revenue	-	473,008	5,876,000	8.0%	36,115	694,943	5,894,660	11.8%
Non-operating Revenue:								
Impact Fees - Water	11,223	779,338	500,000	155.9%	175,427	389,543	500,000	77.9%
Impact Fees - Sewer	7,692	471,410	275,000	171.4%	36,459	125,837	275,000	45.8%
Interest	20,402	112,737	125,000	90.2%	68,887	574,785	200,000	287.4%
Sale of Surplus Equipment	-	146,364	40,000	365.9%	381	26,310	120,000	21.9%
Other	17,020	78,990	120,000	65.8%	11,704	77,879	125,000	62.3%
Total Non-operating Revenue	56,337	1,588,839	1,060,000	149.9%	292,858	1,194,354	1,220,000	97.9%
Total Revenues	\$ 3,888,815	\$ 19,605,496	\$ 44,879,000	43.7%	\$ 4,944,027	\$ 23,034,025	\$ 49,239,660	46.8%

Percent of Year Completed:

58.33%



EXPENSES - UNAUDITED

	Jul 2022	YTD 2022	Amended Budget 2022	% of Budget	Jul 2023	YTD 2023	Budget 2023	% of Budget
EXPENSES		LOLL		Duugot		2020		Daugor
Payroll Wages:								
Salaries & Wages	\$ 426,867	2,692,960	\$ 5,175,735	52.0%	\$ 426,862	3,160,198	\$ 5,599,352	56.4%
Overtime Wages	6,754	44,166	150,000	29.4%	11,436	76,860	98,000	78.4%
On-call Pay	5,640	37,391	71,280	52.5%	10,330	56,778	70,000	81.1%
Incentive Pay	500	6,714	4,000	167.9%	500	1,000	6,000	16.7%
Vehicle Allowance	553	3,916	7,200	54.4%	554	4,174	7,200	58.0%
Clothing Allowance	-	-	40,000	0.0%	19,800	19,800	21,175	93.5%
Other/OPEB	<u> </u>	-	21,450	0.0%		-	14,000	0.0%
Total Payroll Wages	440,314	2,785,147	5,469,665	50.9%	469,482	3,318,810	5,815,727	57.1%
Payroll Benefits:								
State Retirement Plan	74,133	484,710	990,339	48.9%	75,856	555,178	988,579	56.2%
401K Plan	46,592	317,902	627,040	50.7%	54,188	383,066	645,031	59.4%
Health/Dental Insurance	119,112	1,154,767	1,825,000	63.3%	131,410	1,078,548	1,900,296	56.8%
Medicare	6,267	39,670	76,367	51.9%	6,695	47,294	82,508	57.3%
Workers Compensation Ins	-	28,961	40,000	72.4%	-	27,389	30,000	91.3%
Life/LTD/LTC Insurance	3,717	25,020	68,400	36.6%	3,793	28,348	51,300	55.3%
State Unemployment		-	5,000	0.0%	3,491	3,491	5,000	69.8 %
Total Payroll Benefits	249,821	2,051,030	3,632,146	56.5%	275,433	2,123,314	3,702,714	57.3%
Operations & Maintenance:								
Repair & Replacement	49,977	372,020	1,169,300	31.8%	93,588	701,933	1,329,175	52.8%
Building & Grounds	4,970	38,479	79,450	48.4%	8,897	72,520	142,550	50.9%
Vehicle Maint & Fuel	34,102	199,583	346,390	57.6%	5,083	62,765	226,600	27.7%
Vehicle Lease	10,100	72,956	118,000	61.8%	7,791	58,887	88,000	66.9%
Tools & Supplies	10,319	51,116	67,957	75.2%	4,260	49,072	89,400	54.9%
Water Purchases	1,397,268	4,774,420	10,824,567	44.1%	1,248,537	4,185,280	10,997,903	38.1%
Treatment Chemicals	2,860	7,045	33,500	21.0%	14,118	22,145	40,500	54.7%
Water Lab Testing Fees	1,282	10,498	74,500	14.1%	6,725	20,052	56,500	35.5%
Utilities	67,126	238,709	923,900	25.8%	71,090	280,064	923,900	30.3%
Total O&M	1,578,004	5,764,826	13,637,564	42.3%	1,460,089	5,452,718	13,894,528	39.2%
CVWRF:								
Facility Operations	334,396	2,352,096	5,546,334	42.4%	300,501	2,675,475	5,882,792	45.5%
Project Betterments	87,761	519,520	1,660,415	31.3%	32,319	377,122	1,742,196	21.6%
Pre-treatment Field	24,155	165,097	363,160	45.5%	26,412	163,729	343,127	47.7%
Laboratory	23,426	124,108	274,019	45.3%	23,288	144,172	290,957	49.6%
CVW Debt Service	436,940	2,590,274	6,522,160	39.7%	547,646	2,909,285	6,008,764	48.4%
Total CVWRF	\$ 906,678	5,751,095	\$ 14,366,088	40.0%	\$ 930,166	6,269,783	\$ 14,267,836	43.9%



Page 3 of 3

EXPENSES - UNAUDITED

		Jul	YTD		Budget	% of		Jul	YTD		Budget	% of
General & Administrative:		2022	2022	-	2022	Budget	-	2023	2023	_	2023	Budget
Office Supplies/Printing	\$	500	6.822	\$	24.210	28.2%	\$	531	6.083	¢	24.470	24.9%
Postage & Mailing	φ	450	74,114	φ	155,775	47.6%	φ	12,707	78,805	φ	167,500	24.9% 47.0%
General Administrative		(642)	18,389		76,660	24.0%		1,543	31.786		156,982	20.2%
Computer Supplies		8,705	179.758		473.660	38.0%		22,133	221,535			47.7%
General Insurance		6,705	296,191		473,660 394,830	38.0% 75.0%		22,133	315,040		464,271 480,273	65.6%
Utilities		- 8,334				56.2%		4 904				
Telephone		0,334 12,418	49,025 58,068		87,288 127,200	56.2% 45.7%		4,801 17,859	55,110 69,057		87,288 134,300	63.1% 51.4%
Training & Education		6,152	49,286		102,500	43.7%		3,596	59,005		100,700	58.6%
Safety					,	26.6%		,	,			52.2%
Legal fees		2,690 3,778	13,691 23,900		51,425 53,000	20.0% 45.1%		2,687 8,180	35,537 18,364		68,025 48,000	32.2% 38.3%
0		3,770	,		,			0,100	,		,	
Auditing Fees		-	12,000		12,000	100.0%		-	12,000		12,000	100.0%
Professional Consulting		28,820	110,626		156,500	70.7%		4,894	41,987		179,296	23.4%
Public Relations/Conservation		-	81,520		87,500	93.2%		-	84,126		87,500	96.1%
Banking & Bonding		31,391	190,909		337,280	56.6%		33,452	200,161		353,580	56.6%
Payments to Other Gov't Agencies		-	105,341		171,000	61.6%		6,927	88,375		155,000	57.0%
Admin Contingency		-	-	-	180,000	0.0%	_	-	-	_	180,000	0.0%
Total General Administrative		102,596	1,269,640	-	2,490,828	51.0%	_	119,310	1,316,971	_	2,699,185	48.8%
Total Operating Expenses		3,277,413	17,621,738		39,596,291	44.5%		3,254,480	18,481,596		40,379,990	45.8%
Net Operating Revenues		611,402	1,983,758	=	5,282,709	37.6%	_	1,689,547	4,552,429	_	8,859,670	51.4%
Indirect Operating Expenses:												
Depreciation		656,376	4,586,244		8,250,000	55.6%			3,952,123		8,500,000	46.5%
RDA Pass-Through		050,570	4,560,244		170,000	0.0%		-	3,952,125		170,000	40.5%
Total Indirect Operating Exp		656,376	4,586,244	-	8,420,000	54.5%	-		3,952,123	_	8,670,000	45.6%
Total mullect Operating Exp		030,370	4,560,244	-	8,420,000	54.5%	-		3,952,125		0,070,000	43.0%
Capital												
Infrastructure		2,926,289	7,403,498		36,358,000	20.4%		5,247,571	11.847.689		43,872,000	27.0%
Vehicles & Equipment		-	454,833		681,660	66.7%		-, ,-	141,623		1,498,150	9.5%
Total Equipment		2,926,289	7,858,331	-	37,039,660	21.2%	-	5,247,571	11,989,312		45,370,150	26.4%
		<u> </u>		-			-		,			
Debt Service:												
Bond Interest and Fees		-	35,710		703,278	5.1%		-	155,282		1,725,538	9.0%
Bond Principal Pmt ('21 Bond)		-	321,000		321,000	100.0%		-	323,000		323,000	100.0%
Bond Principal Pmt ('19 Bond)		-	753,000		753,000	100.0%		-	886,000		886,000	100.0%
Total Debt Service		-	1,109,710	_	1,777,278	62.4%	_	-	1,364,282	_	2,934,538	46.5%
Total Equip & Debt Service		2,926,289	8,968,041		38,816,938	23.1%		5,247,571	13,353,594		48,304,688	27.6%
		_,,,,,,,,,,,,,,,,,,,,,,,,,,,,,,,,,,,,,,	0,000,011	-		/0	-	3,2,0.1				
Net Revenues	_	(2,971,263)	(11,570,527)	=	(41,954,229)	27.6%	=	(3,558,024)	(12,753,288)	=	(48,115,018)	26.5%
Add back Depreciation		656,376	4,586,244		8,250,000	55.6%		-	3,952,123		8,500,000	46.5%
Add back Infrastructure		2,926,289	7,403,498		36,358,000	20.4%		5,247,571	11,847,689		43,872,000	27.0%
Adjusted Net Revenues	\$	611,402	419,215	\$	2,653,771	15.8%	\$	1,689,547	3,046,524	\$	4,256,982	71.6%

JUNE & JULY PAID INVOICE REPORT



By Vendor Name Payment Dates 6/1/2023 - 7/31/2023

Vendor Name	Payment Date	Payment Number	Description (Item)	Account Number	Account Name	Amount
Vendor: 1064 - ACE RECYCLI	NG & DISPOSAL					
ACE RECYCLING & DISPOSAL	06/22/2023	126806	JUN 2023 MONTHLY CHARGE	S 01-130-510220	BUILDINGS & GROUNDS - CU	217.84
ACE RECYCLING & DISPOSAL	07/12/2023	126882	JUL 2023 RECYCLING	01-130-510220	BUILDINGS & GROUNDS - CU	217.12
					Vendor 1064 - ACE RECYCLING & DISPOSAL Total:	434.96
Vendor: 1106 - AFLAC GROU	JP INSURANCE					
AFLAC GROUP INSURANCE	06/22/2023	126807	AFLAC GROUP INS AFTER TAX	01-000-220500	HEALTH INSURANCE PAYABLE	28.73
AFLAC GROUP INSURANCE	06/22/2023	126807	AFLAC GROUP INS PRE TAX	01-000-220500	HEALTH INSURANCE PAYABLE	39.91
AFLAC GROUP INSURANCE	06/22/2023	126807	AFLAC GROUP INS AFTER TAX	01-000-220500	HEALTH INSURANCE PAYABLE	28.73
AFLAC GROUP INSURANCE	06/22/2023	126807	AFLAC GROUP INS PRE TAX	01-000-220500	HEALTH INSURANCE PAYABLE	39.91
AFLAC GROUP INSURANCE	07/26/2023	126970	AFLAC GROUP INS AFTER TAX	01-000-220500	HEALTH INSURANCE PAYABLE	28.73
AFLAC GROUP INSURANCE	07/26/2023	126970	AFLAC GROUP INS PRE TAX	01-000-220500	HEALTH INSURANCE PAYABLE	39.91
AFLAC GROUP INSURANCE	07/26/2023	126970	AFLAC GROUP INS AFTER TAX	01-000-220500	HEALTH INSURANCE PAYABLE	28.73
AFLAC GROUP INSURANCE	07/26/2023	126970	AFLAC GROUP INS PRE TAX	01-000-220500	HEALTH INSURANCE PAYABLE	39.91
					Vendor 1106 - AFLAC GROUP INSURANCE Total:	274.56
Vendor: 1142 - ALLIANZ COM	NSULTING SOLUTIONS, LLC					
ALLIANZ CONSULTING SOLU		126844	MAY 23 CC FEE REDUC SRVCS	01-110-510540	BANKING & BONDING EXPEN	354.88
ALLIANZ CONSULTING SOLU		126844	ALLIANZ/CORR APR 23 CC FE	E01-110-510540	BANKING & BONDING EXPEN	132.00
ALLIANZ CONSULTING SOLU		126934	JUN 23 CC FEE REDUC SRVCS	01-110-510540	BANKING & BONDING EXPEN	388.95
					Vendor 1142 - ALLIANZ CONSULTING SOLUTIONS, LLC Total:	875.83
Vendor: 5252 - ALTA VIEW A						
ALTA VIEW AUDIOLOGY	07/19/2023	126965	CUSTOM EAR PLUGS/EMP #2	01-260-520240	TOOLS & SUPPLIES - BLD/FLT	130.00
ALTA VIEW AUDIOLOGY	07/19/2023	126965	CUSTOM EAR PLUGS/EMP #2		TOOLS & SUPPLIES - BLD/FLT	130.00
,	07, 20, 2020	120000			Vendor 5252 - ALTA VIEW AUDIOLOGY Total:	260.00
Vandam 1210 ANAEDICAN	VDDFCC					
Vendor: 1210 - AMERICAN E AMERICAN EXPRESS	06/13/2023	126762	MAY 2023 PURCHASES	01-000-210150	AMEX/MC PAYABLE	54,809.75
AMERICAN EXPRESS	06/13/2023	126762	CAFERIO/CAPITOL PRJCT LU			0.05
AMERICAN EXPRESS	06/13/2023	126762	LT GOV/ENTITY REGISTRATI		GENERAL ADMINISTRATIVE Geneva Rock \$ 10,774.57	25.00
AMERICAN EXPRESS	06/13/2023	126762	CAFERIO/CAPITOL PRJCT LU		GENERAL ADMINISTRATIVE Magna Wtr \$ 6,927.18	129.29
AMERICAN EXPRESS	06/13/2023	126762	FEDEX/2022 CAFR REPORT SH		OFFICE SUPPLIES/PRINTING Clyde Snow \$ 6,292.00	49.90
AMERICAN EXPRESS	06/13/2023	126762	AMZN/CARDSTOCK	01-130-510410	OFFICE SUPPLIES/PRINTING Ready Made \$ 5,015.50	
AMERICAN EXPRESS	06/13/2023	126762	CHMBRWST/REGISTRATION -		TRAINING & EDUCATION - C Verizon \$ 2,899.47	
AMERICAN EXPRESS	06/13/2023	126762	DEQ DW/BCKFLW ASSMBLY		TRAINING & EDUCATION - M SL Cement \$ 2,700.00	
AMERICAN EXPRESS	06/13/2023	126762	ABPA/BACKFLOW PREVENTI		TRAINING & EDUCATION - M Other \$ 3,951.54	
AMERICAN EXPRESS	06/13/2023	126762	AMZN/CHARGER CORD	01-140-520210	REPAIR SUPPLIES - METER	19.58
AMERICAN EXPRESS	06/13/2023	126762	AMZN/PICTURE FRAMES	01-210-510490	SAFETY EXPENSE	61.98
AMERICAN EXPRESS	06/13/2023	126762	ABPA/BACKFLOW PREVENTI.		TRAINING & EDUCATION - W	315.00
			.,			

Payment Dates: 6/1/2023 - 7/31/2023

Vendor Name	Payment Date	Payment Number	Description (Item)	Account Number	Account Name		Amount
AMERICAN EXPRESS	06/13/2023	126762	DEQ DW/BCKFLW ASSMBLY	01-220-510480	TRAINING & EDUCATION - W		900.00
AMERICAN EXPRESS	06/13/2023	126762	ABPA/BACKFLOW PREVENTI	01-220-510480	TRAINING & EDUCATION - W	·	430.00
AMERICAN EXPRESS	06/13/2023	126762	ABPA/BACKFLOW PREVENTI	01-220-510480	TRAINING & EDUCATION - W	·	315.00
AMERICAN EXPRESS	06/13/2023	126762	WVC PT/APP CODE 286622	01-220-520210	REPAIR SUPPLIES - WTR R&R		200.00
AMERICAN EXPRESS	06/13/2023	126762	WVC PT/APP CODE 229043	01-220-520210	REPAIR SUPPLIES - WTR R&R		200.00
AMERICAN EXPRESS	06/13/2023	126762	WVC PT/APP CODE 256391	01-220-520210	REPAIR SUPPLIES - WTR R&R		200.00
AMERICAN EXPRESS	06/13/2023	126762	WVC PT/APP CODE 204750	01-220-520210	REPAIR SUPPLIES - WTR R&R		200.00
AMERICAN EXPRESS	06/13/2023	126762	WVC PT/APP CODE 266816	01-220-520210	REPAIR SUPPLIES - WTR R&R		200.00
AMERICAN EXPRESS	06/13/2023	126762	WVC PT/APP CODE 277357	01-220-520210	REPAIR SUPPLIES - WTR R&R		200.00
AMERICAN EXPRESS	06/13/2023	126762	WVC PT/APP CODE 211585	01-220-520210	REPAIR SUPPLIES - WTR R&R		400.00
AMERICAN EXPRESS	06/13/2023	126762	FINDITPARTS/TRAFFIC CONE	01-220-520210	REPAIR SUPPLIES - WTR R&R		177.94
AMERICAN EXPRESS	06/13/2023	126762	WVC PT/APP CODE 288626	01-220-520210	REPAIR SUPPLIES - WTR R&R		100.00
AMERICAN EXPRESS	06/13/2023	126762	WVC PT/APP CODE 248283	01-220-520210	REPAIR SUPPLIES - WTR R&R		100.00
AMERICAN EXPRESS	06/13/2023	126762	DEQ DW/CROSS CONN ADM	01-231-510480	TRAINING & EDUCATION - W	·	125.00
AMERICAN EXPRESS	06/13/2023	126762	CARESOURCE/INTERNTL PL	01-231-530270	WATER TESTING FEES		35.00
AMERICAN EXPRESS	06/13/2023	126762	AMZN/SEAT COVERS	01-260-510910	MACHINERY & EQUIPMENT -		29.15
AMERICAN EXPRESS	06/13/2023	126762	AMZN/CARBURETOR	01-260-520210	REPAIR SUPPLIES - BLD/FLT		30.96
AMERICAN EXPRESS	06/13/2023	126762	AMZN/WELDING CAPS	01-260-520210	REPAIR SUPPLIES - BLD/FLT		19.98
AMERICAN EXPRESS	06/13/2023	126762	WVC/#3 VEHICLE REPAIR	01-260-520210	REPAIR SUPPLIES - BLD/FLT		100.00
AMERICAN EXPRESS	06/13/2023	126762	WOMEN OF WTR/REGISTRAT	.01-340-510480	TRAINING & EDUCATION - E.		10.00
AMERICAN EXPRESS	06/13/2023	126762	ROBERT I MERRILL/DOOR RE	01-360-510220	BUILDINGS & GROUNDS - SYS	5	370.00
AMERICAN EXPRESS	06/13/2023	126762	AMZN/POE EXTENDER	01-360-510440	COMPUTER SUPPLIES/EQUI		78.00
AMERICAN EXPRESS	06/13/2023	126762	ZOOM/ONLINE MTGS	01-360-510440	COMPUTER SUPPLIES/EQUI		199.90
AMERICAN EXPRESS	06/13/2023	126763	CORP MEM RWDS CARD LIN	01-110-510540	BANKING & BONDING EXPEN	I. <u></u>	129.00
AMERICAN EXPRESS	07/12/2023	126883	JUN 2023 PURCHASES	01-000-210150	AMEX/MC PAYABLE	Ferguson \$ 99,123.80	129,437.06
AMERICAN EXPRESS	07/12/2023	126883	AMZN/POST IT NOTES, LINOL	.01-130-510410	OFFICE SUPPLIES/PRINTING	Geneva Rock \$ 17,593.68	14.07
AMERICAN EXPRESS	07/12/2023	126883	AMZN/PLOTTER INK	01-130-510410	OFFICE SUPPLIES/PRINTING	Magna Wtr \$ 6,927.18	99.19
AMERICAN EXPRESS	07/12/2023	126883	ZAZZLE/EMP ID CARDS	01-130-510410	OFFICE SUPPLIES/PRINTING	Verizon \$ 2,697.04	18.10
AMERICAN EXPRESS	07/12/2023	126883	AMZN/TONER	01-130-510410	OFFICE SUPPLIES/PRINTING	Other \$ 3,095.36	56.89
AMERICAN EXPRESS	07/12/2023	126883	ZAZZLE/EMP ID CARD	01-130-510410	OFFICE SUPPLIES/PRINTING	Other \$ 3,095.30	10.61
AMERICAN EXPRESS	07/12/2023	126883	AMZN/PLOTTER INK	01-130-510410	OFFICE SUPPLIES/PRINTING		90.00
AMERICAN EXPRESS	07/12/2023	126883	AMZN/PLOTTER INK	01-130-510410	OFFICE SUPPLIES/PRINTING		171.05
AMERICAN EXPRESS	07/12/2023	126883	DEQ DW/WTR OP CERT REN	01-140-510480	TRAINING & EDUCATION - M		150.00
AMERICAN EXPRESS	07/12/2023	126883	AMZN/POST IT NOTES, LINOL	.01-140-520240	TOOLS & SUPPLIES - METERS		17.97
AMERICAN EXPRESS	07/12/2023	126883	MARRIOTT/LODGING-ASSP S	01-210-510480	TRAINING & EDUCATION - SA	\	883.02
AMERICAN EXPRESS	07/12/2023	126883	WVC PT/APP CODE 259569	01-220-520210	REPAIR SUPPLIES - WTR R&R		200.00
AMERICAN EXPRESS	07/12/2023	126883	WVC PT/APP CODE 219898	01-220-520210	REPAIR SUPPLIES - WTR R&R		300.00
AMERICAN EXPRESS	07/12/2023	126883	WVC PT/APP CODE 201056	01-220-520210	REPAIR SUPPLIES - WTR R&R		100.00
AMERICAN EXPRESS	07/12/2023	126883	WVC PT/APP CODE 282019	01-220-520210	REPAIR SUPPLIES - WTR R&R		300.00
AMERICAN EXPRESS	07/12/2023	126883	WVC PT/APP CODE 284275	01-220-520210	REPAIR SUPPLIES - WTR R&R		100.00
AMERICAN EXPRESS	07/12/2023	126883	WVC PT/APP CODE 247813	01-220-520210	REPAIR SUPPLIES - WTR R&R		100.00
AMERICAN EXPRESS	07/12/2023	126883	WVC PT/APP CODE 265102	01-220-520210	REPAIR SUPPLIES - WTR R&R		100.00
AMERICAN EXPRESS	07/12/2023	126883	WVC PT/APP CODE 226126	01-220-520210	REPAIR SUPPLIES - WTR R&R		100.00
AMERICAN EXPRESS	07/12/2023	126883	WVC PT/APP CODE 257148	01-220-520210	REPAIR SUPPLIES - WTR R&R		200.00

Payment Dates: 6/1/2023 - 7/31/2023

Vendor Name	Payment Date	Payment Number	Description (Item)	Account Number	Account Name	Amount
AMERICAN EXPRESS	07/12/2023	126883	WVC PT/APP CODE 292658	01-220-520210	REPAIR SUPPLIES - WTR R&R	200.00
AMERICAN EXPRESS	07/12/2023	126883	WVC PT/APP CODE 236351	01-220-520210	REPAIR SUPPLIES - WTR R&R	200.00
AMERICAN EXPRESS	07/12/2023	126883	WVC PT/APP CODE 211811	01-220-520210	REPAIR SUPPLIES - WTR R&R	200.00
AMERICAN EXPRESS	07/12/2023	126883	WVC PT/APP CODE 235980	01-220-520210	REPAIR SUPPLIES - WTR R&R	200.00
AMERICAN EXPRESS	07/12/2023	126883	WVC PT/APP CODE 242295	01-220-520210	REPAIR SUPPLIES - WTR R&R	200.00
AMERICAN EXPRESS	07/12/2023	126883	WVC PT/APP CODE 295618	01-220-520210	REPAIR SUPPLIES - WTR R&R	100.00
AMERICAN EXPRESS	07/12/2023	126883	DEQ DW/WTR OP CERT REN.	01-230-510480	TRAINING & EDUCATION - W	300.00
AMERICAN EXPRESS	07/12/2023	126883	DEQ/CLASS A-B OP REGISTR.	01-230-510480	TRAINING & EDUCATION - W	50.00
AMERICAN EXPRESS	07/12/2023	126883	DEQ DW/WTR OP CERT REN.	01-231-510480	TRAINING & EDUCATION - W	150.00
AMERICAN EXPRESS	07/12/2023	126883	DEQ DW/WTR OP CERT REN.	01-240-510480	TRAINING & EDUCATION	150.00
AMERICAN EXPRESS	07/12/2023	126883	WEAU/LEADERSIP TRNG - E	. 01-240-510480	TRAINING & EDUCATION	650.00
AMERICAN EXPRESS	07/12/2023	126883	WEAU/LEADERSHIP TRNG	01-240-510480	TRAINING & EDUCATION	500.00
AMERICAN EXPRESS	07/12/2023	126883	DEQ DW/WTR OP CERT REN.	01-320-510480	TRAINING & EDUCATION - S	150.00
AMERICAN EXPRESS	07/12/2023	126883	DEQ DW/WTR OP CERT REN.	01-340-510480	TRAINING & EDUCATION - E	150.00
AMERICAN EXPRESS	07/12/2023	126883	CYCLE SAFE/BLD C BIKE RACK	(01-340-520920	INFRASTRUCTURE PURCHAS	674.00
AMERICAN EXPRESS	07/12/2023	126883	DEQ DW/WTR OP CERT REN.	01-350-510480	TRAINING & EDUCATION - O	150.00
AMERICAN EXPRESS	07/12/2023	126883	LONG BLDG TECH/FAN BEAR	01-350-520210	REPAIR SUPPLIES - OPERATOR	618.00
AMERICAN EXPRESS	07/12/2023	126883	MCNICHOLS/WWPS WET WE	E01-350-520210	REPAIR SUPPLIES - OPERATOR	1,460.93
AMERICAN EXPRESS	07/12/2023	126883	AMZN/FRIDGE DOOR HANDL	E 01-360-510220	BUILDINGS & GROUNDS - SYS	71.10
AMERICAN EXPRESS	07/12/2023	126883	AMZN/FRIDGE DOOR HANDL	E 01-360-510220	BUILDINGS & GROUNDS - SYS	-35.03
AMERICAN EXPRESS	07/12/2023	126883	AMZN/FRIDGE DOOR HANDL	E 01-360-510220	BUILDINGS & GROUNDS - SYS	35.03
AMERICAN EXPRESS	07/12/2023	126883	AMZN/WELL 12 BATTERY BA	01-360-510440	COMPUTER SUPPLIES/EQUI	74.99
AMERICAN EXPRESS	07/12/2023	126883	AMZN/LAPTOP CHARGER	01-360-510440	COMPUTER SUPPLIES/EQUI	33.48
AMERICAN EXPRESS	07/12/2023	126883	UT AGRC/VRS-GPS RENEWAI	01-360-510440	COMPUTER SUPPLIES/EQUI	600.00
AMERICAN EXPRESS	07/12/2023	126883	AMZN/IT SCREWDRIVER	01-360-510440	COMPUTER SUPPLIES/EQUI	27.98
AMERICAN EXPRESS	07/12/2023	126883	AMZN/LAPTOP CHARGERS	01-360-510440	COMPUTER SUPPLIES/EQUI	250.20
AMERICAN EXPRESS	07/12/2023	126883	ZOOM/ONLINE MTGS	01-360-510440	COMPUTER SUPPLIES/EQUI	199.90
AMERICAN EXPRESS	07/12/2023	126883	AMZN/OPS HEADPHONES	01-360-510440	COMPUTER SUPPLIES/EQUI	146.19
AMERICAN EXPRESS	07/12/2023	126883	UT AGRC/VRS-GPS RENEWAI	01-360-510440	COMPUTER SUPPLIES/EQUI	600.00
AMERICAN EXPRESS	07/12/2023	126883	AMZN/BATTERY BACKUP	01-360-510440	COMPUTER SUPPLIES/EQUI	72.78
AMERICAN EXPRESS	07/12/2023	126883	DEQ DW/WTR OP CERT REN.	01-360-510480	TRAINING & EDUCATION - SY	150.00
					Vendor 1210 - AMERICAN EXPRESS Total:	201,547.97
Vendor: 5132 - APA BENEFI	TS, INC.					
APA BENEFITS, INC.	06/22/2023	126839	MAY 2023 COBRA SERVICING	6 01-110-510520	PROFESSIONAL CONSULTING	54.60
APA BENEFITS, INC.	07/19/2023	126962	JUN 2023 COBRA SERVICING	01-110-510520	PROFESSIONAL CONSULTING	52.50
					Vendor 5132 - APA BENEFITS, INC. Total:	107.10
Vendor: 1087 - APCO INC						
APCO INC	06/28/2023	126843	SCADA troubleshooting	01-340-520920	INFRASTRUCTURE PURCHAS	5,310.00
APCO INC	07/26/2023	126969	SCADA troubleshooting	01-340-520920	INFRASTRUCTURE PURCHAS	4,770.00
					Vendor 1087 - APCO INC Total:	10,080.00
Vendor: 1267 - APELLO					SCADA Master P	lan Projects
APELLO	06/13/2023	DFT0000690	JUNE 2023 ANSWERING SER	V01-360-510470	TELEPHONE	554.00

Payment Dates: 6/1/2023 - 7/31/2023

raid check keport					rayment Dates. 0/ 1/202	5 - 7/51/2025
Vendor Name	Payment Date	Payment Number	Description (Item)	Account Number	Account Name	Amount
APELLO	07/12/2023	DFT0000737	JUL 2023 ANSWERING SERVI.	01-360-510470	TELEPHONE	554.00
					Vendor 1267 - APELLO Total:	1,108.00
Vendor: 1268.1 - APPL	ICANTPRO					
APPLICANTPRO	06/28/2023	126845	JUL 2023 APPLICATION PROC	01-110-510430	GENERAL ADMINISTRATIVE	186.00
					Vendor 1268.1 - APPLICANTPRO Total:	186.00
Vendor: 1306 - ASAP A	UTO PARTS WAREHOUSE					
ASAP AUTO PARTS WA	REHO 06/13/2023	126764	TRAILER DRIVE BELT	01-260-520210	REPAIR SUPPLIES - BLD/FLT	12.53
ASAP AUTO PARTS WA	REHO 06/13/2023	126764	SHOP SUPPLIES	01-260-520210	REPAIR SUPPLIES - BLD/FLT	92.58
ASAP AUTO PARTS WA	REHO 06/13/2023	126764	#109/TIRE REPAIR	01-260-520210	REPAIR SUPPLIES - BLD/FLT	6.08
ASAP AUTO PARTS WA	REHO 06/13/2023	126764	FILTER/PLUG/BELT	01-260-520210	REPAIR SUPPLIES - BLD/FLT	25.56
ASAP AUTO PARTS WA	REHO 06/13/2023	126764	RED SCUFF PADS	01-260-520210	REPAIR SUPPLIES - BLD/FLT	31.20
ASAP AUTO PARTS WA	REHO 06/13/2023	126764	SEA FOAM	01-260-520210	REPAIR SUPPLIES - BLD/FLT	21.97
ASAP AUTO PARTS WA	REHO 06/13/2023	126764	SHOP SAW	01-260-520210	REPAIR SUPPLIES - BLD/FLT	31.22
ASAP AUTO PARTS WA	REHO 06/13/2023	126764	#53/FILTERS	01-260-520210	REPAIR SUPPLIES - BLD/FLT	41.45
ASAP AUTO PARTS WA	REHO 06/13/2023	126764	SHOP TIRE PRESSURE MONI	01-260-520210	REPAIR SUPPLIES - BLD/FLT	33.25
ASAP AUTO PARTS WA	REHO 06/13/2023	126764	RADIATOR CAP	01-350-520210	REPAIR SUPPLIES - OPERATOR	3.32
ASAP AUTO PARTS WA	REHO 06/13/2023	126764	BRAKE GREASE/BRAKE CLEA	. 01-260-520210	REPAIR SUPPLIES - BLD/FLT	59.91
ASAP AUTO PARTS WA	REHO 06/13/2023	126764	#109 DRIVE BELT	01-260-520210	REPAIR SUPPLIES - BLD/FLT	10.65
ASAP AUTO PARTS WA	REHO 06/13/2023	126764	GLASS CLEANER	01-260-520210	REPAIR SUPPLIES - BLD/FLT	44.28
ASAP AUTO PARTS WA	REHO 06/13/2023	126764	#3/FILTERS, OIL DRAIN PLUG	01-260-520210	REPAIR SUPPLIES - BLD/FLT	20.64
ASAP AUTO PARTS WA	REHO 06/13/2023	126764	#3/AIR FILTER	01-260-520210	REPAIR SUPPLIES - BLD/FLT	20.02
ASAP AUTO PARTS WA	REHO 06/13/2023	126764	#16/FILTERS	01-260-520210	REPAIR SUPPLIES - BLD/FLT	28.51
ASAP AUTO PARTS WA	REHO 06/13/2023	126764	A/C REPAIR SUPPLIES	01-260-520210	REPAIR SUPPLIES - BLD/FLT	311.75
ASAP AUTO PARTS WA	REHO 06/13/2023	126764	#55/CABIN FILTER	01-260-520210	REPAIR SUPPLIES - BLD/FLT	16.87
ASAP AUTO PARTS WA	REHO 07/12/2023	126884	VEH #42/OIL FILTER	01-260-520210	REPAIR SUPPLIES - BLD/FLT	10.49
ASAP AUTO PARTS WA	REHO 07/12/2023	126884	GEAR OIL SEALANT	01-350-520210	REPAIR SUPPLIES - OPERATOR	10.07
ASAP AUTO PARTS WA	REHO 07/12/2023	126884	VEH #21/FILTERS	01-260-520210	REPAIR SUPPLIES - BLD/FLT	164.73
ASAP AUTO PARTS WA	REHO 07/12/2023	126884	JB WELD	01-260-520210	REPAIR SUPPLIES - BLD/FLT	5.63
ASAP AUTO PARTS WA	REHO 07/12/2023	126884	VEH #52/FILTER	01-260-520210	REPAIR SUPPLIES - BLD/FLT	29.52
ASAP AUTO PARTS WA	REHO 07/12/2023	126884	VEH #11/TRANS SPEED SENS.	01-260-520210	REPAIR SUPPLIES - BLD/FLT	20.88
ASAP AUTO PARTS WA	REHO 07/12/2023	126884	TIRE LUBE	01-260-520210	REPAIR SUPPLIES - BLD/FLT	5.61
ASAP AUTO PARTS WA	REHO 07/12/2023	126884	JUMPING JACK FILTER	01-260-520210	REPAIR SUPPLIES - BLD/FLT	3.29
ASAP AUTO PARTS WA	REHO 07/12/2023	126884	VEH #27/OIL FILTER	01-260-520210	REPAIR SUPPLIES - BLD/FLT	4.02
ASAP AUTO PARTS WA	REHO 07/12/2023	126884	BRAKE CLEAN	01-260-520210	REPAIR SUPPLIES - BLD/FLT	71.52
ASAP AUTO PARTS WA	REHO 07/12/2023	126884	VEH #102, SHOP/SANDING D.		REPAIR SUPPLIES - BLD/FLT	87.10
ASAP AUTO PARTS WA	REHO 07/12/2023	126884	SHOP	01-260-520210	REPAIR SUPPLIES - BLD/FLT	228.80
ASAP AUTO PARTS WA		126884	STOCK FUEL FILTER	01-260-520210	REPAIR SUPPLIES - BLD/FLT	6.58
ASAP AUTO PARTS WA		126884	VEH #21/CABIN FILTER	01-260-520210	REPAIR SUPPLIES - BLD/FLT	19.79
			-		Vendor 1306 - ASAP AUTO PARTS WAREHOUSE Total:	1,479.82
Vondor: 1220 ACCOC	ATED BUSINESS TECHNOLOGI	EC				-
ASSOCIATED BUSINESS		126846	BLDB B/PRINTER-SCANNER	01-130-510410	OFFICE SUPPLIES/PRINTING	71.81
ASSOCIATED DUSINESS	12011 00/20/2023	120040	BLUD D/PRINTER-SCANNER	01-130-310410	OFFICE SUPPLIES/PRINTING	/1.81

Palu Check Report					Payment Dates. 0/ 1/202	.5 - 7/51/2025
Vendor Name	Payment Date	Payment Number	Description (Item)	Account Number	Account Name	Amount
ASSOCIATED BUSINESS TECH	H 07/26/2023	126971	BLDG B/PRINTER-SCANNER	01-130-510410	OFFICE SUPPLIES/PRINTING	71.47
					Vendor 1330 - ASSOCIATED BUSINESS TECHNOLOGIES Total:	143.28
Vendor: 1376 - AUTOMOTI						
AUTOMOTIVE SPECIALTY EC	Q 06/13/2023	126766	ROBINAIRE AC MACHINE RE	01-260-520240	TOOLS & SUPPLIES - BLD/FLT	1,104.40
					Vendor 1376 - AUTOMOTIVE SPECIALTY EQUIPMENT Total:	1,104.40
Vendor: 1412 - BAILEY, IAN BAILEY, IAN	06/30/2023	10160	MEALS, MILEAGE/ESRI UC C	01-360-510480	TRAINING & EDUCATION - SY	736.00
5, 122 1, 1, 11	00,00,2020	10100		01 500 510 100	Vendor 1412 - BAILEY, IAN Total:	736.00
Vendor: 1413.5 - BALLARD,	ΔΙΙSTIN					
BALLARD, AUSTIN	07/20/2023	10169	MEMBERSHIP/UACPA	01-110-510430	GENERAL ADMINISTRATIVE	370.00
					Vendor 1413.5 - BALLARD, AUSTIN Total:	370.00
Vendor: 1418 - BARTONS B						
BARTONS BUILDERS MART	07/26/2023	126972	WS 5-17-23 Barton Builders	01-220-520210	REPAIR SUPPLIES - WTR R&R	130.00
					Vendor 1418 - BARTONS BUILDERS MART Total:	130.00
Vendor: 1420 - BATEMAN, BATEMAN, BOBBY	BOBBY 06/29/2023	10158	2023 CDL REIMB/TANKER EN.	01 110 510420	GENERAL ADMINISTRATIVE	61.00
DATEIVIAN, DODDT	00/29/2025	10156	2023 CDL REIMB/TAINER EN.	01-110-510450	Vendor 1420 - BATEMAN, BOBBY Total:	61.00 61.00
Vendor: 1434 - BATTERY SY					Vendol 1420 BATEMAN, BOBBT Total.	01.00
BATTERY SYSTEMS INC	07/19/2023	126935	Unit #15 two (2) new batteri	. 01-260-520210	REPAIR SUPPLIES - BLD/FLT	157.58
					Vendor 1434 - BATTERY SYSTEMS INC Total:	157.58
Vendor: 5134 - BIG D CONS	TRUCTION					
BIG D CONSTRUCTION	07/12/2023	126926	FIRE HYDRANT REFUND	01-000-430990	MISC INCOME	1,609.55
					Vendor 5134 - BIG D CONSTRUCTION Total:	1,609.55
Vendor: 1462 - BIOGRASS S						
BIOGRASS SOD FARMS	06/22/2023	126808	Bigrass Sod Farms	01-220-520210	REPAIR SUPPLIES - WTR R&R	480.00
					Vendor 1462 - BIOGRASS SOD FARMS Total:	480.00
Vendor: 1470 - BLUE STAKE		436999		04 240 540520		4 000 00
BLUE STAKES OF UTAH UTIL		126809 126886	Blue Stakes of Utah 811 Blue Stakes of Utah 811	01-340-510520 01-340-510520	PROFESSIONAL CONSULTING PROFESSIONAL CONSULTING	1,003.90 1,057.70
BLUE STAKES OF UTAH UTIL	1 07/12/2025	120880	Blue Stakes of Otali 811	01-540-510520	Vendor 1470 - BLUE STAKES OF UTAH UTILITY Total:	2,061.60
Vendor: 1471 - BLUEBEAM,	INC					2,001.00
BLUEBEAM, INC.	07/12/2023	126887	BLUEBEAM ANNUAL RENEW	. 01-360-510440	COMPUTER SUPPLIES/EQUI	1,199.00
2202227)	07,12,2020	110007			Vendor 1471 - BLUEBEAM, INC. Total:	1,199.00
Vendor: 1480 - BOB'S LOCK	SAFE & KEY					
BOB'S LOCK SAFE & KEY	07/26/2023	126973	WTR QUALITY ROOM/KEYS	01-130-510220	BUILDINGS & GROUNDS - CU	17.98
BOB'S LOCK SAFE & KEY	07/26/2023	126973	BROKEN DOOR HANDLE	01-360-510220	BUILDINGS & GROUNDS - SYS	445.00
					Vendor 1480 - BOB'S LOCK SAFE & KEY Total:	462.98
Vendor: 1500 - BOWEN CO	LLINS AND ASSOCIATES					
BOWEN COLLINS AND ASSO		126847	Redwood Rd Wtr CM	01-340-520920	INFRASTRUCTURE PURCHAS	2,748.50
BOWEN COLLINS AND ASSO	C07/12/2023	126888	20E:PIONEER WWPS REPLAC.	. 01-340-520920	INFRASTRUCTURE PURCHAS	17,701.25

Vendor Name	Payment Date	Payment Number	Description (Item)	Account Number	Account Name	Amount
BOWEN COLLINS AND ASSO	, C 07/10/2022	126936	Redwood Rd Wtr CM	01-340-520920	INFRASTRUCTURE PURCHAS	4,703.00
BOWEN COLLINS AND ASSO		126936	23G Chesterfield & Warner E.		INFRASTRUCTURE PURCHAS	4,703.00
BOWEN COLLINS AND ASSO		126974	20E:PIONEER WWPS REPLAC.		INFRASTRUCTURE PURCHAS	8,761.75
BOWEN COLLINS AND ASSO	C07/26/2023	126974	20E:PIONEER WWP3 REPLAC.	01-340-520920	Vendor 1500 - BOWEN COLLINS AND ASSOCIATES Total:	34,366.00
					Vendor 1500 - BOWEN COLLINS AND ASSOCIATES TOTAL.	34,300.00
Vendor: 5245 - BRAD REYN						
BRAD REYNOLDS CONSTRUC	CT06/13/2023	126802	BRAD REYNOLDS CONST/AS	01-000-410300	ENGINEERING FEES	1,250.00
					Vendor 5245 - BRAD REYNOLDS CONSTRUCTION Total:	1,250.00
Vendor: 1525 - BRADY INDU	JSTRIES OF UTAH LLC					
BRADY INDUSTRIES OF UTAI	H 07/19/2023	126937	TREATMENT PLANT/DISPENS	01-130-510220	BUILDINGS & GROUNDS - CU	22.60
					Vendor 1525 - BRADY INDUSTRIES OF UTAH LLC Total:	22.60
Vendor: 1527 - BRIDGESTO						
BRIDGESTONE HOSEPOWER		126810	#41-HOSE FOR OIL LINE-OFF .	01-260-520210	REPAIR SUPPLIES - BLD/FLT	28.16
BRIDGESTONE HOSEPOWER		126848	#13 OIL HOSE LINE	01-260-520210	REPAIR SUPPLIES - BLD/FLT	40.94
BRIDGESTONE HOSEPOWER		126975	UNIT #105/HYDRAULIC LINES		TOOLS & SUPPLIES - BLD/FLT	380.00
BRIDGESTONE HOSEPOWER		126975	UNIT #105/HYDRAULIC LINES		TOOLS & SUPPLIES - BLD/FLT	47.73
BRIDGESTONE HOSEPOWER		126975	UNIT #10/HYDRAULIC BALL		REPAIR SUPPLIES - BLD/FLT	68.84
	,,,,	110070		01 100 010110	Vendor 1527 - BRIDGESTONE HOSEPOWER, LLC Total:	565.67
Vandam 1625 - CARCON FL					· · · · · · · · · · · · · · · · · · ·	
Vendor: 1625 - CARSON ELE	•	126222		04 420 540220		424.20
CARSON ELEVATOR, LLC	07/12/2023	126889	2023 3RD QTR ELEVATOR SE.	. 01-130-510220	BUILDINGS & GROUNDS - CU	424.29
					Vendor 1625 - CARSON ELEVATOR, LLC Total:	424.29
Vendor: 1632 - CASIAS, CHA	ARLES					
CASIAS, CHARLES	06/01/2023	10150	EAST REC CLEANUP LUNCH	01-110-510430	GENERAL ADMINISTRATIVE	43.77
					Vendor 1632 - CASIAS, CHARLES Total:	43.77
Vendor: 1650 - CDW GOVE	RNMENT LLC					
CDW GOVERNMENT LLC	06/28/2023	126849	Laptop for Accountant	01-360-510440	COMPUTER SUPPLIES/EQUI	1,212.98
					Vendor 1650 - CDW GOVERNMENT LLC Total:	1,212.98
Vendor: 1670 - CENTRAL VA	ALLEY WATER REC EACILITY					
CENTRAL VALLEY WATER RE		126811	FACILITY OPERATION	01-400-580310	FACILITY OPERATION - C.V.	460,976.83
CENTRAL VALLEY WATER RE		126811	MONTHLY CIP	01-400-580320	PROJECT BETTERMENTS- C.V.	77,907.53
CENTRAL VALLEY WATER RE		126811	PRETREATMENT FIELD	01-400-580340	PRETREATMENT FIELD - C.V.	25,531.50
CENTRAL VALLEY WATER RE		126811	ENTITY LAB WORK	01-400-580350	LABORATORY - C.V.	5,513.00
CENTRAL VALLEY WATER RE		126811	NET LAB COSTS	01-400-580350	LABORATORY - C.V.	14,861.96
CENTRAL VALLEY WATER RE		126811	LOAN PAYMENT	01-400-580380	CVW DEBT SERVICE	487,318.88
CENTRAL VALLEY WATER RE		126938	FACILITY OPERATION	01-400-580310	FACILITY OPERATION - C.V.	300,501.71
CENTRAL VALLEY WATER RE		126938	MONTHLY CIP	01-400-580320	PROJECT BETTERMENTS- C.V.	32,318.91
CENTRAL VALLEY WATER RE		126938	PRETREATMENT FIELD	01-400-580340	PRETREATMENT FIELD - C.V.	26,411.78
CENTRAL VALLEY WATER RE		126938	NET LAB COSTS	01-400-580350	LABORATORY - C.V.	21,633.76
CENTRAL VALLEY WATER RE	C07/19/2023	126938	ENTITY LAB WORK	01-400-580350	LABORATORY - C.V.	1,654.00
CENTRAL VALLEY WATER RE	C07/19/2023	126938	LOAN PAYMENT	01-400-580380	CVW DEBT SERVICE	547,646.25
					Vendor 1670 - CENTRAL VALLEY WATER REC FACILITY Total:	2,002,276.11

						,,
Vendor Name	Payment Date	Payment Number	Description (Item)	Account Number	Account Name	Amount
Vendor: 1680 - CENTURY EC	UIPMENT CO					
CENTURY EQUIPMENT CO	06/28/2023	126850	#102-NEW BACKHOE, STABI	L 01-260-520210	REPAIR SUPPLIES - BLD/FLT	340.00
CENTURY EQUIPMENT CO	06/28/2023	126850	Unit #102 Case Backhoe Fue	el 01-260-520210	REPAIR SUPPLIES - BLD/FLT	108.56
CENTURY EQUIPMENT CO	07/12/2023	126890	102/Grade 8 heat treated bo	ol01-260-520240	TOOLS & SUPPLIES - BLD/FLT	20.95
CENTURY EQUIPMENT CO	07/26/2023	126976	UNIT #105/Backhoe/PM ser	v 01-260-520210	REPAIR SUPPLIES - BLD/FLT	887.07
					Vendor 1680 - CENTURY EQUIPMENT CO Total:	1,356.58
Vendor: 1705 - CH SPENCER	1					
CH SPENCER	06/28/2023	126851	PLEASANT VALLEY WWPS/R	E 01-350-520210	REPAIR SUPPLIES - OPERATOR	3,983.00
					Vendor 1705 - CH SPENCER Total:	3,983.00
Vendor: 1723 - CHEMTECH-	FORD, INC.					
CHEMTECH-FORD, INC.	06/13/2023	126767	WELL 1 SAMPLING	01-231-530270	WATER TESTING FEES	330.00
CHEMTECH-FORD, INC.	06/22/2023	126812	WELL 1 SAMPLING	01-231-530270	WATER TESTING FEES	1,422.00
CHEMTECH-FORD, INC.	06/22/2023	126812	WELL 1 SAMPLING	01-231-530270	WATER TESTING FEES	1,422.00
CHEMTECH-FORD, INC.	06/22/2023	126812	WELL 1 SAMPLING	01-231-530270	WATER TESTING FEES	25.00
CHEMTECH-FORD, INC.	07/26/2023	126977	WELL #17/SAMPLING	01-231-530270	WATER TESTING FEES	290.00
CHEMTECH-FORD, INC.	07/26/2023	126977	WELL #1/SAMPLING	01-231-530270	WATER TESTING FEES	290.00
CHEMTECH-FORD, INC.	07/26/2023	126977	WELL #15/SAMPLING	01-231-530270	WATER TESTING FEES	1,422.00
CHEMTECH-FORD, INC.	07/26/2023	126977	WELL #8/SAMPLING	01-231-530270	WATER TESTING FEES	1,422.00
					Vendor 1723 - CHEMTECH-FORD, INC. Total:	6,623.00
Vendor: 1725.5 - CINTAS CO	RPORATION					
CINTAS CORPORATION	06/13/2023	126768	Floor Mat Cleaning	01-130-510220	BUILDINGS & GROUNDS - CU	127.90
CINTAS CORPORATION	07/12/2023	126891	Floor Mat Cleaning	01-130-510220	BUILDINGS & GROUNDS - CU	127.90
CINTAS CORPORATION	07/12/2023	126891	Floor Mat Cleaning	01-130-510220	BUILDINGS & GROUNDS - CU	127.90
			_		Vendor 1725.5 - CINTAS CORPORATION Total:	383.70
Vendor: 5255 - CITY OF SOU	ITH SALT LAKE					
CITY OF SOUTH SALT LAKE	07/26/2023	DFT0000770	JUN 2023 STRMWTR/3735 S	5 01-230-510460	UTILITIES - WTR	27.00
	-, -,		,		Vendor 5255 - CITY OF SOUTH SALT LAKE Total:	27.00
Vendor: 1730 - CLYDE SNOV						
CLYDE SNOW & SESSIONS	07/12/2023	DFT0000738	MATTER 006400/GENERAL	01-110-510500	LEGAL EXPENSE	4,773.00
CLYDE SNOW & SESSIONS	07/26/2023	DFT0000738	MATTER 006400/GENERAL	01-110-510500	LEGAL EXPENSE	2,673.00
CLYDE SNOW & SESSIONS	07/26/2023	DFT0000771	MATTER 000400/GENERAL		LEGAL EXPENSE	680.00
	0772072025	5110000771	MATTER 007011/GENERAL 2	2 01-110-510500	Vendor 1730 - CLYDE SNOW & SESSIONS Total:	8,126.00
						0,120.00
Vendor: 1735 - CODALE						
CODALE	06/13/2023	126769	VALLEY DOWNS/PARTS	01-350-520210	REPAIR SUPPLIES - OPERATOR	114.84
CODALE	06/13/2023	126769	VALLEY DOWN/PARTS	01-350-520210	REPAIR SUPPLIES - OPERATOR	44.13
					Vendor 1735 - CODALE Total:	158.97
Vendor: 1735.5 - CODY EKK						
CODY EKKER CONSTRUCTION		126770	22D 4100 S and 4700 S - 470		INFRASTRUCTURE PURCHAS	497,595.00
CODY EKKER CONSTRUCTION		126770	RETENTION/22D - PMT NO 2		RETAINAGE	-24,879.75
CODY EKKER CONSTRUCTION	N 07/12/2023	126892	PMT 3/22D:4100 S & 4700 S	01-340-520920	INFRASTRUCTURE PURCHAS	337,503.00

Payment Dates: 6/1/2023 - 7/31/2023

r dia check hepoirt						5 7,51,2025
Vendor Name	Payment Date	Payment Number	Description (Item)	Account Number	Account Name	Amount
CODY EKKER CONSTRUCTION	07/12/2023	126892	RETENTION/22D - PMT NO 3	01-000-210110	RETAINAGE	-16,875.15
					Wendor 1735.5 - CODY EKKER CONSTRUCTION Total:	793,343.10
Vendor: 1736.1 - COLEMAN'S	TELECOM					
COLEMAN'S TELECOM	06/28/2023	126852	MAIN BLDG/FIBER OPTIC JU	01-360-510440	COMPUTER SUPPLIES/EQUI	21.04
					Vendor 1736.1 - COLEMAN'S TELECOM Total:	21.04
Vendor: 1740 - COLONIAL FLA						
COLONIAL FLAG AND SPECIA		126813	FLAG ROTATION	01-130-510220	BUILDINGS & GROUNDS - CU	113.00
COLONIAL FLAG AND SPECIA		126978	UTAH FLAG	01-130-510220	BUILDINGS & GROUNDS - CU	85.84
	07/20/2023	120570		01 150 510220	Vendor 1740 - COLONIAL FLAG AND SPECIALTY CO Total:	198.84
March 1744 601 00101						10004
Vendor: 1741 - COLONIAL LIFE		100771		01 000 220500		07.10
COLONIAL LIFE & ACCIDENT		126771	MAY W/H - EMP #204, #239		HEALTH INSURANCE PAYABLE	-97.16
COLONIAL LIFE & ACCIDENT COLONIAL LIFE & ACCIDENT		126771 126771	COLONIAL LIFE INS AFTER TAX COLONIAL LIFE INS PRETAX	01-000-220500	HEALTH INSURANCE PAYABLE HEALTH INSURANCE PAYABLE	239.92 108.75
COLONIAL LIFE & ACCIDENT		126771	COLONIAL LIFE INS AFTER TAX		HEALTH INSURANCE PAYABLE HEALTH INSURANCE PAYABLE	239.92
COLONIAL LIFE & ACCIDENT		126771	COLONIAL LIFE INS PRETAX		HEALTH INSURANCE PAYABLE HEALTH INSURANCE PAYABLE	239.92 108.75
COLONIAL LIFE & ACCIDENT		126893	COLONIAL W/H ADJ - EMP #		HEALTH INSURANCE PAYABLE	-68.10
COLONIAL LIFE & ACCIDENT		126893	COLONIAL LIFE INS AFTER TAX		HEALTH INSURANCE PAYABLE	239.92
COLONIAL LIFE & ACCIDENT		126893		01-000-220500	HEALTH INSURANCE PAYABLE	128.26
COLONIAL LIFE & ACCIDENT		126893	COLONIAL LIFE INS AFTER TAX		HEALTH INSURANCE PAYABLE	239.92
COLONIAL LIFE & ACCIDENT		126893	COLONIAL LIFE INS PRETAX		HEALTH INSURANCE PAYABLE	128.26
					Wendor 1741 - COLONIAL LIFE & ACCIDENT INSURANCE Total:	1,268.44
Vender: F122 COLUMPUS FC						,
Vendor: 5133 - COLUMBUS FC COLUMBUS FOUNDATION, I	•	126798	MAY 2023 DOCUMENT SHRE	01 110 510420	GENERAL ADMINISTRATIVE	37.00
COLUMBUS FOUNDATION, I		126925	JUN 2023 DOCUMENT SHRE		GENERAL ADMINISTRATIVE	37.00
COLONIBUST CONDATION, I	07/12/2023	120925	JUN 2023 DOCUMENT SITKE	01-110-510450	Vendor 5133 - COLUMBUS FOUNDATION, INC. Total:	74.00
					Vendor 5155 - Colombos roombarion, inc. rotai.	74.00
Vendor: 1785 - COP CONSTRU		100770			5571111.05	4 5 3 9 9 5
COP CONSTRUCTION LLC	06/13/2023	126772	RETENTION/20E - PMT NO 12			-4,539.95
COP CONSTRUCTION LLC	06/13/2023	126772	PMT #12/20E:PIONEER WWP.		INFRASTRUCTURE PURCHAS	86,259.19
COP CONSTRUCTION LLC	06/13/2023	126772	RETENTION/20E - PMT NO 12		INFRASTRUCTURE PURCHAS	4,539.95
COP CONSTRUCTION LLC COP CONSTRUCTION LLC	06/22/2023 06/22/2023	126814 126814	RETENTION/20E - PMT NO 13 RETENTION/20E - PMT NO 13		RETAINAGE INFRASTRUCTURE PURCHAS	-11,105.90 11,105.90
COP CONSTRUCTION LLC	06/22/2023	126814	PMT #13/20E:PIONEER WWP.		INFRASTRUCTURE PURCHAS	211,012.01
COP CONSTRUCTION LEC	00/22/2023	120014	PINT #13/20E.PIONEER WWP.	01-540-520920	Vendor 1785 - COP CONSTRUCTION LLC Total:	297,271.20
						237,271.20
Vendor: 1819.8 - CRAMER MA	-					
CRAMER MARKETING	07/26/2023	126979	LASER AP CHECKS (4,000)	01-110-510540	BANKING & BONDING EXPEN	501.50
					Vendor 1819.8 - CRAMER MARKETING Total:	501.50
Vendor: 1837 - CRS ENGINEER	S					
CRS ENGINEERS	06/13/2023	126773	22C:LAKE PARK/MERRY LANE.		INFRASTRUCTURE PURCHAS	1,181.25
CRS ENGINEERS	06/28/2023	126853	Well Wtr Quality Analysis &		PROFESSIONAL CONSULTING	4,804.11
CRS ENGINEERS	06/28/2023	126853	22C:LAKE PARK/MERRY LANE.	01-340-520920	INFRASTRUCTURE PURCHAS	2,225.00

Palu Check Report					Payment Dates. 0/1/202	.5 - 7/51/2025
Vendor Name	Payment Date	Payment Number	Description (Item)	Account Number	Account Name	Amount
CRS ENGINEERS	07/26/2023	126980	22C:LAKE PARK/MERRY LAN	E01-340-520920	INFRASTRUCTURE PURCHAS	1,856.25
					Vendor 1837 - CRS ENGINEERS Total:	10,066.61
Vendor: 1845 - CRUS OIL, ING	C.					
CRUS OIL, INC.	06/28/2023	126854	BULK OIL AND ANTIFREEZE F	01-260-520210	REPAIR SUPPLIES - BLD/FLT	1,134.10
					Vendor 1845 - CRUS OIL, INC. Total:	1,134.10
Vendor: 1875 - CUMMINS RC	DCKY MTN LLC					
CUMMINS ROCKY MTN LLC	06/22/2023	126815	#31-OIL SENSOR	01-260-520210	REPAIR SUPPLIES - BLD/FLT	28.82
CUMMINS ROCKY MTN LLC	06/28/2023	126855	#31 GENERATOR FUEL REGU	01-260-520210	REPAIR SUPPLIES - BLD/FLT	121.62
CUMMINS ROCKY MTN LLC	06/28/2023	126855	#31 GENERATOR DIAGNOSIS	01-260-520210	REPAIR SUPPLIES - BLD/FLT	452.76
CUMMINS ROCKY MTN LLC	06/28/2023	126855	#31 GENERATOR MOTHERB.	01-260-520210	REPAIR SUPPLIES - BLD/FLT	809.83
CUMMINS ROCKY MTN LLC	06/28/2023	126855	#31 GENERATOR MOTHERB.	01-260-520210	REPAIR SUPPLIES - BLD/FLT	-809.83
					Vendor 1875 - CUMMINS ROCKY MTN LLC Total:	603.20
Vendor: 1922 - DAWSON INF	RASTRUCTURE SOLUTIO	DNS				
DAWSON INFRASTRUCTURE .	07/26/2023	126981	UNIT #31/Camera Lens	01-240-520210	REPAIR SUPPLIES - WW MAI	500.00
DAWSON INFRASTRUCTURE .	07/26/2023	126981	UNIT #31/Camera Lens	01-240-520210	REPAIR SUPPLIES - WW MAI	250.89
DAWSON INFRASTRUCTURE .	07/26/2023	126981	UNIT #35/Tractor/Motor Dri	01-240-520210	REPAIR SUPPLIES - WW MAI	1,509.90
DAWSON INFRASTRUCTURE .	07/26/2023	126981	UNIT #35/CCTV REPAIR	01-240-520240	TOOLS & SUPPLIES - WW MA	1,940.66
					Vendor 1922 - DAWSON INFRASTRUCTURE SOLUTIONS Total:	4,201.45
Vendor: 5114 - DEJA VIEW IN	IC.					
DEJA VIEW INC.	06/13/2023	126796	External Window Cleaning	01-130-510220	BUILDINGS & GROUNDS - CU	485.00
					Vendor 5114 - DEJA VIEW INC. Total:	485.00
Vendor: 1930 - DENTAL SELE	ст					
DENTAL SELECT	06/13/2023	126774	JUN 2023 EMP ADJUSTMEN	rs 01-110-500130	HEALTH INSURANCE - MGMT	-0.01
DENTAL SELECT	06/13/2023	126774	RETIREE DENTAL INS	01-110-500130	HEALTH INSURANCE - MGMT	428.91
DENTAL SELECT	06/13/2023	126774	JUN 2023 EMP ADJUSTMEN	rs 01-120-500130	HEALTH INSURANCE - HR	-0.01
DENTAL SELECT	06/13/2023	126774	JUN 2023 EMP ADJUSTMEN	rs 01-130-500130	HEALTH INSURANCE - CUST S	-0.01
DENTAL SELECT	06/13/2023	126774	TERM EMPLOYEE DENTAL - #	ŧ 01-130-500130	HEALTH INSURANCE - CUST S	-99.28
DENTAL SELECT	06/13/2023	126774	TERM EMPLOYEE DENTAL - #	ŧ 01-140-500130	HEALTH INSURANCE - METERS	-99.28
DENTAL SELECT	06/13/2023	126774	JUN 2023 EMP ADJUSTMEN	rs 01-140-500130	HEALTH INSURANCE - METERS	-0.02
DENTAL SELECT	06/13/2023	126774	NEW EMPLOYEE DENTAL - #	01-220-500130	HEALTH INSURANCE - WTR	99.28
DENTAL SELECT	06/13/2023	126774	NEW EMPLOYEE DENTAL - #	01-220-500130	HEALTH INSURANCE - WTR	-99.28
DENTAL SELECT	06/13/2023	126774	NEW EMPLOYEE DENTAL - #	01-220-500130	HEALTH INSURANCE - WTR	-31.78
DENTAL SELECT	06/13/2023	126774	JUN 2023 EMP ADJUSTMEN	rs 01-220-500130	HEALTH INSURANCE - WTR	-0.04
DENTAL SELECT	06/13/2023	126774	JUN 2023 EMP ADJUSTMEN	rs 01-230-500130	HEALTH INSURANCE - WTR	-0.01
DENTAL SELECT	06/13/2023	126774	NEW EMPLOYEE DENTAL - #	01-230-500130	HEALTH INSURANCE - WTR	-99.28
DENTAL SELECT	06/13/2023	126774	NEW EMPLOYEE DENTAL - #	01-240-500130	HEALTH INSURANCE - WW	-99.28
DENTAL SELECT	06/13/2023	126774	JUN 2023 EMP ADJUSTMEN	rs 01-240-500130	HEALTH INSURANCE - WW	-0.01
DENTAL SELECT	06/13/2023	126774	NEW EMPLOYEE DENTAL - #	01-260-500130	HEALTH INSURANCE - BLD/FL	31.78
	06/13/2023	126774	JUN 2023 EMP ADJUSTMEN	rs 01-320-500130	HEALTH INSURANCE - SURV/	-0.01
DENTAL SELECT						
DENTAL SELECT	06/13/2023	126774	JUN 2023 EMP ADJUSTMEN	rs 01-340-500130	HEALTH INSURANCE - ENG	-0.01
	06/13/2023 06/13/2023	126774 126774	JUN 2023 EMP ADJUSTMENT DENTAL INSURANCE FAMILY		HEALTH INSURANCE - ENG HEALTH INSURANCE PAYABLE	-0.01 3,276.24

						, ,
Vendor Name	Payment Date	Payment Number	Description (Item)	Account Number	Account Name	Amount
DENTAL SELECT	06/13/2023	126774	DENTAL INSURANCE FAMILY	01-000-220500	HEALTH INSURANCE PAYABLE	49.64
DENTAL SELECT	06/13/2023	126774	DENTAL INSURANCE FAMILY	01-000-220500	HEALTH INSURANCE PAYABLE	2,928.76
DENTAL SELECT	06/13/2023	126774	DENTAL INSURANCE SINGLE	01-000-220500	HEALTH INSURANCE PAYABLE	206.70
					Vendor 1930 - DENTAL SELECT Total:	6,731.49
Vendor: 1934 - DESERET NE	WS					
DESERET NEWS	07/12/2023	126894	DRINKING WTR CONSUMER .	01-110-510500	LEGAL EXPENSE	24.05
					Vendor 1934 - DESERET NEWS Total:	24.05
Vendor: 1935 - DESIGN WE	ST ARCHITECTS					
DESIGN WEST ARCHITECTS	06/13/2023	126775	Building A Reroof Design	01-340-520920	INFRASTRUCTURE PURCHAS	12,614.80
DESIGN WEST ARCHITECTS	06/13/2023	126775	Building A 2nd Floor Progra	01-340-520920	INFRASTRUCTURE PURCHAS	595.00
					Vendor 1935 - DESIGN WEST ARCHITECTS Total:	13,209.80
Vendor: 1942 - DETECTION	INSTRUMENTS CORP					
DETECTION INSTRUMENTS		126895	Odor Logger Calibration	01-240-520240	TOOLS & SUPPLIES - WW MA	129.53
	, ,				Vendor 1942 - DETECTION INSTRUMENTS CORP Total:	129.53
Vendor: 5140 - DGREEN LLC						
DGREEN LLC	06/13/2023	126799	DGREEN/FIRE HYDRANT REF	01-000-//30990	MISC INCOME	563.20
	00/13/2023	120735	DORLEN/TIKE HTDRANT KET.	. 01-000-430350	Vendor 5140 - DGREEN LLC Total:	563.20
						500120
Vendor: 5249 - DIAMOND T		12002		01 000 420000	MICCINICOME	1 646 72
DIAMOND TREE EXPERTS	06/13/2023	126803	DIAMOND TREE/FIRE HYDRA.	01-000-430990	MISC INCOME Vendor 5249 - DIAMOND TREE EXPERTS Total:	1,646.72
					vendor 5249 - DIAMOND TREE EXPERTS Total:	1,646.72
Vendor: 1980 - DOMINION						
DOMINION ENERGY	06/13/2023	126776	MAY 2023 MONTHLY CHARG		UTILITIES - MGMT	1,088.99
DOMINION ENERGY	06/13/2023	126776	MAY 2023 MONTHLY CHARG		UTILITIES - WTR	486.67
DOMINION ENERGY	06/13/2023	126776	MAY 2023 MONTHLY CHARG		UTILITIES - WW	610.72
DOMINION ENERGY	06/28/2023	126856	JUN 2023 MONTHLY CHARGE		UTILITIES - MGMT	583.56
DOMINION ENERGY DOMINION ENERGY	06/28/2023 06/28/2023	126856 126856	JUN 2023 MONTHLY CHARGE JUN 2023 MONTHLY CHARGE		UTILITIES - WTR UTILITIES - WW	157.92 36.04
DOMINION ENERGY	00/28/2025	120650	JUN 2023 MONTHET CHARGE	3 01-240-310400	Vendor 1980 - DOMINION ENERGY Total:	2,963.90
					Vendor 1980 - Dowintion Energy Total.	2,903.90
Vendor: 2015 - DRANEY, SH		10157				450.00
DRANEY, SHAWN RYAN	06/22/2023	10157	2023 BOOT REIMBURSEMEN	01-210-510490	SAFETY EXPENSE	150.00
					Vendor 2015 - DRANEY, SHAWN RYAN Total:	150.00
Vendor: 5195 - ECOBRITE F						
ECOBRITE FRANCHISING	06/13/2023	126800	Janitorial Cleaning for 2023	01-130-510220	BUILDINGS & GROUNDS - CU	2,340.90
ECOBRITE FRANCHISING	07/12/2023	126928	Janitorial Cleaning for 2023	01-130-510220	BUILDINGS & GROUNDS - CU	2,340.90
					Vendor 5195 - ECOBRITE FRANCHISING Total:	4,681.80
Vendor: 2070 - ECT SALES A	ND SERVICE					
ECT SALES AND SERVICE	07/19/2023	126939	ANDRA BOOSTER/TROUBLES.	01-360-510440	COMPUTER SUPPLIES/EQUI	249.00
					Vendor 2070 - ECT SALES AND SERVICE Total:	249.00
Vendor: 2072 - EDA ARCHIT	ECTS, INC.					
EDA ARCHITECTS, INC.	07/12/2023	126896	20G:BLDG B REMODEL & EXP	01-340-520920	INFRASTRUCTURE PURCHAS	1,909.08

Payment Dates: 6/1/2023 - 7/31/2023

Palu Check Report					Payment Dates. 6/1/202	.5 - 7/51/2025
Vendor Name	Payment Date	Payment Number	Description (Item)	Account Number	Account Name	Amount
EDA ARCHITECTS, INC.	07/19/2023	126940	20G:BLDG B REMODEL & EXP	01-340-520920	INFRASTRUCTURE PURCHAS	12,358.00
					Wendor 2072 - EDA ARCHITECTS, INC. Total:	14,267.08
Vendor: 2102 - ENTERPRIS	SE FM TRUST					
ENTERPRISE FM TRUST	06/13/2023	126777	UNIT 53 LEASE CHARGES	01-260-510235	VEHICLE LEASE	623.32
ENTERPRISE FM TRUST	06/13/2023	126777	UNIT 54 LEASE CHARGES	01-260-510235	VEHICLE LEASE	684.80
ENTERPRISE FM TRUST	06/13/2023	126777	UNIT 52 LEASE CHARGES	01-260-510235	VEHICLE LEASE	533.84
ENTERPRISE FM TRUST	06/13/2023	126777	UNIT 27 LEASE CHARGES	01-260-510235	VEHICLE LEASE	533.84
ENTERPRISE FM TRUST	06/13/2023	126777	UNIT 55 LEASE CHARGES	01-260-510235	VEHICLE LEASE	533.84
ENTERPRISE FM TRUST	06/13/2023	126777	UNIT 1 LEASE CHARGES	01-260-510235	VEHICLE LEASE	698.33
ENTERPRISE FM TRUST	06/13/2023	126777	UNIT 12 LEASE CHARGES	01-260-510235	VEHICLE LEASE	541.91
ENTERPRISE FM TRUST	06/13/2023	126777	UNIT 60 LEASE CHARGES	01-260-510235	VEHICLE LEASE	616.91
ENTERPRISE FM TRUST	06/13/2023	126777	UNIT 47 LEASE CHARGES	01-260-510235	VEHICLE LEASE	682.78
ENTERPRISE FM TRUST	06/13/2023	126777	UNIT 21 LEASE CHARGES	01-260-510235	VEHICLE LEASE	2,052.07
ENTERPRISE FM TRUST	06/13/2023	126777	UNIT 28 LEASE CHARGES	01-260-510235	VEHICLE LEASE	289.09
ENTERPRISE FM TRUST	07/19/2023	126941	UNIT 28 LEASE CHARGES	01-260-510235	VEHICLE LEASE	289.09
ENTERPRISE FM TRUST	07/19/2023	126941	UNIT 53 LEASE CHARGES	01-260-510235	VEHICLE LEASE	623.32
ENTERPRISE FM TRUST	07/19/2023	126941	UNIT 12 LEASE CHARGES	01-260-510235	VEHICLE LEASE	541.91
ENTERPRISE FM TRUST	07/19/2023	126941	UNIT 55 LEASE CHARGES	01-260-510235	VEHICLE LEASE	533.84
ENTERPRISE FM TRUST	07/19/2023	126941	UNIT 52 LEASE CHARGES	01-260-510235	VEHICLE LEASE	533.84
ENTERPRISE FM TRUST	07/19/2023	126941	UNIT 27 LEASE CHARGES	01-260-510235	VEHICLE LEASE	533.84
ENTERPRISE FM TRUST	07/19/2023	126941	UNIT 21 LEASE CHARGES	01-260-510235	VEHICLE LEASE	2,052.07
ENTERPRISE FM TRUST	07/19/2023	126941	UNIT 1 LEASE CHARGES	01-260-510235	VEHICLE LEASE	698.33
ENTERPRISE FM TRUST	07/19/2023	126941	UNIT 54 LEASE CHARGES	01-260-510235	VEHICLE LEASE	684.80
ENTERPRISE FM TRUST	07/19/2023	126941	UNIT 47 LEASE CHARGES	01-260-510235	VEHICLE LEASE	682.78
ENTERPRISE FM TRUST	07/19/2023	126941	UNIT 60 LEASE CHARGES	01-260-510235	VEHICLE LEASE	616.91
					Vendor 2102 - ENTERPRISE FM TRUST Total:	15,581.46
Vendor: 2103 - ENVIRONN	INTAL PRODUCTS & ACC	ESSORIES				
ENVIRONMENTAL PRODUC	CTS06/28/2023	126857	VALVE MACHINE VACUUM	01-260-520210	REPAIR SUPPLIES - BLD/FLT	36.50
ENVIRONMENTAL PRODUC		126857	VALVE MACHINE VACUUM	01-260-520210	REPAIR SUPPLIES - BLD/FLT	567.87
	, -,				Vendor 2103 - ENVIRONMENTAL PRODUCTS & ACCESSORIES Total:	604.37
Vendor: 2105 - ENVIRONN	/FNTAL RESPONSE & REM	FDIATION				
ENVIRONMENTAL RESPON		126858	2024 INS RENEWAL/UNDRG.	. 01-260-510230	VEHICLE FUEL - BLD/FLT MAI	300.00
	, - ,				Vendor 2105 - ENVIRONMENTAL RESPONSE & REMEDIATION Total:	300.00
Vendor: 2140 - ERIKS NOR	TH AMERICA. INC.					
ERIKS NORTH AMERICA, IN	•	126778	SHOP-HOSE FOR USED OIL P.	. 01-260-520240	TOOLS & SUPPLIES - BLD/FLT	290.53
					Wendor 2140 - ERIKS NORTH AMERICA, INC. Total:	290.53
Vendor: 2184.1 - FASTENA	AL COMPANY					
FASTENAL COMPANY	06/28/2023	126859	PPE VENDING FEE	01-210-510490	SAFETY EXPENSE	20.00
FASTENAL COMPANY	07/26/2023	126982	PPE VENDING FEE	01-210-510490	SAFETY EXPENSE	20.00
					Vendor 2184.1 - FASTENAL COMPANY Total:	40.00
Vendor: 2188 - FERGUSON	I ENTERPRISES, INC					
FERGUSON ENTERPRISES,		DFT0000712	Test Bench Retro Fit Kit & Ta.	01-340-520920	INFRASTRUCTURE PURCHAS	89,887.46
,						

Vendor Name	Payment Date	Payment Number	Description (Item)	Account Number	Account Name	Amount
FERGUSON ENTERPRISES, IN	C 06/22/2023	DFT0000712	May Water Systems Repair P.	01-220-520210	REPAIR SUPPLIES - WTR R&R	186.30
FERGUSON ENTERPRISES, IN	C 06/22/2023	DFT0000712	Valve Box Risers	01-230-520210	REPAIR SUPPLIES - WTR MAI	202.80
FERGUSON ENTERPRISES, IN	C 06/22/2023	DFT0000712	May Water Systems Repair P.	01-220-520210	REPAIR SUPPLIES - WTR R&R	5.09
FERGUSON ENTERPRISES, IN	C 06/22/2023	DFT0000712	May Water Systems Repair P.	01-220-520210	REPAIR SUPPLIES - WTR R&R	1,396.00
FERGUSON ENTERPRISES, IN		DFT0000712	May Water Systems Repair P.	01-220-520210	REPAIR SUPPLIES - WTR R&R	560.00
FERGUSON ENTERPRISES, IN	C 06/22/2023	DFT0000712	May Water Systems Repair P.	01-220-520210	REPAIR SUPPLIES - WTR R&R	171.35
FERGUSON ENTERPRISES, IN	C 06/22/2023	DFT0000712	May Water Systems Repair P.	01-220-520210	REPAIR SUPPLIES - WTR R&R	681.26
FERGUSON ENTERPRISES, IN	C 06/22/2023	DFT0000712	May Water Systems Repair P.	01-220-520210	REPAIR SUPPLIES - WTR R&R	553.54
FERGUSON ENTERPRISES, IN		DFT0000712	Ferguson Waterworks Vavle	01-230-520210	REPAIR SUPPLIES - WTR MAI	5,480.00
FERGUSON ENTERPRISES, IN		DFT0000765	Ford meter gaskets FGT33	01-140-520210	REPAIR SUPPLIES - METER	56.00
FERGUSON ENTERPRISES, IN	C 07/19/2023	DFT0000765	Ferguson Water Works Fire	01-230-520210	REPAIR SUPPLIES - WTR MAI	7,900.00
FERGUSON ENTERPRISES, IN	C 07/19/2023	DFT0000765	Repair Parts for Water Syste	. 01-220-520210	REPAIR SUPPLIES - WTR R&R	171.48
FERGUSON ENTERPRISES, IN	C 07/19/2023	DFT0000765	BRASS TEE	01-340-520920	INFRASTRUCTURE PURCHAS	54.50
FERGUSON ENTERPRISES, IN	C 07/19/2023	DFT0000765	Repair Parts for Water Syste	. 01-220-520210	REPAIR SUPPLIES - WTR R&R	33.46
					Vendor 2188 - FERGUSON ENTERPRISES, INC Total:	107,339.24
Vendor: 5115 - FIRST DIGITA	L COMMUNICATIONS. LLC				New Meter Test Bench and Various Inventor	y Supplies
FIRST DIGITAL COMMUNICA	-	126838	Phone Service Provider	01-360-510470	TELEPHONE	2,276.60
FIRST DIGITAL COMMUNICA		126924	Phone Service Provider	01-360-510470	TELEPHONE	2,273.67
					Vendor 5115 - FIRST DIGITAL COMMUNICATIONS, LLC Total:	4,550.27
Vendor: 2236 - FITNESS MA						·
FITNESS MACHINE TECHNICI		126897	EMPLOYEE GYM SERVICE	01-000-220700	EMPLOYEE RESERVE - GYM	125.00
	07/12/2023	120837		01-000-220700	Vendor 2236 - FITNESS MACHINE TECHNICIANS Total:	125.00
						125.00
Vendor: 2241 - FLEET PRIDE						
FLEET PRIDE	06/13/2023	126779	#13, PM FILTERS	01-260-520210	REPAIR SUPPLIES - BLD/FLT	29.00
FLEET PRIDE	06/22/2023	126816	Unit #26 - PM Filters & Oil P		REPAIR SUPPLIES - BLD/FLT	416.62
FLEET PRIDE	06/22/2023	126816	Unit #26 - PM Filters & Oil P		REPAIR SUPPLIES - BLD/FLT	-46.52
FLEET PRIDE	06/22/2023	126816	Unit #26 - PM Filters & Oil P		REPAIR SUPPLIES - BLD/FLT	29.00
FLEET PRIDE	06/22/2023	126816	#26-BACKUP LIGHT	01-260-520210	REPAIR SUPPLIES - BLD/FLT	18.98
FLEET PRIDE	06/22/2023	126816	#58-FUEL FILTER AND OIL PA		REPAIR SUPPLIES - BLD/FLT	220.57
FLEET PRIDE	06/28/2023	126860	#13 TRANSMISSION OIL	01-260-520210	REPAIR SUPPLIES - BLD/FLT	201.60
FLEET PRIDE	06/28/2023	126860	Unit #13 Pumps Shaft and M.		REPAIR SUPPLIES - BLD/FLT	447.98
FLEET PRIDE	06/28/2023	126860	Unit #13 Pumps Shaft and M		REPAIR SUPPLIES - BLD/FLT	-410.00
FLEET PRIDE	06/28/2023	126860	#2/STOCK/LIGHTS	01-260-520210	REPAIR SUPPLIES - BLD/FLT	44.22
FLEET PRIDE	07/12/2023	126898	20/MARKER LIGHT AND PIGT.		REPAIR SUPPLIES - BLD/FLT	45.25
FLEET PRIDE	07/26/2023	126983	UNIT #29/FILTERS FOR PM S		REPAIR SUPPLIES - BLD/FLT	194.02
FLEET PRIDE	07/26/2023	126983	#10 PM SERVICE FILTERS	01-260-520210	REPAIR SUPPLIES - BLD/FLT	223.13
FLEET PRIDE	07/26/2023	126983	UNIT #4/PM SERVICE FILTERS	01-260-520210	REPAIR SUPPLIES - BLD/FLT	518.51
					Vendor 2241 - FLEET PRIDE Total:	1,932.36
Vendor: 5158 - FRONT LINE	•					
FRONT LINE SALES, INC.	06/28/2023	126876	Safety Glasses	01-210-510490	SAFETY EXPENSE	134.76
					Vendor 5158 - FRONT LINE SALES, INC. Total:	134.76

r dia check hepoire				rayment bates. 0/1/201	20 770172020
Vendor Name	Payment Date	Payment Number	Description (Item) Account Number	Account Name	Amount
Vendor: 2326 - GALLEGOS	5, JUSTIN				
GALLEGOS, JUSTIN	06/14/2023	10154	IT & OPS GOAL CELEBRATION 01-110-510430	GENERAL ADMINISTRATIVE	99.12
				Vendor 2326 - GALLEGOS, JUSTIN Total:	99.12
Vendor: 2340 - GENEVA R	OCK PRODUCTS				
GENEVA ROCK PRODUCTS	06/22/2023	DFT0000713	Fill Dirt for 2023 Capital Proj 01-340-520920	INFRASTRUCTURE PURCHAS	5,818.02
GENEVA ROCK PRODUCTS	06/22/2023	DFT0000713	Fill Dirt for 2023 Capital Proj 01-340-520920	INFRASTRUCTURE PURCHAS	7,024.80
GENEVA ROCK PRODUCTS	06/22/2023	DFT0000713	Fill Dirt for 2023 Capital Proj 01-340-520920	INFRASTRUCTURE PURCHAS	4,750.86
				Vendor 2340 - GENEVA ROCK PRODUCTS Total:	17,593.68
Vendor: 5191 - GMES, LLC				Fill Dirt for 2700 W. and Fire Hydra	ant Projects
GMES, LLC	07/19/2023	126964	Reflective Tape 01-210-510490	SAFETY EXPENSE	114.16
				Vendor 5191 - GMES, LLC Total:	114.16
Vendor: 2370 - GOLDSTRE	ET DESIGN AGENCY, INC				
GOLDSTREET DESIGN AGE	NC 07/26/2023	126984	Water Quality Report 01-231-530270	WATER TESTING FEES	2,750.00
				Vendor 2370 - GOLDSTREET DESIGN AGENCY, INC Total:	2,750.00
Vendor: 2380 - GRAINGER					
GRAINGER INC	06/13/2023	126781	Grainger Lab coats and booti 01-231-530270	WATER TESTING FEES	109.22
GRAINGER INC	06/13/2023	126781	Grainger Lab coats and booti 01-231-530270	WATER TESTING FEES	350.58
GRAINGER INC	06/22/2023	126817	Grainger PSI water gauge 01-230-520240	TOOLS & SUPPLIES - WTR MA	128.90
GRAINGER INC	06/22/2023	126817	Grainger PSI water gauge 01-230-520240	TOOLS & SUPPLIES - WTR MA	-128.90
GRAINGER INC	06/22/2023	126817	DECKER MAIN/GRINDER SYS 01-350-520210	REPAIR SUPPLIES - OPERATOR	21.42
GRAINGER INC	06/22/2023	126817	Grainger PSI water gauge 01-230-520240	TOOLS & SUPPLIES - WTR MA	66.82
GRAINGER INC	06/22/2023	126817	SHOP-AIR MANIFOLD FOR U 01-260-520240	TOOLS & SUPPLIES - BLD/FLT	4.36
GRAINGER INC	06/22/2023	126817	SHOP-AIR MANIFOLD FOR U 01-260-520240	TOOLS & SUPPLIES - BLD/FLT	350.00
GRAINGER INC	06/28/2023	126861	RESPIRATORS/METERS, WTR 01-210-510490	SAFETY EXPENSE	763.00
GRAINGER INC	07/19/2023	126942	SUPPLIES 01-210-510490	SAFETY EXPENSE	48.42
GRAINGER INC	07/26/2023	126985	SHOP-CUTTING OIL FOR WET 01-260-520210	REPAIR SUPPLIES - BLD/FLT	189.11
				Vendor 2380 - GRAINGER INC Total:	1,902.93
Vendor: 2440.3 - GREGOR	Y, JEREMY				
GREGORY, JEREMY	06/14/2023	10155	AIRFARE/ACE CONF - EMP #201-340-510480	TRAINING & EDUCATION - E	639.96
GREGORY, JEREMY	06/30/2023	10161	LODGING,MEALS,TRANS/A 01-340-510480	TRAINING & EDUCATION - E	1,563.93
				Vendor 2440.3 - GREGORY, JEREMY Total:	2,203.89
Vendor: 2490 - HANSEN, A	ALLEN & LUCE, INC.				
HANSEN, ALLEN & LUCE, II	NC. 06/28/2023	126862	20D Kent Booster PS Constru01-340-520920	INFRASTRUCTURE PURCHAS	10,434.09
HANSEN, ALLEN & LUCE, II	NC. 07/26/2023	126987	20D Kent Booster PS Constru 01-340-520920	INFRASTRUCTURE PURCHAS	6,519.56
				Vendor 2490 - HANSEN, ALLEN & LUCE, INC. Total:	16,953.65
Vendor: 2532 - HEALTHEO	QUITY INC				
HEALTHEQUITY INC	06/01/2023	DFT0000666	HEALTH SAVINGS ACCOUNT 01-000-220900	CAFETERIA PLAN PAYABLE	255.40
HEALTHEQUITY INC	06/08/2023	DFT0000680	HEALTH SAVINGS ACCOUNT 01-000-220900	CAFETERIA PLAN PAYABLE	11,239.82
HEALTHEQUITY INC	06/22/2023	DFT0000702	HEALTH SAVINGS ACCOUNT 01-000-220900	CAFETERIA PLAN PAYABLE	11,239.82
HEALTHEQUITY INC	07/06/2023	DFT0000727	HEALTH SAVINGS ACCOUNT 01-000-220900	CAFETERIA PLAN PAYABLE	11,255.19

Vendor Name	Payment Date	Payment Number	Description (Item)	Account Number	Account Name	Amou
HEALTHEQUITY INC	07/20/2023	DFT0000755	HEALTH SAVINGS ACCOUNT	01-000-220900	CAFETERIA PLAN PAYABLE	12,312.8
					Vendor 2532 - HEALTHEQUITY INC Total:	46,303.1
Vendor: 2538 - HELM, JA	SON					
HELM, JASON	07/20/2023	10170	STAFF EDUCATION	01-110-510480	TRAINING & EDUCATION - M	162.7
					Vendor 2538 - HELM, JASON Total:	162.7
Vendor: 2590 - HOME DI	EPOT CREDIT SERVICES					
HOME DEPOT CREDIT SEI	RVIC06/22/2023	126818	SECURE BIN FOR RECYCLING;	01-140-520240	TOOLS & SUPPLIES - METERS	45.5
HOME DEPOT CREDIT SEI	RVIC06/22/2023	126818	WELL 7 SUPPLIES	01-220-520210	REPAIR SUPPLIES - WTR R&R	124.9
HOME DEPOT CREDIT SEI	RVIC06/22/2023	126818	OFFICE FAN	01-220-520210	REPAIR SUPPLIES - WTR R&R	49.9
HOME DEPOT CREDIT SEI	RVIC06/22/2023	126818	#21/MESH CLOTH, SEALANT	01-220-520210	REPAIR SUPPLIES - WTR R&R	43.0
HOME DEPOT CREDIT SEI	RVIC06/22/2023	126818	GRINDER, PVC CUTTER, BRO.	. 01-220-520240	TOOLS & SUPPLIES - WTR R&R	262.7
HOME DEPOT CREDIT SEI	RVIC06/22/2023	126818	TOOLS	01-220-520240	TOOLS & SUPPLIES - WTR R&R	217.2
HOME DEPOT CREDIT SEI	RVIC06/22/2023	126818	GASOLINE CANS	01-220-520240	TOOLS & SUPPLIES - WTR R&R	149.9
HOME DEPOT CREDIT SEI	RVIC06/22/2023	126818	#39/WATER JUG	01-220-520240	TOOLS & SUPPLIES - WTR R&R	24.9
HOME DEPOT CREDIT SEI	RVIC06/22/2023	126818	#30/TOOLS	01-230-520210	REPAIR SUPPLIES - WTR MAI	39.9
HOME DEPOT CREDIT SEI	RVIC06/22/2023	126818	UNIT 9 CONCRETE	01-230-520210	REPAIR SUPPLIES - WTR MAI	34.6
HOME DEPOT CREDIT SEI	RVIC06/22/2023	126818	#9/TOOLS	01-230-520240	TOOLS & SUPPLIES - WTR MA	74.9
HOME DEPOT CREDIT SEI	RVIC06/22/2023	126818	AIR COMPRESSOR ACCESSOR	01-240-520240	TOOLS & SUPPLIES - WW MA	76.0
HOME DEPOT CREDIT SEI	RVIC06/22/2023	126818	AUDIO/VIDEO CABLE	01-240-520240	TOOLS & SUPPLIES - WW MA	25.
HOME DEPOT CREDIT SEI	RVIC06/22/2023	126818	SHOP SUPPLIES	01-260-520210	REPAIR SUPPLIES - BLD/FLT	53.
HOME DEPOT CREDIT SEI	RVIC06/22/2023	126818	TRAILER PINS	01-260-520210	REPAIR SUPPLIES - BLD/FLT	12.
HOME DEPOT CREDIT SEI	RVIC06/22/2023	126818	TEST BENCH AIR COMPRESS	. 01-340-520920	INFRASTRUCTURE PURCHAS	349.
HOME DEPOT CREDIT SEI	RVIC06/22/2023	126818	#5/TIE DOWN STRAPS, WEED	01-350-520210	REPAIR SUPPLIES - OPERATOR	82.
HOME DEPOT CREDIT SEI	RVIC06/22/2023	126818	TRASH BAGS	01-350-520210	REPAIR SUPPLIES - OPERATOR	59.
HOME DEPOT CREDIT SEI	RVIC06/22/2023	126818	WELL #15/SODIUM ROOM;	01-350-520210	REPAIR SUPPLIES - OPERATOR	80.
HOME DEPOT CREDIT SEI	RVIC06/22/2023	126818	OPS TRUCK SUPPLIES	01-350-520210	REPAIR SUPPLIES - OPERATOR	53.
HOME DEPOT CREDIT SEI	RVIC07/12/2023	126899	PEA PEBBLES/REMEDIATION	01-220-520210	REPAIR SUPPLIES - WTR R&R	31.
HOME DEPOT CREDIT SEI	RVIC07/12/2023	126899	PEA PEBBLES	01-220-520210	REPAIR SUPPLIES - WTR R&R	25.
HOME DEPOT CREDIT SEI	RVIC07/12/2023	126899	FORM TRAILER	01-220-520210	REPAIR SUPPLIES - WTR R&R	177
HOME DEPOT CREDIT SEI	RVIC07/12/2023	126899	RAKES	01-220-520240	TOOLS & SUPPLIES - WTR R&R	49.9
HOME DEPOT CREDIT SEI	RVIC07/12/2023	126899	TOOLS	01-220-520240	TOOLS & SUPPLIES - WTR R&R	54.9
HOME DEPOT CREDIT SEI	RVIC07/12/2023	126899	TOOLS	01-230-520240	TOOLS & SUPPLIES - WTR MA	51.9
HOME DEPOT CREDIT SEI	RVIC07/12/2023	126899	HAND CLEANER, AIR FILTER	01-260-520210	REPAIR SUPPLIES - BLD/FLT	22.9
HOME DEPOT CREDIT SEI	RVIC07/12/2023	126899	DRILL BIT SETS	01-260-520240	TOOLS & SUPPLIES - BLD/FLT	36.9
HOME DEPOT CREDIT SEI	RVIC07/12/2023	126899	WELL #7/MOUNTING SUPPLI	01-340-520920	INFRASTRUCTURE PURCHAS	-2.6
HOME DEPOT CREDIT SEI	RVIC07/12/2023	126899	WELL #7/AIR LINE PARTS	01-340-520920	INFRASTRUCTURE PURCHAS	28.8
HOME DEPOT CREDIT SEI	RVIC07/12/2023	126899	WELL #7/DRAIN PARTS	01-340-520920	INFRASTRUCTURE PURCHAS	26.6
HOME DEPOT CREDIT SEI	RVIC07/12/2023	126899	WELL #7/MOUNTING SUPPLI	01-340-520920	INFRASTRUCTURE PURCHAS	42.9
HOME DEPOT CREDIT SEI	RVIC07/12/2023	126899	WELL #7/FLOOR SPRAYER	01-340-520920	INFRASTRUCTURE PURCHAS	17.9
HOME DEPOT CREDIT SEI	RVIC07/12/2023	126899	WELL #7/MOUNTING SUPPLI	01-340-520920	INFRASTRUCTURE PURCHAS	10.0
HOME DEPOT CREDIT SEI	RVIC07/12/2023	126899	WELL #7/MOUNTING SUPPLI	01-340-520920	INFRASTRUCTURE PURCHAS	9.4
HOME DEPOT CREDIT SEI	RVIC07/12/2023	126899	WELL #7/FLOOR SAND PAPEF	01-340-520920	INFRASTRUCTURE PURCHAS	33.3
HOME DEPOT CREDIT SEI	RVIC07/12/2023	126899	DRILL BITS & TAPS	01-350-520210	REPAIR SUPPLIES - OPERATOR	25.1

HOME DEPOT CREDIT SERVIC.//17/2023 12689 UNIT 44/ROPE, CARABNERS 01 305 520210 REFAINS SUPPLIES OPERATOR 110.03 HOME DEPOT CREDT SERVIC.//17/2023 12689 BUCKETS.VITR.UG.0330-20210 REFAINS SUPPLIES - OPERATOR 65.08 HOME DEPOT CREDT SERVIC./07/12/2023 12689 WILL 812/WINDOW SETURN. 01 305 520210 REFAINS SUPPLIES - OPERATOR 22.33 HOME DEPOT CREDT SERVIC./07/12/2023 12689 WILL 812/WINDOW SETURN. 01 305 520210 REFAINS SUPPLIES OPERATOR 23.33 HOME DEPOT CREDT SERVIC./07/12/2023 12689 RIGITALANO, OL 30-50340 COMPUTES SUPPLIES/FOLL 75.96 HOME DEPOT CREDT SERVIC./07/12/2023 12689 RIGITALANO, OL 30-50520 REFAINS SUPPLIES OPERATOR 23.97 HOME DEPOT CREDT SERVIC./07/12/2023 12689 ZUP2/100 5 & 47005 SPAUEL. 01.300 50400 COMPUTES SUPLIFY/COLL 25.97.90 Vendor 2527 - HORROCKS ENGINEERS INC 07/12/2023 12690 ZUP2/100 5 & 47005 SPAUEL. 01.300 50202 INFRASTRUCTURE PURCHAS	Vendor Name	Payment Date	Payment Number	Description (Item)	Account Number	Account Name	Amount
HOME DEPOT CREDT SERVIC	HOME DEPOT CREDIT SERVIO	C07/12/2023	126899	UNIT #42/ROPE, CARABINERS	01-350-520210	REPAIR SUPPLIES - OPERATOR	110.03
HOME DEPOT CREDIT SERVIC071/21/2023 126893 WELL 4/ALU LAULY 01-350-20200 REPAIR SUPPLIS- OPERATOR 10.75 HOME DEPOT CREDIT SERVIC071/21/2023 126893 WOLL STREPELD/L. 01-300-510440 COMPUTER SUPPLIS-PORTATOR 7-333 HOME DEPOT CREDIT SERVIC071/22/2023 126893 PIC'S BATTERIS 01-300-510440 COMPUTER SUPPLIS-PORTATOR 7-333 HOME DEPOT CREDIT SERVIC071/22/2023 126809 PIC'S BATTERIS 01-300-510440 COMPUTER SUPPLIS-PORTATOR 7-333 HOME OECONCE ENGINEERS INC 071/22/023 120500 220-1800 S & 4700 S Public L 01-300-510400 COMPUTER SUPPLIS-PORTATION 1-005-58 568460 HOMROCSE ENGINEERS INC 071/22/023 120500 220-1800 S & 4700 S Public L 01-300-510200 INFRASTRUCTURE PURCHAS. 1005-58 568460 HOMROCSE ENGINEERS INC 071/22/023 120693 Zob -1400 S & 4700 S Public L 01-300-510200 INFRASTRUCTURE SUPPLIS-VIT R BR 56.200 REPAIR SUPPLIS-VIT R BR 55.000 36.000 Vendor: 2520 - HORO SPECIALTIES CO 06/28/2023 126863 VS 4-6-23 Hydro Specialies 01-220-5202010 REPAIR SUPPLIS	HOME DEPOT CREDIT SERVIO	C07/12/2023	126899	WEED EATER, TRIMMER FUEL	01-350-520210	REPAIR SUPPLIES - OPERATOR	222.98
HOME DEPT CREDIT SERVIC07/12/2023 126899 WELL H12/WINDOW RETURN 01.398.0220.0 REPAIR SUPPLIES-OPERATOR 23.3 HOME DEPT CREDIT SERVIC07/12/2023 126899 PICE BATTERIES 01.360-510.400 COMPUTER SUPPLIES/FQUIL. 3.89.96 HOME DEPT CREDIT SERVIC07/12/2023 126899 PICE BATTERIES 01.360-510.400 COMPUTER SUPPLIES/FQUIL. 3.89.96 Vendor 2592 - HORROCKS ENGINEERS INC	HOME DEPOT CREDIT SERVIO	C07/12/2023	126899	BUCKETS, WTR JUG, DRILL BITS	501-350-520210	REPAIR SUPPLIES - OPERATOR	65.08
HOME DEPOT CREDIT SERVIC0/1/1/2023 126899 PICS BATTREED	HOME DEPOT CREDIT SERVIO	C07/12/2023	126899	WELL #4/BALL VALVE	01-350-520210	REPAIR SUPPLIES - OPERATOR	10.75
HOME DEPOT CREDIT SERVIC07/12/2023 126899 PIC'S BATTERIES 0.1360-510400 COMPUTER SUPPLIES/CULL. 18.09 Vendor: 2529 - HOMROCKS ENSINCERS INC Vendor 2520 - HOME DEPOT CREDIT SERVICES Total: 2.207.50 MORROCKS ENSINCERS INC 07/12/2023 126900 2220.4100 S & 4700 S Public L. 0.1340-502020 INIFRASTRUCTURE PURCHAS 1.055.38 HORROCKS ENSINCERS INC 07/13/2023 126943 20ne 1 Reservoir Appraisal 0.1340-510520 PROFESSIONAL CONSULTINE C	HOME DEPOT CREDIT SERVIO	C07/12/2023	126899	WELL #12/WINDOW RETURN	01-350-520210	REPAIR SUPPLIES - OPERATOR	-23.33
Vendor 2592 - HOME DEPOT CREDIT SERVICES Total: 2,975.50 Vendor 2592 - HOME DEPOT CREDIT SERVICES Total: 2,975.50 HORROCKS ENGINEERS INC 0/12/2023 126900 22D-100.5 & 4700.5 Public L. 0.1340-520920 INFRASTRUCTURE PURCHAS 5,084.60 HORROCKS ENGINEERS INC 0/12/2023 126901 22D-100.5 & 4700.5 Public L. 0.1340-510920 INFRASTRUCTURE PURCHAS 5,084.60 HORROCKS ENGINEERS INC 0/12/2023 126663 W5 4-6.2 Hydro Specialties 0.1205-520210 REPAR SUPPLIES - WTR R&R 585.06 HYDRO SPECIALTIES CO 0/6/28/2023 126663 W5 4-6.2 Hydro Specialties 0.1220-520210 REPAR SUPPLIES - WTR R&R 585.02 HYDRO SPECIALTIES CO 0/6/28/2023 126663 W5 4-6.2 Hydro Specialties 0.1220-520210 REPAR SUPPLIES - WTR R&R 555.02 HYDRO SPECIALTIES CO 0/6/28/2023 126663 W5 4-6.2 Hydro Specialties 0.1220-520210 REPAR SUPPLIES - WTR R&R 555.02 HYDRO SPECIALTIES CO 0/6/28/2023 126663 W5 4-6.2 Hydro Specialties 0.1220-520210 REPAR SUPPLIES - WTR R&R 552.12 HYDRO SPECIALTIES CO <t< td=""><td>HOME DEPOT CREDIT SERVIO</td><td>C07/12/2023</td><td>126899</td><td>RIDGELAND,CHESTERFIELD/</td><td>01-360-510440</td><td>COMPUTER SUPPLIES/EQUI</td><td>87.96</td></t<>	HOME DEPOT CREDIT SERVIO	C07/12/2023	126899	RIDGELAND,CHESTERFIELD/	01-360-510440	COMPUTER SUPPLIES/EQUI	87.96
Vendor: 2592 - HORROCKS ENGINEEERS INC 7/12/2023 126900 22D:4100 S & 4700 S Public L. 01-340 520920 INFRASTRUCTURE PURCHAS 5,684.69 HORROCKS ENGINEEERS INC 07/19/2023 126943 Zone 1 Reservoir Appraisal 01-340 520920 INFRASTRUCTURE PURCHAS 5,684.69 HORROCKS ENGINEEERS INC 07/19/2023 126943 Zone 1 Reservoir Appraisal 01-340 520920 INFRASTRUCTURE PURCHAS 5,684.69 HORROCKS ENGINEEERS INC 07/19/2023 126863 W5 4-6-23 Hydro Specialties 01-20-520210 REPAIR SUPPLIES- WTR R&R 525.12 HYDRO SPECIALTIES CO 06/28/2023 126863 W5 4-6-23 Hydro Specialties 01-20-520210 REPAIR SUPPLIES- WTR R&R 525.12 HYDRO SPECIALTIES CO 06/28/2023 126863 W5 4-6-23 Hydro Specialties 01-20-520210 REPAIR SUPPLIES- WTR R&R 525.12 WENDOS STELLATIES CO 06/28/2023 126863 W5 4-6-23 Hydro Specialties 01-20-520210 REPAIR SUPPLIES- WTR R&R 525.12 WENDOS STELLATIES CO 06/28/2023 126863 W5 4-6-23 Hydro Specialties 01-20-520210 REPAIR SUPPLIES- WTR R&R 525.12 NU	HOME DEPOT CREDIT SERVIO	C07/12/2023	126899	PIC'S BATTERIES	01-360-510440	COMPUTER SUPPLIES/EQUI	18.09
HORBOCKS ENGINEEESING 07/12/2023 126900 220:4100 S & 4700 S Public L 0.140-520920 INFRASTRUCTURE PURCHAS 5,684.69 HORBOCKS ENGINEERS INC 07/12/2023 126903 220:4100 S & 4700 S Public L 0.1340-50920 INFRASTRUCTURE PURCHAS 5,684.69 Vendor: 260-1 1340-510220 Vendor: 20:4100 S & 4700 S Public L 0.1340-51020 Vendor: 30:000 Vendor: 260-1 1340-510220 Vendor: 250:12 10:40:07 10:40:07 Vendor: 260-1 14700 SPECIALTIES CO WFAGE: 120:50:21 REPAIR SUPPLIES - VTR R&R 555:02 HYDRO SPECIALTIES CO 06/28/2023 12:6663 WS 4-6-23 Hydro Specialties 01:20:520:210 REPAIR SUPPLIES - WTR R&R 55:02 HYDRO SPECIALTIES CO 06/28/2023 12:6663 WS 4-6-23 Hydro Specialties 01:20:520:210 REPAIR SUPPLIES - WTR R&R 55:02 HYDRO SPECIALTIES CO 06/28/2023 12:6683 WS 4-6-23 Hydro Specialties 01:20:520:200 REPAIR SUPPLIES - WTR R&R 55:02 NUDUSTRIAL SAFETY EQUIPMM						Vendor 2590 - HOME DEPOT CREDIT SERVICES Total:	2,997.50
HORROCKS ENGINEERS INC 07/12/2023 126943 22D 4100 \$ & 4700 \$ Public L. 01-340-520920 INFRASTRUCTURE PURCHAS 5,866.69 Vendor: 2620 - HVDRO SPECIALTIES CO Vendor: 2620 - HVDRO SPECIALTIES CO 06/28/2023 126663 W5 4-6-23 Hydro Specialties 01-220-520210 REPAIR SUPPLIES - WTR R&R 585.06 HVDRO SPECIALTIES CO 06/28/2023 126663 W5 4-6-23 Hydro Specialties 01-220-520210 REPAIR SUPPLIES - WTR R&R 159.02 HVDRO SPECIALTIES CO 06/28/2023 126663 W5 4-6-23 Hydro Specialties 01-220-520210 REPAIR SUPPLIES - WTR R&R 159.02 HVDRO SPECIALTIES CO 06/28/2023 126663 W5 4-6-23 Hydro Specialties 01-220-520210 REPAIR SUPPLIES - WTR R&R 159.02 HVDRO SPECIALTIES CO 06/28/2023 126663 W5 4-6-23 Hydro Specialties 01-220-520210 REPAIR SUPPLIES - WTR R&R 159.02 Vendor: 2527 - INDUSTRIAL SAFETY EQUIPMENT, LLC. INDUSTRIAL SAFETY EQUIPMENT, LLC. 1284.32 125.510 INDUSTRIAL SAFETY EQUIPMENT, MER 1265.1490 SAFETY EXPENSE 1.235.200 INDUSTRIAL SAFETY EQUIPMENT, ULC. Totalit 226.321 1255.021 <td>Vendor: 2592 - HORROCKS E</td> <td>ENGINEERS INC</td> <td></td> <td></td> <td></td> <td></td> <td></td>	Vendor: 2592 - HORROCKS E	ENGINEERS INC					
HORROCKS ENGINEERS INC 07/19/2023 126943 Zone 1 Reservoir Appraisal 01-340-510520 PROFESSIONAL CONSULTING. 3.400.00 Vendor 2592 - HORROCKS ENGINEERS INC Total: 3.400.00 Vendor: 2620 - HYDRO SPECIALTIES CO Vendor 2592 - HORROCKS ENGINEERS INC Total: 10.340.07 HYDRO SPECIALTIES CO 06/78/2023 126863 W5 4-6.23 Hydro Specialties 01-220-520210 REPAIR SUPPLIES - WTR R&R 585.06 HYDRO SPECIALTIES CO 06/78/2023 126863 W5 4-6.23 Hydro Specialties 01-220-520210 REPAIR SUPPLIES - WTR R&R 195.02 HYDRO SPECIALTIES CO 06/28/2023 126863 W5 4-6.23 Hydro Specialties 01-220-520210 REPAIR SUPPLIES - WTR R&R 195.02 HYDRO SPECIALTIES CO 06/28/2023 126863 W5 4-6.23 Hydro Specialties 01-220-520210 REPAIR SUPPLIES - WTR R&R 126.34.32 Vendor: 2637 - INDUSTRIAL SAFETY EQUIPMENT, LLC. INDUSTRIAL SAFETY EQUIPMENT, LLC INDUSTRIAL SAFETY EQUIPMENT, LLC 12.48.42 NDUSTRIAL SAFETY EQUIPMENT, VILLE Vendor: 2637 - INDUSTRIAL SAFETY EQUIPMENT, LLC 12.50.0490 SAFETY EXPENSE 16.30.0 NDUSTRIAL SAFETY EQUIPMENT, VILLE Vendor: 2637 - INDUSTRIAL SAF	HORROCKS ENGINEERS INC	07/12/2023	126900	22D:4100 S & 4700 S Public I.	01-340-520920	INFRASTRUCTURE PURCHAS	1,055.38
Vendor 252 - HARROCKS ENGINEERS INC Total: 10,140.07 Vendor 252 - HARROCKS ENGINEERS INC Total: 10,140.07 Vendor 252 - HARROCKS ENGINEERS INC Total: 10,140.07 HYDRO SPECIALTIES CO 06/28/2023 126863 W5 4-6-23 Hydro Specialties 01-220-520210 REPAIR SUPPLIES - WTR R&R 255.12 HYDRO SPECIALTIES CO 06/28/2023 126863 W5 4-6-23 Hydro Specialties 01-220-520210 REPAIR SUPPLIES - WTR R&R 255.12 HYDRO SPECIALTIES CO 06/28/2023 126863 W5 4-6-23 Hydro Specialties 01-220-520210 REPAIR SUPPLIES - WTR R&R 255.12 Vendor 2502 - HVDRO SPECIALTIES CO 06/28/2023 126863 W5 4-6-23 Hydro Specialties 01-220-51020 REPAIR SUPPLIES - WTR R&R 255.12 Vendor 2502 - HVDRO SPECIALTIES CO 06/28/2023 126819 PVC BOOTS 01-210-510490 SAFETY EXPENSE 1.284.32 NUDUSTRIAL SAFETY EQUIPM	HORROCKS ENGINEERS INC	07/12/2023	126900	22D:4100 S & 4700 S Public I	. 01-340-520920	INFRASTRUCTURE PURCHAS	5,684.69
Vendor 252 - HARROCKS ENGINEERS INC Total: 10,140.07 Vendor 252 - HARROCKS ENGINEERS INC Total: 10,140.07 Vendor 252 - HARROCKS ENGINEERS INC Total: 10,140.07 HYDRO SPECIALTIES CO 06/28/2023 126863 W5 4-6-23 Hydro Specialties 01-220-520210 REPAIR SUPPLIES - WTR R&R 255.12 HYDRO SPECIALTIES CO 06/28/2023 126863 W5 4-6-23 Hydro Specialties 01-220-520210 REPAIR SUPPLIES - WTR R&R 255.12 HYDRO SPECIALTIES CO 06/28/2023 126863 W5 4-6-23 Hydro Specialties 01-220-520210 REPAIR SUPPLIES - WTR R&R 255.12 Vendor 2502 - HVDRO SPECIALTIES CO 06/28/2023 126863 W5 4-6-23 Hydro Specialties 01-220-51020 REPAIR SUPPLIES - WTR R&R 255.12 Vendor 2502 - HVDRO SPECIALTIES CO 06/28/2023 126819 PVC BOOTS 01-210-510490 SAFETY EXPENSE 1.284.32 NUDUSTRIAL SAFETY EQUIPM	HORROCKS ENGINEERS INC	07/19/2023	126943	Zone 1 Reservoir Appraisal	01-340-510520	PROFESSIONAL CONSULTING	3,400.00
HYDRO SPECIALTIES CO 06/28/2023 126863 WS 4-6-23 Hydro Specialties 01-220-520210 REPAIR SUPPLIES - WTR R&R 252.12 HYDRO SPECIALTIES CO 06/28/2023 126863 WS 4-6-23 Hydro Specialties 01-220-520210 REPAIR SUPPLIES - WTR R&R 252.12 HYDRO SPECIALTIES CO 06/28/2023 126863 WS 4-6-23 Hydro Specialties 01-220-520210 REPAIR SUPPLIES - WTR R&R 252.12 Vendor 2637 - INDUSTRIAL SAFETY EQUIPMENT, ILC. Image: Comparison of						Vendor 2592 - HORROCKS ENGINEERS INC Total:	10,140.07
HYDRO SPECIALTIES CO 06/28/2023 126863 WS 4-6-23 Hydro Specialties 01-20-520210 REPAIR SUPPLIES- WTR R&R 252.12 HYDRO SPECIALTIES CO 06/28/2023 126863 WS 4-6-23 Hydro Specialties 01-20-520210 REPAIR SUPPLIES- WTR R&R 252.12 Vendor 2620 - MYDRO SPECIALTIES CO 06/28/2023 126863 WS 4-6-23 Hydro Specialties 01-20-520210 REPAIR SUPPLIES- WTR R&R 252.12 Vendor 2620 - MYDRO SPECIALTIES CO 06/28/2023 126843 WS 4-6-23 Hydro Specialties 01-20-510490 SAFETY EXPENSE 20.33 INDUSTRIAL SAFETY EQUIPM07/19/2023 126944 Fall arrest unifor water gro 01-210-510490 SAFETY EXPENSE 15.25.00 INDUSTRIAL SAFETY EQUIPM07/19/2023 126944 Fall arrest unifor water gro 01-210-510490 SAFETY EXPENSE 60.00 INDUSTRIAL SAFETY EQUIPM07/19/2023 126944 PVE/NECK SHADES, HEAD BA 01-210-510490 SAFETY EXPENSE 60.00 INDUSTRIAL SAFETY EQUIPM07/19/2023 126944 PVE/NECK SHADES, HEAD BA 01-210-510490 SAFETY EXPENSE 60.00 INDUSTRIAL SAFETY EQUIPM07/19/2023 126944 <td< td=""><td>Vendor: 2620 - HYDRO SPEC</td><td>CIALTIES CO</td><td></td><td></td><td></td><td></td><td></td></td<>	Vendor: 2620 - HYDRO SPEC	CIALTIES CO					
HYDRO SPECIALTIES CO 06/28/2023 126863 WS 4-6-23 Hydro Specialties 01-220-520210 REPAIR SUPPLIES - WTR R&R 252.12 Vendor 2620 - HYDRO SPECIALTIES CO 06/28/2023 126863 WS 4-6-23 Hydro Specialties 01-220-520210 REPAIR SUPPLIES - WTR R&R 252.12 Vendor 2620 - HYDRO SPECIALTIES CO Total 126813 WS 4-6-23 Hydro Specialties 01-220-520210 REPAIR SUPPLIES - WTR R&R 252.12 Vendor 2620 - HYDRO SPECIALTIES CO Total 126819 PVC BOOTS 01-210-510490 SAFETY EXPENSE 20.35 INDUSTRIAL SAFETY EQUIPM07/19/2023 126944 Fall arrest unit for water dept 01-210-510490 SAFETY EXPENSE 475.00 INDUSTRIAL SAFETY EQUIPM07/19/2023 126944 Gas cylinder holder 01-210-510490 SAFETY EXPENSE 163.00 INDUSTRIAL SAFETY EQUIPM07/19/2023 126944 Gas cylinder holder 01-210-510490 SAFETY EXPENSE 20.35 Vendor: 2652 - INSITUFORM TECHNOLOGIES07/12/2023 126991 226.83 VC STEEL TOED BOOTS 01-210-510490 SAFETY EXPENSE 20.35 Vendor: 2652 - INSITUFORM TECHNOLOGIES07/12/2023 126901 RETENTION/23A - PMT NO 1 01-000-210110 RETAINAGE -38.279.35 Vendor: 2660 - INTER	HYDRO SPECIALTIES CO	06/28/2023	126863	WS 4-6-23 Hydro Specialties	01-220-520210	REPAIR SUPPLIES - WTR R&R	585.06
HYDRO SPECIALTIES CO 06/28/2023 126863 WS 4-6-23 Hydro Specialties 01-220-520210 REPAIR SUPPLIES - WTR && 225.12 Vendor 2637 - INDUSTRIAL SAFETY EQUIPMENT, LLC. INDUSTRIAL SAFETY EQUIPMENT, CO 1,224 - 32 20.33 INDUSTRIAL SAFETY EQUIPMENT, OT/19/2023 126819 PVC BOOTS 01-210-510490 SAFETY EXPENSE 20.33 INDUSTRIAL SAFETY EQUIPM07/19/2023 126944 Fall arrest unit for water of to 01-210-510490 SAFETY EXPENSE 475.00 INDUSTRIAL SAFETY EQUIPM07/19/2023 126944 Gas cylinder holder 01-210-510490 SAFETY EXPENSE 60.00 INDUSTRIAL SAFETY EQUIPM07/19/2023 126944 PPC/RCE HoDD BOOTS 01-210-510490 SAFETY EXPENSE 60.00 INDUSTRIAL SAFETY EQUIPM07/19/2023 126944 PPC/RCE HODD BOOTS 01-210-510490 SAFETY EXPENSE 60.00 INDUSTRIAL SAFETY EQUIPM07/12/2023 126901 234 Sewer Lining Project 01-340-520920 INFRASTRUCTURE PURCHAS 765,587.00 INSTUFCRM TECHNOLOGIES LLC INSTUFUGRM TECHNOLOGIES LLC Total 725,007.65 38,279.35 727,307.65 Vendor 2680 - INTERMOUNTAIN FARMERS 06/22/2023 126901 RETENTION/23A - PMT NO 1	HYDRO SPECIALTIES CO	06/28/2023	126863	WS 4-6-23 Hydro Specialties	01-220-520210	REPAIR SUPPLIES - WTR R&R	252.12
Vendor 2620 - HYDRO SPECIALTIES CO Total: 1,284.32 Vendor 2637 - INDUSTRIAL SAFETY EQUIPMENT, LLC.	HYDRO SPECIALTIES CO	06/28/2023	126863	WS 4-6-23 Hydro Specialties	01-220-520210	REPAIR SUPPLIES - WTR R&R	195.02
Vendor: 2637 - INDUSTRIAL SAFETY EQUIPMENT, LLC. NUDUSTRIAL SAFETY EQUIPMEN 06/22/2023 126819 PVC BOOTS 01-210-510490 SAFETY EXPENSE 20.35 INDUSTRIAL SAFETY EQUIPM 07/19/2023 126944 Fall arrest unit for water gro 01-210-510490 SAFETY EXPENSE 15,2500 INDUSTRIAL SAFETY EQUIPM 07/19/2023 126944 Gas cylinder holder 01-210-510490 SAFETY EXPENSE 163.00 INDUSTRIAL SAFETY EQUIPM 07/19/2023 126944 Gas cylinder holder 01-210-510490 SAFETY EXPENSE 163.00 INDUSTRIAL SAFETY EQUIPM 07/19/2023 126944 Gas cylinder holder 01-210-510490 SAFETY EXPENSE 163.00 INDUSTRIAL SAFETY EQUIPM 07/19/2023 126944 PPE/NECK SHADES, HEAD BA 01-210-510490 SAFETY EXPENSE 20.35 Vendor: 2652 - INSITUFORM TECHNOLOGIES	HYDRO SPECIALTIES CO	06/28/2023	126863	WS 4-6-23 Hydro Specialties	01-220-520210	REPAIR SUPPLIES - WTR R&R	252.12
INDUSTRIAL SAFETY EQUIPM 06/22/2023 126819 PVC BOOTS 01-210-510490 SAFETY EXPENSE 20.35 INDUSTRIAL SAFETY EQUIPM 07/19/2023 126944 Fall arrest unit for water gen 01-210-510490 SAFETY EXPENSE 1,525.00 INDUSTRIAL SAFETY EQUIPM 07/19/2023 126944 Winch for water dept 01-210-510490 SAFETY EXPENSE 163.00 INDUSTRIAL SAFETY EQUIPM 07/19/2023 126944 PE/NECK SHADES, HEAD BA 01-210-510490 SAFETY EXPENSE 60.00 INDUSTRIAL SAFETY EQUIPM 07/19/2023 126944 PE/NECK SHADES, HEAD BA 01-210-510490 SAFETY EXPENSE 20.35 INDUSTRIAL SAFETY EQUIPM 07/19/2023 126944 PE/NECK SHADES, HEAD BA 01-210-510490 SAFETY EXPENSE 20.35 INDUSTRIAL SAFETY EQUIPM 07/19/2023 126901 23A Sewer Lining Project 01-340-520920 INFRASTRUCTURE PURCHAS 765,587.00 INSTUFORM TECHNOLOGIES07/12/2023 126901 23A Sewer Lining Project 01-340-520920 INFRASTRUCTURE PURCHAS 765,587.00 Vendor 2630 - INTERMOUNTAIN FARMERS 66/22/2023 126820 WEEK KILLER FOR WWPS SIT 01-350-520210 INFRASTRUCTURE PURCHAS 727,376.55 <						Vendor 2620 - HYDRO SPECIALTIES CO Total:	1,284.32
INDUSTRIAL SAFETY EQUIPM 07/19/2023 126944 Fail arrest unit for water gro 01-210-510490 SAFETY EXPENSE 1,525.00 INDUSTRIAL SAFETY EQUIPM 07/19/2023 126944 Winch for water dept 01-210-510490 SAFETY EXPENSE 475.00 INDUSTRIAL SAFETY EQUIPM 07/19/2023 126944 Gas cylinder holder 01-210-510490 SAFETY EXPENSE 60.00 INDUSTRIAL SAFETY EQUIPM 07/19/2023 126944 PPE/NECK SHADES, HEAD BA 01-210-510490 SAFETY EXPENSE 60.00 INDUSTRIAL SAFETY EQUIPM 07/19/2023 126944 PPE/NECK SHADES, HEAD BA 01-210-510490 SAFETY EXPENSE 20.35 Vendor: 2652 - INSITUFORM TECHNOLOGIES LIC 20.35 Vendor 2637 - INDUSTRIAL SAFETY EQUIPMENT, LIC. Total: 2263.70 Vendor: 2652 - INSITUFORM TECHNOLOGIES LIC 765,587.00 -38,279.35 -38,279.35 Vendor: 2650 - INTERMOUNTAIN FARMERS 126901 RETENTION/23A - PMT NO 1 01-000-210110 RETAINAGE -38,279.35 Vendor: 2680 - INTERMOUNTAIN FARMERS 06/22/2023 126820 WEEK KILLER FOR WWPS SIT 01-350-520210 REPAIR SUPPLIES - OPERATOR 13.04 Vendor: 2680 - INTERMOUNTAIN FARMERS 06/22/2023 126820 <td>Vendor: 2637 - INDUSTRIAL</td> <td>SAFETY EQUIPMENT, LLC.</td> <td></td> <td></td> <td></td> <td></td> <td></td>	Vendor: 2637 - INDUSTRIAL	SAFETY EQUIPMENT, LLC.					
INDUSTRIAL SAFETY EQUIPM 07/19/2023 126944 Winch for water dept 01-210-510490 SAFETY EXPENSE 475.00 INDUSTRIAL SAFETY EQUIPM 07/19/2023 126944 Gas cylinder holder 01-210-510490 SAFETY EXPENSE 60.00 INDUSTRIAL SAFETY EQUIPM 07/19/2023 126944 PPE/NECK SHADES, HEAD BA 01-210-510490 SAFETY EXPENSE 20.35 INDUSTRIAL SAFETY EQUIPM 07/12/2023 126944 PPE/NECK SHADES, HEAD BA 01-210-510490 SAFETY EXPENSE 20.35 Vendor: 2652 - INSITUFORM TECHNOLOGIES LLC 22.63.70 2.36 7.55,587.00 INSITUFORM TECHNOLOGIES 07/12/2023 126901 23A Sewer Lining Project 01-340-520920 INFRASTRUCTURE PURCHAS 765,587.00 INSITUFORM TECHNOLOGIES 07/12/2023 126901 23A Sewer Lining Project 01-340-520920 INFRASTRUCTURE PURCHAS 765,587.00 INSITUFORM TECHNOLOGIES 07/12/2023 126901 23A Sewer Lining Project 01-340-520920 INFRASTRUCTURE PURCHAS 727,373 Vendor: 2680 - INTERMOUNTAIN FARMERS 06/22/2023 126820 WEEK KILLER FOR WWPS SIT 01-350-520210 REPAIR SUPPLIES - OPERATOR 188.01 IN	INDUSTRIAL SAFETY EQUIPM	1 06/22/2023	126819	PVC BOOTS	01-210-510490	SAFETY EXPENSE	20.35
INDUSTRIAL SAFETY EQUIPM 07/19/2023 126944 Gas cylinder holder 01-210-510490 SAFETY EXPENSE 163.00 INDUSTRIAL SAFETY EQUIPM 07/19/2023 126944 PPE/NECK SHADES, HEAD BA 01-210-510490 SAFETY EXPENSE 60.00 INDUSTRIAL SAFETY EQUIPM 07/19/2023 126988 PVC STEEL-TOED BOOTS 01-210-510490 SAFETY EXPENSE 22.035 Vendor: 2652 - INSITUFORM TECHNOLOGIES LLC INSITUFORM TECHNOLOGIES 07/12/2023 126901 23A Sewer Lining Project 01-340-520920 INFRASTRUCTURE PURCHAS 765,587.00 INSITUFORM TECHNOLOGIES 07/12/2023 126901 RETENTION/23A - PMT NO 1 01-000-210110 RETAINAGE -38,279.35 Vendor: 2680 - INTERMOUNTAIN FARMERS 06/22/2023 126820 WEEK KILLER FOR WWPS SIT 01-350-520210 REPAIR SUPPLIES - OPERATOR 188.01 INTERMOUNTAIN FARMERS 06/22/2023 126820 WEEK KILLER FOR WWPS SIT 01-350-520210 REPAIR SUPPLIES - OPERATOR 31.04 Vendor: 2690 - INTERMOUNTAIN FARMERS 06/22/2023 126902 WEEL 15/VFD SPARE FUSE 01-350-520210 REPAIR SUPPLIES - OPERATOR 31.04 Vendor: 2690 - INTERMOUNTAIN FARMERS 06/22/2023 126902 WELL 15/VFD SPARE FUSE 01-350-520210 REP	INDUSTRIAL SAFETY EQUIPM	1 07/19/2023	126944	Fall arrest unit for water gro	. 01-210-510490	SAFETY EXPENSE	1,525.00
INDUSTRIAL SAFETY EQUIPM 07/19/2023 126944 PPE/VECK SHADES, HEAD BA 01-210-510490 SAFETY EXPENSE 60.00 INDUSTRIAL SAFETY EQUIPM 07/26/2023 126988 PVC STEEL-TOED BOOTS 01-210-510490 SAFETY EXPENSE 20.35 Vendor: 2652 - INSITUFORM TECHNOLOGIES LLC INSITUFORM TECHNOLOGIES07/12/2023 126901 23A Sewer Lining Project 01-340-520920 INFRASTRUCTURE PURCHAS 765,587.00 INSITUFORM TECHNOLOGIES07/12/2023 126901 23A Sewer Lining Project 01-340-520920 RETAINAGE -38,279.35 Vendor: 2680 - INTERMOUNTAIN FARMERS 06/22/2023 126820 WEEK KILLER FOR WWPS SIT 01-350-520210 REPAIR SUPPLIES - OPERATOR 188.01 INTERMOUNTAIN FARMERS 06/22/2023 126820 WEEK KILLER FOR WWPS SIT 01-350-520210 REPAIR SUPPLIES - OPERATOR 13.04 Vendor: 2690 - INTERMOUNTAIN FARMERS 06/22/2023 126820 WEEK KILLER/FD SALES TAX 01-350-520210 REPAIR SUPPLIES - OPERATOR 13.04 Vendor: 2690 - INTERMOUNTAIN FUSE SUPPL	INDUSTRIAL SAFETY EQUIPM	1 07/19/2023	126944	Winch for water dept	01-210-510490	SAFETY EXPENSE	475.00
INDUSTRIAL SAFETY EQUIPM 07/26/2023 126988 PVC STEEL-TOED BOOTS 01-210-510490 SAFETY EXPENSE Vendor 2637 - INDUSTRIAL SAFETY EQUIPMENT, ILC. Total: 20.35 Vendor: 2652 - INSITUFORM TECHNOLOGIES LLC INSITUFORM TECHNOLOGIES 07/12/2023 126901 23A Sewer Lining Project 01-340-520920 INFRASTRUCTURE PURCHAS 765,587.000 INSITUFORM TECHNOLOGIES 07/12/2023 126901 23A Sewer Lining Project 01-340-520920 INFRASTRUCTURE PURCHAS 765,587.000 Vendor: 2680 - INTERMOUNTAIN FARMERS 072/307.65	INDUSTRIAL SAFETY EQUIPM	1 07/19/2023	126944	Gas cylinder holder	01-210-510490	SAFETY EXPENSE	163.00
Vendor: 2652 - INSITUFORM TECHNOLOGIES LLC 23A Sewer Lining Project 01-340-520920 INFRASTRUCTURE PURCHAS 765,587.00 INSITUFORM TECHNOLOGIES07/12/2023 126901 RETENTION/23A - PMT NO 1 01-000-210110 RETAINAGE -38,279.35 Vendor: 2680 - INTERMOUNTAIN FARMERS Vendor 2652 - INSITUFORM TECHNOLOGIES LLC Total: 727,307.65 Vendor: 2680 - INTERMOUNTAIN FARMERS UEKK KILLER FOR WWPS SIT 01-350-520210 REPAIR SUPPLIES - OPERATOR 188.01 INTERMOUNTAIN FARMERS 06/22/2023 126820 WEEK KILLER/RFD SALES TAX 01-350-520210 REPAIR SUPPLIES - OPERATOR -13.04 Vendor: 2690 - INTERMOUNTAIN FARMERS 06/22/2023 126820 WEEK KILLER/RFD SALES TAX 01-350-520210 REPAIR SUPPLIES - OPERATOR -13.04 Vendor: 2690 - INTERMOUNTAIN FARMERS 06/22/2023 126820 WEEK KILLER/RFD SALES TAX 01-350-520210 REPAIR SUPPLIES - OPERATOR -13.04 Vendor: 2690 - INTERMOUNTAIN FARMERS 06/22/2023 126820 WELL 5/VFD SPARE FUSE 01-350-520210 REPAIR SUPPLIES - OPERATOR -13.04 Vendor: 2690 - INTERMOUNTAIN FARMERS 06/22/2023 126902 WELL 15/VFD FUSE 01	INDUSTRIAL SAFETY EQUIPM	1 07/19/2023	126944	PPE/NECK SHADES, HEAD BA	01-210-510490	SAFETY EXPENSE	60.00
Vendor: 2652 - INSITUFORM TECHNOLOGIES LLC 23A Sewer Lining Project 01-340-520920 INFRASTRUCTURE PURCHAS 765,587.00 INSITUFORM TECHNOLOGIES07/12/2023 126901 RETENTION/23A - PMT NO 1 01-000-210110 RETAINAGE -38,279.35 Vendor: 2680 - INTERMOUNTAIN FARMERS 06/22/2023 126820 WEEK KILLER FOR WWPS SIT 01-350-520210 REPAIR SUPPLIES - OPERATOR 188.01 INTERMOUNTAIN FARMERS 06/22/2023 126820 WEEK KILLER FOR WWPS SIT 01-350-520210 REPAIR SUPPLIES - OPERATOR 13.04 Vendor: 2680 - INTERMOUNTAIN FARMERS 06/22/2023 126820 WEEK KILLER FOR WWPS SIT 01-350-520210 REPAIR SUPPLIES - OPERATOR 13.04 Vendor: 2690 - INTERMOUNTAIN FARMERS 06/22/2023 126820 WEEK KILLER FOR WWPS SIT 01-350-520210 REPAIR SUPPLIES - OPERATOR 13.04 Vendor: 2690 - INTERMOUNTAIN FARMERS 06/22/2023 126820 WEEK KILLER FOR WWPS SIT 01-350-520210 REPAIR SUPPLIES - OPERATOR 13.04 INTERMOUNTAIN FARMERS 06/22/2023 126820 WEEK KILLER FOR WWPS SIT 01-350-520210 REPAIR SUPPLIES - OPERATOR 438.76 INTERMOUNTAIN FARMERS 06/22/2023 126820 WEEK K	INDUSTRIAL SAFETY EQUIPM	1 07/26/2023	126988	PVC STEEL-TOED BOOTS	01-210-510490	SAFETY EXPENSE	20.35
INSITUFORM TECHNOLOGIES07/12/2023 126901 23A Sewer Lining Project 01-340-520920 INFRASTRUCTURE PURCHAS 765,587.00 INSITUFORM TECHNOLOGIES07/12/2023 126901 RETENTION/23A - PMT NO 1 01-000-210110 RETAINAGE -38,279.35 Vendor: 2680 - INTERMOUNTAIN FARMERS Vendor 2652 - INSITUFORM TECHNOLOGIES LLC Total: 727,307.65 INTERMOUNTAIN FARMERS 06/22/2023 126820 WEEK KILLER FOR WWPS SIT 01-350-520210 REPAIR SUPPLIES - OPERATOR 188.01 INTERMOUNTAIN FARMERS 06/22/2023 126820 WEEK KILLER FOR WWPS SIT 01-350-520210 REPAIR SUPPLIES - OPERATOR -13.04 Vendor: 2690 - INTERMOUNTAIN FARMERS 06/22/2023 126820 WEEK KILLER/RFD SALES TAX 01-350-520210 REPAIR SUPPLIES - OPERATOR -13.04 INTERMOUNTAIN FARMERS 06/22/2023 126902 WELL 15/VFD SPARE FUSE 01-350-520210 REPAIR SUPPLIES - OPERATOR 835.76 INTERMOUNTAIN FUSE SUPPL07/12/2023 126902 WELL 15/VFD FUSE 01-350-520210 REPAIR SUPPLIES - OPERATOR 485.76 INTERMOUNTAIN FUSE SUPPL07/12/2023 126902 WELL 15/VFD FUSE 01-350-520210 REPAIR SUPPLIES - OPERATO						Vendor 2637 - INDUSTRIAL SAFETY EQUIPMENT, LLC. Total:	2,263.70
INSITUFORM TECHNOLOGIES07/12/2023 126901 RETENTION/23A - PMT NO 1 01-000-210110 RETAINAGE -38,279.35 Vendor: 2680 - INTERMOUNTAIN FARMERS Vendor 2652 - INSITUFORM TECHNOLOGIES LLC Total: 727,307.65 INTERMOUNTAIN FARMERS 06/22/2023 126820 WEEK KILLER FOR WWPS SIT 01-350-520210 REPAIR SUPPLIES - OPERATOR 188.01 INTERMOUNTAIN FARMERS 06/22/2023 126820 WEEK KILLER FOR WWPS SIT 01-350-520210 REPAIR SUPPLIES - OPERATOR -13.04 Vendor: 2690 - INTERMOUNTAIN FARMERS 06/22/2023 126820 WEEK KILLER/RFD SALES TAX 01-350-520210 REPAIR SUPPLIES - OPERATOR -13.04 Vendor: 2690 - INTERMOUNTAIN FUSE SUPPLY INC INTERMOUNTAIN FUSE SUPPL07/12/2023 126902 WELL 15/VFD SPARE FUSE 01-350-520210 REPAIR SUPPLIES - OPERATOR 835.76 INTERMOUNTAIN FUSE SUPP07/12/2023 126902 WELL 15/VFD FUSE 01-350-520210 REPAIR SUPPLIES - OPERATOR 485.76 INTERMOUNTAIN FUSE SUPP07/12/2023 126902 WELL 15/VFD FUSE 01-350-520210 REPAIR SUPPLIES - OPERATOR 485.76 INTERMOUNTAIN FUSE SUPP07/12/2023 126902 WELL 15/VFD FUSE 01-350-520210 REPAIR SUPPLIES - OPERATOR 485.76	Vendor: 2652 - INSITUFORM	1 TECHNOLOGIES LLC					
Vendor: 2680 - INTERMOUNTAIN FARMERS Vendor: 2680 - INTERMOUNTAIN FARMERS 727,307.65 INTERMOUNTAIN FARMERS 06/22/2023 126820 WEEK KILLER FOR WWPS SIT 01-350-520210 REPAIR SUPPLIES - OPERATOR 188.01 INTERMOUNTAIN FARMERS 06/22/2023 126820 WEEK KILLER FOR WWPS SIT 01-350-520210 REPAIR SUPPLIES - OPERATOR -13.04 Vendor: 2690 - INTERMOUNTAIN FARMERS 06/22/2023 126820 WEEK KILLER FOR WWPS SIT 01-350-520210 REPAIR SUPPLIES - OPERATOR -13.04 Vendor: 2690 - INTERMOUNTAIN FARMERS Total: 174.97 Vendor: 2690 - INTERMOUNTAIN FUSE SUPPLY INC INTERMOUNTAIN FUSE SUPPLY INC INTERMOUNTAIN FUSE SUPPL 07/12/2023 126902 WELL 15/VFD SPARE FUSE 01-350-520210 REPAIR SUPPLIES - OPERATOR 835.76 INTERMOUNTAIN FUSE SUPP 07/12/2023 126902 WELL 15/VFD FUSE 01-350-520210 REPAIR SUPPLIES - OPERATOR 485.76 INTERMOUNTAIN FUSE SUPP 07/12/2023 126902 WELL 15/VFD FUSE 01-350-520210 REPAIR SUPPLIES - OPERATOR 485.76 INTERMOUNTAIN FUSE SUPP 07/12/2023 126902 WELL 15/VFD FUSE RETURN 01-350-520210	INSITUFORM TECHNOLOGIES	S07/12/2023	126901	23A Sewer Lining Project	01-340-520920	INFRASTRUCTURE PURCHAS	765,587.00
Vendor: 2680 - INTERMOUNTAIN FARMERS VERK KILLER FOR WWPS SIT 01-350-520210 REPAIR SUPPLIES - OPERATOR 188.01 INTERMOUNTAIN FARMERS 06/22/2023 126820 WEEK KILLER/RFD SALES TAX 01-350-520210 REPAIR SUPPLIES - OPERATOR -13.04 INTERMOUNTAIN FARMERS 06/22/2023 126820 WEEK KILLER/RFD SALES TAX 01-350-520210 REPAIR SUPPLIES - OPERATOR -13.04 Vendor 2680 - INTERMOUNTAIN FARMERS Total: TA4.97 Vendor: 2690 - INTERMOUNTAIN FUSE SUPPLY INC Vendor 2680 - INTERMOUNTAIN FARMERS Total: 174.97 INTERMOUNTAIN FUSE SUPP 07/12/2023 126902 WELL 15/VFD SPARE FUSE 01-350-520210 REPAIR SUPPLIES - OPERATOR 835.76 INTERMOUNTAIN FUSE SUPP 07/12/2023 126902 WELL 15/VFD FUSE 01-350-520210 REPAIR SUPPLIES - OPERATOR 485.76 INTERMOUNTAIN FUSE SUPP 07/12/2023 126902 WELL 15/VFD FUSE 01-350-520210 REPAIR SUPPLIES - OPERATOR 485.76 INTERMOUNTAIN FUSE SUPP 07/12/2023 126902 WELL 15/VFD FUSE 01-350-520210 REPAIR SUPPLIES - OPERATOR 485.76 INTERMOUNTAIN FUSE SUPP 07/12/2023 126902 WELL 15/VFD FUSE RETURN </td <td>INSITUFORM TECHNOLOGIES</td> <td>S07/12/2023</td> <td>126901</td> <td>RETENTION/23A - PMT NO 1</td> <td>01-000-210110</td> <td>RETAINAGE</td> <td>-38,279.35</td>	INSITUFORM TECHNOLOGIES	S07/12/2023	126901	RETENTION/23A - PMT NO 1	01-000-210110	RETAINAGE	-38,279.35
INTERMOUNTAIN FARMERS 06/22/2023 126820 WEEK KILLER FOR WWPS SIT 01-350-520210 REPAIR SUPPLIES - OPERATOR 188.01 INTERMOUNTAIN FARMERS 06/22/2023 126820 WEEK KILLER FOR WWPS SIT 01-350-520210 REPAIR SUPPLIES - OPERATOR -13.04 Vendor 2680 - INTERMOUNTAIN FARMERS 06/22/2023 126820 WEEK KILLER /FD SALES TAX 01-350-520210 REPAIR SUPPLIES - OPERATOR -13.04 Vendor 2680 - INTERMOUNTAIN FUSE SUPPLY INC INTERMOUNTAIN FUSE SUPP07/12/2023 126902 WELL 15/VFD SPARE FUSE 01-350-520210 REPAIR SUPPLIES - OPERATOR 835.76 INTERMOUNTAIN FUSE SUPP07/12/2023 126902 WELL 15/VFD FUSE 01-350-520210 REPAIR SUPPLIES - OPERATOR 485.76 INTERMOUNTAIN FUSE SUPP07/12/2023 126902 WELL 15/VFD FUSE RETURN 01-350-520210 REPAIR SUPPLIES - OPERATOR 485.76 INTERMOUNTAIN FUSE SUPP07/12/2023 126902 WELL 15/VFD FUSE RETURN 01-350-520210 REPAIR SUPPLIES - OPERATOR 485.76 INTERMOUNTAIN FUSE SUPP07/12/2023 126902 WELL 15/VFD FUSE RETURN 01-350-520210 REPAIR SUPPLIES - OPERATOR -485.76						Vendor 2652 - INSITUFORM TECHNOLOGIES LLC Total:	727,307.65
INTERMOUNTAIN FARMERS 06/22/2023 126820 WEEK KILLER/RFD SALES TAX 01-350-520210 REPAIR SUPPLIES - OPERATOR -13.04 Vendor: 2690 - INTERMOUNTAIN FUSE SUPPLY INC INTERMOUNTAIN FUSE SUPPLY INC INTERMOUNTAIN FUSE SUPPLY INC INTERMOUNTAIN FUSE SUPPL.:::::::::::::::::::::::::::::::::::	Vendor: 2680 - INTERMOUN	ITAIN FARMERS					
Vendor: 2690 - INTERMOUNTAIN FUSE SUPPLY INC Vendor 2680 - INTERMOUNTAIN FARMERS Total: 174.97 INTERMOUNTAIN FUSE SUPPL07/12/2023 126902 WELL 15/VFD SPARE FUSE 01-350-520210 REPAIR SUPPLIES - OPERATOR 835.76 INTERMOUNTAIN FUSE SUPP07/12/2023 126902 WELL 15/VFD FUSE 01-350-520210 REPAIR SUPPLIES - OPERATOR 485.76 INTERMOUNTAIN FUSE SUPP07/12/2023 126902 WELL 15/VFD FUSE RETURN 01-350-520210 REPAIR SUPPLIES - OPERATOR 485.76 INTERMOUNTAIN FUSE SUPP07/12/2023 126902 WELL 15/VFD FUSE RETURN 01-350-520210 REPAIR SUPPLIES - OPERATOR 485.76	INTERMOUNTAIN FARMERS	06/22/2023	126820	WEEK KILLER FOR WWPS SIT	. 01-350-520210	REPAIR SUPPLIES - OPERATOR	188.01
Vendor: 2690 - INTERMOUNTAIN FUSE SUPPLY INC Vendor: 2690 - INTERMOUNTAIN FUSE SUPPL07/12/2023 126902 WELL 15/VFD SPARE FUSE 01-350-520210 REPAIR SUPPLIES - OPERATOR 835.76 INTERMOUNTAIN FUSE SUPP07/12/2023 126902 WELL 15/VFD FUSE 01-350-520210 REPAIR SUPPLIES - OPERATOR 835.76 INTERMOUNTAIN FUSE SUPP07/12/2023 126902 WELL 15/VFD FUSE 01-350-520210 REPAIR SUPPLIES - OPERATOR 485.76 INTERMOUNTAIN FUSE SUPP07/12/2023 126902 WELL 15/VFD FUSE RETURN 01-350-520210 REPAIR SUPPLIES - OPERATOR -485.76	INTERMOUNTAIN FARMERS	06/22/2023	126820	WEEK KILLER/RFD SALES TAX	01-350-520210	REPAIR SUPPLIES - OPERATOR	-13.04
INTERMOUNTAIN FUSE SUPP07/12/2023 126902 WELL 15/VFD SPARE FUSE 01-350-520210 REPAIR SUPPLIES - OPERATOR 835.76 INTERMOUNTAIN FUSE SUPP07/12/2023 126902 WELL 15/VFD FUSE 01-350-520210 REPAIR SUPPLIES - OPERATOR 485.76 INTERMOUNTAIN FUSE SUPP07/12/2023 126902 WELL 15/VFD FUSE RETURN 01-350-520210 REPAIR SUPPLIES - OPERATOR 485.76 INTERMOUNTAIN FUSE SUPP07/12/2023 126902 WELL 15/VFD FUSE RETURN 01-350-520210 REPAIR SUPPLIES - OPERATOR -485.76						Vendor 2680 - INTERMOUNTAIN FARMERS Total:	174.97
INTERMOUNTAIN FUSE SUPP07/12/2023 126902 WELL 15/VFD FUSE 01-350-520210 REPAIR SUPPLIES - OPERATOR 485.76 INTERMOUNTAIN FUSE SUPP07/12/2023 126902 WELL 15/VFD FUSE RETURN 01-350-520210 REPAIR SUPPLIES - OPERATOR 485.76	Vendor: 2690 - INTERMOUN	ITAIN FUSE SUPPLY INC					
INTERMOUNTAIN FUSE SUPP07/12/2023 126902 WELL 15/VFD FUSE RETURN 01-350-520210 REPAIR SUPPLIES - OPERATOR -485.76	INTERMOUNTAIN FUSE SUPP	P07/12/2023	126902	WELL 15/VFD SPARE FUSE	01-350-520210	REPAIR SUPPLIES - OPERATOR	835.76
	INTERMOUNTAIN FUSE SUPP	P07/12/2023		WELL 15/VFD FUSE	01-350-520210	REPAIR SUPPLIES - OPERATOR	485.76
INTERMOUNTAIN FUSE SUPP07/12/2023 126902 WELL 15/VFD FUSE 01-350-520210 REPAIR SUPPLIES - OPERATOR 905.50	INTERMOUNTAIN FUSE SUPP	P07/12/2023	126902	WELL 15/VFD FUSE RETURN	01-350-520210	REPAIR SUPPLIES - OPERATOR	-485.76
	INTERMOUNTAIN FUSE SUPP	P07/12/2023	126902	WELL 15/VFD FUSE	01-350-520210	REPAIR SUPPLIES - OPERATOR	905.50

Paid Check Report					Payment Dates: 6/1/2	023 - 7/31/2023
Vendor Name	Payment Date	Payment Number	Description (Item)	Account Number	Account Name	Amount
INTERMOUNTAIN FUSE SU	JPP07/19/2023	126945	ANDRA/MASTER DISCON	NECT 01-350-520210	REPAIR SUPPLIES - OPERATOR	1,837.66
					Vendor 2690 - INTERMOUNTAIN FUSE SUPPLY INC Total:	3,578.92
Vendor: 2708 - INTERMO	UNTAIN WORKMED SL					
INTERMOUNTAIN WORKM	/IED 07/19/2023	126946	DOT PHYSICAL	01-110-510520	PROFESSIONAL CONSULTING	70.00
					Vendor 2708 - INTERMOUNTAIN WORKMED SL Total:	70.00
Vendor: 2772 - JOHNSON	, KRISTY					
JOHNSON, KRISTY	06/30/2023	10162	BOARD MTG FOOD/WES	TFE 01-110-510430	GENERAL ADMINISTRATIVE	430.67
JOHNSON, KRISTY	07/26/2023	10171	SAFETY MTG/EAB LUNCH	IEO 01-110-510430	GENERAL ADMINISTRATIVE	321.65
					Vendor 2772 - JOHNSON, KRISTY Total:	752.32
Vendor: 2780 - JONES & D	DEMILLE ENGINEERING					
JONES & DEMILLE ENGINE	ER 06/13/2023	126784	22D 4100 S & 4700 S - Co	onst 01-340-520920	INFRASTRUCTURE PURCHAS	6,615.77
JONES & DEMILLE ENGINE	ER 06/13/2023	126784	22D 4100 S & 4700 S - Co	onst 01-340-520920	INFRASTRUCTURE PURCHAS	931.44
JONES & DEMILLE ENGINE	ER 06/13/2023	126784	22D 4100 S & 4700 S - Co	onst 01-340-520920	INFRASTRUCTURE PURCHAS	4,341.94
JONES & DEMILLE ENGINE	ER 06/13/2023	126784	22D 4100 S & 4700 S - Co	onst 01-340-520920	INFRASTRUCTURE PURCHAS	611.31
					Vendor 2780 - JONES & DEMILLE ENGINEERING Total:	12,500.46
Vendor: 2790 - JORDAN V	ALLEY WATER CONSERVAN	NCY DISTRICT				
JORDAN VALLEY WATER C	ON06/22/2023	126821	MAY 2023 WATER DELIV	ERIES 01-350-530250	WATER SUPPLY EXPENSE	1,043,060.83
JORDAN VALLEY WATER C	ON07/19/2023	126948	JUN 2023 LABORATORY S	SERV01-231-530270	WATER TESTING FEES	550.62
JORDAN VALLEY WATER C	ON07/19/2023	126949	JUN 2023 WATER DELIVE	RIES 01-350-530250	WATER SUPPLY EXPENSE	1,248,537.14
					Vendor 2790 - JORDAN VALLEY WATER CONSERVANCY DISTRICT Total:	2,292,148.59
Vendor: 2734 - J-U-B ENG	INEERS, INC.					
J-U-B ENGINEERS, INC.	06/13/2023	126783	20B-1:RGWTP WATERLIN	IES 01-340-520920	INFRASTRUCTURE PURCHAS	435.90
J-U-B ENGINEERS, INC.	06/13/2023	126783	20B:RUSHTON WTR TRTM	VIT P01-340-520920	INFRASTRUCTURE PURCHAS	38,020.16
J-U-B ENGINEERS, INC.	06/13/2023	126783	23B GHID Landscaping De	esign 01-340-520920	INFRASTRUCTURE PURCHAS	6,130.70
J-U-B ENGINEERS, INC.	06/13/2023	126783	21J:GHID HDQTRS LANDS	SCA 01-340-520920	INFRASTRUCTURE PURCHAS	2,197.43
J-U-B ENGINEERS, INC.	06/13/2023	126783	20B:RUSHTON WTR TRTM	<mark>VIT P</mark> 01-340-520920	INFRASTRUCTURE PURCHAS	25,217.71
J-U-B ENGINEERS, INC.	06/13/2023	126783	Anderson Water Treatme	ent P01-340-520920	INFRASTRUCTURE PURCHAS	772.30
J-U-B ENGINEERS, INC.	07/12/2023	126903	21J:GHID HDQTRS LANDS	SCA 01-340-520920	INFRASTRUCTURE PURCHAS	659.90
J-U-B ENGINEERS, INC.	07/12/2023	126903	20B:RUSHTON WTR TRT	<mark>MT P</mark> 01-340-520920	INFRASTRUCTURE PURCHAS	737.90
J-U-B ENGINEERS, INC.	07/12/2023	126903	20B-21I/RUSTON WTR T	RTM 01-340-520920	INFRASTRUCTURE PURCHAS	133.70
J-U-B ENGINEERS, INC.	07/12/2023	126903	20B-21I/RUSTON WTR T	RTM 01-340-520920	INFRASTRUCTURE PURCHAS	38,621.86
J-U-B ENGINEERS, INC.	07/12/2023	126903	Anderson Water Treatme	<mark>ent P.</mark> 01-340-520920	INFRASTRUCTURE PURCHAS	3,899.50
J-U-B ENGINEERS, INC.	07/12/2023	126903	22F:Ridgeland Construct	ion 01-340-520920	INFRASTRUCTURE PURCHAS	8,531.78
J-U-B ENGINEERS, INC.	07/12/2023	126903	23B:GHID Landscaping D	esign 01-340-520920	INFRASTRUCTURE PURCHAS	8,127.13
J-U-B ENGINEERS, INC.	07/19/2023	126947	Anderson Water Treatme	ent P01-340-520920	INFRASTRUCTURE PURCHAS	238.50
					Vendor 2734 - J-U-B ENGINEERS, INC. Total:	133,724.47
Vendor: 2820 - JUNIPER S	YSTEMS INC					
JUNIPER SYSTEMS INC	07/26/2023	126989	HANDHELD MTR PROGRA	AM 01-140-520210	REPAIR SUPPLIES - METER	426.07
					Vendor 2820 - JUNIPER SYSTEMS INC Total:	426.07
Vendor: 2823 - JWC ENVI	RONMENTAL					
JWC ENVIRONMENTAL	07/12/2023	126904	2/22/2023_WWPS_2023	Ch 01-340-520920	INFRASTRUCTURE PURCHAS	28,814.77

Falu Check Report					rayment Dates. 0/ 1/20	23 - 7/31/2023
Vendor Name	Payment Date	Payment Number	Description (Item)	Account Number	Account Name	Amount
JWC ENVIRONMENTAL	07/12/2023	126904	2/22/2023_WWPS_2023 Ch	01-340-520920	INFRASTRUCTURE PURCHAS	38,793.55
JWC ENVIRONMENTAL	07/12/2023	126904	2/22/2023_WWPS_2023 Ch	01-340-520920	INFRASTRUCTURE PURCHAS	44,709.77
					Vendor 2823 - JWC ENVIRONMENTAL Total:	112,318.09
Vendor: 2881 - KEN GARFF	WEST VALLEY FORD				Three Chanr	nel Grinders
KEN GARFF WEST VALLEY F		126822	UNIT #43, MAVERICK, UPFIT,	. 01-260-520210	REPAIR SUPPLIES - BLD/FLT	489.45
KEN GARFF WEST VALLEY F		126950	Unit #03 - Ignition Coil	01-260-520210	REPAIR SUPPLIES - BLD/FLT	98.82
					Vendor 2881 - KEN GARFF WEST VALLEY FORD Total:	588.27
Vendor: 2885 - KETCHUM,	MICHELLE					
KETCHUM, MICHELLE	06/30/2023	10163	CARDS/MILEAGE/1-1-23 TH	01-110-510/30	GENERAL ADMINISTRATIVE	218.67
	00/30/2023	10103	CARDS/WILLAGL/1-1-23 III	01-110-510450	Vendor 2885 - KETCHUM, MICHELLE Total:	218.67
						210.07
Vendor: 2900 - KILGORE CO		125222				F 40.0F
KILGORE COMPANIES, LLC	06/22/2023	126823	Asphalt for May repairs	01-220-520210	REPAIR SUPPLIES - WTR R&R	548.35
KILGORE COMPANIES, LLC	06/22/2023	126823	Asphalt for May repairs	01-220-520210	REPAIR SUPPLIES - WTR R&R	109.90
KILGORE COMPANIES, LLC	06/22/2023	126823	Asphalt for May repairs	01-220-520210	REPAIR SUPPLIES - WTR R&R	51.87
KILGORE COMPANIES, LLC	06/22/2023	126823	Asphalt for May repairs	01-220-520210	REPAIR SUPPLIES - WTR R&R	1,333.75
KILGORE COMPANIES, LLC	06/22/2023 06/22/2023	126823 126823	Asphalt for May repairs	01-220-520210	REPAIR SUPPLIES - WTR R&R	1,996.50 47.08
KILGORE COMPANIES, LLC KILGORE COMPANIES, LLC	06/22/2023	126823	Asphalt for May repairs Asphalt for May repairs	01-220-520210 01-220-520210	REPAIR SUPPLIES - WTR R&R REPAIR SUPPLIES - WTR R&R	126.50
KILGORE COMPANIES, LLC	06/22/2023	126823	Asphalt for May repairs	01-220-520210	REPAIR SUPPLIES - WTR R&R	172.36
KILGORE COMPANIES, LLC	06/22/2023	126823	Asphalt for May repairs	01-220-520210	REPAIR SUPPLIES - WTR R&R	1,323.30
KILGORE COMPANIES, LLC	06/22/2023	126823	Asphalt for May repairs	01-220-520210	REPAIR SUPPLIES - WTR R&R	1,52.00
KILGORE COMPANIES, LLC	06/22/2023	126823	Asphalt for May repairs	01-220-520210	REPAIR SUPPLIES - WTR R&R	1,256.75
KILGORE COMPANIES, LLC	06/22/2023	126823	Asphalt for May repairs	01-220-520210	REPAIR SUPPLIES - WTR R&R	108.20
KILGORE COMPANIES, LLC	06/22/2023	126823	Asphalt for May repairs	01-220-520210	REPAIR SUPPLIES - WTR R&R	690.25
KILGORE COMPANIES, LLC	06/22/2023	126823	Asphalt for May repairs	01-220-520210	REPAIR SUPPLIES - WTR R&R	100.60
KILGORE COMPANIES, LLC	06/22/2023	126823	Asphalt for May repairs	01-220-520210	REPAIR SUPPLIES - WTR R&R	1,329.35
KILGORE COMPANIES, LLC	06/22/2023	126823	Asphalt for May repairs	01-220-520210	REPAIR SUPPLIES - WTR R&R	103.00
KILGORE COMPANIES, LLC	06/22/2023	126823	Asphalt for May repairs	01-220-520210	REPAIR SUPPLIES - WTR R&R	111.41
KILGORE COMPANIES, LLC	06/22/2023	126823	Asphalt for May repairs	01-220-520210	REPAIR SUPPLIES - WTR R&R	550.24
KILGORE COMPANIES, LLC	06/22/2023	126823	Asphalt for May repairs	01-220-520210	REPAIR SUPPLIES - WTR R&R	1,073.48
KILGORE COMPANIES, LLC	06/22/2023	126823	Asphalt for May repairs	01-220-520210	REPAIR SUPPLIES - WTR R&R	81.29
KILGORE COMPANIES, LLC	06/22/2023	126823	Asphalt for May repairs	01-220-520210	REPAIR SUPPLIES - WTR R&R	1,353.12
KILGORE COMPANIES, LLC	06/22/2023	126823	Asphalt for May repairs	01-220-520210	REPAIR SUPPLIES - WTR R&R	122.30
KILGORE COMPANIES, LLC	07/19/2023	126951	Asphalt for June Repairs	01-220-520210	REPAIR SUPPLIES - WTR R&R	1,056.56
KILGORE COMPANIES, LLC	07/19/2023	126951	Asphalt for June Repairs	01-220-520210	REPAIR SUPPLIES - WTR R&R	226.80
KILGORE COMPANIES, LLC	07/19/2023	126951	Asphalt for June Repairs	01-220-520210	REPAIR SUPPLIES - WTR R&R	44.00
KILGORE COMPANIES, LLC	07/19/2023	126951	Asphalt for June Repairs	01-220-520210	REPAIR SUPPLIES - WTR R&R	681.07
KILGORE COMPANIES, LLC	07/19/2023	126951	Asphalt for June Repairs	01-220-520210	REPAIR SUPPLIES - WTR R&R	75.60
KILGORE COMPANIES, LLC	07/19/2023	126951	Asphalt for June Repairs	01-220-520210	REPAIR SUPPLIES - WTR R&R	1,761.87
KILGORE COMPANIES, LLC	07/19/2023	126951	Asphalt for June Repairs	01-220-520210	REPAIR SUPPLIES - WTR R&R	289.40
KILGORE COMPANIES, LLC	07/19/2023	126951	Asphalt for June Repairs	01-220-520210	REPAIR SUPPLIES - WTR R&R	236.30
KILGORE COMPANIES, LLC	07/19/2023	126951	Asphalt for June Repairs	01-220-520210	REPAIR SUPPLIES - WTR R&R	1,405.55
KILGORE COMPANIES, LLC	07/19/2023	126951	Asphalt for June Repairs	01-220-520210	REPAIR SUPPLIES - WTR R&R	211.20

Palu Check Report					Fayment Dates. 0/ 1/202	.5 - 7/51/2025
Vendor Name	Payment Date	Payment Number	Description (Item)	Account Number	Account Name	Amount
KILGORE COMPANIES, LLC	07/19/2023	126951	Asphalt for June Repairs	01-220-520210	REPAIR SUPPLIES - WTR R&R	100.20
KILGORE COMPANIES, LLC	07/26/2023	126990	KILGORE CONTRACTING/FIRE.	01-000-430990	MISC INCOME	1,331.61
					Vendor 2900 - KILGORE COMPANIES, LLC Total:	20,161.76
Vendor: 5139 - KROSS INC						
KROSS INC	07/26/2023	127006	KROSS INC/FIRE HYDRANT RE.	01-000-430990	MISC INCOME	1,572.10
					Vendor 5139 - KROSS INC Total:	1,572.10
Vendor: 2967 - LAWN BUTLEI	2					
LAWN BUTLER	06/13/2023	126785	yearly contract for Site Main	01-360-510220	BUILDINGS & GROUNDS - SYS	263.94
LAWN BUTLER	06/13/2023	126785	yearly contract for Site Main		BUILDINGS & GROUNDS - SYS	253.44
LAWN BUTLER	06/13/2023	126785	yearly contract for Site Main		BUILDINGS & GROUNDS - SYS	588.64
LAWN BUTLER	06/13/2023	126785	yearly contract for Site Main	. 01-360-510220	BUILDINGS & GROUNDS - SYS	821.97
LAWN BUTLER	06/13/2023	126785	yearly contract for Site Main	. 01-360-510220	BUILDINGS & GROUNDS - SYS	89.00
LAWN BUTLER	06/13/2023	126785	yearly contract for Site Main	. 01-360-510220	BUILDINGS & GROUNDS - SYS	124.50
LAWN BUTLER	06/13/2023	126785	yearly contract for Site Main	01-360-510220	BUILDINGS & GROUNDS - SYS	823.69
LAWN BUTLER	06/13/2023	126785	yearly contract for Site Main	01-360-510220	BUILDINGS & GROUNDS - SYS	882.96
LAWN BUTLER	06/13/2023	126785	yearly contract for Site Main	01-360-510220	BUILDINGS & GROUNDS - SYS	1,373.88
LAWN BUTLER	06/13/2023	126785	yearly contract for Site Main	. 01-360-510220	BUILDINGS & GROUNDS - SYS	587.41
LAWN BUTLER	07/12/2023	126905	yearly contract for Site Main	. 01-360-510220	BUILDINGS & GROUNDS - SYS	249.00
LAWN BUTLER	07/12/2023	126905	yearly contract for Site Main		BUILDINGS & GROUNDS - SYS	506.88
LAWN BUTLER	07/12/2023	126905	yearly contract for Site Main		BUILDINGS & GROUNDS - SYS	1,177.28
LAWN BUTLER	07/12/2023	126905	yearly contract for Site Main		BUILDINGS & GROUNDS - SYS	2,289.80
LAWN BUTLER	07/12/2023	126905	yearly contract for Site Main	. 01-360-510220	BUILDINGS & GROUNDS - SYS	178.00
					Vendor 2967 - LAWN BUTLER Total:	10,210.39
Vendor: 2971 - LEGALSHIELD						
LEGALSHIELD	06/28/2023	126864	LEGAL SHIELD PAYABLE	01-000-220610	LEGAL SHIELD PAYABLE	88.79
LEGALSHIELD	06/28/2023	126864	LEGAL SHIELD PAYABLE	01-000-220610	LEGAL SHIELD PAYABLE	88.79
LEGALSHIELD	06/28/2023	126864	JUN 23 LEGAL SHIELD ADJ	01-110-500170	LIFE/LTD/LTC INSURANCE	0.05
					Vendor 2971 - LEGALSHIELD Total:	177.63
Vendor: 5244 - LEONELLI, ELL	A					
LEONELLI, ELLA	06/01/2023	10153	2023 BOOT REIMBURSEMENT	01-210-510490	SAFETY EXPENSE	150.00
					Vendor 5244 - LEONELLI, ELLA Total:	150.00
Vendor: 3010 - LOWES COMP	ANIES INC					
LOWES COMPANIES INC	07/12/2023	126906	WELL #7/AIR LINE	01-340-520920	INFRASTRUCTURE PURCHAS	126.98
	-,,,				Vendor 3010 - LOWES COMPANIES INC Total:	126.98
Vendor: 5126 - LOWTHER WA						
LOWTHER WATERS, LINDA	06/01/2023	10152	MEALS/ASSP SAFETY CONF	01-210-510480	TRAINING & EDUCATION - SA	156.00
LOWTHER WATERS, LINDA	06/30/2023	10152	TRANSPORTATION/ASSP SFTY		TRAINING & EDUCATION - SA TRAINING & EDUCATION - SA	62.68
LOWTHER WATERS, LINDA	07/13/2023	10168	REIMB MOUNTING SCREWS		SAFETY EXPENSE	9.58
	,, _0_0				Vendor 5126 - LOWTHER WATERS, LINDA Total:	228.26
Vender F122 IVNDON ION	CONSTRUCTION INC				······································	
Vendor: 5123 - LYNDON JONI LYNDON JONES CONSTRUCT		126797	RETENTION/22C - PMT NO 7	01-000-210110	RETAINAGE	-12,629.82
LINDON JOINES CONSTRUCT.	. 00/13/2023	120/3/	NETENTION/22C-PIVITINO /	01-000-210110	RETAINAGE	-12,029.62

Vendor Name	Payment Date	Payment Number	Description (Item)	Account Number	Account Name	Amount
LYNDON JONES CONSTRUC	CT 06/13/2023	126797	RETENTION/22C - PMT NO 7	01-340-520920	INFRASTRUCTURE PURCHAS	1,996.15
LYNDON JONES CONSTRUC	CT 06/13/2023	126797	PMT #7/22C:LAKE PARK & M.	<mark></mark> 01-340-520920	INFRASTRUCTURE PURCHAS	37,926.85
LYNDON JONES CONSTRUC	CT 06/13/2023	126797	PMT #7/22C:LAKE PARK & M.	01-340-520920	INFRASTRUCTURE PURCHAS	202,039.68
LYNDON JONES CONSTRUC	CT 06/13/2023	126797	RETENTION/22C - PMT NO 7	01-340-520920	INFRASTRUCTURE PURCHAS	10,633.67
LYNDON JONES CONSTRUC	CT 06/28/2023	126875	RETENTION/22C - PMT NO 8	01-000-210110	RETAINAGE	-8,530.52
LYNDON JONES CONSTRUC	CT 06/28/2023	126875	RETENTION/22C - PMT NO 8	01-340-520920	INFRASTRUCTURE PURCHAS	8,530.52
LYNDON JONES CONSTRUC	CT 06/28/2023	126875	PMT #8/22C:LAKE PARK & M.	01-340-520920	INFRASTRUCTURE PURCHAS	162,079.85
LYNDON JONES CONSTRUC	CT 07/19/2023	126961	RETENTION/22C - PMT NO 9	01-000-210110	RETAINAGE	-12,060.44
LYNDON JONES CONSTRUC	CT 07/19/2023	126961	RETENTION/22C - PMT NO 9	01-340-520920	INFRASTRUCTURE PURCHAS	12,060.44
LYNDON JONES CONSTRUC	CT 07/19/2023	126961	PMT #9/22C:LAKE PARK & M.	01-340-520920	INFRASTRUCTURE PURCHAS	229,148.44
					Vendor 5123 - LYNDON JONES CONSTRUCTION, INC. Total:	631,194.82
Vendor: 3040 - MAGNA W	ATER CO					
MAGNA WATER CO	06/13/2023	DFT0000691	MAJESTIC VILLAS PASS-THRU	01-110-510591	PAYMENTS TO OTHER GOV	2,654.34
MAGNA WATER CO	06/13/2023	DFT0000691	HUNTER VILLAGE PH 17	01-110-510591	PAYMENTS TO OTHER GOV	2,427.75
MAGNA WATER CO	06/13/2023	DFT0000691	ORCHARDVIEW SUBDIV	01-110-510591	PAYMENTS TO OTHER GOV	1,003.47
MAGNA WATER CO	06/13/2023	DFT0000691	HUNTER VILLAGE PH 16	01-110-510591	PAYMENTS TO OTHER GOV	647.40
MAGNA WATER CO	06/13/2023	DFT0000691	7200 WEST SEWER	01-110-510591	PAYMENTS TO OTHER GOV	194.22
MAGNA WATER CO	07/12/2023	DFT0000740	HUNTER VILLAGE PH 17	01-110-510591	PAYMENTS TO OTHER GOV	2,427.75
MAGNA WATER CO	07/12/2023	DFT0000740	MAJESTIC VILLAS PASS-THRU	01-110-510591	PAYMENTS TO OTHER GOV	2,654.34
MAGNA WATER CO	07/12/2023	DFT0000740	ORCHARDVIEW SUBDIV	01-110-510591	PAYMENTS TO OTHER GOV	1,003.47
MAGNA WATER CO	07/12/2023	DFT0000740	HUNTER VILLAGE PH 16	01-110-510591	PAYMENTS TO OTHER GOV	647.40
MAGNA WATER CO	07/12/2023	DFT0000740	7200 WEST SEWER	01-110-510591	PAYMENTS TO OTHER GOV	194.22
					Vendor 3040 - MAGNA WATER CO Total:	13,854.36
Vendor: 3085 - MARTI, TO	DD B					
MARTI, TODD B	06/01/2023	10151	MEALS/ACE 2023 CONF	01-110-510480	TRAINING & EDUCATION - M	201.00
MARTI, TODD B	06/30/2023	10164	LODGING,TRANS/ACE 2023	01-110-510480	TRAINING & EDUCATION - M	1,316.54
					Vendor 3085 - MARTI, TODD B Total:	1,517.54
Vendor: 5232 - MASTER BR	RANDS, INC					
MASTER BRANDS, INC	06/28/2023	126880	VEST	01-210-510490	SAFETY EXPENSE	2.70
					Vendor 5232 - MASTER BRANDS, INC Total:	2.70
Vendor: 3117 - MCMICHA	EL, DERRICK R					
MCMICHAEL, DERRICK R	07/26/2023	10172	2023 BOOT REIMBURSEMEN	Г 01-210-510490	SAFETY EXPENSE	150.00
					Vendor 3117 - MCMICHAEL, DERRICK R Total:	150.00
Vendor: 3129 - MIDWEST I	HOSE & SPECIALTY, INC.					
MIDWEST HOSE & SPECIAL	.TY,07/26/2023	126991	Midwest Hose Hydro Ex	01-220-520240	TOOLS & SUPPLIES - WTR R&R	254.61
					Vendor 3129 - MIDWEST HOSE & SPECIALTY, INC. Total:	254.61
Vendor: 3215 - MOUNTAIN	N VALLEY MECHANICAL					
MOUNTAIN VALLEY MECH	AN06/13/2023	126787	HVAC QTRLY MAINTENANCE	01-360-510220	BUILDINGS & GROUNDS - SYS	840.25
MOUNTAIN VALLEY MECH	AN06/22/2023	126826	Well 7/HVAC	01-340-520920	INFRASTRUCTURE PURCHAS	5,902.62
MOUNTAIN VALLEY MECH	AN07/26/2023	126993	WELL #16/AC DIAGNOSTIC	01-350-520210	REPAIR SUPPLIES - OPERATOR	162.50
					Vendor 3215 - MOUNTAIN VALLEY MECHANICAL Total:	6,905.37

i ala check hepoit					rayment bates. 0/1/20	25 775172025
Vendor Name	Payment Date	Payment Number	Description (Item)	Account Number	Account Name	Amount
Vendor: 3225 - MOUNTAIN	WEST TRUCK CENTER					
MOUNTAIN WEST TRUCK CE	06/13/2023	126788	#20-RIGHT CAB AIR BAG.	01-260-520210	REPAIR SUPPLIES - BLD/FLT	59.39
MOUNTAIN WEST TRUCK CE	06/22/2023	126827	#10-LOW SIDE HARD LINE TO	01-260-520210	REPAIR SUPPLIES - BLD/FLT	406.83
MOUNTAIN WEST TRUCK CE	06/22/2023	126827	Unit #26	01-260-520210	REPAIR SUPPLIES - BLD/FLT	26.14
MOUNTAIN WEST TRUCK CE	06/22/2023	126827	#26 WATER PUMP PULLEY B	01-260-520210	REPAIR SUPPLIES - BLD/FLT	7.15
MOUNTAIN WEST TRUCK CE	06/22/2023	126827	#26, AV CIGARETTE LIGHTER	01-260-520210	REPAIR SUPPLIES - BLD/FLT	13.56
MOUNTAIN WEST TRUCK CE	06/28/2023	126866	#20-EGR GASKETS, BOLTS, E	. 01-260-520210	REPAIR SUPPLIES - BLD/FLT	349.47
MOUNTAIN WEST TRUCK CE	07/12/2023	126907	20/Gasket & Clamps for DEF	01-260-520210	REPAIR SUPPLIES - BLD/FLT	160.58
MOUNTAIN WEST TRUCK CE	07/12/2023	126907	20/Gaskets and clamps for D.	01-260-520210	REPAIR SUPPLIES - BLD/FLT	509.84
MOUNTAIN WEST TRUCK CE	07/12/2023	126907	20/DPF Filters Cleaning	01-260-520210	REPAIR SUPPLIES - BLD/FLT	300.00
MOUNTAIN WEST TRUCK CE	07/26/2023	126994	UNIT #26/BELT	01-260-520210	REPAIR SUPPLIES - BLD/FLT	89.54
MOUNTAIN WEST TRUCK CE	07/26/2023	126994	UNIT #26/RADIATOR	01-260-520210	REPAIR SUPPLIES - BLD/FLT	1,174.48
MOUNTAIN WEST TRUCK CE	07/26/2023	126994	UNIT #26/HOOD SHOCK AND	01-260-520210	REPAIR SUPPLIES - BLD/FLT	145.55
MOUNTAIN WEST TRUCK CE	07/26/2023	126994	UNIT #26/HOOD SHOCK AND	01-260-520210	REPAIR SUPPLIES - BLD/FLT	36.97
MOUNTAIN WEST TRUCK CE	07/26/2023	126994	UNIT #26/Shock for drivers si	01-260-520210	REPAIR SUPPLIES - BLD/FLT	512.34
MOUNTAIN WEST TRUCK CE	07/26/2023	126994	UNIT #26/CAC BUSHINGS	01-260-520210	REPAIR SUPPLIES - BLD/FLT	57.49
MOUNTAIN WEST TRUCK CE	07/26/2023	126994	UNIT #26/STEERING COLUMN	N01-260-520210	REPAIR SUPPLIES - BLD/FLT	188.16
MOUNTAIN WEST TRUCK CE	07/26/2023	126994	UNIT #10/TIE ROD ASSEMBLY	01-260-520210	REPAIR SUPPLIES - BLD/FLT	624.39
MOUNTAIN WEST TRUCK CE	07/26/2023	126994	UNIT #4/WATER FUEL SEPAR.	01-260-520210	REPAIR SUPPLIES - BLD/FLT	80.84
					Vendor 3225 - MOUNTAIN WEST TRUCK CENTER Total:	4,742.72
Vendor: 3210 - MOUNTAINI	LAND SUPPLY COMPANY					
MOUNTAINLAND SUPPLY C	06/13/2023	126786	SENSUS 1/4 DRIVE SECURITY	01-140-520210	REPAIR SUPPLIES - METER	90.96
MOUNTAINLAND SUPPLY C	06/13/2023	126786	Meter gaskets GT-118	01-140-520210	REPAIR SUPPLIES - METER	168.57
MOUNTAINLAND SUPPLY C	06/13/2023	126786	Meter gaskets GT-114	01-140-520210	REPAIR SUPPLIES - METER	206.67
MOUNTAINLAND SUPPLY C	06/22/2023	126825	SENSUS MODEL 520M PIT LID	001-140-520210	REPAIR SUPPLIES - METER	1,021.82
MOUNTAINLAND SUPPLY C	06/28/2023	126865	6" Omni meter	01-140-520210	REPAIR SUPPLIES - METER	4,717.77
MOUNTAINLAND SUPPLY C	06/28/2023	126865	Harness for fall protection	01-210-510490	SAFETY EXPENSE	220.54
MOUNTAINLAND SUPPLY C	06/28/2023	126865	MXU/WIRED	01-140-520210	REPAIR SUPPLIES - METER	207.61
MOUNTAINLAND SUPPLY C.	06/28/2023	126865	520M MXUS	01-140-520210	REPAIR SUPPLIES - METER	377.04
MOUNTAINLAND SUPPLY C.	06/28/2023	126865	520M MXUS	01-140-520210	REPAIR SUPPLIES - METER	4,713.15
MOUNTAINLAND SUPPLY C.	07/19/2023	126952	2" Chambers	01-140-520210	REPAIR SUPPLIES - METER	114.09
MOUNTAINLAND SUPPLY C.	07/19/2023	126952	2" Chambers	01-140-520210	REPAIR SUPPLIES - METER	39,532.20
MOUNTAINLAND SUPPLY C.	07/26/2023	126992	SENSUS COMMANDLINK WA.	01-140-520210	REPAIR SUPPLIES - METER	138.91
MOUNTAINLAND SUPPLY C.	07/26/2023	126992	SENSUS COMMANDLINK CAR	01-140-520210	REPAIR SUPPLIES - METER	141.86
					Vendor 3210 - MOUNTAINLAND SUPPLY COMPANY Total:	51,651.19
Vendor: 3242 - NARTEH, VIO	CTOR N				Mete	er Inventory
NARTEH, VICTOR N	06/14/2023	10156	AIRFARE/AWWA ACE CONF	01-340-510480	TRAINING & EDUCATION - E	994.57
NARTEH, VICTOR N	06/30/2023	10165	LODGING, MEALS, TRANS/A	01-340-510480	TRAINING & EDUCATION - E	1,584.43
					Vendor 3242 - NARTEH, VICTOR N Total:	2,579.00
Vendor: 3272 - NELSON BRO	DS CONSTRUCTION CO					
NELSON BROS CONSTRUCTI.		126908	RETENTION/20B - PMT NO 16	5 01-000-210110	RETAINAGE	-20,062.81
NELSON BROS CONSTRUCTI.		126908	RETENTION/21I - PMT NO 16		RETAINAGE	-119.50
NELSON BROS CONSTRUCTI.		126908	PMT 16/21I:RUSHTON WTR		INFRASTRUCTURE PURCHAS	2,270.50

•					,	
Vendor Name	Payment Date	Payment Number	Description (Item)	Account Number	Account Name	Amount
NELSON BROS CONSTRUCTI	07/12/2023	126908	RETENTION/20B - PMT NO 16	01-340-520920	INFRASTRUCTURE PURCHAS	20,062.81
NELSON BROS CONSTRUCTI	07/12/2023	126908	RETENTION/21I - PMT NO 16	01-340-520920	INFRASTRUCTURE PURCHAS	119.50
NELSON BROS CONSTRUCTI	07/12/2023	126908	PMT 16/20B:RUSHTON WTR	01-340-520920	INFRASTRUCTURE PURCHAS	381,193.30
					Vendor 3272 - NELSON BROS CONSTRUCTION CO Total:	383,463.80
Vendor: 3375 - OCCUPATION	IAL HEALTH CENTERS					
OCCUPATIONAL HEALTH CEN	06/13/2023	126789	EMPLOYEE SCREENING	01-110-510520	PROFESSIONAL CONSULTING	74.00
OCCUPATIONAL HEALTH CEN	06/22/2023	126828	PRE-EMP SCREENING	01-110-510520	PROFESSIONAL CONSULTING	82.00
OCCUPATIONAL HEALTH CEN	07/12/2023	126909	PRE-EMP SCREENING	01-110-510520	PROFESSIONAL CONSULTING	82.00
OCCUPATIONAL HEALTH CEN	07/19/2023	126953	PRE-EMP SCREENING	01-110-510520	PROFESSIONAL CONSULTING	82.00
					Vendor 3375 - OCCUPATIONAL HEALTH CENTERS Total:	320.00
Vendor: 3389.5 - OPTICARE \	/ISION SERVICES					
OPTICARE VISION SERVICES	06/22/2023	126829	JUN 2023 OPTICARE ADJ-EMP	201-000-220500	HEALTH INSURANCE PAYABLE	86.69
OPTICARE VISION SERVICES	06/22/2023	126829	JUN 2023 OPTICARE ADJ-RO	. 01-110-500130	HEALTH INSURANCE - MGMT	0.27
OPTICARE VISION SERVICES	06/22/2023	126829	OPTICARE VISION INS	01-000-220500	HEALTH INSURANCE PAYABLE	401.55
OPTICARE VISION SERVICES	06/22/2023	126829	OPTICARE VISION INS	01-000-220500	HEALTH INSURANCE PAYABLE	401.55
OPTICARE VISION SERVICES	07/26/2023	126995	JUL 2023 OPTICARE ADJ-EMP	01-000-220500	HEALTH INSURANCE PAYABLE	-65.01
OPTICARE VISION SERVICES	07/26/2023	126995	JUL 2023 OPTICARE ADJ-EMP	01-000-220500	HEALTH INSURANCE PAYABLE	10.83
OPTICARE VISION SERVICES	07/26/2023	126995	JUL 2023 OPTICARE ADJ-RO	01-110-500130	HEALTH INSURANCE - MGMT	0.28
OPTICARE VISION SERVICES	07/26/2023	126995	OPTICARE VISION INS	01-000-220500	HEALTH INSURANCE PAYABLE	401.55
OPTICARE VISION SERVICES	07/26/2023	126995	OPTICARE VISION INS	01-000-220500	HEALTH INSURANCE PAYABLE	390.72
					Vendor 3389.5 - OPTICARE VISION SERVICES Total:	1,628.43
Vendor: 3401 - OWEN EQUIP	MENT COMPANY					
OWEN EQUIPMENT COMPA	. 06/28/2023	126867	#4 THROTTLE SWITCH, JOYST	01-260-520210	REPAIR SUPPLIES - BLD/FLT	354.92
OWEN EQUIPMENT COMPA	. 06/28/2023	126867	Owen Equipment Hydro Ex	01-220-520240	TOOLS & SUPPLIES - WTR R&R	86.77
OWEN EQUIPMENT COMPA	. 07/12/2023	126910	Owen Equipment Hydro Ex D.	01-220-520240	TOOLS & SUPPLIES - WTR R&R	476.37
OWEN EQUIPMENT COMPA	. 07/12/2023	126910	Owen Equipment Dig Tip	01-220-520240	TOOLS & SUPPLIES - WTR R&R	305.00
					Vendor 3401 - OWEN EQUIPMENT COMPANY Total:	1,223.06
Vendor: 5221 - PEAK ALARM	COMPANY, INC.					
PEAK ALARM COMPANY, INC.	. 06/22/2023	126841	Security Alarm system and d	01-340-520920	INFRASTRUCTURE PURCHAS	12,896.83
PEAK ALARM COMPANY, INC.	. 06/22/2023	126841	SECURITY MONITORING/6-01	01-360-510220	BUILDINGS & GROUNDS - SYS	867.00
PEAK ALARM COMPANY, INC.	. 06/28/2023	126879	Parts added for Alarm system	. 01-340-520920	INFRASTRUCTURE PURCHAS	199.00
					Vendor 5221 - PEAK ALARM COMPANY, INC. Total:	13,962.83
Vendor: 3454.1 - Peak Aspha	lt. LLC					
Peak Asphalt, LLC	06/13/2023	126790	WS 4-11-23 Peak Asphalt	01-220-520210	REPAIR SUPPLIES - WTR R&R	90.00
						90.00
Vendor: 3481 - PITNEY BOW						
PITNEY BOWES RESERVE AC		126911	POSTAGE MACHINE REFILL	01-130-510420	POSTAGE & MAILING	450.00
FINET BOWES RESERVE AC	. 07/12/2023	120911	FOSTAGE MACHINE REFILE	01-130-310420	Vendor 3481 - PITNEY BOWES RESERVE ACCOUNT Total:	450.00
					VERIOU STOL - FINNET BOWES RESERVE ACCOUNT TOUR.	+30.00
Vendor: 3480 - PITNEY BOW		100000		04 400 540 55		
PITNEY BOWES	06/22/2023	126830	2023 2ND QTR LEASING	01-130-510420	POSTAGE & MAILING	410.19
					Vendor 3480 - PITNEY BOWES Total:	410.19

r ala check heport					i dynie	Int Dates: 0/ 1/202	5 775172025
Vendor Name	Payment Date	Payment Number	Description (Item)	Account Number	Account Name		Amount
Vendor: 5224 - POTABLE DIVE	RS INC.						
POTABLE DIVERS INC.	07/12/2023	126931	Reservoir Inspections, Winde	.01-350-520210	REPAIR SUPPLIES - OPERATOR		3,000.00
					Vendor 5224 - POTABLE DIVE	RS INC. Total:	3,000.00
Vendor: 5192 - PRC ELECTRIC	LLC						
PRC ELECTRIC LLC	06/22/2023	126840	Electrical Upgrades for Well 7	01-340-520920	INFRASTRUCTURE PURCHAS		33,550.00
					Vendor 5192 - PRC ELECT	RIC LLC Total:	33,550.00
Vendor: 5207 - Q-MATION, IN	r						
Q-MATION, INC.	07/12/2023	126930	Support Renewal for Wonde	01-360-510440	COMPUTER SUPPLIES/EQUI		16,868.00
	0.71272020	120000		01 000 010 110	Vendor 5207 - Q-MATIC	DN. INC. Total:	16,868.00
Vendor: 3657 - READY MADE	CONCRETE				· –	oftware License	
READY MADE CONCRETE	07/19/2023	DFT0000766	Concrete for May repairs	01-220-520210	REPAIR SUPPLIES - WTR R&R		137.50
READY MADE CONCRETE	07/19/2023	DFT0000766	Concrete for May repairs	01-220-520210	REPAIR SUPPLIES - WTR R&R		722.50
READY MADE CONCRETE	07/19/2023	DFT0000766	Concrete for May repairs	01-220-520210	REPAIR SUPPLIES - WTR R&R		232.00
READY MADE CONCRETE	07/19/2023	DFT0000766	Concrete for May repairs	01-220-520210	REPAIR SUPPLIES - WTR R&R		426.00
READY MADE CONCRETE	07/19/2023	DFT0000766	Concrete for May repairs	01-220-520210	REPAIR SUPPLIES - WTR R&R		406.00
READY MADE CONCRETE	07/19/2023	DFT0000766	Concrete for May repairs	01-220-520210	REPAIR SUPPLIES - WTR R&R		183.75
READY MADE CONCRETE	07/19/2023	DFT0000766	Concrete for May repairs	01-220-520210	REPAIR SUPPLIES - WTR R&R		187.50
					Vendor 3657 - READY MADE CO	NCRETE Total:	2,295.25
Vendor: 5197 - RED PINE CON	STRUCTION						
RED PINE CONSTRUCTION	07/12/2023	126929	FIRE HYDRANT REFUND	01-000-430990	MISC INCOME		1,074.72
					Vendor 5197 - RED PINE CONSTRU	UCTION Total:	1,074.72
Vendor: 3743 - ROCKY MOUN	TAIN AIR SOLUTIONS						
ROCKY MOUNTAIN AIR SOLU.		126954	WELDING CYLINDER LEASE E	01-260-520210	REPAIR SUPPLIES - BLD/FLT		380.37
ROCKY MOUNTAIN AIR SOLU.		126996	Oxygen and Acettylene Bottle.		TOOLS & SUPPLIES - WTR R&R		233.25
					Vendor 3743 - ROCKY MOUNTAIN AIR SOL	UTIONS Total:	613.62
Vendor: 3747 - ROCKY MTN P	OWER						
ROCKY MTN POWER	06/28/2023	126868	MAY 2023 POWER	01-110-510460	UTILITIES - MGMT		3,728.93
ROCKY MTN POWER	06/28/2023	126868	MAY 2023 POWER	01-230-510460	UTILITIES - WTR		29,214.59
ROCKY MTN POWER	06/28/2023	126868	MAY 2023 POWER	01-240-510460	UTILITIES - WW		14,518.97
ROCKY MTN POWER	07/26/2023	126997	JUN 2023 POWER	01-110-510460	UTILITIES - MGMT		4,018.45
ROCKY MTN POWER	07/26/2023	126997	JUN 2023 POWER	01-230-510460	UTILITIES - WTR		56,686.77
ROCKY MTN POWER	07/26/2023	126997	JUN 2023 POWER	01-240-510460	UTILITIES - WW		13,710.64
					Vendor 3747 - ROCKY MTN	POWER Total:	121,878.35
Vendor: 3749 - ROCKY MTN V	ALVES & AUTOMATION. INC.						
ROCKY MTN VALVES & AUT	-	126912	6/13/2023_WWPS_East Rec	01-350-520210	REPAIR SUPPLIES - OPERATOR		3,498.99
ROCKY MTN VALVES & AUT	07/12/2023	126912	WELL #12,15/CLA-VAL POSIT		REPAIR SUPPLIES - OPERATOR		480.00
				Ve	ndor 3749 - ROCKY MTN VALVES & AUTOMATIC	DN, INC. Total:	3,978.99
Vendor: 3792 - ROYCE INDUS	TRIES LC						
ROYCE INDUSTRIES LC	06/13/2023	126791	WASH BAY-PRESSURE WASH	01-260-520210	REPAIR SUPPLIES - BLD/FLT		166.10
	- -			-	Vendor 3792 - ROYCE INDUST	RIES LC Total:	166.10

Раю спеск керогі					Payment Dates: 6/1/20/	23 - 7/31/2023
Vendor Name	Payment Date	Payment Number	Description (Item)	Account Number	Account Name	Amount
Vendor: 3825 - SAFETY SUP	PLY & SIGN CO INC					
SAFETY SUPPLY & SIGN CO	06/28/2023	126869	DRIVER ASSEMBLY FOR ARR	01-260-520210	REPAIR SUPPLIES - BLD/FLT	190.60
					Vendor 3825 - SAFETY SUPPLY & SIGN CO INC Total:	190.60
Vendor: 3850 - SALT LAKE (CEMENT CUTTING					
SALT LAKE CEMENT CUTTIN	G 06/28/2023	DFT0000716	Cement Cutting for Repairs	01-220-520210	REPAIR SUPPLIES - WTR R&R	180.00
SALT LAKE CEMENT CUTTIN	G 06/28/2023	DFT0000716	Cement Cutting for Repairs	01-220-520210	REPAIR SUPPLIES - WTR R&R	180.00
SALT LAKE CEMENT CUTTIN	G 06/28/2023	DFT0000716	Cement Cutting for Repairs	01-220-520210	REPAIR SUPPLIES - WTR R&R	180.00
SALT LAKE CEMENT CUTTIN	G 06/28/2023	DFT0000716	Cement Cutting for Repairs	01-220-520210	REPAIR SUPPLIES - WTR R&R	180.00
SALT LAKE CEMENT CUTTIN	G 06/28/2023	DFT0000716	Cement Cutting for Repairs	01-220-520210	REPAIR SUPPLIES - WTR R&R	180.00
SALT LAKE CEMENT CUTTIN	G 06/28/2023	DFT0000716	Cement Cutting for Repairs	01-220-520210	REPAIR SUPPLIES - WTR R&R	180.00
SALT LAKE CEMENT CUTTIN	G 07/26/2023	DFT0000769	Cement Cutting for Repairs	01-220-520210	REPAIR SUPPLIES - WTR R&R	180.00
SALT LAKE CEMENT CUTTIN	G 07/26/2023	DFT0000769	Cement Cutting for Repairs	01-220-520210	REPAIR SUPPLIES - WTR R&R	180.00
SALT LAKE CEMENT CUTTIN	G 07/26/2023	DFT0000769	Cement Cutting for Repairs	01-220-520210	REPAIR SUPPLIES - WTR R&R	180.00
SALT LAKE CEMENT CUTTIN	G 07/26/2023	DFT0000769	Cement Cutting for Repairs	01-220-520210	REPAIR SUPPLIES - WTR R&R	180.00
					Vendor 3850 - SALT LAKE CEMENT CUTTING Total:	1,800.00
Vendor: 2444 - SALT LAKE \	ALLEY CHEVROLET					
SALT LAKE VALLEY CHEVRO	L 06/13/2023	126782	#59 OIL COOLER LINES	01-260-520210	REPAIR SUPPLIES - BLD/FLT	89.74
SALT LAKE VALLEY CHEVRO	L 07/26/2023	126986	UNIT #33/Rear bumper step	01-260-520210	REPAIR SUPPLIES - BLD/FLT	84.88
SALT LAKE VALLEY CHEVRO	L 07/26/2023	126986	UNIT #47/O2 SENSOR REPLA	. 01-260-520210	REPAIR SUPPLIES - BLD/FLT	340.46
					Vendor 2444 - SALT LAKE VALLEY CHEVROLET Total:	515.08
Vendor: 3890 - SALT LAKE \	ALLEY LANDFILL					
SALT LAKE VALLEY LANDFILI	07/12/2023	126913	LANDFILL	01-220-520210	REPAIR SUPPLIES - WTR R&R	25.92
SALT LAKE VALLEY LANDFILI	07/12/2023	126913	CLEAN FILL	01-220-520210	REPAIR SUPPLIES - WTR R&R	108.12
					Vendor 3890 - SALT LAKE VALLEY LANDFILL Total:	134.04
Vendor: 3911 - SANDBERG	SIGN & DESIGN					
SANDBERG SIGN & DESIGN	06/22/2023	126831	GOAL Stickers and Goal signs	01-210-510490	SAFETY EXPENSE	1,277.50
			_		Vendor 3911 - SANDBERG SIGN & DESIGN Total:	1,277.50
Vendor: 3950 - SELECTHEA	LTH					
SELECTHEALTH	07/12/2023	126914	RETIREE HEALTH INS	01-110-500130	HEALTH INSURANCE - MGMT	8,927.00
SELECTHEALTH	07/12/2023	126914	NEW EMPLOYEE HEALTH INS .	01-220-500130	HEALTH INSURANCE - WTR	-1,751.30
SELECTHEALTH	07/12/2023	126914	NEW EMPLOYEE HEALTH INS .	01-220-500130	HEALTH INSURANCE - WTR	1,751.30
SELECTHEALTH	07/12/2023	126914	NEW EMPLOYEE HEALTH INS .	01-260-500130	HEALTH INSURANCE - BLD/FL	-599.80
SELECTHEALTH	07/12/2023	126914	TERM EMPLOYEE HEALTH INS	01-350-500130	HEALTH INSURANCE - OPERA	-1,751.30
SELECTHEALTH	07/12/2023	126914	HEALTH INS FAM. SELECT M	01-000-220500	HEALTH INSURANCE PAYABLE	51,663.35
SELECTHEALTH	07/12/2023	126914	SINGLE SELECT MED	01-000-220500	HEALTH INSURANCE PAYABLE	5,098.30
SELECTHEALTH	07/12/2023	126914	HEALTH INS FAM. SELECT M	01-000-220500	HEALTH INSURANCE PAYABLE	49,912.05
SELECTHEALTH	07/12/2023	126914	SINGLE SELECT MED	01-000-220500	HEALTH INSURANCE PAYABLE	4,498.50
					Vendor 3950 - SELECTHEALTH Total:	117,748.10
Vendor: 4000 - SILVER SPU	R CONSTRUCTION					
SILVER SPUR CONSTRUCTIO		126998	Redwood Road Water Constr.	01-340-520920	INFRASTRUCTURE PURCHAS	776,880.00

Paid Check Report					Payment Dates: 6/1/20	123 - 7/31/2023
Vendor Name	Payment Date	Payment Number	Description (Item)	Account Number	Account Name	Amount
SILVER SPUR CONSTRUCTIO	DN 07/26/2023	126998	RETENTION/20A&20I - PM	MT 01-000-210110	RETAINAGE	-38,844.00
					Vendor 4000 - SILVER SPUR CONSTRUCTION Total:	738,036.00
Vendor: 5251 - SOTER, DU	STIN					
SOTER, DUSTIN	06/29/2023	10159	2023 BOOT REIMBURSEN	1ENT 01-210-510490	SAFETY EXPENSE	150.00
					Vendor 5251 - SOTER, DUSTIN Total:	150.00
Vendor: 4140 - SPRINKLER	SUPPLY CO					
SPRINKLER SUPPLY CO	06/28/2023	126870	BREEZE REPAIRS	01-350-520210	REPAIR SUPPLIES - OPERATOR	52.42
SPRINKLER SUPPLY CO	07/26/2023	126999	BREEZE/ADJ CK VALVE, EI	LEC 01-350-520210	REPAIR SUPPLIES - OPERATOR	214.83
					Vendor 4140 - SPRINKLER SUPPLY CO Total:	267.25
Vendor: 4238 - STEP SAVE	RINC					
STEP SAVER INC	06/28/2023	126871	WELL 7/SALT	01-350-530260	WATER TREATMENT CHEMI	1,549.26
STEP SAVER INC	07/26/2023	127000	WELL #17/SALT	01-350-530260	WATER TREATMENT CHEMI	1,284.55
STEP SAVER INC	07/26/2023	127000	WELL #16/SALT	01-350-530260	WATER TREATMENT CHEMI	1,509.18
					Vendor 4238 - STEP SAVER INC Total:	4,342.99
Vendor: 4248 - STREAMLIN						
STREAMLINE	06/13/2023	126792	JUN 2023 WEBSITE HOST		COMPUTER SUPPLIES/EQUI	1,080.00
STREAMLINE	07/12/2023	126915	JUL 2023 WEBSITE HOSTI	NG 01-360-510440	COMPUTER SUPPLIES/EQUI	1,080.00
					Vendor 4248 - STREAMLINE Total:	2,160.00
Vendor: 4250 - STUART ELI	ECTRIC SUPPLY					
STUART ELECTRIC SUPPLY	07/19/2023	126955	WELL #12/WASTE LINE V	ALVE 01-350-520210	REPAIR SUPPLIES - OPERATOR	1,086.00
					Vendor 4250 - STUART ELECTRIC SUPPLY Total:	1,086.00
Vendor: 4281 - SUNRISE EN	IGINEERING, INC.					
SUNRISE ENGINEERING, IN	C. 06/22/2023	126832	23C Well no. 1 Chlorinato	or 01-340-520920	INFRASTRUCTURE PURCHAS	3,171.00
SUNRISE ENGINEERING, IN	C. 07/12/2023	126916	23C Well no. 1 Chlorinato	or 01-340-520920	INFRASTRUCTURE PURCHAS	20,071.75
					Vendor 4281 - SUNRISE ENGINEERING, INC. Total:	23,242.75
Vendor: 5125 - SWENSEN,	JOHN					
SWENSEN, JOHN	07/13/2023	10167	2023 BOOT REIMBURSEN	1ENT 01-210-510490	SAFETY EXPENSE	101.33
					Vendor 5125 - SWENSEN, JOHN Total:	101.33
Vendor: 5247 - SYN-TECH S	SYSTEMS					
SYN-TECH SYSTEMS	06/22/2023	126842	FUELMASTER LIMITED M		VEHICLE FUEL - BLD/FLT MAI	550.00
SYN-TECH SYSTEMS	07/12/2023	126932	FUEL STATION UPDATE TO	O E 01-260-510230	VEHICLE FUEL - BLD/FLT MAI	255.00
					Vendor 5247 - SYN-TECH SYSTEMS Total:	805.00
Vendor: 4340 - THATCHER	COMPANY					
THATCHER COMPANY	07/19/2023	126956	Hydrofluorosilicic acid	01-350-530260	WATER TREATMENT CHEMI	5,584.81
THATCHER COMPANY	07/19/2023	126956	Hydrofluorosilicic acid	01-350-530260	WATER TREATMENT CHEMI	5,739.03
					Vendor 4340 - THATCHER COMPANY Total:	11,323.84
Vendor: 4350 - THE DATA	CENTER					
THE DATA CENTER	06/22/2023	126833	MAY 2023 FULL SRVC PRI	NTI 01-130-510420	POSTAGE & MAILING	2,866.80
THE DATA CENTER	06/22/2023	126833	MAY 2023 POSTAGE & HA		POSTAGE & MAILING	9,407.32
THE DATA CENTER	06/22/2023	126833	SPRING 2023 NEWSLETTE	RS 01-130-510420	POSTAGE & MAILING	2,866.80

raid check hepoin					rayment Dates. 0/1/202	5-775172025
Vendor Name	Payment Date	Payment Number	Description (Item)	Account Number	Account Name	Amount
THE DATA CENTER	07/12/2023	126917	JUN 2023 FULL SRVC PRINTI	01-130-510420	POSTAGE & MAILING	2,862.74
THE DATA CENTER	07/12/2023	126917	JUN 2023 POSTAGE & HANDL.	01-130-510420	POSTAGE & MAILING	9,393.90
					Vendor 4350 - THE DATA CENTER Total:	27,397.56
Vendor: 4388 - THE SALT LAK	TRIBUNE					
THE SALT LAKE TRIBUNE	07/12/2023	126918	DRINKING WTR CONSUMER	01-110-510500	LEGAL EXPENSE	30.20
					Vendor 4388 - THE SALT LAKE TRIBUNE Total:	30.20
Vendor: 4405 - THOMAS PETR						
THOMAS PETROLEUM	06/28/2023	126872	3500 GALLONS OF UNLEADE	01-260-510230	VEHICLE FUEL - BLD/FLT MAI	368.20
THOMAS PETROLEUM	06/28/2023	126872	FUEL SURCHARGE/EXCISE TAX		VEHICLE FUEL - BLD/FLT MAI	74.30
THOMAS PETROLEUM	06/28/2023	126872	3500 GALLONS OF UNLEADE		VEHICLE FUEL - BLD/FLT MAI	10,850.00
THOMAS PETROLEUM	07/12/2023	126919	RIDGELAND FUEL-DIESEL-800.		VEHICLE FUEL - BLD/FLT MAI	36.48
THOMAS PETROLEUM	07/12/2023	126919	RIDGELAND FUEL-DIESEL-800.		VEHICLE FUEL - BLD/FLT MAI	2,128.75
THOMAS PETROLEUM	07/12/2023	126919	FUEL SURCHARGE/EXCISE TAX		VEHICLE FUEL - BLD/FLT MAI	276.30
THOMAS PETROLEUM	07/12/2023	126919	PLANT-FUEL, DIESEL-800 GAL.		VEHICLE FUEL - BLD/FLT MAI	2,076.54
THOMAS PETROLEUM	07/12/2023	126919	FUEL SURCHARGE/EXISE TAX		VEHICLE FUEL - BLD/FLT MAI	310.27
THOMAS PETROLEUM	07/19/2023	126957	FUEL SURCHARGE/EXCISE TAX		VEHICLE FUEL - BLD/FLT MAI	331.41
THOMAS PETROLEUM	07/19/2023	126957	800 GALLONS FUEL FOR THE		VEHICLE FUEL - BLD/FLT MAI	2,762.73
THOMAS PETROLEUM	07/19/2023	126957	FUEL SURCHARGE/EXCISE TAX	01-260-510230	VEHICLE FUEL - BLD/FLT MAI	255.53
THOMAS PETROLEUM	07/19/2023	126957	RIDGELAND, FUEL, DIESEL, 8	01-260-510230	VEHICLE FUEL - BLD/FLT MAI	1,912.02
					Vendor 4405 - THOMAS PETROLEUM Total:	21,382.53
Vendor: 4430 - TIRE WORLD						
TIRE WORLD	06/13/2023	126794	#21-ALL NEW TIRES	01-260-520210	REPAIR SUPPLIES - BLD/FLT	1,880.10
TIRE WORLD	06/22/2023	126834	#13-DRIVE TIRES	01-260-520210	REPAIR SUPPLIES - BLD/FLT	192.00
TIRE WORLD	06/22/2023	126834	#13-DRIVE TIRES	01-260-520210	REPAIR SUPPLIES - BLD/FLT	1,625.52
TIRE WORLD	06/22/2023	126834	#41 STEER TIRES.	01-260-520210	REPAIR SUPPLIES - BLD/FLT	228.00
TIRE WORLD	06/22/2023	126834	#41 STEER TIRES.	01-260-520210	REPAIR SUPPLIES - BLD/FLT	1,420.66
TIRE WORLD	07/26/2023	127001	UNIT #105/OLD BACKHOE R	01-260-520210	REPAIR SUPPLIES - BLD/FLT	1,703.98
TIRE WORLD	07/26/2023	127001	UNIT #105/OLD BACKHOE R	01-260-520210	REPAIR SUPPLIES - BLD/FLT	310.00
TIRE WORLD	07/26/2023	127001	UNIT #105/Backhoe/Front st	. 01-260-520210	REPAIR SUPPLIES - BLD/FLT	866.68
TIRE WORLD	07/26/2023	127001	UNIT #32/FRONT TIRES	01-260-520210	REPAIR SUPPLIES - BLD/FLT	626.70
					Vendor 4430 - TIRE WORLD Total:	8,853.64
Vendor: 5213 - TRUCKPRO HC	LDING COMPANY					
TRUCKPRO HOLDING COMP		126878	Unit #13 - U-joints	01-260-520210	REPAIR SUPPLIES - BLD/FLT	84.24
			-		Vendor 5213 - TRUCKPRO HOLDING COMPANY Total:	84.24
Vendor: 4479 - TYLER TECHNO						
TYLER TECHNOLOGIES	07/19/2023	126958	2023 2ND QTR INSITE TRANS	01-360-510470	TELEPHONE	8,583.75
TYLER TECHNOLOGIES	07/19/2023	126958	2023 2ND QTR UTIL BILL NOT.		TELEPHONE	295.10
	0,, 10, 2020	120000			Vendor 4479 - TYLER TECHNOLOGIES Total:	8,878.85
Vandam 4510 UNITED DADO						0,070.00
Vendor: 4510 - UNITED PARCE				01 140 520210		12.26
UNITED PARCEL SERVICE	06/13/2023	DFT0000692	SHIPPING/METERS	01-140-520210	REPAIR SUPPLIES - METER	13.26

Vendor Name	Payment Date	Payment Number	Description (Item)	Account Number	Account Name	Amoun
UNITED PARCEL SERVICE	07/12/2023	DFT0000739	SHIPPING/WW	01-140-520210	REPAIR SUPPLIES - METER	21.00
					Vendor 4510 - UNITED PARCEL SERVICE Total:	34.32
Vendor: 4545 - UNUM LIFE II	NSURANCE CO OF AMER					
UNUM LIFE INSURANCE CO	. 06/22/2023	126804	VOL LIFE INSURANCE	01-000-220620	VOLUNTARY LIFE PAYABLE	504.06
UNUM LIFE INSURANCE CO	. 06/22/2023	126804	VOL LIFE INSURANCE	01-000-220620	VOLUNTARY LIFE PAYABLE	504.06
UNUM LIFE INSURANCE CO	. 06/22/2023	126804	JUN 2023 VOL LIFE ADJ-RO	DU 01-110-500170	LIFE/LTD/LTC INSURANCE	0.09
UNUM LIFE INSURANCE CO	. 06/22/2023	126804	JUN 2023 VOL LIFE ADJ-E	VIP 01-240-500170	LIFE/LTD/LTC INSURANCE	-0.16
UNUM LIFE INSURANCE CO	. 06/22/2023	126804	JUN 2023 VOL LIFE ADJ-E	VIP 01-330-500170	LIFE/LTD/LTC INSURANCE - B	-3.3
UNUM LIFE INSURANCE CO	. 06/22/2023	126804	JUN 2023 VOL LIFE ADJ-E	VIP 01-330-500170	LIFE/LTD/LTC INSURANCE - B	-0.29
UNUM LIFE INSURANCE CO	. 06/22/2023	126804	JUN 2023 VOL LIFE ADJ-E	VIP 01-350-500170	LIFE/LTD/LTC INSURANCE - O	-0.30
UNUM LIFE INSURANCE CO	. 06/22/2023	126804	JUN 2023 VOL LIFE ADJ-E	VIP 01-350-500170	LIFE/LTD/LTC INSURANCE - O	22.69
UNUM LIFE INSURANCE CO	. 06/22/2023	126805	JUN 2023 LTC ADJ-EMP #2	148 01-130-500170	LIFE/LTD/LTC INSURANCE - C	-2.40
UNUM LIFE INSURANCE CO	. 06/22/2023	126805	JUN 2023 LTC ADJ-EMP #2	204 01-220-500170	LIFE/LTD/LTC INSURANCE	4.40
UNUM LIFE INSURANCE CO	. 06/22/2023	126805	JUN 2023 LTC ADJ-EMP #2	241 01-220-500170	LIFE/LTD/LTC INSURANCE	-2.60
UNUM LIFE INSURANCE CO	. 06/22/2023	126805	JUN 2023 LTC ADJ-EMP #2	217 01-230-500170	LIFE/LTD/LTC INSURANCE	0.30
UNUM LIFE INSURANCE CO	. 06/22/2023	126805	JUN 2023 LTC ADJ-EMP #2	236 01-230-500170	LIFE/LTD/LTC INSURANCE	-2.40
UNUM LIFE INSURANCE CO	. 06/22/2023	126805	JUN 2023 LTC ADJ-EMP #2	239 01-260-500170	LIFE/LTD/LTC INSURANCE - B	-2.40
UNUM LIFE INSURANCE CO	. 06/22/2023	126805	JUN 2023 LTC ADJ-EMP #2	16 01-350-500170	LIFE/LTD/LTC INSURANCE - O	2.40
UNUM LIFE INSURANCE CO	. 06/22/2023	126805	LONG TERM CARE	01-000-220600	OTHER INSURANCE PAYABLE	118.80
UNUM LIFE INSURANCE CO	. 06/22/2023	126805	LONG TERM CARE	01-000-220600	OTHER INSURANCE PAYABLE	118.30
UNUM LIFE INSURANCE CO	. 06/22/2023	126835	LIFE INSURANCE	01-000-220620	VOLUNTARY LIFE PAYABLE	1,805.62
UNUM LIFE INSURANCE CO	. 06/22/2023	126835	LIFE INSURANCE	01-000-220620	VOLUNTARY LIFE PAYABLE	1,800.9
UNUM LIFE INSURANCE CO	. 06/22/2023	126835	JUN 2023 EMPLOYER LIFE	AD01-110-500170	LIFE/LTD/LTC INSURANCE	0.29
UNUM LIFE INSURANCE CO	. 06/22/2023	126835	JUN 2023 EMPLOYER LIFE	AD01-130-500170	LIFE/LTD/LTC INSURANCE - C	-32.70
UNUM LIFE INSURANCE CO	. 06/22/2023	126835	JUN 2023 EMPLOYER LIFE	AD01-140-500170	LIFE/LTD/LTC INSURANCE	-0.49
UNUM LIFE INSURANCE CO	. 06/22/2023	126835	JUN 2023 EMPLOYER LIFE	AD01-140-500170	LIFE/LTD/LTC INSURANCE	36.42
UNUM LIFE INSURANCE CO	. 06/22/2023	126835	JUN 2023 EMPLOYER LIFE	AD01-140-500170	LIFE/LTD/LTC INSURANCE	-5.39
UNUM LIFE INSURANCE CO	. 06/22/2023	126835	JUN 2023 EMPLOYER LIFE	AD01-220-500170	LIFE/LTD/LTC INSURANCE	-2.79
UNUM LIFE INSURANCE CO	. 06/22/2023	126835	JUN 2023 EMPLOYER LIFE	AD01-220-500170	LIFE/LTD/LTC INSURANCE	-36.58
UNUM LIFE INSURANCE CO	. 06/22/2023	126835	JUN 2023 EMPLOYER LIFE	AD01-220-500170	LIFE/LTD/LTC INSURANCE	-3.02
UNUM LIFE INSURANCE CO	. 06/22/2023	126835	JUN 2023 EMPLOYER LIFE	AD01-220-500170	LIFE/LTD/LTC INSURANCE	-1.68
UNUM LIFE INSURANCE CO		126835	JUN 2023 EMPLOYER LIFE	AD01-220-500170	LIFE/LTD/LTC INSURANCE	34.72
UNUM LIFE INSURANCE CO	. 06/22/2023	126835	JUN 2023 EMPLOYER LIFE	AD01-220-500170	LIFE/LTD/LTC INSURANCE	-1.48
UNUM LIFE INSURANCE CO		126835	JUN 2023 EMPLOYER LIFE		LIFE/LTD/LTC INSURANCE	-1.49
UNUM LIFE INSURANCE CO		126835	JUN 2023 EMPLOYER LIFE		LIFE/LTD/LTC INSURANCE - B	35.08
UNUM LIFE INSURANCE CO		126835	JUN 2023 EMPLOYER LIFE		LIFE/LTD/LTC INSURANCE - B	-1.50
UNUM LIFE INSURANCE CO		126835	JUN 2023 EMPLOYER LIFE		LIFE/LTD/LTC INSURANCE - O	46.90
UNUM LIFE INSURANCE CO		126966	JUL 2023 EMPLOYER LIFE		LIFE/LTD/LTC INSURANCE	0.3
UNUM LIFE INSURANCE CO		126966	JUL 2023 EMPLOYER LIFE		LIFE/LTD/LTC INSURANCE	-36.42
UNUM LIFE INSURANCE CO		126966	JUL 2023 EMPLOYER LIFE		LIFE/LTD/LTC INSURANCE	-0.98
UNUM LIFE INSURANCE CO		126966	JUL 2023 EMPLOYER LIFE		LIFE/LTD/LTC INSURANCE	-27.12
UNUM LIFE INSURANCE CO		126966	JUL 2023 EMPLOYER LIFE		LIFE/LTD/LTC INSURANCE	7.79
UNUM LIFE INSURANCE CO		126966	JUL 2023 EMPLOYER LIFE		LIFE/LTD/LTC INSURANCE	13.60

Vendor Name	Payment Date	Payment Number	Description (Item)	Account Number	Account Name	Amount
UNUM LIFE INSURANCE CO	07/26/2023	126966	JUL 2023 EMPLOYER LIFE ADJ	.01-220-500170	LIFE/LTD/LTC INSURANCE	36.58
UNUM LIFE INSURANCE CO	07/26/2023	126966	JUL 2023 EMPLOYER LIFE ADJ	.01-220-500170	LIFE/LTD/LTC INSURANCE	1.48
UNUM LIFE INSURANCE CO	07/26/2023	126966	JUL 2023 EMPLOYER LIFE ADJ	.01-220-500170	LIFE/LTD/LTC INSURANCE	0.84
UNUM LIFE INSURANCE CO	07/26/2023	126966	JUL 2023 EMPLOYER LIFE ADJ	.01-240-500170	LIFE/LTD/LTC INSURANCE	1.49
UNUM LIFE INSURANCE CO	07/26/2023	126966	JUL 2023 EMPLOYER LIFE ADJ	.01-240-500170	LIFE/LTD/LTC INSURANCE	15.16
UNUM LIFE INSURANCE CO	07/26/2023	126966	JUL 2023 EMPLOYER LIFE ADJ	.01-330-500170	LIFE/LTD/LTC INSURANCE - B	1.50
UNUM LIFE INSURANCE CO	07/26/2023	126966	JUL 2023 EMPLOYER LIFE ADJ	.01-350-500170	LIFE/LTD/LTC INSURANCE - O	-2.82
UNUM LIFE INSURANCE CO	07/26/2023	126966	JUL 2023 EMPLOYER LIFE ADJ	.01-350-500170	LIFE/LTD/LTC INSURANCE - O	-40.96
UNUM LIFE INSURANCE CO	07/26/2023	126966	LIFE INSURANCE	01-000-220620	VOLUNTARY LIFE PAYABLE	1,960.89
UNUM LIFE INSURANCE CO	07/26/2023	126966	LIFE INSURANCE	01-000-220620	VOLUNTARY LIFE PAYABLE	13.56
UNUM LIFE INSURANCE CO	07/26/2023	126966	LIFE INSURANCE	01-000-220620	VOLUNTARY LIFE PAYABLE	1,782.02
UNUM LIFE INSURANCE CO	07/26/2023	126967	JUL 2023 VOL LIFE ADJ-ROU	01-110-500170	LIFE/LTD/LTC INSURANCE	0.11
UNUM LIFE INSURANCE CO	07/26/2023	126967	JUL 2023 VOL LIFE ADJ-EMP	01-240-500170	LIFE/LTD/LTC INSURANCE	0.16
UNUM LIFE INSURANCE CO	07/26/2023	126967	JUL 2023 VOL LIFE ADJ-EMP	01-330-500170	LIFE/LTD/LTC INSURANCE - B	6.62
UNUM LIFE INSURANCE CO	07/26/2023	126967	JUL 2023 VOL LIFE ADJ-EMP	01-330-500170	LIFE/LTD/LTC INSURANCE - B	0.29
UNUM LIFE INSURANCE CO	07/26/2023	126967	JUL 2023 VOL LIFE ADJ-EMP	01-350-500170	LIFE/LTD/LTC INSURANCE - O	-22.69
UNUM LIFE INSURANCE CO	07/26/2023	126967	JUL 2023 VOL LIFE ADJ-EMP	01-350-500170	LIFE/LTD/LTC INSURANCE - O	0.60
UNUM LIFE INSURANCE CO	07/26/2023	126967	VOL LIFE INSURANCE	01-000-220620	VOLUNTARY LIFE PAYABLE	494.35
UNUM LIFE INSURANCE CO	07/26/2023	126967	VOL LIFE INSURANCE	01-000-220620	VOLUNTARY LIFE PAYABLE	502.02
UNUM LIFE INSURANCE CO	07/26/2023	127002	JUL 2023 LTC ADJ-EMP #242	01-140-500170	LIFE/LTD/LTC INSURANCE	-2.40
UNUM LIFE INSURANCE CO	07/26/2023	127002	JUL 2023 LTC ADJ-EMP #230	01-140-500170	LIFE/LTD/LTC INSURANCE	1.20
UNUM LIFE INSURANCE CO	07/26/2023	127002	JUL 2023 LTC ADJ-EMP #241	01-220-500170	LIFE/LTD/LTC INSURANCE	2.60
UNUM LIFE INSURANCE CO	07/26/2023	127002	JUL 2023 LTC ADJ-EMP #236	01-230-500170	LIFE/LTD/LTC INSURANCE	-2.40
UNUM LIFE INSURANCE CO	07/26/2023	127002	JUL 2023 LTC ADJ-EMP #237	01-240-500170	LIFE/LTD/LTC INSURANCE	1.20
UNUM LIFE INSURANCE CO	07/26/2023	127002	JUL 2023 LTC ADJ-EMP #239	01-260-500170	LIFE/LTD/LTC INSURANCE - B	-2.40
UNUM LIFE INSURANCE CO	07/26/2023	127002	JUL 2023 LTC ADJ-EMP #16	01-350-500170	LIFE/LTD/LTC INSURANCE - O	-2.40
UNUM LIFE INSURANCE CO	07/26/2023	127002	JUL 2023 LTC ADJ-EMP #109	01-350-500170	LIFE/LTD/LTC INSURANCE - O	-0.80
UNUM LIFE INSURANCE CO	07/26/2023	127002	LONG TERM CARE	01-000-220600	OTHER INSURANCE PAYABLE	120.30
UNUM LIFE INSURANCE CO	07/26/2023	127002	LONG TERM CARE	01-000-220600	OTHER INSURANCE PAYABLE	1.20
UNUM LIFE INSURANCE CO	07/26/2023	127002	LONG TERM CARE	01-000-220600	OTHER INSURANCE PAYABLE	116.70
					Vendor 4545 - UNUM LIFE INSURANCE CO OF AMER Total:	9,875.40
Vendor: 0001 - US TREASURY						
US TREASURY	06/01/2023	DFT0000668	MEDICARE WITHHOLDING	01-000-230100	FEDERAL W/H & MEDICARE	334.04
US TREASURY	06/01/2023	DFT0000669	FEDERAL WITHHOLDING	01-000-230100	FEDERAL W/H & MEDICARE	1,961.35
US TREASURY	06/08/2023	DFT0000688	MEDICARE WITHHOLDING	01-000-230100	FEDERAL W/H & MEDICARE	6,296.00
US TREASURY	06/08/2023	DFT0000689	FEDERAL WITHHOLDING	01-000-230100	FEDERAL W/H & MEDICARE	17,627.66
US TREASURY	06/22/2023	DFT0000710	MEDICARE WITHHOLDING	01-000-230100	FEDERAL W/H & MEDICARE	6,377.54
US TREASURY	06/22/2023	DFT0000711	FEDERAL WITHHOLDING	01-000-230100	FEDERAL W/H & MEDICARE	18,020.48
US TREASURY	07/06/2023	DFT0000735	MEDICARE WITHHOLDING	01-000-230100	FEDERAL W/H & MEDICARE	6,598.38
US TREASURY	07/06/2023	DFT0000736	FEDERAL WITHHOLDING	01-000-230100	FEDERAL W/H & MEDICARE	18,741.02
US TREASURY	07/13/2023	DFT0000744	MEDICARE WITHHOLDING	01-000-230100	FEDERAL W/H & MEDICARE	53.72
		DFT0000745	FEDERAL WITHHOLDING	01-000-230100	FEDERAL W/H & MEDICARE	149.86
US TREASURY	07/20/2023	DFT0000763	MEDICARE WITHHOLDING	01-000-230100	FEDERAL W/H & MEDICARE	6,309.92

Vendor Name	Payment Date	Payment Number	Description (Item)	Account Number	Account Name	Amoun
US TREASURY	07/20/2023	DFT0000764	FEDERAL WITHHOLDING	01-000-230100	FEDERAL W/H & MEDICARE	17,590.19
	- , -,				Vendor 0001 - US TREASURY Total:	100,060.16
Vendor: 4596 - UTAH DEPT \	WORKFORCE SERVICES					
UTAH DEPT WORKFORCE SE.	07/26/2023	127003	R 6-910392-0/JUN 2023	01-110-500180	STATE UNEMPLOYMENT - M	3,490.98
					Vendor 4596 - UTAH DEPT WORKFORCE SERVICES Total:	3,490.98
Vendor: 4620 - UTAH LOCAL						
UTAH LOCAL GOVERNMENTS	S07/19/2023	126959	20120-AUTO/07-01-23 TO 06.	01-110-510450	GENERAL INSURANCE	20,395.79
UTAH LOCAL GOVERNMENTS	S07/19/2023	126959	20120-LIAB/07-01-23 TO 06	. 01-110-510450	GENERAL INSURANCE	105,967.00
UTAH LOCAL GOVERNMENTS	S07/19/2023	126959	20120-PROP/07-01-23 TO 06.	. 01-110-510450	GENERAL INSURANCE	83,240.42
					Vendor 4620 - UTAH LOCAL GOVERNMENTS TRUST Total:	209,603.21
Vendor: 4640 - UTAH RETIRE						
UTAH RETIREMENT SYSTEMS	6 06/01/2023	DFT0000667	UT STATE RET CONTRIBUTION	01-000-220400	RETIREMENT CONTRIB PAYA	435.45
UTAH RETIREMENT SYSTEMS	5 06/08/2023	DFT0000670	TIER 2 DEFINED CONTRIBUTI	01-000-220400	RETIREMENT CONTRIB PAYA	1,724.96
UTAH RETIREMENT SYSTEMS	6 06/08/2023	DFT0000671	TIER 2 HYBRID CONTRIBUTI	01-000-220400	RETIREMENT CONTRIB PAYA	12,819.65
UTAH RETIREMENT SYSTEMS	6 06/08/2023	DFT0000672	457 CONTRIBUTION %	01-000-220400	RETIREMENT CONTRIB PAYA	233.67
UTAH RETIREMENT SYSTEMS	6 06/08/2023	DFT0000673	457 CONTRIBUTION AMOUNT	01-000-220400	RETIREMENT CONTRIB PAYA	75.00
UTAH RETIREMENT SYSTEMS	6 06/08/2023	DFT0000674	457 CONTRIB - BOARD	01-000-220400	RETIREMENT CONTRIB PAYA	103.34
UTAH RETIREMENT SYSTEMS	6 06/08/2023	DFT0000675	457 CONTRIB - TIER 2	01-000-220400	RETIREMENT CONTRIB PAYA	156.83
UTAH RETIREMENT SYSTEMS	6 06/08/2023	DFT0000678	401(K) \$ TIER 2 EMP CONTRIB	01-000-220400	RETIREMENT CONTRIB PAYA	40.00
UTAH RETIREMENT SYSTEMS	6 06/08/2023	DFT0000679	TIER 2 DC 401K	01-000-220400	RETIREMENT CONTRIB PAYA	2,786.71
UTAH RETIREMENT SYSTEMS	6 06/08/2023	DFT0000681	TIER 2 HYBRID 401K	01-000-220400	RETIREMENT CONTRIB PAYA	144.14
UTAH RETIREMENT SYSTEMS	6 06/08/2023	DFT0000684	TIER 2 ROTH IRA CONTRIB A	01-000-220400	RETIREMENT CONTRIB PAYA	640.00
UTAH RETIREMENT SYSTEMS	6 06/08/2023	DFT0000685	ROTH IRA CONTRIBUTION A	01-000-220400	RETIREMENT CONTRIB PAYA	430.00
UTAH RETIREMENT SYSTEMS	6 06/08/2023	DFT0000686	TIER 2 - 457 CONTRIB	01-000-220400	RETIREMENT CONTRIB PAYA	5.00
UTAH RETIREMENT SYSTEMS	6 06/08/2023	DFT0000687	UT STATE RET CONTRIBUTION	01-000-220400	RETIREMENT CONTRIB PAYA	19,888.47
UTAH RETIREMENT SYSTEMS	6 06/22/2023	DFT0000693	TIER 2 DEFINED CONTRIBUTI	01-000-220400	RETIREMENT CONTRIB PAYA	1,631.46
UTAH RETIREMENT SYSTEMS	6 06/22/2023	DFT0000694	TIER 2 HYBRID CONTRIBUTI	01-000-220400	RETIREMENT CONTRIB PAYA	13,529.57
UTAH RETIREMENT SYSTEMS	6 06/22/2023	DFT0000695	457 CONTRIBUTION %	01-000-220400	RETIREMENT CONTRIB PAYA	238.39
UTAH RETIREMENT SYSTEMS	6 06/22/2023	DFT0000696	457 CONTRIBUTION AMOUNT	01-000-220400	RETIREMENT CONTRIB PAYA	75.00
UTAH RETIREMENT SYSTEMS	5 06/22/2023	DFT0000697	457 CONTRIB - TIER 2	01-000-220400	RETIREMENT CONTRIB PAYA	165.00
UTAH RETIREMENT SYSTEMS	6 06/22/2023	DFT0000700	401(K) \$ TIER 2 EMP CONTRIB	01-000-220400	RETIREMENT CONTRIB PAYA	40.00
UTAH RETIREMENT SYSTEMS	6 06/22/2023	DFT0000701	TIER 2 DC 401K	01-000-220400	RETIREMENT CONTRIB PAYA	2,635.64
UTAH RETIREMENT SYSTEMS	6 06/22/2023	DFT0000703	TIER 2 HYBRID 401K	01-000-220400	RETIREMENT CONTRIB PAYA	152.13
UTAH RETIREMENT SYSTEMS	6 06/22/2023	DFT0000706	TIER 2 ROTH IRA CONTRIB A	01-000-220400	RETIREMENT CONTRIB PAYA	640.00
UTAH RETIREMENT SYSTEMS		DFT0000707	ROTH IRA CONTRIBUTION A		RETIREMENT CONTRIB PAYA	430.00
UTAH RETIREMENT SYSTEMS		DFT0000708	TIER 2 - 457 CONTRIB	01-000-220400	RETIREMENT CONTRIB PAYA	5.00
UTAH RETIREMENT SYSTEMS		DFT0000709	UT STATE RET CONTRIBUTION		RETIREMENT CONTRIB PAYA	19,959.54
UTAH RETIREMENT SYSTEMS		DFT0000717	TIER 2 DEFINED CONTRIBUTI.		RETIREMENT CONTRIB PAYA	1,595.00
UTAH RETIREMENT SYSTEMS		DFT0000718	TIER 2 HYBRID CONTRIBUTI		RETIREMENT CONTRIB PAYA	14,607.93
UTAH RETIREMENT SYSTEMS		DFT0000719	457 CONTRIBUTION %	01-000-220400	RETIREMENT CONTRIB PAYA	175.5
UTAH RETIREMENT SYSTEMS		DFT0000720	457 CONTRIBUTION AMOUNT		RETIREMENT CONTRIB PAYA	75.00
UTAH RETIREMENT SYSTEMS		DFT0000721	457 CONTRIB - BOARD	01-000-220400	RETIREMENT CONTRIB PATA	103.34
	5 07/06/2023 5 07/06/2023	DFT0000721	457 CONTRIB - TIER 2	01-000-220400	RETIREMENT CONTRIB PATA	258.43

Vendor Name	Payment Date	Payment Number	Description (Item)	Account Number	Account Name	Amount
UTAH RETIREMENT SYSTEM	S 07/06/2023	DFT0000725	401(K) \$ TIER 2 EMP CONTRIB	01-000-220400	RETIREMENT CONTRIB PAYA	40.00
UTAH RETIREMENT SYSTEM	S 07/06/2023	DFT0000726	TIER 2 DC 401K	01-000-220400	RETIREMENT CONTRIB PAYA	2,576.75
UTAH RETIREMENT SYSTEM	S 07/06/2023	DFT0000728	TIER 2 HYBRID 401K	01-000-220400	RETIREMENT CONTRIB PAYA	164.23
UTAH RETIREMENT SYSTEM	S 07/06/2023	DFT0000731	TIER 2 ROTH IRA CONTRIB A	01-000-220400	RETIREMENT CONTRIB PAYA	640.00
UTAH RETIREMENT SYSTEM	S 07/06/2023	DFT0000732	ROTH IRA CONTRIBUTION A	01-000-220400	RETIREMENT CONTRIB PAYA	430.00
UTAH RETIREMENT SYSTEM	S 07/06/2023	DFT0000733	TIER 2 - 457 CONTRIB	01-000-220400	RETIREMENT CONTRIB PAYA	5.00
UTAH RETIREMENT SYSTEM	S 07/06/2023	DFT0000734	UT STATE RET CONTRIBUTION	01-000-220400	RETIREMENT CONTRIB PAYA	19,916.03
UTAH RETIREMENT SYSTEM	S 07/13/2023	DFT0000741	TIER 2 HYBRID CONTRIBUTI	01-000-220400	RETIREMENT CONTRIB PAYA	248.42
UTAH RETIREMENT SYSTEM	S 07/13/2023	DFT0000743	TIER 2 HYBRID 401K	01-000-220400	RETIREMENT CONTRIB PAYA	2.79
UTAH RETIREMENT SYSTEM	S 07/20/2023	DFT0000746	TIER 2 DEFINED CONTRIBUTI	. 01-000-220400	RETIREMENT CONTRIB PAYA	1,792.34
UTAH RETIREMENT SYSTEM	S 07/20/2023	DFT0000747	TIER 2 HYBRID CONTRIBUTI	01-000-220400	RETIREMENT CONTRIB PAYA	13,528.99
UTAH RETIREMENT SYSTEM	S 07/20/2023	DFT0000748	457 CONTRIBUTION %	01-000-220400	RETIREMENT CONTRIB PAYA	117.15
UTAH RETIREMENT SYSTEM	S 07/20/2023	DFT0000749	457 CONTRIBUTION AMOUNT	01-000-220400	RETIREMENT CONTRIB PAYA	75.00
UTAH RETIREMENT SYSTEM	S 07/20/2023	DFT0000750	457 CONTRIB - TIER 2	01-000-220400	RETIREMENT CONTRIB PAYA	123.31
UTAH RETIREMENT SYSTEM	S 07/20/2023	DFT0000753	401(K) \$ TIER 2 EMP CONTRIB	01-000-220400	RETIREMENT CONTRIB PAYA	40.00
UTAH RETIREMENT SYSTEM	S 07/20/2023	DFT0000754	TIER 2 DC 401K	01-000-220400	RETIREMENT CONTRIB PAYA	2,895.55
UTAH RETIREMENT SYSTEM	S 07/20/2023	DFT0000756	TIER 2 HYBRID 401K	01-000-220400	RETIREMENT CONTRIB PAYA	152.12
UTAH RETIREMENT SYSTEM	S 07/20/2023	DFT0000759	TIER 2 ROTH IRA CONTRIB A	01-000-220400	RETIREMENT CONTRIB PAYA	640.00
UTAH RETIREMENT SYSTEM	S 07/20/2023	DFT0000760	ROTH IRA CONTRIBUTION A	01-000-220400	RETIREMENT CONTRIB PAYA	430.00
UTAH RETIREMENT SYSTEM	S 07/20/2023	DFT0000761	TIER 2 - 457 CONTRIB	01-000-220400	RETIREMENT CONTRIB PAYA	5.00
UTAH RETIREMENT SYSTEM	S 07/20/2023	DFT0000762	UT STATE RET CONTRIBUTION	01-000-220400	RETIREMENT CONTRIB PAYA	19,165.69
					Vendor 4640 - UTAH RETIREMENT SYSTEMS Total:	158,788.61
Vendor: 4650 - UTAH STAT	E TAX COMMISSION					
UTAH STATE TAX COMMISS	I 06/06/2023	126761	STATE WITHHOLDING	01-000-230200	STATE W/H PAYABLE	10,668.69
UTAH STATE TAX COMMISS	I 06/06/2023	126761	STATE WITHHOLDING	01-000-230200	STATE W/H PAYABLE	8.48
UTAH STATE TAX COMMISS	I 06/06/2023	126761	STATE WITHHOLDING	01-000-230200	STATE W/H PAYABLE	10,539.99
UTAH STATE TAX COMMISS	I 07/03/2023	126881	STATE WITHHOLDING	01-000-230200	STATE W/H PAYABLE	535.61
UTAH STATE TAX COMMISS	I 07/03/2023	126881	STATE WITHHOLDING	01-000-230200	STATE W/H PAYABLE	9,679.77
UTAH STATE TAX COMMISS	I 07/03/2023	126881	STATE WITHHOLDING	01-000-230200	STATE W/H PAYABLE	9,858.07
					Vendor 4650 - UTAH STATE TAX COMMISSION Total:	41,290.61
Vendor: 4668 - UTAH WAT	ER CONSERVATION FORUM					
UTAH WATER CONSERVATION		126920	MEMBERSHIP/07-2023 THRU	01-110-510430	GENERAL ADMINISTRATIVE	50.00
	/ /		- ,		Vendor 4668 - UTAH WATER CONSERVATION FORUM Total:	50.00
Vendor: 4691 - UTILITY COS	ST SOLUTIONS, INC.					
UTILITY COST SOLUTIONS, I	N 06/28/2023	126873	UTIL BILL AUDIT/FEB-MAY 23	01-240-510460	UTILITIES - WW	342.50
					Vendor 4691 - UTILITY COST SOLUTIONS, INC. Total:	342.50
Vendor: 4693 - UTOPIA						
UTOPIA	06/22/2023	126836	MAY 2023 FIBER OPTICS	01-360-510470	TELEPHONE	1,277.43
UTOPIA	07/12/2023	126921	JUN 2023 FIBER OPTICS	01-360-510470	TELEPHONE	1,000.00
UTOPIA	07/12/2023	126921	JUL 2023 FIBER OPTICS	01-360-510470	TELEPHONE	1,200.00
					Vendor 4693 - UTOPIA Total:	3,477.43

					· · · · · · · · · · · · · · · · · · ·	
Vendor Name	Payment Date	Payment Number	Description (Item)	Account Number	Account Name	Amount
Vendor: 5136 - VANCON INC						
VANCON INC	07/12/2023	126927	20D Kent Booster PS Constru	. 01-340-520920	INFRASTRUCTURE PURCHAS	1,535,974.50
VANCON INC	07/12/2023	126927	RETENTION/20D - PMT NO 4	01-000-210110	RETAINAGE	-76,798.73
VANCON INC	07/26/2023	126968	VANCON INC/FIRE HYDRANT	01-000-430990	MISC INCOME	1,750.00
VANCON INC	07/26/2023	127005	PMT #5/20D:KENT BOOSTER	.01-340-520920	INFRASTRUCTURE PURCHAS	926,637.80
VANCON INC	07/26/2023	127005	RETENTION/20D - PMT NO 5	01-000-210110	RETAINAGE	-46,331.89
					Vendor 5136 - VANCON INC Total:	2,341,231.68
Vendor: 4704 - VERIZON WIRE	ELESS					
VERIZON WIRELESS	06/22/2023	DFT0000714	Verizon Wireless Services	01-360-510470	TELEPHONE	2,697.04
VERIZON WIRELESS	07/19/2023	DFT0000767	Verizon Wireless Services	01-360-510440	COMPUTER SUPPLIES/EQUI	625.56
VERIZON WIRELESS	07/19/2023	DFT0000767	Verizon Wireless Services	01-360-510470	TELEPHONE	1,445.41
					Vendor 4704 - VERIZON WIRELESS Total:	4,768.01
Vendor: 5178 - VOVA RETIREA	IENT INSURANCE AND ANNUI					
VOYA RETIREMENT INSURAN		DFT0000665	401(K) CONTRIBUTIONS	01-000-220400	RETIREMENT CONTRIB PAYA	1,345.17
VOYA RETIREMENT INSURAN		DFT0000676	401(K) CONTRIBUTIONS	01-000-220400	RETIREMENT CONTRIB PAYA	72.00
VOYA RETIREMENT INSURAN		DFT0000677	401(K) CONTRIBUTIONS	01-000-220400	RETIREMENT CONTRIB PAYA	25,556.08
VOYA RETIREMENT INSURAN		DFT0000682	401(K) LOAN PAYMENT	01-000-220400	RETIREMENT CONTRIB PAYA	1,531.51
VOYA RETIREMENT INSURAN		DFT0000683	401(K) LOAN PAYMENT	01-000-220400	RETIREMENT CONTRIB PAYA	646.93
VOYA RETIREMENT INSURAN		DFT0000698	401(K) CONTRIBUTIONS	01-000-220400	RETIREMENT CONTRIB PAYA	72.00
VOYA RETIREMENT INSURAN		DFT0000699	401(K) CONTRIBUTIONS	01-000-220400	RETIREMENT CONTRIB PAYA	25,944.87
VOYA RETIREMENT INSURAN		DFT0000704	401(K) LOAN PAYMENT	01-000-220400	RETIREMENT CONTRIB PAYA	1,531.51
VOYA RETIREMENT INSURAN		DFT0000705	401(K) LOAN PAYMENT	01-000-220400	RETIREMENT CONTRIB PAYA	646.93
VOYA RETIREMENT INSURAN		DFT0000723	401(K) CONTRIBUTIONS	01-000-220400	RETIREMENT CONTRIB PAYA	72.00
VOYA RETIREMENT INSURAN		DFT0000724	401(K) CONTRIBUTIONS	01-000-220400	RETIREMENT CONTRIB PAYA	26,799.29
VOYA RETIREMENT INSURAN		DFT0000729	401(K) LOAN PAYMENT	01-000-220400	RETIREMENT CONTRIB PAYA	1,531.51
VOYA RETIREMENT INSURAN		DFT0000730	401(K) LOAN PAYMENT	01-000-220400	RETIREMENT CONTRIB PAYA	646.93
VOYA RETIREMENT INSURAN		DFT0000742	401(K) CONTRIBUTIONS	01-000-220400	RETIREMENT CONTRIB PAYA	212.93
VOYA RETIREMENT INSURAN		DFT0000751	401(K) CONTRIBUTIONS	01-000-220400	RETIREMENT CONTRIB PAYA	72.00
VOYA RETIREMENT INSURAN		DFT0000752	401(K) CONTRIBUTIONS	01-000-220400	RETIREMENT CONTRIB PAYA	25,797.99
VOYA RETIREMENT INSURAN		DFT0000757	401(K) LOAN PAYMENT	01-000-220400	RETIREMENT CONTRIB PAYA	1,531.51
VOYA RETIREMENT INSURAN		DFT0000758	401(K) LOAN PAYMENT	01-000-220400	RETIREMENT CONTRIB PAYA	646.93
Vora Refinement insonan.		5110000750			A RETIREMENT INSURANCE AND ANNUITY COMPANY Total:	114,658.09
V						,
Vendor: 4732 - WACHS WATE		420027		04 440 540520	DUDUC DELATIONS (CONSED	CO CA7 70
WACHS WATER SERVICES	06/22/2023	126837	2023 Leak Detection Project	01-110-510530	PUBLIC RELATIONS/CONSER	60,617.72 60,617.72
					Vendor 4752 - WACHS WATER SERVICES Total.	00,017.72
Vendor: 5206 - WADMAN COF						
WADMAN CORPORATION	06/28/2023	126877	WADMAN CONST/FIRE HYD	01-000-430990	MISC INCOME	930.15
					Vendor 5206 - WADMAN CORPORATION Total:	930.15
Vendor: 4800 - WATERFORD S	SERVICES, LLC.					
WATERFORD SERVICES, LLC.	07/12/2023	126922	BREEZE/SODIUM HYPO PUM	01-350-520210	REPAIR SUPPLIES - OPERATOR	243.71
					Vendor 4800 - WATERFORD SERVICES, LLC. Total:	243.71

Payment Dates: 6/1/2023 - 7/31/2023

					,	
Vendor Name	Payment Date	Payment Number	Description (Item)	Account Number	Account Name	Amount
Vendor: 4880 - WEST VALLEY	СІТҮ					
WEST VALLEY CITY	06/22/2023	DFT0000715	MAY 2023 STRMWTR/ST LIG	01-110-510460	UTILITIES - MGMT	783.00
WEST VALLEY CITY	06/22/2023	DFT0000715	MAY 2023 STRMWTR/ST LIG	01-230-510460	UTILITIES - WTR	465.00
WEST VALLEY CITY	06/22/2023	DFT0000715	MAY 2023 STRMWTR/ST LIG	01-240-510460	UTILITIES - WW	200.10
WEST VALLEY CITY	07/19/2023	DFT0000768	AUG 2022 STRMWTR/ST LIG	01-110-510460	UTILITIES - MGMT	783.00
WEST VALLEY CITY	07/19/2023	DFT0000768	NOV 2022 STRMWTR/ST LIG	01-230-510460	UTILITIES - WTR	465.00
WEST VALLEY CITY	07/19/2023	DFT0000768	NOV 2022 STRMWTR/ST LIG	01-240-510460	UTILITIES - WW	200.10
					Vendor 4880 - WEST VALLEY CITY Total:	2,896.20
Vendor: 5250 - WEST VALLEY	COLLISION REPAIR					
WEST VALLEY COLLISION RE	07/12/2023	126933	CLAIM #FWY3791	01-260-520210	REPAIR SUPPLIES - BLD/FLT	4,454.71
					Vendor 5250 - WEST VALLEY COLLISION REPAIR Total:	4,454.71
Vendor: 4885 - WESTECH FUE						
WESTECH FUEL EQUIPMENT	•	126795	OIL ROOM, PUMP, OIL, 15/	01-260-520240	TOOLS & SUPPLIES - BLD/FLT	771.05
WESTECHT OLE EQUIPMENT	00/13/2023	120795		01-200-320240	Vendor 4885 - WESTECH FUEL EQUIPMENT Total:	771.05
						//1.05
Vendor: 5156 - WESTERN IND						
WESTERN INDUSTRIAL DOOR	.07/19/2023	126963	OVERHEAD DOOR REPAIR IN	.01-360-510220	BUILDINGS & GROUNDS - SYS	615.00
					Vendor 5156 - WESTERN INDUSTRIAL DOOR COMPANY Total:	615.00
Vendor: 2242 - WEX BANK						
WEX BANK	06/13/2023	126780	MAY 2023 FUEL CHARGE	01-260-510230	VEHICLE FUEL - BLD/FLT MAI	35.77
					Vendor 2242 - WEX BANK Total:	35.77
Vendor: 4910 - WHEELER MAG	CHINERY CO					
WHEELER MACHINERY CO	06/28/2023	126874	LOADER CARRIER BEARING	01-260-520210	REPAIR SUPPLIES - BLD/FLT	262.57
WHEELER MACHINERY CO	07/26/2023	127004	LOADER HANDLE	01-260-520210	REPAIR SUPPLIES - BLD/FLT	113.86
					Vendor 4910 - WHEELER MACHINERY CO Total:	376.43
Vendor: 4995 - WORKFORCE (٨٢					
WORKFORCE QA	07/12/2023	126923	RANDOM EMPLOYEE DRUG	01-110-510520	PROFESSIONAL CONSULTING	150.00
WORKI ORCE QA	07/12/2023	120923	KANDOW EWFLOTEL DROG	01-110-510520	Vendor 4995 - WORKFORCE QA Total:	150.00
					Vendor 4555 - WORRFORCE QA TOtal.	150.00
Vendor: 5211 - XCEL GC						
XCEL GC	06/13/2023	126801	XCEL GENERAL CONTRACTIN	01-000-430990	MISC INCOME	1,595.61
					Vendor 5211 - XCEL GC Total:	1,595.61
Vendor: 5070 - ZIONS FIRST N	ATIONAL BANK					
ZIONS FIRST NATIONAL BANK	07/19/2023	126960	TRUSTEE FEE/2019 BOND	01-110-510540	BANKING & BONDING EXPEN	2,000.00
					Vendor 5070 - ZIONS FIRST NATIONAL BANK Total:	2,000.00
					Grand Total:	12 221 567 29

Grand Total: 12,321,567.28

	Fund Summary		
Fund		Payment Amount	
01 - GENERAL FUND		12,321,567.28	
	Grand Total:	12,321,567.28	
	Account Summary		
Account Number	Account Name	Payment Amount	
01-000-210110	RETAINAGE	-311,057.81	
01-000-210150	AMEX/MC PAYABLE	184,246.81	
01-000-220400	RETIREMENT CONTRIB P	273,446.70	
01-000-220500	HEALTH INSURANCE PA	121,042.91	
01-000-220600	OTHER INSURANCE PAY	475.30	
01-000-220610	LEGAL SHIELD PAYABLE	177.58	
01-000-220620	VOLUNTARY LIFE PAYAB	9,367.53	Devrall Taxas and Employee Depetits \$602,420.62
01-000-220700	EMPLOYEE RESERVE - G	125.00	Payroll Taxes and Employee Benefits \$602,420.62
01-000-220900	CAFETERIA PLAN PAYAB	46,303.12	
01-000-230100	FEDERAL W/H & MEDIC	100,060.16	
01-000-230200	STATE W/H PAYABLE	41,290.61	
01-000-410300	ENGINEERING FEES	1,250.00	
01-000-430990	MISC INCOME	12,073.66	
01-110-500130	HEALTH INSURANCE - M	9,356.45	
01-110-500170	LIFE/LTD/LTC INSURANC	0.85	
01-110-500180	STATE UNEMPLOYMENT	3,490.98	
01-110-510430	GENERAL ADMINISTRAT	1,999.32	
01-110-510450	GENERAL INSURANCE	209,603.21	
01-110-510460	UTILITIES - MGMT	10,985.93	
01-110-510480	TRAINING & EDUCATION	1,680.24	
01-110-510500	LEGAL EXPENSE	8,180.25	
01-110-510520	PROFESSIONAL CONSULT	647.10	
01-110-510530	PUBLIC RELATIONS/CON	60,617.72	
01-110-510540	BANKING & BONDING E	3,506.33	
01-110-510591	PAYMENTS TO OTHER G	13,854.36	
01-120-500130	HEALTH INSURANCE - HR	-0.01	
01-130-500130	HEALTH INSURANCE - C	-99.29	
01-130-500170	LIFE/LTD/LTC INSURANC	-35.10	
01-130-510220	BUILDINGS & GROUNDS	6,649.17	
01-130-510410	OFFICE SUPPLIES/PRINT	682.97	
01-130-510420	POSTAGE & MAILING	28,257.75	
01-130-510480	TRAINING & EDUCATION	50.00	
01-140-500130	HEALTH INSURANCE - M	-99.30	
01-140-500170	LIFE/LTD/LTC INSURANC	-13.73	
01-140-510480	TRAINING & EDUCATION	690.00	

Account Summary

	Account Summary		
Account Number	Account Name	Payment Amount	
01-140-520210	REPAIR SUPPLIES - METER	51,966.62	
01-140-520240	TOOLS & SUPPLIES - ME	63.47	
01-210-510480	TRAINING & EDUCATION	1,101.70	
01-210-510490	SAFETY EXPENSE	5,637.67	
01-220-500130	HEALTH INSURANCE - W	-31.82	
01-220-500170	LIFE/LTD/LTC INSURANC	32.47	
01-220-510480	TRAINING & EDUCATION	1,960.00	
01-220-520210	REPAIR SUPPLIES - WTR	33,832.64	
01-220-520240	TOOLS & SUPPLIES - WTR	2,115.82	
01-230-500130	HEALTH INSURANCE - W	-99.29	
01-230-500170	LIFE/LTD/LTC INSURANC	-4.50	
01-230-510460	UTILITIES - WTR	87,502.95	
01-230-510480	TRAINING & EDUCATION	350.00	
01-230-520210	REPAIR SUPPLIES - WTR	13,657.46	
01-230-520240	TOOLS & SUPPLIES - WTR	193.67	
01-231-510480	TRAINING & EDUCATION	275.00	
01-231-530270	WATER TESTING FEES	10,418.42	
01-240-500130	HEALTH INSURANCE	-99.29	
01-240-500170	LIFE/LTD/LTC INSURANC	16.36	
01-240-510460	UTILITIES - WW	29,619.07	
01-240-510480	TRAINING & EDUCATION	1,300.00	
01-240-520210	REPAIR SUPPLIES - WW	2,260.79	
01-240-520240	TOOLS & SUPPLIES - WW	2,172.20	
01-260-500130	HEALTH INSURANCE - B	-568.02	
01-260-500170	LIFE/LTD/LTC INSURANC	30.28	
01-260-510230	VEHICLE FUEL - BLD/FLT	22,523.30	
01-260-510235	VEHICLE LEASE	15,581.46	
01-260-510910	MACHINERY & EQUIPM	29.15	
01-260-520210	REPAIR SUPPLIES - BLD/F	28,507.88	
01-260-520240	TOOLS & SUPPLIES - BLD	3,265.92	
01-320-500130	HEALTH INSURANCE - S	-0.01	
01-320-510480	TRAINING & EDUCATION	150.00	
01-330-500170	LIFE/LTD/LTC INSURANC	3.31	
01-340-500130	HEALTH INSURANCE - E	-0.01	
01-340-510480	TRAINING & EDUCATION	4,942.89	
01-340-510520	PROFESSIONAL CONSULT	10,265.71	
01-340-520920	INFRASTRUCTURE PURC	6,765,222.23	Infrastructure \$6,454,164.42
01-350-500130	HEALTH INSURANCE - O	-1,751.30	
01-350-500170	LIFE/LTD/LTC INSURANC	2.68	
01-350-510480	TRAINING & EDUCATION	150.00	
01-350-520210	REPAIR SUPPLIES - OPER	19,435.93	
01-350-530250	WATER SUPPLY EXPENSE	2,291,597.97	Jordan Valley Water

Account Summary

Account Number	Account Name	Payment Amount	
01-350-530260	WATER TREATMENT CH	15,666.83	
01-360-510220	BUILDINGS & GROUNDS	13,418.74	
01-360-510440	COMPUTER SUPPLIES/E	24,725.05	
01-360-510470	TELEPHONE	22,157.00	
01-360-510480	TRAINING & EDUCATION	886.00	
01-400-580310	FACILITY OPERATION - C	761,478.54	
01-400-580320	PROJECT BETTERMENTS	110,226.44	
01-400-580340	PRETREATMENT FIELD	51,943.28	Central Valley Water \$2,002,276.11
01-400-580350	LABORATORY - C.V.	43,662.72	
01-400-580380	CVW DEBT SERVICE	1,034,965.13	
	Grand Total:	12,321,567.28	

Project Account Summary

Project Account Key	Payment Amount
None	5,556,345.05
20BCONSTMGMT	103,033.53
20BCONSTRUCTION	401,256.11
20DCONSTMGT	16,953.65
20DCONSTRUCTION	2,462,612.30
20ECONSTMGT	26,463.00
20ECONSTRUCTION	312,917.05
20GCONSTMGT	14,267.08
20ICONSTMGMT	7,451.50
20ICONSTRUCTION	776,880.00
21FCONTRACT	10,080.00
21ICONSTMGMT	133.70
21ICONSTRUCTION	2,390.00
21JCONSTMGMTAMDMTS	2,857.33
22CCHANGEORDER	39,923.00
22CCONSTMGMT	5,262.50
22CCONSTRUCTION	624,492.60
22DCONST	835,098.00
22DCONSTAMENDMENTS	1,542.75
22DCONSTMGMT	10,957.71
22DPI	6,740.07
22FCONSTMGMT	8,531.78
22HCONSTRUCTION	130,037.79
23ACONSTR	765,587.00
23BDESIGN	14,257.83
23C Design	20,071.75
23CCONSTMGMT	3,171.00

Project Account Summary

Project Account Key		Payment Amount	
23EBUILDINGAPROG		595.00	
23EBULDINGCCONST		674.00	
23EREROOFDESIGN		12,614.80	
23G Design		451.50	
23I Scoping Anderson Wat	ter Treatment Plant Update	4,910.30	
23JMATERIALS		17,593.68	
23M 3 replacement chann	nel grinders	112,318.09	
23PCONSTRUCTION		13,095.83	% of Total
	Grand Total:	12,321,567.28	
	Infrastructure	\$ 6,454,164.42	52%
	Jordan Valley Water	\$ 2,291,597.97	19%
	Central Valley Water	\$ 2,002,276.11	16%
	Payroll Taxes and Employee Benefits	\$ 602,420.62	5%
	Other	\$ 971,108.16	8%



Granger-Hunter Improvement District, UT

Bank Transaction Report

Transaction Detail

Issued Date Range: 06/01/2023 - 07/31/2023

Cleared Date Range: -

Issueu		
Date	Number	Description
Bank Account: 01-000-110100 - 0	CASH - GENERAL CH	ECKING
06/01/2023	EFT0000033	Payroll EFT
06/08/2023	EFT0000034	Payroll EFT
06/22/2023	EFT0000035	Payroll EFT
07/06/2023	EFT0000036	Payroll EFT
07/13/2023	EFT0000037	Payroll EFT
07/20/2023	EFT0000038	Payroll EFT

Module		Туре	Amount
Payroll	Emp #16 Termination Check	EFT	-8,843.48
Payroll		EFT	-181,909.82
Payroll		EFT	-184,015.64
Payroll		EFT	-190,929.40
Payroll	Emp #242 Termination Check	EFT	-1,583.90
Payroll		EFT	-182,920.67
	Bank Account 01-0	00-110100 Total: (6)	-750,202.91
		Report Total: (6)	-750,202.91

Issued Date Range: -

Summary

Bank Account		Count	Amount
01-000-110100 CASH - GENERAL CHECKING		6	-750,202.91
	Report Total:	6	-750,202.91
Cash Account		Count	Amount
01 01-000-110100 CASH - GENERAL CHECKING		6	-750,202.91
	Report Total:	6	-750,202.91

Transaction Type	Count	Amount
EFT	6	-750,202.91
Report Total:	6	-750,202.91



Granger-Hunter Improvement District, UT

Bank Transaction Report

Transaction Detail

Issued Date Range: 06/01/2023 - 07/31/2023

Cleared Date Range: -

Date	Number	Description	Module	Туре	Amount
Bank Account: 01-000-11	0100 - CASH - GENERAL				
06/01/2023	<u>33482</u>	Nancy L Walton	Utility Billing	Check	-98.41
06/01/2023	<u>33483</u>	Kennith Burgess	Utility Billing	Check	-54.74
06/01/2023	<u>33484</u>	Kristine D Thacker	Utility Billing	Check	-41.85
06/01/2023	<u>33485</u>	Katherine Acosta	Utility Billing	Check	-50.76
06/01/2023	<u>33486</u>	4700 S LLC	Utility Billing	Check	-50.81
06/01/2023	<u>33487</u>	M & M Properties LLC	Utility Billing	Check	-167.84
06/01/2023	<u>33488</u>	Ramon Mendoza	Utility Billing	Check	-32.95
06/01/2023	<u>33489</u>	Mindy Garza	Utility Billing	Check	-179.89
06/01/2023	<u>33490</u>	Gail Nipper	Utility Billing	Check	-291.71
06/01/2023	<u>33491</u>	Carl John Trujillo	Utility Billing	Check	-7.58
06/01/2023	<u>33492</u>	Marko Miskovic	Utility Billing	Check	-97.72
06/01/2023	<u>33493</u>	Tamara J Stoneking	Utility Billing	Check	-110.43
06/01/2023	<u>33494</u>	Carolyn Grant	Utility Billing	Check	-61.53
06/01/2023	<u>33495</u>	Jerald M Larson	Utility Billing	Check	-64.44
06/01/2023	<u>33496</u>	Rich Moss	Utility Billing	Check	-249.67
06/01/2023	<u>33497</u>	Chelsea Bernard	Utility Billing	Check	-127.64
06/01/2023	<u>33498</u>	NIh Treasure Isle LLC	Utility Billing	Check	-39.37
06/01/2023	<u>33499</u>	Phoungeun Meunrath	Utility Billing	Check	-14.72
06/01/2023	<u>33500</u>	Victor Tua'one	Utility Billing	Check	-142.89
06/01/2023	<u>33501</u>	Vicente Santos	Utility Billing	Check	-7.38
06/01/2023	<u>33502</u>	Erin Ackman	Utility Billing	Check	-57.61
06/01/2023	<u>33503</u>	Climaco Cristobal Castro	Utility Billing	Check	-273.21
06/01/2023	<u>33504</u>	Lynda R Boyd	Utility Billing	Check	-86.21
06/13/2023	<u>33505</u>	David Unsworth	Utility Billing	Check	-5,382.63
06/21/2023	<u>33506</u>	Kam Sepulveda	Utility Billing	Check	-33.48
06/21/2023	<u>33507</u>	Alicante Properties Inc	Utility Billing	Check	-132.08
06/21/2023	<u>33508</u>	Alayna Bishop	Utility Billing	Check	-57.81
06/21/2023	<u>33509</u>	Monica Santibanez	Utility Billing	Check	-102.00
06/21/2023	<u>33510</u>	Ricardo Huerta	Utility Billing	Check	-62.88
06/21/2023	<u>33511</u>	Chad Smith	Utility Billing	Check	-97.25
06/21/2023	<u>33512</u>	Mary Jane Harward Revocable Trust	Utility Billing	Check	-52.00
06/21/2023	<u>33513</u>	Janet S Jones	Utility Billing	Check	-119.89
06/21/2023	<u>33514</u>	Cody Jacobson	Utility Billing	Check	-113.96
06/21/2023	<u>33515</u>	Linda Totten	Utility Billing	Check	-504.09
06/21/2023	<u>33516</u>	Heather Lerdahl	Utility Billing	Check	-83.45
06/21/2023	<u>33517</u>	Jose Jimenez	Utility Billing	Check	-46.42

Bank Transaction Report

Issued

Issued Date Range: -

Issued					
Date	Number	Description	Module	Туре	Amount
06/21/2023	<u>33518</u>	Bryan Bruner	Utility Billing	Check	-57.95
06/21/2023	<u>33519</u>	Kent B Roberts	Utility Billing	Check	-127.87
06/21/2023	<u>33520</u>	Restore Utah LLC *	Utility Billing	Check	-152.64
06/21/2023	<u>33521</u>	Pascual Luis Alfonseca	Utility Billing	Check	-92.56
06/21/2023	<u>33522</u>	Irma Alcaras	Utility Billing	Check	-45.46
06/21/2023	<u>33523</u>	Henry R Whitaker	Utility Billing	Check	-55.13
06/21/2023	<u>33524</u>	Derek Larsen	Utility Billing	Check	-49.31
06/21/2023	<u>33525</u>	Marcus Dalton	Utility Billing	Check	-129.64
06/21/2023	<u>33526</u>	Travis Curtis	Utility Billing	Check	-94.32
06/21/2023	<u>33527</u>	Trevor Fritzsche	Utility Billing	Check	-65.36
06/21/2023	<u>33528</u>	Clyde Brock	Utility Billing	Check	-26.36
06/21/2023	<u>33529</u>	Adrian Zepeda	Utility Billing	Check	-159.35
06/21/2023	<u>33530</u>	Sabit Kadic	Utility Billing	Check	-22.10
06/21/2023	<u>33531</u>	Matthew Arneson	Utility Billing	Check	-103.94
06/21/2023	<u>33532</u>	Kiana C Arche	Utility Billing	Check	-116.96
06/21/2023	<u>33533</u>	Restore Utah LLC	Utility Billing	Check	-96.95
06/27/2023	<u>33519</u>	Reverse Refund Check Doreen Muirbrook	Utility Billing	Check Reversal	127.87
06/29/2023	<u>33534</u>	Doreen Muirbrook	Utility Billing	Check	-127.87
06/29/2023	<u>33535</u>	David H Fackrell	Utility Billing	Check	-197.93
06/29/2023	<u>33536</u>	Dan M Gates	Utility Billing	Check	-68.52
06/29/2023	<u>33537</u>	Blaine M Barney	Utility Billing	Check	-179.29
06/29/2023	<u>33538</u>	Irma Alvarez Alejo	Utility Billing	Check	-60.36
06/29/2023	<u>33539</u>	Dylan Woodall	Utility Billing	Check	-70.87
07/12/2023	<u>33456</u>	Reverse Refund Check Bessie A Porter	Utility Billing	Check Reversal	273.26
07/13/2023	<u>33540</u>	Katherine Bangerter	Utility Billing	Check	-33.47
07/13/2023	<u>33541</u>	Restore Utah LLC	Utility Billing	Check	-97.03
07/13/2023	<u>33542</u>	Jean De Dieu Bivahagumye	Utility Billing	Check	-196.51
07/13/2023	<u>33543</u>	Bessie A Porter	Utility Billing	Check	-273.26
07/13/2023	<u>33544</u>	Charles E Bishop	Utility Billing	Check	-241.70
07/13/2023	<u>33545</u>	Christy Flater	Utility Billing	Check	-65.09
07/13/2023	<u>33546</u>	Rs Xii Slc Owner 1 Lp	Utility Billing	Check	-18.88
07/13/2023	<u>33547</u>	Monica T Thropp	Utility Billing	Check	-28.81
07/13/2023	<u>33548</u>	Filbert J Lettig	Utility Billing	Check	-68.40
07/13/2023	<u>33549</u>	Rogelio Hernandez	Utility Billing	Check	-52.54
07/13/2023	<u>33550</u>	David Brown	Utility Billing	Check	-143.21
07/13/2023	<u>33551</u>	Melva R Adamson	Utility Billing	Check	-70.33
07/13/2023	<u>33552</u>	Marilyn Schanaman	Utility Billing	Check	-16.55
07/13/2023	<u>33553</u>	Marvin Orellana	Utility Billing	Check	-50.92
07/13/2023	<u>33554</u>	3835 South A Series Of Oski	Utility Billing	Check	-73.09
07/13/2023	<u>33555</u>	Theodore Lacross	Utility Billing	Check	-29.44
07/13/2023	<u>33556</u>	Jay Periarce	Utility Billing	Check	-127.78
07/13/2023	<u>33557</u>	Restore Utah LLC	Utility Billing	Check	-99.64
07/13/2023	<u>33558</u>	Restore Utah	Utility Billing	Check	-100.00

Bank Transaction Report

Issued

issued					
Date	Number	Description	Module	Туре	Amount
07/13/2023	<u>33559</u>	Mohamad Jalil Bin	Utility Billing	Check	-12.12
07/13/2023	<u>33560</u>	Tyler Luker	Utility Billing	Check	-71.73
07/13/2023	<u>33561</u>	Marathon Property Management	Utility Billing	Check	-67.59
07/13/2023	<u>33562</u>	Jose Rojas	Utility Billing	Check	-70.64
07/13/2023	<u>33563</u>	Dorian D Diaz-Penate	Utility Billing	Check	-88.06
07/17/2023	<u>33191</u>	Reverse Refund Check Paul Spainhower	Utility Billing	Check Reversal	38.89
07/20/2023	<u>33564</u>	Kyle Chadwick	Utility Billing	Check	-113.53
07/20/2023	<u>33565</u>	Elise Roisum	Utility Billing	Check	-45.84
07/20/2023	<u>33566</u>	Robert Luken	Utility Billing	Check	-102.57
07/20/2023	<u>33567</u>	John W Carlson	Utility Billing	Check	-140.55
07/20/2023	<u>33568</u>	Vincent Murano	Utility Billing	Check	-15.58
07/20/2023	<u>33569</u>	Barry L Ivison	Utility Billing	Check	-109.12
07/20/2023	<u>33570</u>	Leticia Erekson	Utility Billing	Check	-834.86
07/20/2023	<u>33571</u>	Michelle Duncan	Utility Billing	Check	-18.59
07/20/2023	<u>33572</u>	Cheri Rae Smith	Utility Billing	Check	-42.52
07/20/2023	<u>33573</u>	Massa Holding LLC	Utility Billing	Check	-2,464.32
07/20/2023	<u>33574</u>	Donavon Watchorn	Utility Billing	Check	-91.99
07/20/2023	<u>33575</u>	Jarrod D McOmie	Utility Billing	Check	-43.85
07/20/2023	<u>33576</u>	Paul Spainhower	Utility Billing	Check	-38.89
07/26/2023	<u>33577</u>	Brian Pearson	Utility Billing	Check	-38.39
07/26/2023	<u>33578</u>	Lucas Cornish	Utility Billing	Check	-228.56
07/26/2023	<u>33579</u>	JNC ENTERPRISES INC	Utility Billing	Check	-49.66
07/26/2023	<u>33580</u>	Gemma Fajardo	Utility Billing	Check	-52.35
07/26/2023	<u>33581</u>	Glen T Johnson	Utility Billing	Check	-154.06
07/26/2023	<u>33582</u>	Bawi Duh Bik	Utility Billing	Check	-50.89
07/26/2023	<u>33583</u>	NIh Treasure Isle LLC	Utility Billing	Check	-1.08
07/26/2023	<u>33584</u>	NIh Treasure Isle LLC	Utility Billing	Check	-22.55
07/26/2023	<u>33585</u>	Samuel E Yardley	Utility Billing	Check	-74.97
07/26/2023	<u>33586</u>	American Homes 4 Rent	Utility Billing	Check	-107.28
07/26/2023	<u>33587</u>	Philip B Wayman	Utility Billing	Check	-62.96
07/26/2023	<u>33588</u>	Bobby Allred	Utility Billing	Check	-74.10
07/26/2023	<u>33589</u>	Ah4Rpthree LLC	Utility Billing	Check	-89.73
				Bank Account 01-000-110100 Total: (111)	-17,923.60
				Report Total: (111)	-17,923.60

Issued Date Range: -

Summary

Bank Account		Count	Amount
01-000-110100 CASH - GENERAL CHECKING		111	-17,923.60
	Report Total:	111	-17,923.60
Cash Account		Count	Amount
01 01-000-110100 CASH - GENERAL CHECKING		111	-17,923.60
	Report Total:	111	-17,923.60

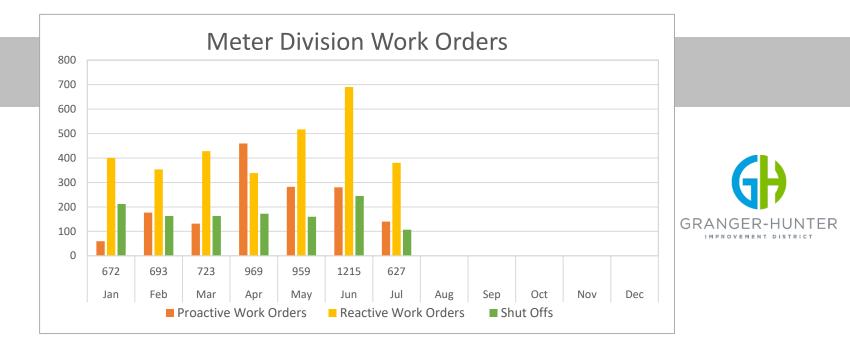
Transaction Type	Count	Amount
Check	108	-18,363.62
Check Reversal	3	440.02
Report Total:	111	-17,923.60

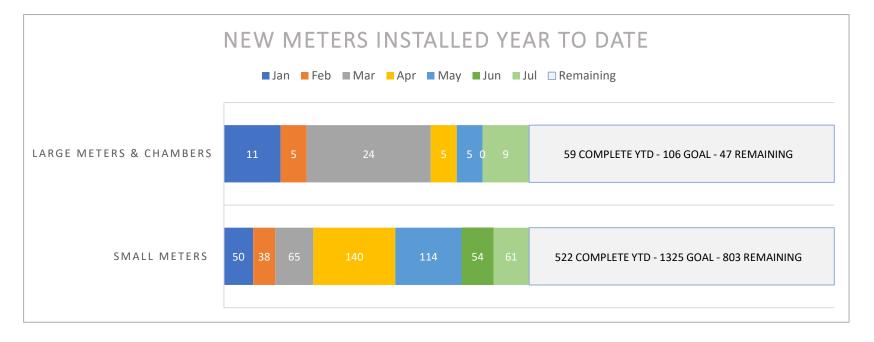
ADMINISTRATIVE SERVICES UPDATE

Meter Systems Update

The Meter department completed 1,842 work orders in June & July combined.

- 420 for proactive work such as large meter inspections, leaving door notices for new customer, changing old meters before they stop and meter testing.
- 1070 for reactive work such as responding to customer calls for leak checks, turn-ons and shutdowns. It also includes making repairs that arise from routine meter reading or billing such as stopped meters and broken MXU radios.
- 352 for shut offs of delinquent accounts. Meter techs contacted 163 of those customers at the door and avoided disruption of their service.





Meter Test Bench Upgrade



The Water Department staff helped to get the Well 7 site ready for the new Meter Test Bench by removing old concrete, installing water and drain lines, and pouring a new floor.



To better ensure the accuracy of meters in the District, our existing test bench was moved to a larger facility at the old Well 7 site and retrofitted with a new automatic measuring system, including a touch screen monitor that slides across the bench for easy access to input data. We also installed a new high resolution industrial floor scale and 500-gallon discharge tank with a powered drain valve. Ford Meter Box sent their out-of-state specialist to properly install all the new upgrades and conduct a full training for our Meter staff.



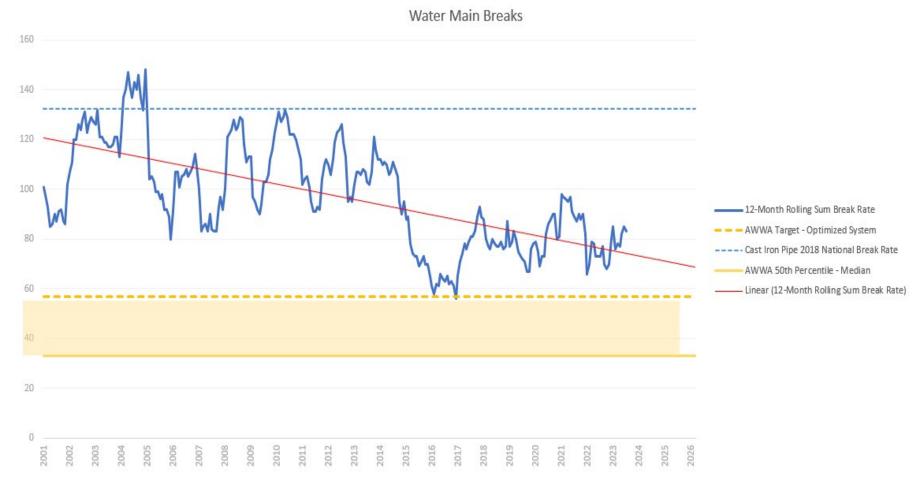
WATER MAINTENANCE UPDATE

2022 Data:

- 3 Breaks In June
- 32 Breaks Year-to-Date
- 8.42 Breaks Per 100 Miles of Pipe Year to Date
- 6 Percent Decrease From Previous Year to Date Breaks

Long Term Break Rate Target Development Considerations:

- Level of Service Targets / Disruption of Service Rates
- Water Quality Impacts
- Water Rate Impacts
- Claim Exposure
- System Reliability 114



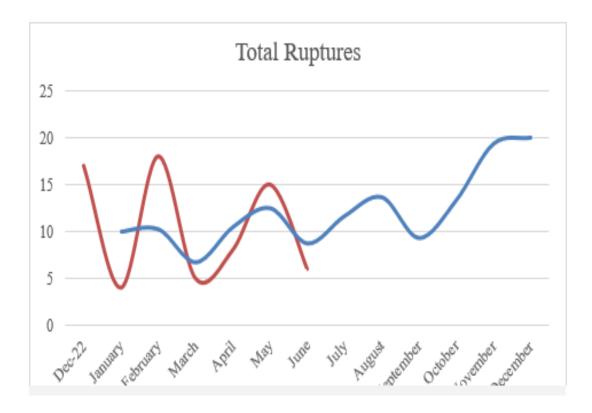


Water Breaks and Leaks

	Breaks & Leaks Combined Totals														
	GHID Breaks GHID Leaks Total Ruptures														
2019	2020	2021	2022	2023	Year	2019	2020	2021	2022	2023	2019	2020	2021	2022	2023
12	8	7	11	2	January	1	2	1	7	2	13	10	8	18	4
9	3	2	11	13	February	4	2	3	2	5	13	5	5	13	18
1	5	4	3	2	March	9	3	5	2	3	10	8	9	5	5
4	4	6	1	6	April	2	10	10	3	2	6	14	16	4	8
0	9	3	3	6	May	5	5	3	12	9	5	14	6	15	15
3	7	5	5	3	June	5	5	3	4	3	8	12	8	9	6
4	6	4	8		July	8	6	5	6		12	12	9	14	
3	5	8	1		August	7	9	7	11		10	14	15	12	
6	6	4	2		September	5	8	2	6		11	14	6	8	
15	5	7	9		October	3	4	3	12		18	9	10	21	
14	15	7	17		November	2	5	10	4		16	20	17	21	
8	26	9	14		December	3	4	4	3		11	30	13	17	
29	36	27	34	32	Totals to Date	26	27	25	30	24	55	63	52	64	56
79	99	66	85	32	Annual Totals	54	63	56	72	24	133	162	122	157	56
	+24%	-25%	+26%	-6%			+4%	-7%	+20%	-20%		+15%	-17%	+23%	-12.5%
	%	Change fr	om Prior Ye	ear			%	Change fr	om Prior Y	ear		% Cha	nge from P	mor Year	

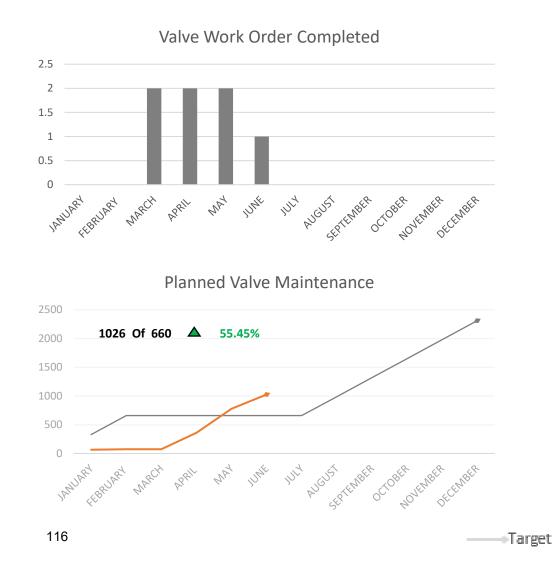
Waterline breaks and leaks totaled six in the month of June 2023. Of the six breaks and leaks, three were water line breaks and three were water service line failures.

Four Year Average Trends



The District's total ruptures moved slightly below the four-year average trendline for June 2023.



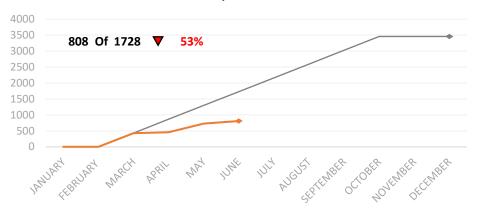


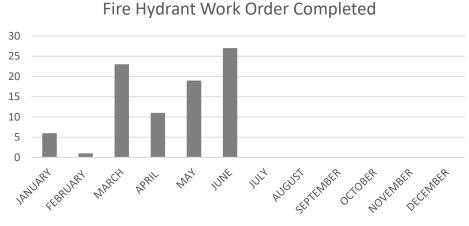
2023 Data:

Actuals

- 1 valve work order was completed in June. The valve repair and replacement crew has 77 open valve work orders.
- The valve maintenance crew has completed 1026 planned valve work orders to date. Crews have again begun working on valve maintenance.





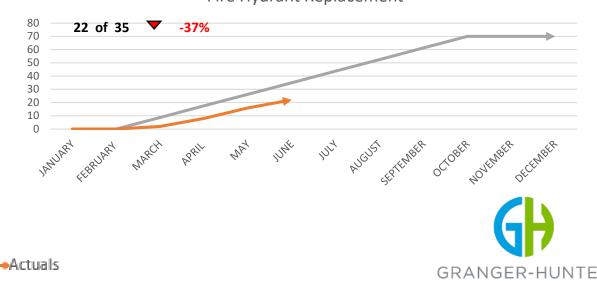


Planned Fire Hydrant Maintenance

2023 Data:

Target

- 808 planned fire hydrant inspections have been completed to date.
- Crews completed 27 fire hydrant work orders in June. To date, crews have completed 87 work orders. Currently, there are 67 open fire hydrant work orders.
- 6 fire hydrants have been replaced in June, this year we have 70 new fire hydrants that will replace old Pacific States models.

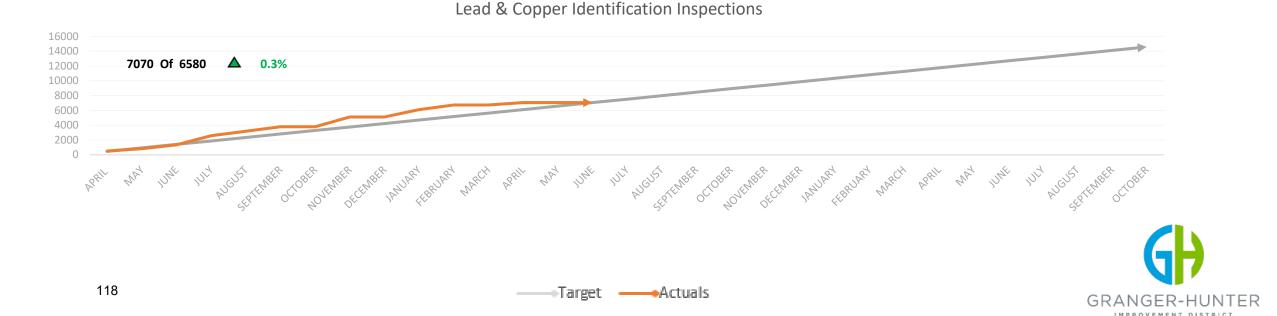


IMPROVEMENT DISTRIC

Fire Hydrant Replacement

2023 Data:

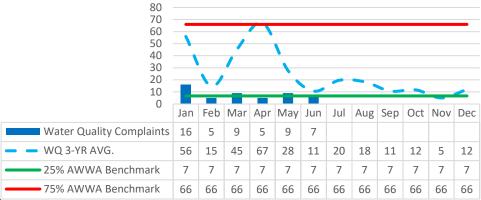
 In 2022, the water maintenance group was tasked with assisting in the Lead & Copper identification program that must be completed by October 2024. The target below is based on the total amount of unidentified connections, 14,535, and the completion deadline. The District has determined that if we identify 470 per month, we will reach our goal of identifying all unidentified service lines by the October 2024 deadline.



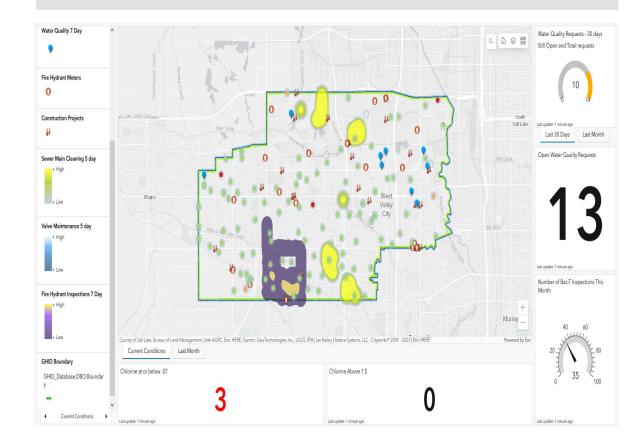
$\begin{array}{c} 1 \\ 0.9 \\ 0.8 \\ 0.7 \\ 0.6 \\ 0.5 \\ 0.4 \\ 0.3 \\ 0.2 \\ 0.1 \\ 0 \end{array}$												
	Jan	Feb	Mar	Apr	May	Jun	Jul	Aug	Sep	Oct	Nov	Dec
Chlorine 2023	0.28	0.43	0.51	0.45	0.48	0.34						
Fluoride 2023	0.6	0.69	0.71	0.67	0.67	0.6						
 Chlorine 3-yr Avg. 	0.43	0.50	0.42	0.40	0.40	0.39	0.31	0.33	0.30	0.39	0.40	0.48
- Fluoride 3-yr Avg.	0.71	0.75	0.70	0.67	0.70	0.69	0.70	0.68	0.67	0.63	0.63	0.63
Chlorine Min.	0.2	0.2	0.2	0.2	0.2	0.2	0.2	0.2	0.2	0.2	0.2	0.2
	0.6	0.6	0.6	0.6	0.6	0.6	0.6	0.6	0.6	0.6	0.6	0.6
Chlor. & Fluor. Max	1	1	1	1	1	1	1	1	1	1	1	1

Water Quality Customer Complaints

Chlorine and Fluoride Residuals (mg/L)



- The District had 7 water quality complaints in the month of June.
- Chlorine monthly average for May was 0.34 mg/L.
- Fluoride monthly average for May was 0.60 mg/L.

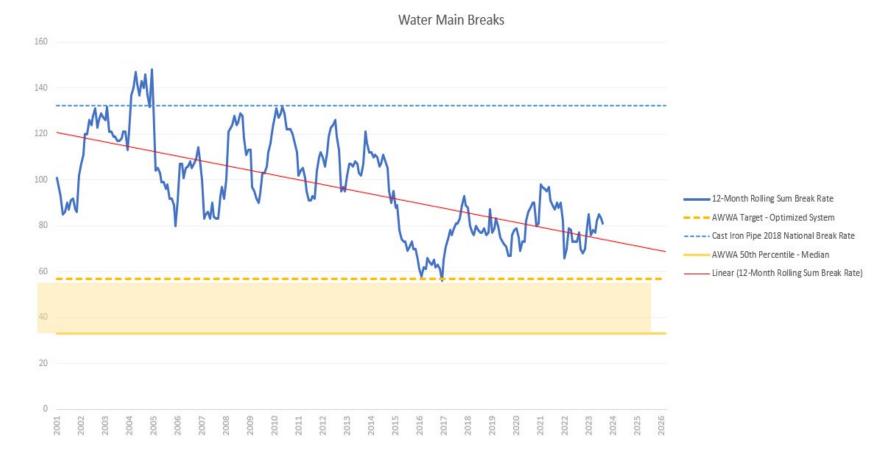


2022 Data:

- 6 Breaks In July
- 38 Breaks Year-to-Date
- 10 Breaks Per 100 Miles of Pipe Year to Date
- 7 Percent Decrease From Previous Year to Date Breaks

Long Term Break Rate Target Development Considerations:

- Level of Service Targets / Disruption of Service Rates
- Water Quality Impacts
- Water Rate Impacts
- Claim Exposure
- System Reliability 120



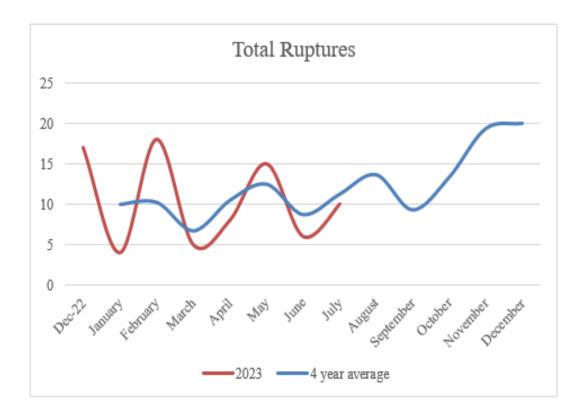


Water Breaks and Leaks

	Breaks & Leaks Combined Totals														
	GHID Breaks							ID Le	aks		Total Ruptures				
2019	2020	2021	2022	2023	Year	2019	2020	2021	2022	2023	2019	2020	2021	2022	2023
12	8	7	11	2	January	1	2	1	7	2	13	10	8	18	4
9	3	2	11	13	February	4	2	3	2	5	13	5	5	13	18
1	5	4	3	2	March	9	3	5	2	3	10	8	9	5	5
4	4	6	1	6	April	2	10	10	3	2	6	14	16	4	8
0	9	3	3	7	May	5	5	3	12	9	5	14	6	15	16
3	7	5	5	3	June	5	5	3	4	3	8	12	8	9	6
4	6	4	8	6	July	8	6	5	6	4	12	12	9	14	10
3	5	8	1		August	7	9	7	11		10	14	15	12	
6	6	4	2		September	5	8	2	6		11	14	6	8	
15	5	7	9		October	3	4	3	12		18	9	10	21	
14	15	7	17		November	2	5	10	4		16	20	17	21	
8	26	9	14		December	3	4	4	3		11	30	13	17	
33	42	31	42	39	Totals to Date	34	33	30	36	28	67	75	61	78	67
79	99	66	85	39	Annual Totals	54	63	56	72	28	133	162	122	157	67
	+27%	-26%	+35%	-7%			-3%	-9%	+20%	-22%		+12%	-19%	+28%	-14.1%
L	%	Change fr	om Prior Ye	ear			%	Change fro	om Prior Y	ear		% Cha	nge from P	mor Year	

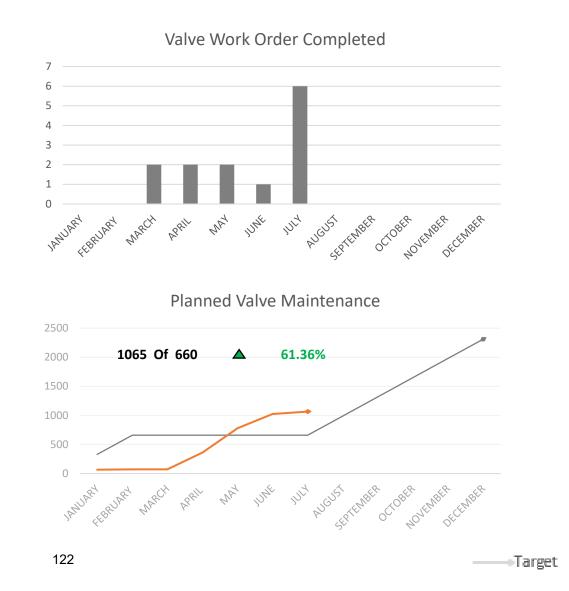
Waterline breaks and leaks totaled 10 in the month of July 2023. Of the 10 breaks and leaks, six were water line breaks and four were water service line failures.

Four Year Average Trends



The District's total ruptures continued slightly below the four-year average trendline for July 2023.



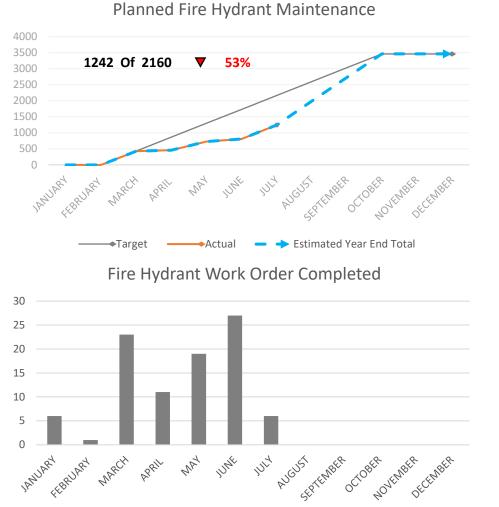


2023 Data:

Actuals

- 6 valve work orders were completed in July. The valve repair and replacement crew has 80 open valve work orders.
- The valve maintenance crew has completed 1065 planned valve work orders to date.

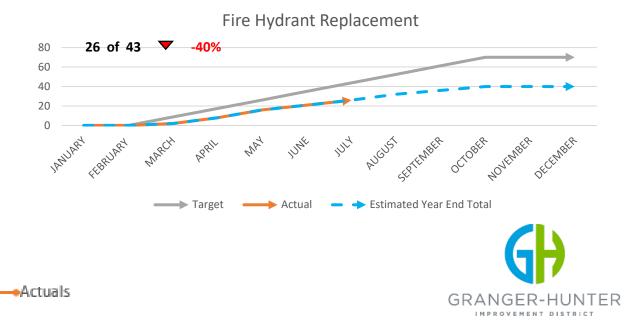




2023 Data:

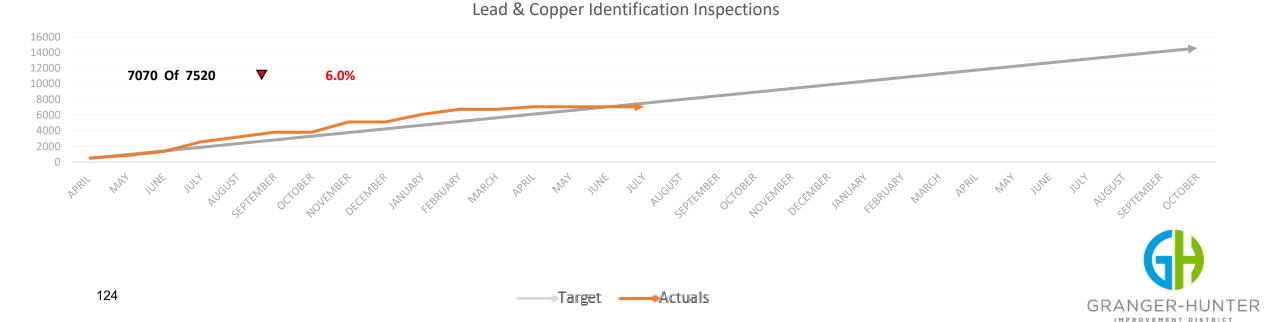
Target

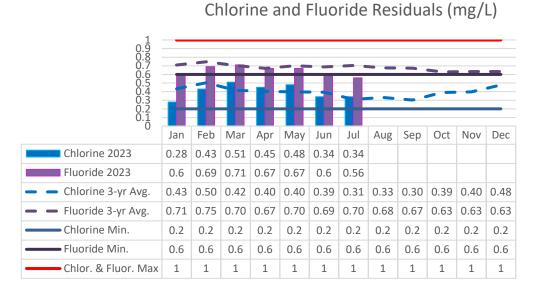
- 1242 planned fire hydrant inspections have been completed to date.
- Crews completed 6 fire hydrant work orders in July. To date, crews have completed 93 work orders. Currently, there are 72 open fire hydrant work orders.
- 5 fire hydrants have been replaced in July. This year we have 70 new fire hydrants that will replace old Pacific States models.

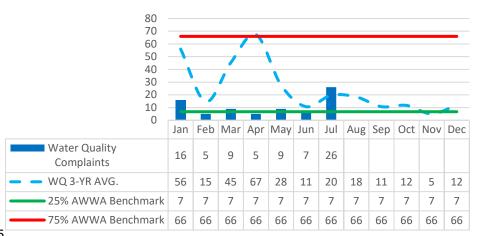


2023 Data:

 In 2022, the water maintenance group was tasked with assisting in the Lead & Copper identification program that must be completed by October 2024. The target below is based on the total amount of unidentified connections, 14,535, and the completion deadline. The District has determined that if we identify 470 per month, we will reach our goal of identifying all unidentified service lines by the October 2024 deadline.

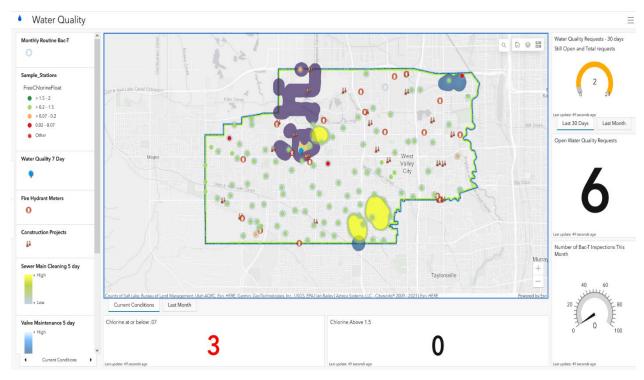






Water Quality Customer Complaints

- The District had 26 water quality complaints in the month of July. Most of the complaints were caused by Well 12 being introduced into our system.
- Chlorine monthly average for July was 0.34 mg/L.
- Fluoride monthly average for July was 0.56 mg/L.



WASTEWATER & FLEET MAINTENANCE UPDATE

2023 June/July:

- We finished our Samsara Driver training.
- All drivers are now using the software for pre-trip and CDL inspections.
- We also covered GHID's driving policies on expectations, cell phone use, and being great neighbors.

	📶 Verizon 奈	9:39 AM	
	←	Select Vehicle	
	Q Search		
	Suggested (14)	
	#56 Enginee Nearby	ring Inspector	
	#6 Operation Nearby	ns Operator	
	#60 Wastew Nearby	ater Manager	
F	irst you se	elect the vehicl	e, and

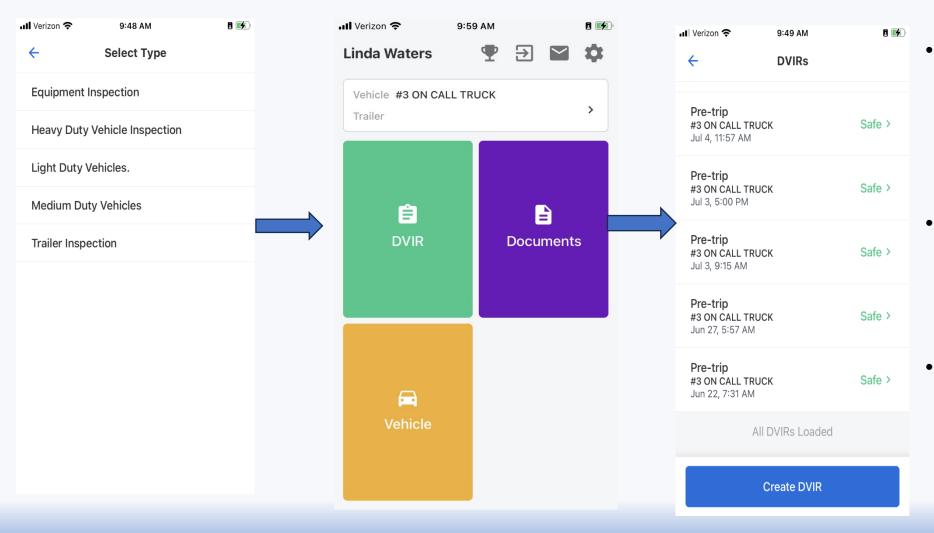
then create a Driver Vehicle Inspection Report, OR DVIR

Done

📶 Verizon 奈	9:49 AM	E 📂,
	Assignments	
Vehicle		
#3 ON CALL	TRUCK	>
Trailers		
+ Add a Traile	r	
Shipping IDs	5	
+ Add a Shipp		
Once sele	cted, the drive	e <mark>r is</mark>
prompted	to create the	<mark>DVIR</mark>

Done





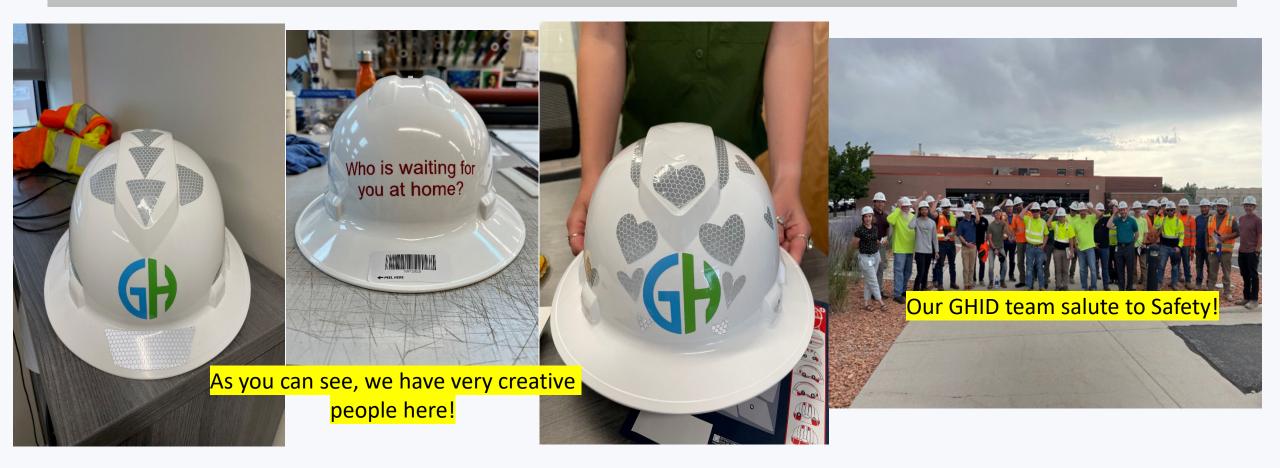
- All pre-trip and CDL inspections are recorded and saved via our cloud server through Samsara and can be easily researched at any time.
- These type of records were on paper prior to this software and then manual hours were used to maintain the files by vehicle.
- On top of this, all data
 recording vehicle info, miles,
 hours, engine performance
 etc. are also sent
 electronically now.



- June is National Safety Month! Our Safety Team held a Safety 101 for the entire company.
- Each Safety team member presented a part of the presentation, and they were amazing!
- Our theme for the year is <u>Make Safety Personal</u>!
- Some of the fun we had while decorating our hats, adding 10" of reflective tape and a picture of what brings each person Joy.









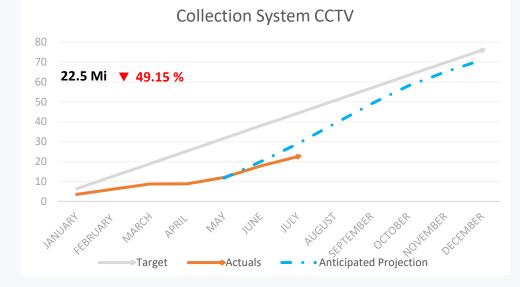
Collection System Cleaning 180.0 160.0 140.0 83 Mi 🔻 11.52 % 120.0 100.0 80.0 60.0 40.0 20.0 0.0 NOVEMBER JANUAR^Y MARCH AUGUST LEBRUARY DECEMBE. Anticipated Projection Target Actuals

Collection System Hot Spot Cleaning

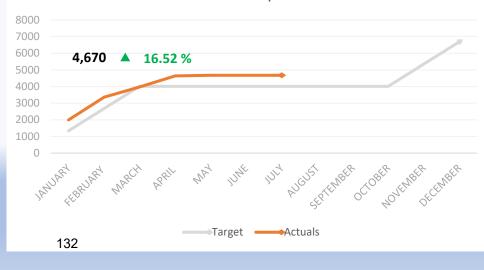


- System Cleaning– We are tracking just below where we anticipate to be (about 5 miles short) regarding our Collection System Cleaning. 33.96 miles of pipe were cleaned in the months of June/July.
- Hot Spot Cleaning- Hotspots will resume again in October.





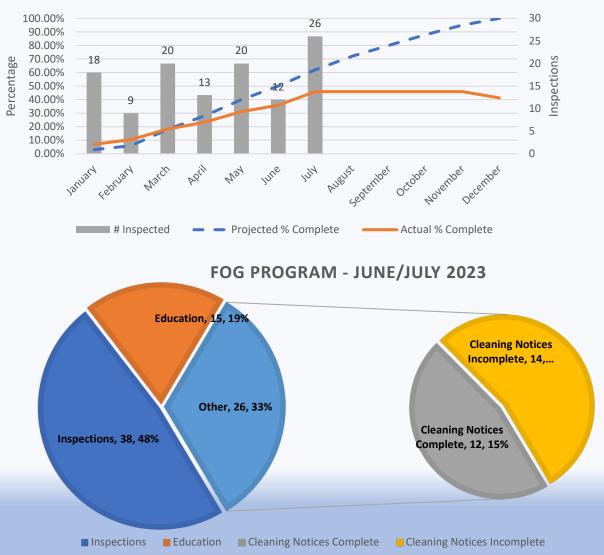
Manhole Inspection



- CCTV Inspections– We are still down Unit 31, it has been down for over 2 months now with generator issues, making us well below where we anticipate to be. Once this unit is back in service, we should begin to gain traction on our anticipated projection. 10.51 miles of pipe were inspected in the months of June/July.
- Manhole Inspections– Industry standards are to inspect each manhole annually. We have inspected 70% of our manholes YTD.

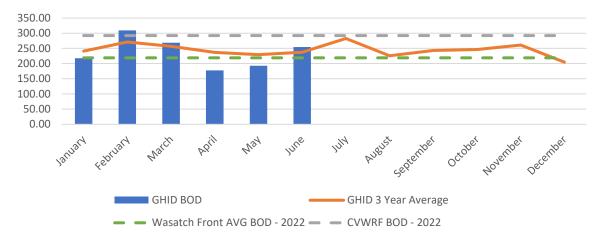


Grease Interceptor Inspections - 2023



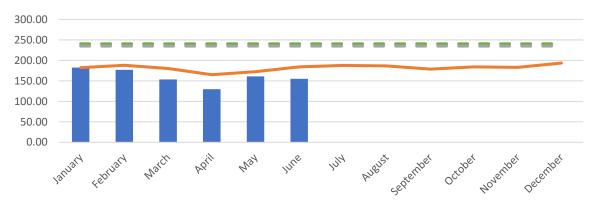
- Thirty-Eight (38) interceptor and sampling manhole inspections were completed in the months of June and July.
- Fats, Oil, Grease and Solids (FOGS) program performed:
 - Thirty-Eight (38) inspections
 - Fifteen (15) education visits with customers
 - Twenty-Six (26) Cleaning Notices with twelve (12) of those notices being completed before the follow-up inspections.





BOD - Concentration

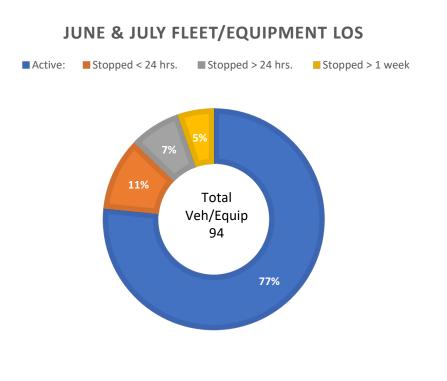
TSS - Concentration



GHID TSS ——— GHID 3 Year Average — — Wasatch Front AVG BOD - 2022 — — CVWRF TSS - 2022

- Biological Oxygen Demand (BOD) and Total Suspended Solids (TSS) are used to measure the overall strength of the sewer.
- The BOD/TSS numbers are an average of the results from a monthly sample.
- The surrounding areas is an annual average of BOD/TSS numbers coming from 2022 data collected from the following entities:
 - South Valley Sewer District
 - South Davis Sewer District
 - Snyderville Basin Water Reclamation Facility
 - Timpanogos Special Service District
 - Springville City

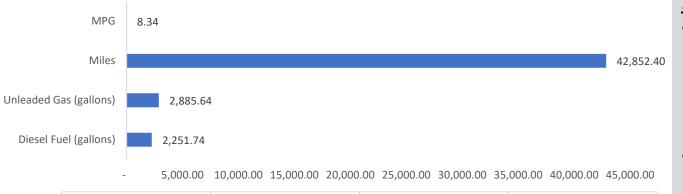




- Fleet level of service (LOS). The LOS is determined by the number of vehicles/equipment and how long those vehicles/equipment were out of service for repairs at any time during the month.
- Fleet LOS are based on the following categories:
 - Active –were not out of service for repair at all for the month.
 - Stopped < 24 hrs. were out for repair and back in service on the same day.
 - Stopped > 24 hrs. were out for repair and not back in service that day but back in service within a week.
 - Stopped > 1 week were out for repair or unsafe to drive for at least one week before being placed back into service.



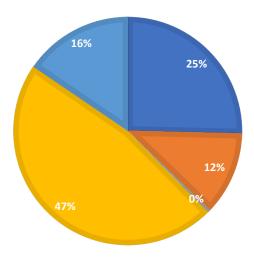
June & July Fuel Usage



	Diesel Fuel (gallons)	Unleaded Gas (gallons)	Miles	MPG
Series1	2,251.74	2,885.64	42,852.40	8.34

JUNE & JULY FLEET REPAIR ALLOCATION

Parts Tires Batteries Internal Labor External Labor



- Fuel usage shows the amount of diesel fuel used in gallons, the amount of unleaded gasoline used in gallons, the number of miles driven by all vehicles, and the overall average MPG of all vehicles.
- The Fleet repair allocations are for both vehicles and equipment. The categories demonstrate the different areas for the repair cost of the fleet.
- Fleet repair allocations are based on the following categories:
 - Parts cost of all parts to make the repair.
 - Tires cost of tire replacement and repairs.
 - Batteries cost of battery replacements.
 - Internal Labor cost for internal labor based on a shop rate of \$95/hr.
 - External Labor cost of any labor for repairs that isn't performed in-house.



Month	PM Hrs.	Repair Hrs.
Jan	32.50	25.50
Feb	7.50	49.00
Mar	15.00	12.50
Apr	49.00	52.40
May	19.50	35.50
Jun	10.50	55.10
Jul	44.00	58.00
Aug		
Sep		
Oct		
Nov		
Dec		
Total	178.00	288.00

		·
Month	PM \$	Repair \$
Jan	4,895.64	5,945.81
Feb	1,757.08	10,705.45
Mar	1,425.00	1,187.50
Apr	6,328.88	21,531.36
May	2,783.80	14,883.46
Jun	1,767.14	15,371.38
Jul	6,303.65	16,485.79
Aug		
Sep		
Oct		
Nov		
Dec		
Total	25,261.19	86,110.75
TULAI	25,201.19	00,110.75

<u>2023 Data</u>:

 The APWA industry standard for maintenance vs. repair costs states that Preventative maintenance should account for 30% of all maintenance and repair costs. We track all PM services and repairs by hrs. and cost to evaluate our costs against the APWA standard.



Approval for the purchase of Crane Utility Service Body:

- During the February 2023 Board meeting, the board approved the ratification for the purchase of a Crane Utility Body, in the amount of \$102,478.30 from Truck Equipment LLC.
- The District provided a PO to Truck Equipment LLC and moved forward with the purchase of the Crane Utility Body. After receiving word that Truck Chassis was in build, we contacted Truck Equipment LLC to let them know the timeline for the truck, at this time Truck Equipment LLC notified us that they can no longer honor the price for the purchase and requoted a price for \$115,971.90.
- The District reached out to multiple vendors to get new quotes for a similar spec Crane Utility Body. We received one quote for a IMT Crane Body through Owen Equipment in the amount of \$105,418.00 in comparison to what is now considered a second bid from Truck Equipment LLC.
- ** Approval Requested: Consider approval for the purchase of one (1) Crane Utility Service Body, in the amount of \$105,418.00 from Owen Equipment.





CAPITAL PROJECTS UPDATE



CAPITAL PROJECTS REPORT

August 2023 Board Meeting



23B: GHID Headquarters Landscaping Phase III

Capital Project:	GHID Headquarters Landscaping Phase III
Project Budget:	\$151,000.00
Consultant:	J-U-B Engineers
Contractor:	TBD
Design Progress:	100%
Construction Progress:	-

Project Description: Removal of additional turf grass along 3600 West and replacing with local-scape landscaping.

Project Update: The project was originally bid July 5, 2023. Only one bid was received, which came in over budget. The District decided to re-bid the project. The second bid opening ceremony was held August 2, 2023. Although two bids were submitted, only one was considered responsive as all addenda were acknowledged and supporting documentation received. The bids are summarized below.

23B: GHID Landscape Renovation Phase 3 - Bid Opening									
	8/2/2023								
	Engineers Estimate Stratton & Bratt Star Landscape								
Base Bid	\$ 126,750.0	00 Non-Responsive	\$	168,114.00					
Bid Alt. 1	\$ 14,560.0	00 Non-Responsive	\$	30,211.00					
Bid Alt. 2	\$ 3,900.0	00 Non-Responsive	\$	5,495.00					
Bid Alt. 3	\$ 35,000.0	00 Non-Responsive	\$	33,572.00					
Bid Alt. 4	\$ 15,850.0	00 Non-Responsive	\$	20,808.00					
Bid Alt. 5	\$ 5,000.0	00 Non-Responsive	\$	3,435.00					
Total	\$ 201,060.0	- \$	\$	261,635.00					

Each addendum includes the following work:

- 1. Parking Island and Sidewalk
- 2. Connect Stormwater Sump
- 3. Wire connection for irrigation zones
- 4. Replacement of plants from Phase I
- 5. Pathway stabilization for demo garden

It was decided that Bid Alternate 3 will be removed from the scope of this project since this work can be done at a later time and reduce the overall contract amount.


It is recommended that the low bidder, Star Landscape and Engineering, LLC, be awarded the base bid and bid alternates 1, 2, 4, and 5 in the amount of \$228,063.00. Star Landscape and Engineering, LLC has completed several projects similar in size and scope according to their references. In addition to this they meet the qualification requirements.

Approval Requested: Consider approval of a Construction Star Landscape and Engineering, LLC for the 23B: GHID Headquarters Landscaping Project Phase III in the amount of \$228,063.00.



23B: GHID Headquarters Landscaping Phase III

Capital Project:4GHID Headquarters Landscaping Phase IIIConsultant:J-U-B EngineersContractor:TBDDesign Progress:100%Construction Progress:-





23C: Well No. 1 Chlorinator

Capital Project:	Well No. 1 Chlorinator
Project Budget:	\$275,000.00
Consultant:	Sunrise Engineer
Contractor:	TBD
Design Progress:	100%
Construction Progress:	-
Destant Deservation Destant	Caller all a dealer and a second

Project Description: Replacement of the chlorine generation equipment at Well No. 1.

Project Update: The bid opening ceremony was held on August 3, 2023. Two responsive bids were received. The apparent low bidder was Hills Construction.

Bidder	Bid Amount
Engineer's Estimate	\$426,300.00
Hills	\$502,017.80
MGC	\$634,000.00
Corrio	Nonresponsive

Additional work compared to the original scope includes upgrades to the security system, site access and electrical upgrades.

It is recommended that the low bidder, Hills Construction, be awarded the construction contract in the amount of \$502,107.80. Hills Construction, Inc. has successfully completed several projects similar in size and scope according to their references. In addition to this they have worked with the District in the past.

Approval Requested: Consider approval of a Construction Contract to Hills Construction, Inc. for the 23C: Well no. 1 Chlorinator project in the amount of \$502,017.80.



23C: Well No. 1 Chlorinator

Capital Project:	Well No. 1 Chlorinator
Consultant:	Sunrise Engineer
Contractor:	TBD
Design Progress:	100%
Construction Progress:	-





CAPITAL PROJECTS APPROVAL

23E-1: Building A Reroof

Building C Upgrades & Building A Upgrades/Modifications
\$390,000.00
Design West Architects
TBD
100%
-

Project Description: The Building A Roof has reached the end of its useful life and is beginning to fail. The project will consist of removing the existing membrane, replacing damaged insulation and installing a new membrane by adhesion.

Project Update: The Invitation to Bid the reroof of Building A was posted on Utah Public Procurement Place (U3P) website on August 4, 2023. An optional site visit was held on August 9, 2023, and two contractors attended. A public bid opening was held remotely on August 11, 2023, and one bid was received from North Face Roofing. The bid included the following:

The engineer's estimate of probable cost was in the range of \$300K for the Base Bid and \$150K for the Alternate Bid. Both bids were evaluated for cost, warranty, and roofing material and it is recommended that the Alternate Bid be selected. It is recommended that North Face Roofing, Inc be awarded the construction contract in the amount of \$181,600.00. The contractor recently completed the reroof of building B and has complete several other successful projects throughout the state.

Approval Requested: Consider approval of a construction contract with North Face Roofing, Inc. in the amount of \$181,600.00 for the 23E: GHID Building A Re-Roof Project.





INFRASTRUCTURE FUNDING OPPORTUNITIES

Funding Opportunity	Funding Agency	Cost Match	Timeline	Projects	Status
American Rescue Plan Act (ARPA) - \$1.4B to Utah	Drinking Water SRF		Allocated by 2024, Spent by 2026	Redwood Road Waterline Replacement, Ridgeland Pump Station Replacement	Received \$13.8 M - \$2.8M in principal
Infrastructure and Investment Jobs Act (IIJA) - \$360M over 5 years	Drinking Water SRF	Up to 49% Grant Opportunity if MAGI less than 80% of State MAGI (GHID at 78%).	Next 5 Years	Redwood Road Waterline Replacement, Ridgeland Pump Station Replacement	forgiveness and \$11M at 0.5% hardship grant assessment fee
Infrastructure and Investment Jobs Act (IIJA) - Community Project Funding	U.S. House of Representatives	Proposing 75/25 Split		3600 West Waterline Replacement, 5400 West Waterline Replacement	Not Selected for 2024.
Clean Water State Revolving Fund (CWSRF) - \$14M per year	Utah Water Quality Board	Low-interest loans	TBD	Pleasant Valley Lift Station Replacement	TBD
Bureau of Reclamation WaterSMART Drought Response Program	U.S. Bureau of Reclamation	:	Due in July 2022, yearly after.	Anderson Water Treatment Plant (Wells No. 16 & 18) & Well No. 18 Drilling/Construction	Received \$5M Grant for Anderson WTP, Well No. 18
DNR Division of Water Resources	Board of Water Resources		Apply by September 30.	Anderson Water Treatment Plant, Zone 1 Reservoir, Future Well No. 18, Well No 1 Replacement	TBD
Bipartisan Infrastructure Law (BIL) for Lead Service Line Inventory - \$28M per Year for 5 Years	Utah Division of Drinking Water	Up to \$100,000 per year up to 5 years		Lead Service Line Inventory (Contractor)	Received \$100,000 with 100% principal forgiveness
Emerging Contaminants Funding (Manganese Removal)	Utah Division of Drinking Water	Requesting ~ \$2.5M	Now	Anderson Water Treatment Plant (Wells No. 16 & 18)	DDW Board Meeting on August 30th



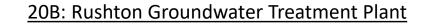
20A&I: 3100 South to 4100 South Redwood Road Water and Sewer Project

Capital Project:	
Consultant:	
Contractor:	
Design Progress:	
Construction Progress:	

20A-Redwood Road Sewer 20I-Redwood Road Water Bowen Collins & Associates Silver Spur Construction 100% 5%

Project Description: Replace aging distribution piping in Redwood Road and construct a new sewer line running north to provide additional capacity for new growth. The waterline replacement will be funded by the Utah SRF and sewer line will be funded by District impact fees.

Project Update: The contractor plans to mobilize and start construction in mid-August. The construction crew will start working on the waterline from 4100 South and head north.



Capital Project:	Rushto
Consultant:	J-U-B E
Contractor:	Nelsor
Design Progress:	100%
Construction Progress:	85%

Rushton Groundwater Treatment -U-B Engineers Jelson Brothers .00% 25%

Project Description: A new water treatment facility to remove iron, manganese and ammonia from Wells No. 1, 12 and 17 at the Well No. 12 site at 1490 West 3100 South.

Project Update: Contractor is working on site improvements including parking lot drainage, grading, landscaping, and fencing along the front. The treatment vessels should be ready to operate toward the end of the August.





HDPE Sewer Backwash Line

Filter Vessels



20D: Kent Booster Pump Station Replacement and Tank

Purchase

Capital Project:	Tank Farm Booster Replacement/Tank Purchase/Energy
	Improvements Project
Consultant:	Hansen, Allen & Luce
Contractor:	VanCon Inc.
Design Progress:	100%
Construction Progress:	25%

Project Description: Replacement of the existing Kent Booster Pump Station at Tank Farm (4404 South 4800 West), site piping replacements, and purchase of one existing 5 MG Jordan Valley Water tank.

Project Update: Construction of the chlorine injection and mixer vault and the 36inch butterfly valve vault are in progress.





Chlorine injection vault Concrete truck pumping concrete for chlorine injection vault walls

36" double eccentric butterfly valve vault - piping and valve installation

20E: Pioneer WWPS Replacement

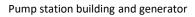
Capital Project:	Pioneer WWPS Replacement & Pipeline/ Forcemain Upgrades
Consultant:	Bowen Collins & Associates
Contractor:	COP Construction
Design Progress:	100%
Construction Progress:	97%

Project Description: Replacement of the existing 500 GPM Pioneer Wastewater Pump Station located at 2250 South Constitution Boulevard with a new pump station to be located at 2184 South Constitution Boulevard.

Project Update: The project is near completion. Project start up is anticipated to occur in the next month. The contractor is finishing up site work including electrical installation in the building, landscaping, and site grading in preparation for paving. Onsite paving will be done in conjunction with permanent asphalt installation on Constitution Boulevard. The contractor is also coordinating with Rocky Mountain Power to remove power poles in conflict with other components of the project and

get power to the building.













rebar - north end



21F: SCADA Modernization Project

Capital Project: Consultant: CADA Modifications/Upgrades APCO, Inc.

Project Description: Upgrades and modifications to the District's existing Supervisory Control and Data Acquisition (SCADA) system. This project will modernize the AVEVA System by adding object-based tags and creating high-performance graphics, along with upgrading aging and obsolete hardware.

Project Update: Working on adding fiber to additional sites.

21I: Interceptor Vault Modifications

Capital Project:	Interceptor Improvements
Consultant:	J-U-B Engineers
Contractor:	Nelson Bros.
Design Progress:	100%
Construction Progress:	100%

Project Description: Replace the lid of the main District interceptor vault at 1488 W. 3100 S. to improve maintenance access and better match new asphalt elevations.

Project Update: See 20B: Rushton Groundwater Treatment Plant project update.



Mastic Seal Tape on Interceptor Vault



21J: GHID Headquarters Landscaping Phase 2

Capital Project: Consultant: Contractor: Design Progress: Construction Progress: Headquarters Landscaping Phase 2 (South End) J-U-B Engineers Stratton & Bratt Landscapes, LLC 100% 95%

Project Description: Phase 2 landscaping will include landscape improvements along the south side of the GHID Headquarter property. Priority locations are the pond, southwest side along the wall and south entrance.

Project Update: The contractor is substantially complete and is now working on completing punch list items.

22A: 2022 Large Meter Replacements

Capital Project:	2022 Meter Vault Upgrades
Consultant:	GHID Staff
Contractor:	GHID Staff
Design Progress:	100%
Construction Progress:	5%

Project Description: Next set of retail meter vault upgrades and rehabilitation.

Project Update: District staff re-evaluated the conditions of the vaults to be replaced and have decided that the vaults are in decent shape but will require new piping, valves, and meters. The vaults will be replumbed in-house by GHID construction crew and meters replaced with magnetic flow meters (mag meters).



22C: Lake Park and Merry Lane Subdivisions Waterline Replacements

Capital Project:	22C-Hunter Drive/ Lake Park
Consultant:	CRS Engineers
Contractor:	Lyndon Jones Construction, Inc
Design Progress:	100%
Construction Progress:	90%

Project Description: Replacement of cast iron pipe in residential neighborhoods.

Project Update: Crews have installed the waterline along Hunter Drive and are now working on Cheerful Vista Road. Asphalt preparation has now started along Hunter Drive.



22D: 4100 South and 4700 South Waterlines Project

Capital Project:	
Consultant:	
Contractor:	
Design Progress:	
Construction Progress:	

4100 S. from 6000 W. to 6400 W., 4700 South Waterline Replacement Jones & DeMille Eng. Cody Ekker Construction, Inc. 100% 80%

Project Description: Replacement of cast iron pipe on 4100 South from 6000 West to 6400 West, 6400 West from 4100 South to 3980 South, and steel pipe on 4700 South from 5600 West to 6000 West.

Project Update: Crews are working on completing tie-ins along 4100 South and 6400 W. Construction is expected to be completed within 2-3 weeks.



12" Cross & Valves



WTR to WTR connection King Valley Ln



22F: Ridgeland Pump Station Replacement

Capital Project:
Consultant:
Contractor:
Design Progress:
Construction Progress:

Ridgeland Pump Station Replacement/Site Improvements J-U-B Engineers, Inc. Condie Construction Co. 100% 90%

Project Description: Replacement of the existing 4,000 GPM pumpstation at 2386 South 3600 West, including the building and generator, and upgrades to the site landscaping and fencing.

Project Update: Pre-construction meeting was held May 17th. Notice to Proceed was issued June 6th. Submittals have been received and are being reviewed. Some construction will begin in August. Crews are expected to fully mobilize mid-September.

23B: HQ Landscaping Project Phase III

Capital Project:	Q Landscaping Phase III (southeast)
Consultant:	J-U-B Engineers
Contractor:	TBD
Design Progress:	100%
Construction Progress:	0%

Project Description: Removal of additional turf grass along 3600 West and replacing with local-scape landscaping.

Project Update: See capital project approvals.



23C: Well No. 1 Chlorinator Replacement

Capital Project:
Consultant:
Contractor:
Design Progress:
Construction Progress:

Chlorine Generation Equipment - Well No. 1 Sunrise Engineering, Inc. TBD 100% 90%

Project Description: Replacement of the chlorine generation equipment at Well No. 1.

Project Update: See capital project approvals.

23D: Acord Reservoir Repairs & Recoating

Capital Project:	Well No. 12 Reservoir
Consultant:	Infinity Corrosion Group
Contractor:	TBD
Design Progress:	60%
Construction Progress:	0%

Project Description: Repairs and recoating of the steel reservoir at 1490 West 3100 South.

Project Update: Design is ongoing.



23E: Buildings A & C Repairs and Upgrades

Capital Project: Consultant: Contractor: Design Progress: Construction Progress: Building C Upgrades & Building A Upgrades/Modifications Design West Architects TBD 60% 0%

Project Description: Updates to Building C, including replacement of garage doors and security systems, and to Building A, including doors, lights, and security systems.

Project Update: Design is ongoing.

23E-1: Building A Reroof

Building C Upgra Upgrades/Modif
Design West Arc
TBD
100%
0%

Building C Upgrades & Building A Upgrades/Modifications Design West Architects TBD 100% 0%

Project Description: Replacement of the Building A roof.

Project Update: See Capital Project Approvals.



23F: East Rec Cathodic Protection System Upgrades

Capital Project:	Ca
	Re
Consultant:	Ho
Contractor:	ТВ

Design Progress:

Construction Progress:

Cathodic Protection System Replacement at East Rec, East Rec Wet Well Lining Horrocks TBD 10% 0%

Project Description: Replacement of the non-functional cathodic protection system and lining of the wet well.

Project Update: Wet well structural inspection was performed. A report identifying next steps is being produced. The liner is being designed.

23G: Chesterfield & Warner Exhaust System Upgrades

Capital Project:	Chesterfield Wet Well Exhaust System, Warner Dry Well Exhaust System
Consultant:	Bowen, Collins, & Associates
Contractor:	TBD
Design Progress:	10%
Construction Progress:	0%

Project Description: Replacement of exhaust systems at both Chesterfield and Warner.

Project Update: RFP for Warner Exhaust being evaluated. Chesterfield design is underway.



23I: Anderson Water Treatment Plant

Capital Project:	N/A
Consultant:	TBD
Contractor:	TBD
Design Progress:	5%
Construction Progress:	0%

Project Description: Water Treatment Plant at the Well No. 16 site to remove manganese/iron/ammonia from Well No. 16 and future Well No. 18, partially funded by a Bureau of Reclamation WaterSMART Grant.

Project Update: An RFSQ to hire a consultant for the project was prepared and posted on U3P. Three firms attended the mandatory pre-SOQ meeting on August 8, 2023.

23L: Well No. 18 Drilling & Equipping

Capital Project:	N/A
Consultant:	Hansen, Allen & Luce
Contractor:	TBD
Design Progress:	15%
Construction Progress:	0%

Project Description: Drilling of new Well No. 18 near Well No. 16 as part of the Anderson Water Treatment Plant.

Project Update: Potential site have been investigated and are now under review by the District.



23Q: PRV Vault Electrical Upgrades

Capital Project:2023 PRV Vault Electrical UpgradesConsultant:GHID StaffContractor:TBDDesign Progress:0%Construction Progress:0%

Project Description: Replace/Upgrade electrical components within PRV Vaults.

Project Update: Determining Scope of Work and fee.





SMALL PROJECTS UPDATE

Zone 1 Reservoir Site Condemnation

Capital Project: Consultant: Design Progress: Construction Progress:

158

Zone 1 Reservoir Site Condemnation Horrocks Engineers – Appraisal 50% N/A

Project Description: Per the study completed in 2022, the area near 4700 South and 6000 West is the ideal location for a new Zone 1 reservoir. This project will assist the District acquire the property needed to build this reservoir.

Project Update: Working on updating appraisal.

SRF and BOR Grant Application Assistance

Capital Project:	Small Design Support
Consultant:	J-U-B Engineers, Inc.
Design Progress:	15%
Construction Progress:	N/A

(

Project Description: Assistance with various grant applications to obtain outside funding.

Project Update: Waiting DDW August Board Meeting.



SMALL PROJECTS UPDATE

Well Water Quality Analysis & Rehabilitation

Recommendations

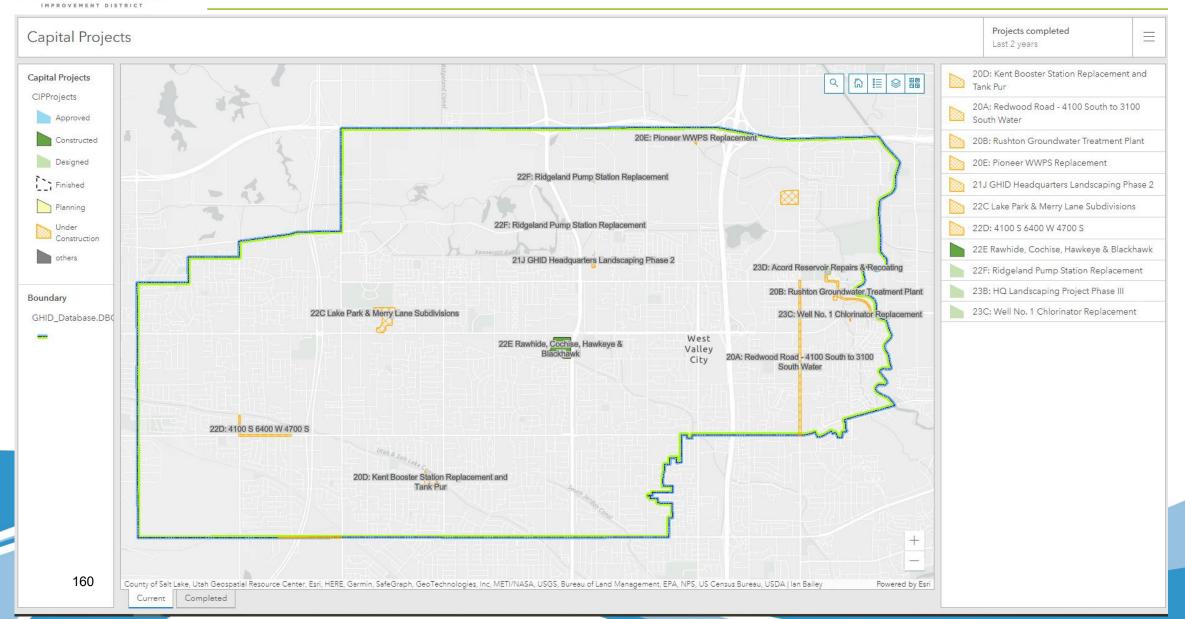
Capital Project:	Well Water Quality Analysis & Rehabilitation
	Recommendations
Consultant:	CRS Engineers
Design Progress:	50%
Construction Progress:	N/A

Project Description: This project will sample the District's six active wells and using historical data develop performance and water quality data. This data would be used to create a maintenance plan which include procedures and quantities for any proposed chemical treatments.

Project Update: Work related to the study is ongoing.



CAPITAL PROJECTS MAP



GRANGER-HUNTER



<u>20B</u>

<u>20D</u>

<u>20E</u>

Granger-Hunter Improvement District, UT

Project Activity vs Budget Report

By Project Number

Date Range: 01/01/2023 - 12/31/2023

ct Number	Project Name REDWOOD ROA		oup P EX		Project Type WASTEWATER	Status Active				
	Expenses					Date Range	Beginning		Ending	Budget
	Account Key	Account Name		Encumbrances	Total Budget	Budget	Balance	Total Activity	Balance	Remaining
	20ACONSTMGMT	REDWOOD RD SEWER COM	NSTR	18,715.00	430,000.00	430,000.00	0.00	0.00	0.00	411,285.00
	20ACONSTRUCTION	REDWOOD RD SEWER COM	NSTR	869,955.00	6,803,700.00	6,803,700.00	0.00	0.00	0.00	5,933,745.00
	20ADESIGN	DESIGN		0.00	145,985.90	120,000.00	108,265.48	23,046.50	131,311.98	14,673.92
	20AINSPECTION	REDWOOD RD SEWER SUP	PPLE	6,241.50	6,300.00	6,300.00	0.00	58.50	58.50	0.00
	20APERMITS	PERMITS		0.00	30,000.00	30,000.00	0.00	0.00	0.00	30,000.00
		Total Exp	enses:	894,911.50	7,415,985.90	7,390,000.00	108,265.48	23,105.00	131,370.48	6,389,703.92
		20A	Total:	894,911.50	7,415,985.90	7,390,000.00	108,265.48	23,105.00	131,370.48	6,389,703.92
	RUSHTON WAT	ER TREATMENT PLANT CA	P EX		WATER	Active				
	Expenses					Date Range	Beginning		Ending	Budget
	Account Key	Account Name		Encumbrances	Total Budget	Budget	Balance	Total Activity	Balance	Remaining
	20BCONSTCHANGEORDER	CONSTRUCTION CHANGE	ORD	0.00	0.00	0.00	0.00	0.00	0.00	0.00
	20BCONSTMGMT	CONSTRUCTION MANAGE	MENT	0.00	657,000.00	657,000.00	484,269.75	171,225.18	655,494.93	1,505.07
	20BCONSTRUCTION	CONSTRUCTION		0.00	9,494,625.19	2,740,000.00	6,270,355.44	1,896,737.56	8,167,093.00	1,327,532.19
	20BEASEMENT	EASEMENTS		0.00	0.00	0.00	0.00	38,580.00	38,580.00	-38,580.00
	20BUTILITYWORK	3RD PARTY UTILITY WORK		0.00	0.00	0.00	0.00	386.56	386.56	-386.56
		Total Exp	enses:	0.00	10,151,625.19	3,397,000.00	6,754,625.19	2,106,929.30	8,861,554.49	1,290,070.70
		20B	Total:	0.00	10,151,625.19	3,397,000.00	6,754,625.19	2,106,929.30	8,861,554.49	1,290,070.70
	KENT PUMP STA	TION REPLACEMENT CA	P EX		WATER	Active				
	Expenses					Date Range	Beginning		Ending	Budget
	Account Key	Account Name		Encumbrances	Total Budget	Budget	Balance	Total Activity	Balance	Remaining
	20DCONSTMGT	20D CONSTRUCTION MAN	IAG	391,479.10	550,000.00	550,000.00	53,107.55	60,644.37	113,751.92	44,768.98
	20DCONSTRUCTION	CONSTRUCTION		11,902,878.49	9,271,800.00	9,150,000.00	121,100.00	3,950,258.29	4,071,358.29	-6,702,436.78
	20DDESIGNCONTRACT	20D DESIGN CONTRACT		0.00	189,488.10	0.00	8,580.55	0.00	8,580.55	180,907.55
	20DPERMITS/EASEMENTS	PERMITS & EASEMENTS		0.00	46,000.00	40,000.00	6,700.00	0.00	6,700.00	39,300.00
	20DTANKPURCHASE	TANK PURCHASE		0.00	1,520,665.00	0.00	1,520,665.00	0.00	1,520,665.00	0.00
		Total Exp	enses:	12,294,357.59	11,577,953.10	9,740,000.00	1,710,153.10	4,010,902.66	5,721,055.76	-6,437,460.25
		20D	Total:	12,294,357.59	11,577,953.10	9,740,000.00	1,710,153.10	4,010,902.66	5,721,055.76	-6,437,460.25
	PIONEER WWPS	REPLACEMENT CA	P EX		WASTEWATER	Active				
	Expenses					Date Range	Beginning		Ending	Budget
	Account Key	Account Name		Encumbrances	Total Budget	Budget	Balance	Total Activity	Balance	Remaining
	20ECONSTMGT	CONSTRUCTION MANAGE	MENT	0.00	170,000.00	170,000.00	57,912.84	59,741.40	117,654.24	52,345.76

Project Number	Project Name	Group		Project Type	Status				
	20ECONSTRUCTION	CONSTRUCTION	0.00	3,742,731.12	1,020,000.00	2,664,818.28	549,341.84	3,214,160.12	528,571.00
		Total Expenses:	0.00	3,912,731.12	1,190,000.00	2,722,731.12	609,083.24	3,331,814.36	580,916.76
		20E Total:	0.00	3,912,731.12	1,190,000.00	2,722,731.12	609,083.24	3,331,814.36	580,916.76
20G	BUILDING BAD	DITION & REMODEL CAP EX		FACILITIES	Active				
200	Expenses			The left leg	Date Range	Beginning		Ending	Budget
	Account Key	Account Name	Encumbrances	Total Budget	Budget	Balance	Total Activity	Balance	Remaining
	20GCONSTMGT	CONSTRUCTION MANAGEMENT	0.00	33,923.04	33,923.04	19,655.96	14,267.08	33,923.04	0.00
	20GCONSTRUCTION	CONSTRUCTION	0.00	865,728.83	-19,655.96	709,468.22	0.00	709,468.22	156,260.61
	20GFURNITURE	OFFICE FURNITURE	0.00	0.00	0.00	111,106.94	0.00	111,106.94	-111,106.94
	20GFURNITURE.CO1	OFFICE FURNITURE CHANGE O	0.00	0.00	0.00	9,797.99	0.00	9,797.99	-9,797.99
	20GFURNITURE.CO2	OFFICE FURNITURE CHANGE O	0.00	0.00	0.00	0.00	8,854.58	8,854.58	-8,854.58
	20GINTERNAL	GHID INTERNAL	0.00	0.00	0.00	13,910.87	0.00	13,910.87	-13,910.87
	20GITEQUIPMENT	IT EQUIPMENT - COMPUTERS,	0.00	0.00	0.00	21,444.81	6,347.70	27,792.51	-27,792.51
		Total Expenses:	0.00	899,651.87	14,267.08	885,384.79	29,469.36	914,854.15	-15,202.28
		20G Total:	0.00	899,651.87	14,267.08	885,384.79	29,469.36	914,854.15	-15,202.28
201	REDWOOD RO	AD WATERLINE PROJECT CAP EX		WATER	Active				
	Expenses				Date Range	Beginning		Ending	Budget
	Account Key	Account Name	Encumbrances	Total Budget	Budget	Balance	Total Activity	Balance	Remaining
	20ICONSTMGMT	REDWOOD RD WATER CONST	128,590.75	442,860.00	442,860.00	0.00	8,652.25	8,652.25	305,617.00
	20ICONSTRUCTION	REDWOOD RD WATERLINE CO	10,853,165.00	7,500,000.00	7,500,000.00	0.00	776,880.00	776,880.00	-4,130,045.00
	20IDESIGN	DESIGN	0.00	515,840.41	280,000.00	39,682.04	23,672.75	63,354.79	452,485.62
	20IINSPECTION	REDWOOD RD WATER SUPPLE	81,520.00	82,140.00	0.00	0.00	620.00	620.00	0.00
	20IPI	REDWOOD RD PUBLIC INVOLV	49,334.45	30,000.00	30,000.00	0.00	0.00	0.00	-19,334.45
		Total Expenses:	11,112,610.20	8,570,840.41	8,252,860.00	39,682.04	809,825.00	849,507.04	-3,391,276.83
		20I Total:	11,112,610.20	8,570,840.41	8,252,860.00	39,682.04	809,825.00	849,507.04	-3,391,276.83
<u>21F</u>	SCADA MASTE	R PLAN CAP EX		FACILITIES	Active				
	Expenses				Date Range	Beginning		Ending	Budget
	Account Key	Account Name	Encumbrances	Total Budget	Budget	Balance	Total Activity	Balance	Remaining
	21FCONTRACT	CONTRACT	22,860.00	406,261.75	255,000.00	150,601.75	22,140.00	172,741.75	210,660.00
	21FWIN911	WIN911 SOFTWARE	0.00	0.00	0.00	660.00	0.00	660.00	-660.00
		Total Expenses:	22,860.00	406,261.75	255,000.00	151,261.75	22,140.00	173,401.75	210,000.00
		21F Total:	22,860.00	406,261.75	255,000.00	151,261.75	22,140.00	173,401.75	210,000.00
<u>211</u>	RGWTP INTERC	CEPTOR VAULT MODIFI CAP EX		WASTEWATER	Active				
	Expenses				Date Range	Beginning		Ending	Budget
	Account Key	Account Name	Encumbrances	Total Budget	Budget	Balance	Total Activity	Balance	Remaining
	21ICONSTMGMT	CONSTRUCTION MANAGEMENT	0.00	3,000.00	3,000.00	0.00	1,311.10	1,311.10	1,688.90
	21ICONSTRUCTION	CONSTRUCTION	0.00	269,341.00	136,000.00	133,341.00	2,390.00	135,731.00	133,610.00
		Total Expenses:	0.00	272,341.00	139,000.00	133,341.00	3,701.10	137,042.10	135,298.90

Project Number	Project Name	Group		Project Type	Status				
		21I Total:	0.00	272,341.00	139,000.00	133,341.00	3,701.10	137,042.10	135,298.90
<u>21J</u>	HEADQUARTERS	S LANDSCAPING PHASE CAP EX		FACILITIES	Active				
	Expenses				Date Range	Beginning		Ending	Budget
	Account Key	Account Name	Encumbrances	Total Budget	Budget	Balance	Total Activity	Balance	Remaining
	21JCHANGEORDERS	CHANGE ORDERS	0.00	0.00	0.00	22,763.40	0.00	22,763.40	-22,763.40
	21JCONSTMGMT	CONSTRUCTION ADMINISTRAT	0.00	0.00	0.00	38,982.60	2,492.15	41,474.75	-41,474.75
	21JCONSTMGMTAMDMTS	CONSTRUCTION MANAGEMEN	0.00	3,000.00	3,000.00	0.00	2,857.33	2,857.33	142.67
	21JCONSTRUCTION	CONSTRUCTION	0.00	798,321.24	72,000.00	653,573.62	0.00	653,573.62	144,747.62
	21JDESIGNCONTRACT	LANDSCAPE DESIGN CONTRACT	0.00	0.00	0.00	9,482.80	0.00	9,482.80	-9,482.80
	21JGHIDIMPROVEMENTS	GHID IMPROVEMENTS	0.00	0.00	0.00	1,518.82	0.00	1,518.82	-1,518.82
		Total Expenses:	0.00	801,321.24	75,000.00	726,321.24	5,349.48	731,670.72	69,650.52
		21J Total:	0.00	801,321.24	75,000.00	726,321.24	5,349.48	731,670.72	69,650.52
<u>22C</u>	LAKE PARK & M	ERRY LANE SUBDIVISI CAP EX		WATER	Active				
	Expenses				Date Range	Beginning		Ending	Budget
	Account Key	Account Name	Encumbrances	Total Budget	Budget	Balance	Total Activity	Balance	Remaining
	22CCHANGEORDER	CHANGE ORDERS	0.00	311,681.61	311,681.61	205,349.85	106,043.68	311,393.53	288.08
	22CCONSTMGMT	CONSTRUCTION MANAGEMENT	0.00	77,653.75	20,000.00	12,895.00	7,843.75	20,738.75	56,915.00
	22CCONSTRUCTION	CONSTRUCTION	0.00	2,039,635.52	1,196,000.00	638,285.67	684,651.19	1,322,936.86	716,698.66
	22CDESIGN	DESIGN	0.00	0.00	0.00	15,288.75	0.00	15,288.75	-15,288.75
	<u>22CPI</u>	PUBLIC INVOLVEMENT	0.00	22,000.00	10,000.00	12,000.00	0.00	12,000.00	10,000.00
		Total Expenses:	0.00	2,450,970.88	1,537,681.61	883,819.27	798,538.62	1,682,357.89	768,612.99
		22C Total:	0.00	2,450,970.88	1,537,681.61	883,819.27	798,538.62	1,682,357.89	768,612.99
<u>22D</u>	4100 SOUTH & 4	4700 SOUTH WATERLI CAP EX		WATER	Active				
	Expenses				Date Range	Beginning		Ending	Budget
	Account Key	Account Name	Encumbrances	Total Budget	Budget	Balance	Total Activity	Balance	Remaining
	22DCONST	22D CONTRUCTION CONTRACT	1,289,041.99	3,239,189.72	3,239,189.72	0.00	1,292,994.85	1,292,994.85	657,152.88
	22DCONSTAMENDMENTS	22D CONSTRUCTION AMENDM	2,757.25	0.00	0.00	0.00	1,542.75	1,542.75	-4,300.00
	22DCONSTMGMT	22D CONSTRUCTION ADMINIS	19,583.97	105,053.25	40,000.00	2,932.00	15,684.03	18,616.03	66,853.25
	22DDESIGNAMENDMENTS		0.00	0.00	0.00	3,796.50	0.00	3,796.50	-3,796.50
	22DDESIGNCONTRACT	22D ENGINEERING DESIGN CO	0.00	0.00	0.00	58,324.75	0.00	58,324.75	-58,324.75
	<u>22DPI</u>	22D Public Involvement	9,773.21	80,000.00	80,000.00	0.00	16,670.73	16,670.73	53,556.06
		Total Expenses:	1,321,156.42	3,424,242.97	3,359,189.72	65,053.25	1,326,892.36	1,391,945.61	711,140.94
		22D Total:	1,321,156.42	3,424,242.97	3,359,189.72	65,053.25	1,326,892.36	1,391,945.61	711,140.94
<u>22E</u>	WATER IN-HOU	SE PROJECTS CAP EX		WATER	Suspended				
	Expenses				Date Range	Beginning		Ending	Budget
	Account Key	Account Name	Encumbrances	Total Budget	Budget	Balance	Total Activity	Balance	Remaining
	22EMATERIALS	IN HOUSE CAPITAL PROJECTS	0.00	494,575.99	120,875.00	370,295.89	120,875.00	491,170.89	3,405.10
		Total Expenses:	0.00	494,575.99	120,875.00	370,295.89	120,875.00	491,170.89	3,405.10

Project Number	Project Name	e Group		Project Type	Status				
		22E Total:	0.00	494,575.99	120,875.00	370,295.89	120,875.00	491,170.89	3,405.10
<u>22F</u>	RIDGELAND F	PUMP STATION REPLAC CAP EX		WATER	Active				
	Expenses				Date Range	Beginning		Ending	Budget
	Account Key	Account Name	Encumbrances	Total Budget	Budget	Balance	Total Activity	Balance	Remaining
	22FCONSTMGMT	CONSTRUCTION MANAGEMENT	142,711.22	151,243.00	151,243.00	0.00	8,531.78	8,531.78	0.00
	22FCONSTR	CONSTRUCTION	0.00	1,956,887.00	1,956,887.00	0.00	0.00	0.00	1,956,887.00
	22FDESIGN	Design Contract for JUB Engine	0.00	465,707.17	341,870.00	123,837.17	194,901.17	318,738.34	146,968.83
	22FPERMITS	22F WVC PERMIT FEES	0.00	0.00	0.00	0.00	0.00	0.00	0.00
		Total Expenses:	142,711.22	2,573,837.17	2,450,000.00	123,837.17	203,432.95	327,270.12	2,103,855.83
		22F Total:	142,711.22	2,573,837.17	2,450,000.00	123,837.17	203,432.95	327,270.12	2,103,855.83
<u>22G</u>	WEST LAKE P	UMP 1 REPLACEMENT CAP EX		WASTEWATER	Active				
	Expenses				Date Range	Beginning		Ending	Budget
	Account Key	Account Name	Encumbrances	Total Budget	Budget	Balance	Total Activity	Balance	Remaining
	22GCONSTRUCTION	CONSTRUCTION	0.00	30,241.67	30,241.67	0.00	30,241.67	30,241.67	0.00
		Total Expenses:	0.00	30,241.67	30,241.67	0.00	30,241.67	30,241.67	0.00
		22G Total:	0.00	30,241.67	30,241.67	0.00	30,241.67	30,241.67	0.00
<u>22H</u>	WATER INNO	VATION & METER TESTI CAP EX		FACILITIES	Active				
	Expenses				Date Range	Beginning		Ending	Budget
	Account Key	Account Name	Encumbrances	Total Budget	Budget	Balance	Total Activity	Balance	Remaining
	22HCONSTRUCTION	CONSTRUCTION	0.00	139,015.87	133,500.00	5,515.87	133,363.79	138,879.66	136.21
		Total Expenses:	0.00	139,015.87	133,500.00	5,515.87	133,363.79	138,879.66	136.21
		22H Total:	0.00	139,015.87	133,500.00	5,515.87	133,363.79	138,879.66	136.21
<u>221</u>	WELL NO. 8 F	REPAIRS & UPGRADES CAP EX		WATER	Active				
	Expenses				Date Range	Beginning		Ending	Budget
	Account Key	Account Name	Encumbrances	Total Budget	Budget	Balance	Total Activity	Balance	Remaining
	22ICONSTCO1	22I CONSTRUCTION CHANGE O	0.00	35,000.00	35,000.00	0.00	34,489.00	34,489.00	511.00
	22ICONSTRUCTION	CONSTRUCTION	0.00	135,000.00	135,000.00	0.00	132,420.00	132,420.00	2,580.00
		Total Expenses:	0.00	170,000.00	170,000.00	0.00	166,909.00	166,909.00	3,091.00
		22I Total:	0.00	170,000.00	170,000.00	0.00	166,909.00	166,909.00	3,091.00
<u>23A</u>	2023 SEWER	LINING AND REHABILITA CAP EX		WASTEWATER	Active				
	Expenses				Date Range	Beginning		Ending	Budget
	Account Key	Account Name	Encumbrances	Total Budget	Budget	Balance	Total Activity	Balance	Remaining
	23ACONSTR	CONSTRUCTION	0.00	765,587.00	765,587.00	0.00	765,587.00	765,587.00	0.00
		Total Expenses:	0.00	765,587.00	765,587.00	0.00	765,587.00	765,587.00	0.00
		23A Total:	0.00	765,587.00	765,587.00	0.00	765,587.00	765,587.00	0.00
<u>23B</u>	HEADQUART	ERS LANDSCAPING PHASE CAP EX		FACILITIES	Active				

Project Number	Project Name	Group		Project Type	Status				
	Expenses				Date Range	Beginning		Ending	Budget
	Account Key	Account Name	Encumbrances	Total Budget	Budget	Balance	Total Activity	Balance	Remaining
	23BCONSTMGMT	CONSTRUCTION MANAGMENT	0.00	15,000.00	15,000.00	0.00	0.00	0.00	15,000.00
	23BCONSTR	CONSTRUCTION	0.00	126,000.00	126,000.00	0.00	0.00	0.00	126,000.00
	23BDESIGN	23B Design Contract	6,666.37	10,000.00	10,000.00	0.00	16,533.63	16,533.63	-13,200.00
		Total Expenses:	6,666.37	151,000.00	151,000.00	0.00	16,533.63	16,533.63	127,800.00
		23B Total:	6,666.37	151,000.00	151,000.00	0.00	16,533.63	16,533.63	127,800.00
<u>23C</u>	WELL NO. 1 CI	HLORINATOR CAP EX		WATER	Active				
	Expenses				Date Range	Beginning		Ending	Budget
	Account Key	Account Name	Encumbrances	Total Budget	Budget	Balance	Total Activity	Balance	Remaining
	23C Design	23C Design	8,213.00	0.00	0.00	0.00	22,487.00	22,487.00	-30,700.00
	23CCONST	CONSTRUCTION	0.00	275,000.00	275,000.00	0.00	0.00	0.00	275,000.00
	23CCONSTMGMT	23C Construction Management	13,429.00	0.00	0.00	0.00	3,171.00	3,171.00	-16,600.00
		Total Expenses:	21,642.00	275,000.00	275,000.00	0.00	25,658.00	25,658.00	227,700.00
		23C Total:	21,642.00	275,000.00	275,000.00	0.00	25,658.00	25,658.00	227,700.00
<u>23E</u>	BUILDINGS A8	C UPGRADES AND MOD CAP EX		FACILITIES	Active				
	Expenses				Date Range	Beginning		Ending	Budget
	Account Key	Account Name	Encumbrances	Total Budget	Budget	Balance	Total Activity	Balance	Remaining
	23EBUILDINGACM	BUILDING A CONSTRUCTION	2,538.93	2,538.93	2,538.93	0.00	0.00	0.00	0.00
	23EBUILDINGACONST	BUILDING A CONSTRUCTION	0.00	111,592.64	111,592.64	0.00	0.00	0.00	111,592.64
	23EBUILDINGADESIGN	BUILDING A DESIGN	8,473.43	8,473.43	8,473.43	0.00	0.00	0.00	0.00
	23EBUILDINGAPROG	BUILDING A 2ND FLOOR PROG	0.00	595.00	595.00	0.00	595.00	595.00	0.00
	23EBUILDINGBCM	BUILDING B CONSTRUCTION	794.73	794.73	794.73	0.00	0.00	0.00	0.00
	23EBUILDINGBDESIGN	BUILDING B DESIGN	5,167.53	5,167.53	5,167.53	0.00	0.00	0.00	0.00
	23EBUILDINGCCM	BUILDING C CONSTRUCTION M	3,120.34	3,120.34	3,120.34	0.00	0.00	0.00	0.00
	23EBUILDINGCDESIGN	BUILDING C DESIGN	9,755.04	9,755.04	9,755.04	0.00	0.00	0.00	0.00
	23EBULDINGCCONST	BUILDING C CONSTRUCTION	0.00	216,895.28	216,895.28	0.00	14,884.00	14,884.00	202,011.28
	23EREROOFCM	BUILDING A REROOF CONSTRU	3,360.00	3,360.00	3,360.00	0.00	0.00	0.00	0.00
	23EREROOFDESIGN	BUILDING A REROOF DESIGN	0.00	13,440.00	13,440.00	0.00	12,614.80	12,614.80	825.20
		Total Expenses:	33,210.00	375,732.92	375,732.92	0.00	28,093.80	28,093.80	314,429.12
		23E Total:	33,210.00	375,732.92	375,732.92	0.00	28,093.80	28,093.80	314,429.12
23EASTREC	EAST REC CAT	HOTIC PROTECTION & CAP EX		WASTEWATER	Future				
	Expenses				Date Range	Beginning		Ending	Budget
	Account Key	Account Name	Encumbrances	Total Budget	Budget	Balance	Total Activity	Balance	Remaining
	23EASTREC	CONSTRUCTION	0.00	190,000.00	190,000.00	0.00	0.00	0.00	190,000.00
		Total Expenses:	0.00	190,000.00	190,000.00	0.00	0.00	0.00	190,000.00
		23EASTREC Total:	0.00	190,000.00	190,000.00	0.00	0.00	0.00	190,000.00
<u>23G</u>	CHESTERFIELD	& WARNER EXHAUST CAP EX		WASTEWATER	Active				

Project Number	Project Name	e Group		Project Type	Status				
	Expenses				Date Range	Beginning		Ending	Budget
	Account Key	Account Name	Encumbrances	Total Budget	Budget	Balance	Total Activity	Balance	Remaining
	23CHESTER	CONSTRUCTION	0.00	188,800.00	188,800.00	0.00	0.00	0.00	188,800.00
	23G Design	23G Design	10,748.50	11,200.00	11,200.00	0.00	451.50	451.50	0.00
		Total Expenses:	10,748.50	200,000.00	200,000.00	0.00	451.50	451.50	188,800.00
		23G Total:	10,748.50	200,000.00	200,000.00	0.00	451.50	451.50	188,800.00
<u>23H</u>	2023 HYDRAI	NT PURCHASE CAP EX		WATER	Active				
	Expenses				Date Range	Beginning		Ending	Budget
	Account Key	Account Name	Encumbrances	Total Budget	Budget	Balance	Total Activity	Balance	Remaining
	23HFIREHYDRANTS	Fire Hydrant Replacements	0.00	300,000.00	300,000.00	0.00	284,251.10	284,251.10	15,748.90
		Total Expenses:	0.00	300,000.00	300,000.00	0.00	284,251.10	284,251.10	15,748.90
		23H Total:	0.00	300,000.00	300,000.00	0.00	284,251.10	284,251.10	15,748.90
<u>231</u>	ANDERSON V	NTP CAP EX		WATER	Active				
	Expenses				Date Range	Beginning		Ending	Budget
	Account Key	Account Name	Encumbrances	Total Budget	Budget	Balance	Total Activity	Balance	Remaining
	23I Scoping Anderson W	ate Anderson WTP Scoping Update	5,930.00	15,000.00	15,000.00	0.00	9,070.00	9,070.00	0.00
		Total Expenses:	5,930.00	15,000.00	15,000.00	0.00	9,070.00	9,070.00	0.00
		23I Total:	5,930.00	15,000.00	15,000.00	0.00	9,070.00	9,070.00	0.00
23INSTRUMENTAT	ION INSTRUMENT	TATION EQUIPMENT UP CAP EX		FACILITIES	Future				
	Expenses				Date Range	Beginning		Ending	Budget
	Account Key	Account Name	Encumbrances	Total Budget	Budget	Balance	Total Activity	Balance	Remaining
	23INSTRUMENTATION	INSTRUMENTATION	0.00	85,000.00	85,000.00	0.00	0.00	0.00	85,000.00
		Total Expenses:	0.00	85,000.00	85,000.00	0.00	0.00	0.00	85,000.00
		23INSTRUMENTATION Total:	0.00	85,000.00	85,000.00	0.00	0.00	0.00	85,000.00
<u>23J</u>	IN-HOUSE W	ATERLINE PROJECTS CAP EX		WATER	Active				
	Expenses				Date Range	Beginning		Ending	Budget
	Account Key	Account Name	Encumbrances	Total Budget	Budget	Balance	Total Activity	Balance	Remaining
	23JMATERIALS	MATERIALS FOR IN-HOUSE WA	0.00	600,000.00	600,000.00	0.00	19,453.00	19,453.00	580,547.00
		Total Expenses:	0.00	600,000.00	600,000.00	0.00	19,453.00	19,453.00	580,547.00
		23J Total:	0.00	600,000.00	600,000.00	0.00	19,453.00	19,453.00	580,547.00
<u>23K</u>	LARGE METE	R VAULT REPLUMBS CAP EX		WATER	Active				
	Expenses				Date Range	Beginning		Ending	Budget
	Account Key	Account Name	Encumbrances	Total Budget	Budget	Balance	Total Activity	Balance	Remaining
	23KMATERIALS	MATERIALS FOR IN-HOUSE ME	0.00	30,000.00	30,000.00	0.00	0.00	0.00	30,000.00
		Total Expenses:	0.00	30,000.00	30,000.00	0.00	0.00	0.00	30,000.00
		23K Total:	0.00	30,000.00	30,000.00	0.00	0.00	0.00	30,000.00

Project Number 23LANCER	Project Name LANCER WAY	Group /2700 WEST UPGRADES CAP EX		Project Type WASTEWATER	Status Future				
	Expenses Account Key	Account Name	Encumbrances	Total Budget	Date Range Budget	Beginning Balance	Total Activity	Ending Balance	Budget Remaining
	23LANCER	CONSTRUCTION	0.00	60,000.00	60,000.00	0.00	0.00	0.00	60,000.00
	<u></u>	Total Expenses:	0.00	60,000.00	60,000.00	0.00	0.00	0.00	60,000.00
		23LANCER Total:	0.00	60,000.00	60,000.00	0.00	0.00	0.00	60,000.00
<u>23LVM</u>	2023 LARGE V	ALUT METER REPLACE CAP EX		WATER	Future				
	Expenses				Date Range	Beginning		Ending	Budget
	Account Key	Account Name	Encumbrances	Total Budget	Budget	Balance	Total Activity	Balance	Remaining
	LVMCONSTR	LVMCONSTR	0.00	625,000.00	625,000.00	0.00	0.00	0.00	625,000.00
	LVMOTHER	LVMOTHER	0.00	50,000.00	50,000.00	0.00	0.00	0.00	50,000.00
		Total Expenses:	0.00	675,000.00	675,000.00	0.00	0.00	0.00	675,000.00
		23LVM Total:	0.00	675,000.00	675,000.00	0.00	0.00	0.00	675,000.00
<u>23M</u>	2023 CHANNE	EL GRINDERS CAP EX		WASTEWATER	Active				
	Expenses				Date Range	Beginning		Ending	Budget
	Account Key	Account Name	Encumbrances	Total Budget	Budget	Balance	Total Activity	Balance	Remaining
	23M 3 replacement chan	ne 2023 CHANNEL GRINDERS	0.00	125,000.00	125,000.00	0.00	112,318.09	112,318.09	12,681.91
		Total Expenses:	0.00	125,000.00	125,000.00	0.00	112,318.09	112,318.09	12,681.91
		23M Total:	0.00	125,000.00	125,000.00	0.00	112,318.09	112,318.09	12,681.91
<u>23N</u>	PARKWAY WA	ATERLINE REPLACEMENT CAP EX		WATER	Active				
	Expenses				Date Range	Beginning		Ending	Budget
	Account Key	Account Name	Encumbrances	Total Budget	Budget	Balance	Total Activity	Balance	Remaining
	23NCONSTRUCTION	PARKWAY WATERLINE REPLAC	0.00	145,065.00	145,065.00	0.00	143,158.00	143,158.00	1,907.00
		Total Expenses:	0.00	145,065.00	145,065.00	0.00	143,158.00	143,158.00	1,907.00
		23N Total:	0.00	145,065.00	145,065.00	0.00	143,158.00	143,158.00	1,907.00
<u>23P</u>	HQ ALARM SY	/STEM REPLACEMENT/U CAP EX		FACILITIES	Active				
	Expenses				Date Range	Beginning		Ending	Budget
	Account Key	Account Name	Encumbrances	Total Budget	Budget	Balance	Total Activity	Balance	Remaining
	23PCONSTRUCTION	CONSTRUCTION	0.00	65,000.00	65,000.00	0.00	19,447.83	19,447.83	45,552.17
		Total Expenses:	0.00	65,000.00	65,000.00	0.00	19,447.83	19,447.83	45,552.17
		23P Total:	0.00	65,000.00	65,000.00	0.00	19,447.83	19,447.83	45,552.17
23PRVVAULT	PRV VAULT EL	LECTRICAL UPGRADES CAP EX		FACILITIES	Future				
	Expenses				Date Range	Beginning		Ending	Budget
	Account Key	Account Name	Encumbrances	Total Budget	Budget	Balance	Total Activity	Balance	Remaining
	23PRVVAULT	PRV VAULT ELECTRICAL	0.00	110,000.00	110,000.00	0.00	0.00	0.00	110,000.00
		Total Expenses:	0.00	110,000.00	110,000.00	0.00	0.00	0.00	110,000.00

Project Number	Project Name	Group		Project Type	Status				
		23PRVVAULT Total:	0.00	110,000.00	110,000.00	0.00	0.00	0.00	110,000.00
23PVLAND	PLEASANT VAL	LEY LIFTS STATION PRO CAP EX		WASTEWATER	Future				
	Expenses				Date Range	Beginning		Ending	Budget
	Account Key	Account Name	Encumbrances	Total Budget	Budget	Balance	Total Activity	Balance	Remaining
	23PVLAND	LAND PURCHASE	0.00	250,000.00	250,000.00	0.00	0.00	0.00	250,000.00
		Total Expenses:	0.00	250,000.00	250,000.00	0.00	0.00	0.00	250,000.00
		23PVLAND Total:	0.00	250,000.00	250,000.00	0.00	0.00	0.00	250,000.00
23PVMETER	PLEASANT VAL	LEY METER REPLACEM CAP EX		FACILITIES	Future				
	Expenses				Date Range	Beginning		Ending	Budget
	Account Key	Account Name	Encumbrances	Total Budget	Budget	Balance	Total Activity	Balance	Remaining
	23PVMETER	PLEASANT VALLEY METER REPL	0.00	35,000.00	35,000.00	0.00	0.00	0.00	35,000.00
		Total Expenses:	0.00	35,000.00	35,000.00	0.00	0.00	0.00	35,000.00
		23PVMETER Total:	0.00	35,000.00	35,000.00	0.00	0.00	0.00	35,000.00
<u>23R</u>	SEWER TV INSP	PECTION SOFTWARE CAP EX		WASTEWATER	Active				
	Expenses				Date Range	Beginning		Ending	Budget
	Account Key	Account Name	Encumbrances	Total Budget	Budget	Balance	Total Activity	Balance	Remaining
	23RCCTVSOFTWARE	CCTV SOFTWARE	0.00	0.00	0.00	0.00	23,587.50	23,587.50	-23,587.50
		Total Expenses:	0.00	0.00	0.00	0.00	23,587.50	23,587.50	-23,587.50
		23R Total:	0.00	0.00	0.00	0.00	23,587.50	23,587.50	-23,587.50
23WELL12	WELL NO. 12 R	ESERVOIR CAP EX		WATER	Future				
	Expenses				Date Range	Beginning		Ending	Budget
	Account Key	Account Name	Encumbrances	Total Budget	Budget	Balance	Total Activity	Balance	Remaining
	23WELL12CONST	CONSTRUCTION	0.00	850,000.00	850,000.00	0.00	0.00	0.00	850,000.00
	23WELL12CONSTMGMT	CONSTRUCTION MANAGEMENT	0.00	15,000.00	15,000.00	0.00	0.00	0.00	15,000.00
	23WELL12DESIGN	DESIGN	0.00	50,000.00	50,000.00	0.00	0.00	0.00	50,000.00
		Total Expenses:	0.00	915,000.00	915,000.00	0.00	0.00	0.00	915,000.00
		23WELL12 Total:	0.00	915,000.00	915,000.00	0.00	0.00	0.00	915,000.00
<u>23WVC</u>	2023 WEST VA	LLEY CITY - OVERLAY & CAP EX		WATER	Future				
	Expenses				Date Range	Beginning		Ending	Budget
	Account Key	Account Name	Encumbrances	Total Budget	Budget	Balance	Total Activity	Balance	Remaining
	<u>WVCCONSTR</u>	WVCCONSTR	0.00	250,000.00	250,000.00	0.00	0.00	0.00	250,000.00
		Total Expenses:	0.00	250,000.00	250,000.00	0.00	0.00	0.00	250,000.00
		23WVC Total:	0.00	250,000.00	250,000.00	0.00	0.00	0.00	250,000.00

		Pro	ject Summary	Date Range	Beginning		Ending	Budget
Project Number	Project Name	Encumbrances	Total Budget	Budget	Balance	Total Activity	Balance	Remaining
<u>20A</u>	REDWOOD ROAD SEWERLINE PROJECT	894,911.50	7,415,985.90	7,390,000.00	108,265.48	23,105.00	131,370.48	6,389,703.92
<u>20B</u>	RUSHTON WATER TREATMENT PLANT	0.00	10,151,625.19	3,397,000.00	6,754,625.19	2,106,929.30	8,861,554.49	1,290,070.70
<u>20D</u>	KENT PUMP STATION REPLACEMENT	12,294,357.59	11,577,953.10	9,740,000.00	1,710,153.10	4,010,902.66	5,721,055.76	-6,437,460.25
<u>20E</u>	PIONEER WWPS REPLACEMENT	0.00	3,912,731.12	1,190,000.00	2,722,731.12	609,083.24	3,331,814.36	580,916.76
<u>20G</u>	BUILDING B ADDITION & REMODEL	0.00	899,651.87	14,267.08	885,384.79	29,469.36	914,854.15	-15,202.28
<u>201</u>	REDWOOD ROAD WATERLINE PROJECT	11,112,610.20	8,570,840.41	8,252,860.00	39,682.04	809,825.00	849,507.04	-3,391,276.83
<u>21F</u>	SCADA MASTER PLAN	22,860.00	406,261.75	255,000.00	151,261.75	22,140.00	173,401.75	210,000.00
<u>211</u>	RGWTP INTERCEPTOR VAULT MODIFI	0.00	272,341.00	139,000.00	133,341.00	3,701.10	137,042.10	135,298.90
<u>21J</u>	HEADQUARTERS LANDSCAPING PHASE	0.00	801,321.24	75,000.00	726,321.24	5,349.48	731,670.72	69,650.52
<u>22C</u>	LAKE PARK & MERRY LANE SUBDIVISI	0.00	2,450,970.88	1,537,681.61	883,819.27	798,538.62	1,682,357.89	768,612.99
<u>22D</u>	4100 SOUTH & 4700 SOUTH WATERLI	1,321,156.42	3,424,242.97	3,359,189.72	65,053.25	1,326,892.36	1,391,945.61	711,140.94
<u>22E</u>	WATER IN-HOUSE PROJECTS	0.00	494,575.99	120,875.00	370,295.89	120,875.00	491,170.89	3,405.10
<u>22F</u>	RIDGELAND PUMP STATION REPLAC	142,711.22	2,573,837.17	2,450,000.00	123,837.17	203,432.95	327,270.12	2,103,855.83
<u>22G</u>	WEST LAKE PUMP 1 REPLACEMENT	0.00	30,241.67	30,241.67	0.00	30,241.67	30,241.67	0.00
<u>22H</u>	WATER INNOVATION & METER TESTI	0.00	139,015.87	133,500.00	5,515.87	133,363.79	138,879.66	136.21
<u>221</u>	WELL NO. 8 REPAIRS & UPGRADES	0.00	170,000.00	170,000.00	0.00	166,909.00	166,909.00	3,091.00
<u>23A</u>	2023 SEWER LINING AND REHABILITA	0.00	765,587.00	765,587.00	0.00	765,587.00	765,587.00	0.00
<u>23B</u>	HEADQUARTERS LANDSCAPING PHASE	6,666.37	151,000.00	151,000.00	0.00	16,533.63	16,533.63	127,800.00
<u>23C</u>	WELL NO. 1 CHLORINATOR	21,642.00	275,000.00	275,000.00	0.00	25,658.00	25,658.00	227,700.00
<u>23E</u>	BUILDINGS A&C UPGRADES AND MOD	33,210.00	375,732.92	375,732.92	0.00	28,093.80	28,093.80	314,429.12
23EASTREC	EAST REC CATHOTIC PROTECTION &	0.00	190,000.00	190,000.00	0.00	0.00	0.00	190,000.00
<u>23G</u>	CHESTERFIELD & WARNER EXHAUST	10,748.50	200,000.00	200,000.00	0.00	451.50	451.50	188,800.00
<u>23H</u>	2023 HYDRANT PURCHASE	0.00	300,000.00	300,000.00	0.00	284,251.10	284,251.10	15,748.90
<u>231</u>	ANDERSON WTP	5,930.00	15,000.00	15,000.00	0.00	9,070.00	9,070.00	0.00
23INSTRUMENTATION	INSTRUMENTATION EQUIPMENT UP	0.00	85,000.00	85,000.00	0.00	0.00	0.00	85,000.00
<u>23J</u>	IN-HOUSE WATERLINE PROJECTS	0.00	600,000.00	600,000.00	0.00	19,453.00	19,453.00	580,547.00
<u>23K</u>	LARGE METER VAULT REPLUMBS	0.00	30,000.00	30,000.00	0.00	0.00	0.00	30,000.00
23LANCER	LANCER WAY/2700 WEST UPGRADES	0.00	60,000.00	60,000.00	0.00	0.00	0.00	60,000.00
<u>23LVM</u>	2023 LARGE VALUT METER REPLACE	0.00	675,000.00	675,000.00	0.00	0.00	0.00	675,000.00
<u>23M</u>	2023 CHANNEL GRINDERS	0.00	125,000.00	125,000.00	0.00	112,318.09	112,318.09	12,681.91
<u>23N</u>	PARKWAY WATERLINE REPLACEMENT	0.00	145,065.00	145,065.00	0.00	143,158.00	143,158.00	1,907.00
<u>23P</u>	HQ ALARM SYSTEM REPLACEMENT/U	0.00	65,000.00	65,000.00	0.00	19,447.83	19,447.83	45,552.17
23PRVVAULT	PRV VAULT ELECTRICAL UPGRADES	0.00	110,000.00	110,000.00	0.00	0.00	0.00	110,000.00
23PVLAND	PLEASANT VALLEY LIFTS STATION PRO	0.00	250,000.00	250,000.00	0.00	0.00	0.00	250,000.00
23PVMETER	PLEASANT VALLEY METER REPLACEM	0.00	35,000.00	35,000.00	0.00	0.00	0.00	35,000.00
<u>23R</u>	SEWER TV INSPECTION SOFTWARE	0.00	0.00	0.00	0.00	23,587.50	23,587.50	-23,587.50
23WELL12	WELL NO. 12 RESERVOIR	0.00	915,000.00	915,000.00	0.00	0.00	0.00	915,000.00
<u>23WVC</u>	2023 WEST VALLEY CITY - OVERLAY &	0.00	250,000.00	250,000.00	0.00	0.00	0.00	250,000.00
	Report Total:	25,866,803.80	58,908,981.05	43,872,000.00	14,680,287.16	11,848,367.98	26,528,655.14	6,513,522.11

		Gro	up Summary					
			· · · · · /	Date Range	Beginning		Ending	Budget
Group		Encumbrances	Total Budget	Budget	Balance	Total Activity	Balance	Remaining
CAP EX		25,866,803.80	58,908,981.05	43,872,000.00	14,680,287.16	11,848,367.98	26,528,655.14	6,513,522.11
	Report Total:	25,866,803.80	58,908,981.05	43,872,000.00	14,680,287.16	11,848,367.98	26,528,655.14	6,513,522.11
		Tvi	pe Summary					
		/		Date Range	Beginning		Ending	Budget
Group		Encumbrances	Total Budget	Budget	Balance	Total Activity	Balance	Remaining
FACILITIES		62,736.37	3,067,983.65	1,299,500.00	1,768,483.65	254,397.89	2,022,881.54	982,365.74
WASTEWATER		905,660.00	13,221,886.69	10,339,828.67	2,964,337.60	1,568,075.10	4,532,412.70	7,783,813.99
WATER	_	24,898,407.43	42,619,110.71	32,232,671.33	9,947,465.91	10,025,894.99	19,973,360.90	-2,252,657.62
	Report Total:	25,866,803.80	58,908,981.05	43,872,000.00	14,680,287.16	11,848,367.98	26,528,655.14	6,513,522.11

Note: Project totals do not include work completed prior to mid-2022 due to the

changeover to Incode 10.

ENGINEERING DEPARTMENT UPDATE



OPERATIONS REPORT

August 2023 Board Meeting



Operations Summary

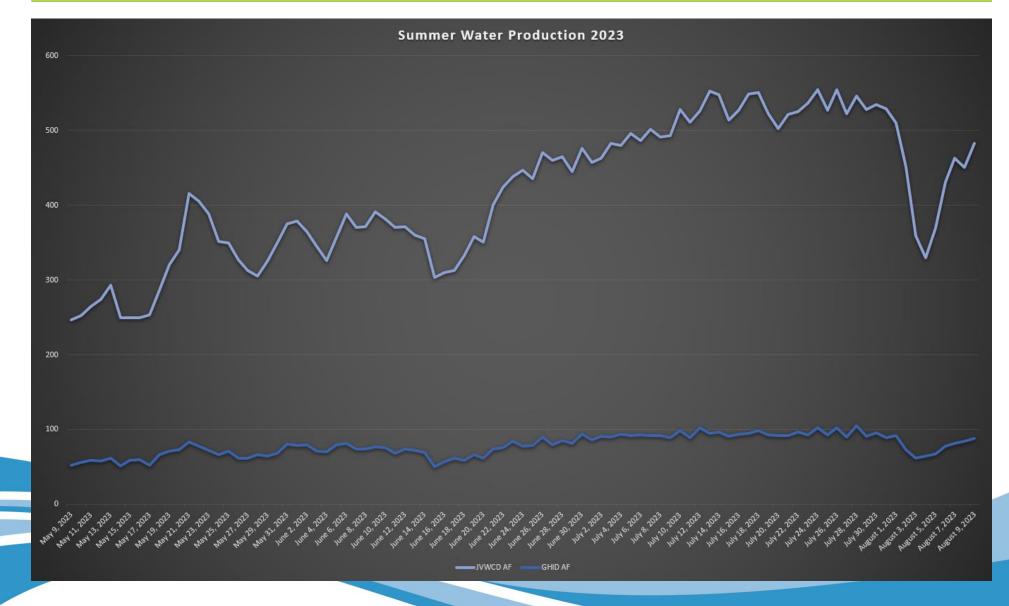


173



174

Summer Peaking





ENGINEERING REPORT

August 2023 Board Meeting



PLAN REVIEW UPDATE

	PROJECT NAME		ADDRESS	ТҮРЕ	STATUS
1	Decker Lake Flex Warehouse		3076 S Decker Lake Dr	Commercial	Final Approval
2	2200 FLEX PHASE II		2200 S 3270 W	Tenant Improvement	Final Approval
3	Nusano Lab	Radiology lab	4669 W Lake Park Blvd	Tenant Improvement	Final Approval
4	Valley Behavioral Phase 5		3737 W 4100 S Suite 101	Tenant Improvement	Final Approval
5	Lake Park Place - Lot 1B Shell	Office/Warehouse	4097 W Lake Park Blvd	Commercial	Resubmittal Required
6	Asahi Office	Office Space	4601 W 2100 S	Tenant Improvement	Final Approval
7	DMISL Warehouse		5253 W 2100 S (Back Building)	Commercial	Resubmittal Required
8	Pride Trucking Addition and Remodel		5499 W 2455 S	Tenant Improvement	Under Review
9	Collings Harvey Sub Lot 2	Subdivided lot	2994 W 3875 S	Residential	Final Approval
10	Harmons West Store Remodel		3955 W 3500 S	Tenant Improvement	Resubmittal Required
11	Asahi Refining Building Addition	Adding addition to existing building	4601 W 2100 S	Commercial	Final Approval
12	Lake Park Place - Lot 1A Shell		4129 W Lake Park Blvd	Commercial	Resubmittal Required
13	Granger Clinic Lab Relocation		2965 W 3500 S	Tenant Improvement	Resubmittal Required
14	West Valley Carnitas	Restaurant	3552 S Market St	Tenant Improvement	Resubmittal Required
15	Granger Apartments Storm Drain Renovation	Storm Drain changes	3348 S 4000 W	Tenant Improvement	Final Approval

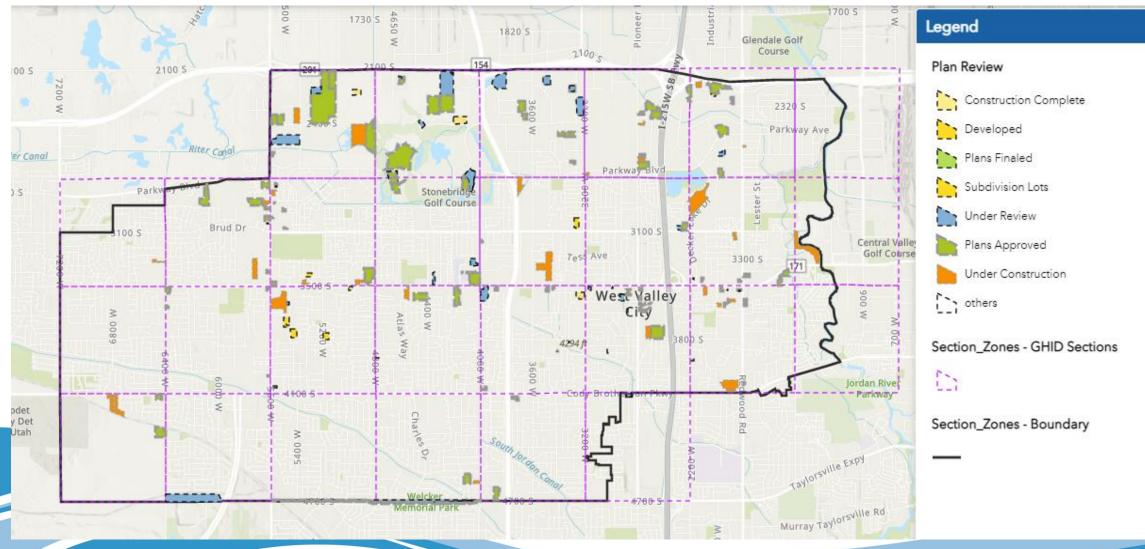


PLAN REVIEW UPDATE

	PROJECT NAME		ADDRESS	ΤΥΡΕ	STATUS
16	Esperanza Bakery	Restaurant	3528 S Redwood Rd	Tenant Improvement	Resubmittal Required
17	Back Country Fire Sprinkler System Addition	Fire Sprinkler Plans	2607 S 3200 W	Tenant Improvement	Final Approval
18	Nusano Radioisotope Production Facility Building		4129 W Lake Park Blvd	Tenant Improvement	Resubmittal Required
19	Core Chiropractic Clinic		2222 W 3500 S Suites B3 & B4	Tenant Improvement	Resubmittal Required
20	Malone Powersports		1379 W 3300 S	Tenant Improvement	Final Approval
21	UT Cambodian Community Buddhist Church Pavilion	Building Pavilion	3325 W 3800 S	Commercial	Final Approval
22	Catrachos Food 2	Restaurant	4344 W 3500 S	Commercial	Resubmittal Required
21	Discount Tire	Added sink	2999 S Glen Eagle Dr	Tenant Improvement	Final Approval
22	Mountain View Micro Flex, Originally Copper Ridge Tech Park	Fire Sprinkler Plans	5718 W 3500 S	Tenant Improvement	Final Approval
23	Grasshopper TI 2195 S Presidents Dr Suites A-F	Office changes	2195 S Presidents Dr Suites A-F	Tenant Improvement	Resubmittal Required

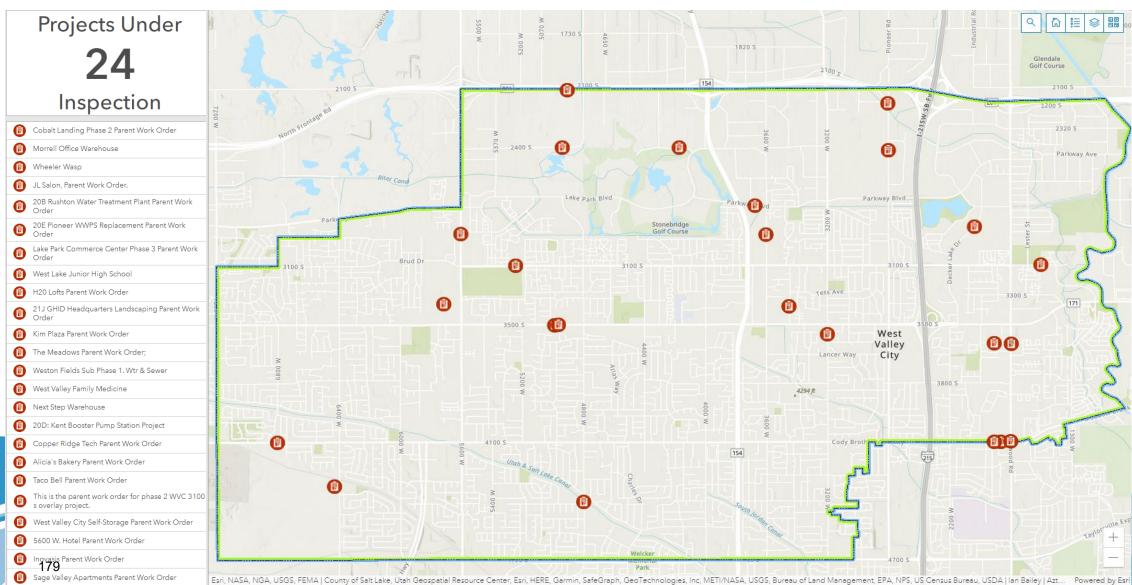


PLAN REVIEW UPDATE



INSPECTIONS UPDATE







3825 S CHERYL ST



180-4-1

A State State

Cleanout location near property

Gravel bedding in cleanout trench



Connection at sewer main



5600 W HOTEL



North fire hydrant



Manhole connection

181



Waterline tie in with 12"x8" reducer and 8" gate valve



Sampling manhole and grease interceptor



182

COPPER RIDGE TECH – 5718 W 3500 S



8" hot tap saddle and valve



Fire hydrant with thrust block




6" fire riser with thrust block



8" waterline installed on north side of building



DAY ESTATES SUBDIVISION – 3789 S 5200 W



8" sewer with grade laser inside pipe



Contractor tapping brass saddle for water service connection




Installed water service connection



THE MEADOWS SUBDIVISION







4" sewer laterals and cleanouts



WESTON FIELDS SUBDIVISION



4" sewer lateral and ³/₄" water service for new home construction